
# EFFECTS OF THE GENRE-BASED WRITING INSTRUCTIONAL MODULE IN A BLENDED LEARNING ENVIRONMENT ON ENGLISH WRITING ABILITY AND THINKING SKILLS OF THAI UNDERGRADUATE STUDENTS



## จุฬาลงกรณ์มหาวิทยาลัย

บทคัดย่อและแฟ้มข้อมูลฉบับเต็มของวิทยานิพนธ์ตั้งแต่ปีการศึกษา 2554 ที่ให้บริการในคลังปัญญาจุฬาฯ (CUIR) เป็นแฟ้มข้อมูลของนิสิตเจ้าของวิทยานิพนธ์ ที่ส่งผ่านทางบัณฑิตวิทยาลัย

The abstract and full text of theses from the academic year 2011 in Chulalongkorn University Intellectual Repository (CUIR)

are the thesis authors' files submitted through the University Graduate School.

A Dissertation Submitted in Partial Fulfillment of the Requirements for the Degree of Doctor of Philosophy Program in English as an International Language (Interdisciplinary Program) Graduate School Chulalongkorn University Academic Year 2017 Copyright of Chulalongkorn University ผลของโมดูลการสอนการเขียนแบบอรรถลักษณะผ่านสภาพการเรียนแบบผสมผสานเพื่อส่งเสริม ความสามารถทางการเขียนภาษาอังกฤษและทักษะการคิดของนักศึกษาไทยในระดับอุดมศึกษา



วิทยานิพนธ์นี้เป็นส่วนหนึ่งของการศึกษาตามหลักสูตรปริญญาศิลปศาสตรคุษฎีบัณฑิต สาขาวิชาภาษาอังกฤษเป็นภาษานานาชาติ (สหสาขาวิชา) บัณฑิตวิทยาลัย จุฬาลงกรณ์มหาวิทยาลัย ปีการศึกษา 2560 ลิขสิทธิ์ของจุฬาลงกรณ์มหาวิทยาลัย

Thesis Title	EFFECTS OF THE GENRE-BASED WRITING INSTRUCTIONAL MODULE IN A BLENDED LEARNING ENVIRONMENT ON ENGLISH WRITING ABILITY AND THINKING SKILLS OF THAI UNDERGRADUATE STUDENTS
Ву	Miss Patricia Visser
Field of Study	English as an International Language
Thesis Advisor	Pornpimol Sukavatee, Ph.D.

Accepted by the Graduate School, Chulalongkorn University in Partial Fulfillment of the Requirements for the Doctoral Degree

		Dean of the Graduate School
	(Associate ProfessorThumnoon Nhujak,	Ph.D.)
THESIS	COMMITTEE	
		Chairman
	(Assistant Professor Apasara Chinwonne	o, Ph.D.)
	-// A. J. A.	Thesis Advisor
	(Pornpimol Sukavatee, Ph.D.)	
		Examiner
	(Chatraporn Piamsai, Ph.D.)	
	Section 200	Examiner
	(Associate Professor Punchalee Wasana	somsithi, Ph.D.)
	จหาดงกรณ์แหาวิท	External Examiner
	(Associate Professor Supong Tangkieng	sirisin, Ph.D.)
		VENJII

พัทริเซีย วิสเซอร์ : ผลของโมดูลการสอนการเขียนแบบอรรถลักษณะผ่านสภาพการเรียน แบบผสมผสานเพื่อส่งเสริมความสามารถทางการเขียนภาษาอังกฤษและทักษะการคิด ของนักศึกษาไทยในระดับอุดมศึกษา (EFFECTS OF THE GENRE-BASED WRITING INSTRUCTIONAL MODULE IN A BLENDED LEARNING ENVIRONMENT ON ENGLISH WRITING ABILITY AND THINKING SKILLS OF THAI UNDERGRADUATE STUDENTS) อ.ที่ปรึกษาวิทยานิพนธ์ หลัก: อ. คร.พรพิมล ศุขะวาที, 338 หน้า.

การวิจัยครั้งนี้มีวัตถุประสงค์เพื่อ (1) พัฒนาโมดูลการเขียนโมดูลการสอนการเขียนแบบ อรรถลักษณะผ่านสภาพการเรียนแบบผสมผสาน (2) ศึกษาผลของโมดูลที่มีต่อทักษะการเขียนของ นิสิต (3) ศึกษาผลของโมดูลที่มีต่อทักษะการคิดของนิสิต (4) ศึกษาความสัมพันธ์ระหว่างทักษะ การอ่านกับทักษะการเขียน และ (5) ศึกษาทัศนคติของนิสิตต่อโมดูลการเขียนโมดูลการสอนการ เขียนแบบอรรถลักษณะผ่านสภาพการเรียนแบบผสมผสาน

กลุ่มตัวอย่างประกอบด้วย นิสิตชั้นปีที่ 1 มหาวิทยาลัยศรีนครินทรวิโรฒ จำนวน 35 คน การทดลองใช้เวลาทั้งสิ้น 15 สัปดาห์ การเก็บข้อมูลใช้การรวบรวมเชิงคุณภาพและเชิงปริมาณ

ผลการวิจัยพบว่า (1) ความสามารถทางการเขียนของนิสิตภายหลังการเรียนโดยใช้โมดูล การสอนการเขียนแบบอรรถลักษณะผ่านสภาพการเรียนแบบผสมผสานเพิ่มขึ้นอย่างมีนัยสำคัญทาง สถิติที่ระดับ .05 (2) ทักษะคิดของนิสิตภายหลังการเรียนโดยใช้โมดูลการสอนการเขียนแบบอรรถ ลักษณะผ่านสภาพการเรียนแบบผสมผสานเพิ่มขึ้นอย่างมีนัยสำคัญทางสถิติที่ระดับ .05 (3) มี ความสัมพันธ์เชิงบวกระหว่างทักษะการคิดและทักษะการเขียน (4) นิสิตมีทัศนคติเชิงบวกต่อการ เรียนโดยใช้โมดูลการสอนการเขียนแบบอรรถลักษณะผ่านสภาพการเรียนแบบผสมผสาน

การศึกษาในครั้งนี้ชี้ให้เห็นว่าโมคูลการสอนการเขียนแบบอรรถลักษณะผ่านสภาพการ เรียนแบบผสมผสานช่วยพัฒนาประสิทธิภาพทางการเขียนและทางการคิดของนิสิต

สาขาวิชา	ภาษาอังกฤษเป็นภาษานานาชาติ	ถายมือชื่อนิสิต
ปีการศึกษา	2560	ลายมือชื่อ อ.ที่ปรึกษาหลัก

# # 5687788220 : MAJOR ENGLISH AS AN INTERNATIONAL LANGUAGE KEYWORDS: GENRE-BASED APPROACH / BLENDED LEARNING INSTRUCTION / WRITING ABILITY / THINKING SKILLS

> PATRICIA VISSER: EFFECTS OF THE GENRE-BASED WRITING INSTRUCTIONAL MODULE IN A BLENDED LEARNING ENVIRONMENT ON ENGLISH WRITING ABILITY AND THINKING SKILLS OF THAI UNDERGRADUATE STUDENTS. ADVISOR: PORNPIMOL SUKAVATEE, Ph.D., 338 pp.

The study aim (1) to develop the genre-based writing instructional module in a blended learning environment, (2) to investigate the students' writing ability after implementing the genre-based writing instructional module in a blended learning environment, (3) to investigate the students' thinking skills after implementing the genre-based writing instructional module in a blended learning environment, (4) to investigate the relationship between writing ability and thinking skills, and (5) to investigate the students' attitude toward using genre-based writing instructional module in a blended learning environment. Thirty-five first-year undergraduate students in Srinakharinwirot University were chosen as the sample group.

The study was a single group design using qualitative and quantitative methods. It took 15 weeks for data collection.

The findings revealed that: 1) there was a significant improvement of the participants' English writing ability after taking after taking GWIMBLE at; 2) there was a significant improvement of the participants' thinking skills after taking GWIMBLE at; 3) there was a positive relationship between the students' writing ability and thinking skill; and 4) the students had positive attitudes toward the genrebased writing instructional module in a blended learning environment. The study indicated that the GWIMBLE benefited the students' writing ability and improved their thinking skills.

Field of Study:	English as an	Student's Signature
	International Language	Advisor's Signature
Academic Year:	2017	

#### **ACKNOWLEDGEMENTS**

I would also like to thank my thesis advisor, Ajarn Dr. Pornpimol Sukavatee. The door to her office was always opened whenever I ran into a trouble spot or had a question about my research or writing. She consistently allowed this paper to be my own work, but steered me in the right the direction whenever she thought I needed it. Her guidance helped me in all the time of research and writing of this thesis. I could not have imagined having a better advisor and mentor for my Ph.D study.

Besides my advisor, I would like to thank the rest of my thesis committee: Assistant Professor Dr. Apasara Chinwonno, Associate Professor Dr. Punchalee Wasanasomsithi, Ajarn Dr. Chatraporn Piamsai, and Associate Professor Dr. Supong Tangkiengsirisin for the insightful comments and encouragement. Also, for the questions which incented me to widen my research from various perspectives.

I would also like to thank the experts who were involved in the validation survey for this research project. Without their passionate participation and input, the validation survey could not have been successfully conducted. Also, I would like to express my gratitude to all students who participate in the study with enthusiasm.

I thank my fellow classmates in EIL Batch 12 especially Ms. Supaporn Kulsitthiboon and Ms. Nattharmma Thong-Iam for the stimulating discussions, for the sleepless nights we were working together, and for all the fun we have had in the last four years.

Finally, I must express my very profound gratitude to my father for providing me with unfailing support and continuous encouragement throughout my years of study. I am also thankful for my mother for her understanding and encouragement. This accomplishment would not have been possible without them.

### CONTENTS

Page
THAI ABSTRACTiv
ENGLISH ABSTRACTv
ACKNOWLEDGEMENTSvi
CONTENTSvii
CHAPTER I INTRODUCTION1
1.1 Background of the study1
1.2 Research questions10
1.3 Objectives of the study
1.4 Statements of hypothesis
1.5 Scope of the study11
1.6 Definition of terms
1.7 Significance of the study15
CHAPTER II LITERATURE REVIEW
2.1 Second Language Writing
2.1.1 First language and second language differences
2.1.2 Language knowledge in writing
2.1.3 The problems of second language writing
2.1.4 Second Language Writing Instruction
2.1.4.1 The pedagogical purposes of teaching second language writing .25
2.1.4.2 The focus on second language writing
2.1.5 Related studies on second language writing
2.2 Genre-based approach
2.2.1 Genre
2.2.2 Genre-based writing
2.2.3 Types of genre
2.2.4 Move analysis
2.2.5 Genre analysis
2.2.6 The Genre-Based Instruction

Page	
I ugo	

2.3 Genre-based learning and thinking	51
2.4. Thinking skill	52
2.4.1 Writing and thinking skills	55
2.4.2 Related studies on thinking	58
2.5 Blended learning	62
2.5.1 Blended-learning models	64
2.5.1.1 The station-rotation model	65
2.5.1.2 The lab-rotation model	65
2.5.1.3 The flipped-classroom model	65
2.1.5.4 Individual-rotation model	66
2.5.1.5 The flex model	
2.5.1.6 Self-blend model	
2.5.1.7 Enriched-virtual model	67
2.5.2 Related studies on blended-learning	68
2.6.1 Technology in the English language classroom	
2.6.2 Technology and writing teaching	71
2.6.2.1 Technological platform for learning	72
2.6.2.1.1 The characteristics of Facebook	73
2.6.2.1.2 The benefits of Facebook in education	74
2.6.2.2 Web 2.0 writing tools	75
2.6.2.2.1 Synchronous writing	75
2.6.2.2.2 Asynchronous writing	75
2.7 Genre-based and thinking skills in blended-learning	77
2.8 Organizing the genre-based writing instruction module in a blended learning environment	78
2.9 The Students' Attitude toward GWIMBLE	
2.9.1 Attitude	
2.9.2 Components of attitude	

	Page
2.9.3 Components of positive attitude	51
2.10 Conceptual framework of the Genre-based Writing Instructional Module in Blended Learning Environment	33
2.11 Chapter Summary	36
CHAPTER III RESEARCH METHODOLOGY	37
3.1 Introduction	37
3.2 Research design	37
3.3 Population and Sample	38
3.4 Research Procedure	
3.5 Instructional plan	<del>)</del> 5
3.5.1 Lesson plan	<del>)</del> 5
3.5.2 The validation of the lesson plan10	
3.6 Research instruments	)4
3.6.1 Pre-test and post-test of English writing ability and thinking skills10	)6
3.6.1.1 The validation of the test	)7
3.6.1.2 Test implementation	)9
3.6.2 Stimulated recall	10
3.6.3 Attitude questionnaire11	13
3.6.3.1 The validation of the GWIMBLE attitude questionnaire11	
3.6.3.2 Questionnaire implementation	17
3.6.4 Focus group interview11	18
3.6.4.1 The validation of the GWIMBLE attitude focus group interview	19
3.6.4.2 Focus group interview implementation	19
3.7 Data collection	20
3.6 Data analysis	22
CHAPTER IV FINDINGS	24
4.1 Introduction	24
4.2 The effects of the GWIMBLE on the students' writing ability	25

	Page
4.2.1 Results from the comparison of the pre-test and post-test scores in English writing ability	.125
4.2.1.1 The overall test	.125
4.2.1.2 Procedural and descriptive writing	.126
4.2.1.3 Narrative writing	.126
4.2.1.4 Persuasive writing	.127
4.3 The effects of the GWIMBLE on the students' thinking ability	.128
4.3.1 Results from the comparison of the pre-test and post-test scores of English writing ability and thinking skills	.128
4.3.1.1 The overall test	.129
4.3.1.1.1 Thinking skills in the overall test	.129
4.3.1.1.2 Thinking elements in the overall test	.129
4.3.1.2 Procedural and descriptive writing	.130
4.3.1.2.1 Thinking skills in procedural and descriptive writing	.130
4.3.1.2.2 Thinking elements in procedural and descriptive writing	.131
4.3.1.3 Narrative writing	.132
4.3.1.3.1 Thinking skills in narrative writing	.132
4.3.1.3.2 Thinking elements in narrative writing	.132
4.3.1.4 Persuasive writing	.133
4.3.1.4.1 Thinking skills in persuasive writing	.133
4.3.1.4.2 Thinking elements in persuasive writing	.134
4.3.2 Results from the stimulated recall	.135
4.3.2.1 Overall verbal protocol reports	.136
4.3.2.2 Thinking skills in procedural writing	.137
4.3.2.2.1 Lower-order thinking skills (LOTS)	.138
4.3.2.2.2 Higher-order thinking skills (HOTS)	.139
4.3.2.3 Thinking skills in descriptive writing	.141
4.3.2.3.1 Lower-order thinking skills (LOTS)	.142

4.3.2.3.2 Higher-order thinking skills (HOTS)	Page 144
4.3.2.4 Thinking skills in narrative writing	
4.3.2.4.1 Lower-order thinking skill (LOTS)	
4.3.2.4.2 Higher-order thinking skills (HOTS)	
4.3.2.5 Thinking skills in persuasive writing	
4.3.2.5.1 Lower-order thinking skills (LOTS)	151
4.3.2.5.2 Higher-order thinking skills (HOTS)	153
4.4 The relationships between writing ability and thinking skills	155
4.4.1 Correlation coefficient between overall writing ability and thinking skills	156
4.4.2 Correlation coefficient between the overall writing ability and thinking skills in procedural and descriptive writing	156
4.4.3 Correlation coefficient between the overall writing ability and thinking skills in narrative writing	157
4.4.4 Correlation coefficient between overall writing ability and thinking skills in persuasive writing	157
4.5 The students' attitude toward the GWIMBLE	158
4.5.1 Quantitative results from the questionnaire	158
4.5.1.1 Attitude toward the learning stages in the genre-based instructional module in a blended learning environment (GWIMBLE)	159
4.5.1.2 Attitude toward the genre-based instruction module in a blended learning environment (GWIMBLE)	163
4.5.1.3 Attitude toward the genre-based instruction module in a blended learning environment (GWIMBLE) and suggestions on it.	164
4.6 Additional findings	
4.6.2 Application of technology in the GWIMBLE	
4.6.2.1 Details of the application of technology, obtained from the stimulated recall	

Pag	ge
4.6.2.2 Details of the application of technology, obtained from the questionnaire	
4.6.2.3 Details of the application of technology, obtained from the focus group interview	
4.6.3 Online peer-assessment	
4.6.3.1 Giving compliments	
4.6.3.2 Agreement	
4.6.3.3 Evaluating the paragraph	
4.6.3.4 Sharing similar experiences	
4.7 Summary	
CHAPTER V SUMMARY, DISCUSSION, AND RECOMMENDATIONS	
5.1 Summary of the study	
5.2 Summary of the findings	
5.2.1 English writing ability	
5.2.2 Thinking skills	
5.2.3 The relationship between writing ability and thinking skills	
5.2.4 The students' attitudes toward the GWIMBLE192	
5.3 Discussion	
5.3.1 Improvement of the students' writing ability after implementing the GWIMBLE	
5.3.1.1 The genre-based approach in the GWIMBLE194	
5.3.1.2 The blended-learning environment in the GWIMBLE197	
5.1.3.3 Drawbacks of the GWIMBLE in the students writing ability201	
5.3.2 The development of thinking skills after implementing the GWIMBLE	
5.3.2.1 The development of the students' lower-order thinking skills (LOTS)	
5.3.2.2 The development of higher-order thinking skills (HOTS)208	
5.3.3 The students' attitudes towards the GWIMBLE	
5.4 Implications	

	Page
5.4.1 Implications for the EFL instructors	215
5.4.1.1 Implications for the integration of the genre-based instructional model	215
5.4.1.2 Implications for the integration of a blended learning environment	219
5.4.2 Implications for students	221
5.5 Limitations of the study	222
5.6 Recommendations for further study	222
REFERENCES	224
APPENDIX A: Course structure - Details of the genre-based writing instructional module in a blended learning environment (GWIMBLE) course	235
APPENDIX B: Scope and sequence of the genre-based writing instructional module in a blended learning environment (GWIMBLE)	239
APPENDIX C: Sample Lesson Plans	249
APPENDIX D: The students writing tasks	282
APPENDIX E: The test specifications of the pre and post-test of English writing ability and thinking skill	294
APPENDIX F: The pre-test and post-test of English writing ability and thinking	ng
skillsลุหาลงกรณ์แหาวิทยาลัย	301
APPENDIX G: The rubric of GWIMBLE writing abilities	303
APPENDIX H: The rubric of the GWIMBLE thinking skills	307
APPENDIX I: The Genre-based Writing Instructional Module in a Blended Learning Environment (GWIMBLE) Coding Scheme	309
APPENDIX J: Attitude toward the Genre-based Instruction Module in Blende	d 313
Learning Environment (GWIMBLE) Questionnaire	313
APPENDIX K: The Thai version of the GWIMBLE attitude questionnaire	318
APPENDIX L: Focus Group Interview Questions	324
APPENDIX M: The Thai version of GWIMBLE focus group interview	325
APPENDIX N: Letter of Consent	326
APPENDIX O: The validation of lesson plan	328

	Page
APPENDIX P: The validation of the pre-test and post-test	.330
APPENDIX Q: The validation of the GWIMBLE attitude questionnaire	.332
APPENDIX R: The validation of the GWIMBLE of focus group interview	.336
APPENDIX S: The evaluation of the student's paragraph	.337
VITA	.338



xiv

### LIST OF TABLES

Table 1: The language knowledge	21
Table 2: Types of genres	32
Table 3: Move structure of the descriptive genre, narrative genre, procedural	
genre, and persuasive genre.	34
Table 4: Move structure of a paragraph essay (Savage & Shafiei, 2012)	36
Table 5: The steps of genre-based analysis	40
Table 6: Teaching and learning cycle (Martin & Rose, 2005, p. 252)	42
Table 7: The teaching and learning cycle (Hyland, 2003, 2014)	43
Table 8: The teaching – learning cycle (Derewianka, 1990)	45
Table 9: The teaching and learning cycle models	46
Table 10: Instructional model of genre analysis	48
Table 11: Revised Bloom's Taxonomy	54
Table 12: The implication of the revised Bloom's taxonomy action verbs in the	
writing prompts and classroom activities	57
Table 13: The teaching framework of genre-based writing instruction in a blended	d
learning environment	79
Table 14: The components of attitude	83
Table 15: Pretest-Posttest Quasi-experimental Design	87
Table 16: The demographic information of the participants	88
Table 17: Summary of unit, genre-types and learning outcomes for the course in	
this study	98
Table 18: Moves structure and the language features of each genre	100
Table 19: Research instruments of the study	105
Table 20: The stimulated recall's questions and thinking skills	111
Table 21: The examples of coding scheme	113
Table 22: The questionnaire's questions and elements of positive attitude	115
Table 23: The focus group interview's questions and elements of positive attitude	.120

Table 24: Data collection   121
Table 25: Summary of the research questions, the data obtained and data analysis .123
Table 26: Pair-sample <i>t</i> -test between the pre-test and post-test of writing ability125
Table 27: Pair-sample <i>t</i> -test between the pre-test and post-test of procedural and descriptive writing
Table 28: Pair-sample <i>t</i> -test between the pre-test and post-test of narrative writing. 126
Table 29: Pair-sample <i>t</i> -test between the pre-test and post-test of persuasive      writing      127
Table 30: Pair-sample <i>t</i> -test between the pre-test and post-test of thinking skills in         the writing ability test         129
Table 31: Pair-sample <i>t</i> -test between the pre-test and post-test of thinking         elements in the overall test
Table 32: Pair-sample <i>t</i> -test between the pre-test and post-test of thinking skills in procedural and descriptive writing
Table 33: Pair-sample <i>t</i> -test between the pre-test and post-test of thinking         elements in procedural and descriptive writing
Table 34: Pair-sample <i>t</i> -test between the pre-test and post-test of thinking skills in narrative writing
Table 35: Pair-sample <i>t</i> -test between the pre-test and post-test of thinking         elements in narrative writing         132
Table 36: Pair-sample <i>t</i> -test between the pre-test and post-test of thinking skills in persuasive writing
Table 37: Pair-sample <i>t</i> -test between the pre-test and post-test of thinking         elements in persuasive writing
Table 38: Stimulated recall of the overall verbal protocol report    136
Table 39: Stimulated recall reports of thinking skills in procedural writing
Table 40: Stimulated recall reports of thinking skills in descriptive writing141
Table 41: Stimulated recall reports of thinking skills in narrative writing
Table 42: Stimulated recall reports of thinking skills in persuasive writing150
Table 43: The correlation between overall writing ability and thinking skills
Table 44: The correlation between the overall writing ability and thinking skills in descriptive and procedural writing

Table 45: The correlation between the overall writing ability and thinking skills in         narrative writing	57
Table 46: The correlation between the overall writing ability and thinking skills in         persuasive writing         15	57
Table 47: Students' attitude toward the 'modeling the text' stage of theGWIMBLE15	59
Table 48: Students' attitude toward the 'writing process' stage of the GWIMBLE .16	50
Table 49: Students' attitude toward the 'writing the final draft' stage ofGWIMBLE	52
Table 50: Students' attitude toward the overall GWIMBLE       16	53



### LIST OF FIGURES

Figure 1: Blended learning model by Heinze and Proctor (2004)	.63
Figure 2: The four models of blended learning	.64
Figure 3: Conceptual Framework of the Genre-based Writing Instructional Module in Blended Learning Environment	.85
Figure 4: The diagram of the design of the study	.91
Figure 5: Instructional model in each unit	.96
Figure 6: The organization of each unit plan	.99
Figure 7: The percentages of the students' verbal protocol reports in each genre1	136
Figure 8: The percentages of the students' verbal protocol reports in each thinking skill	



## CHAPTER I INTRODUCTION

### 1.1 Background of the study

Writing is one of the most challenging of the four main language skills; it is a difficult activity for most people, both in their mother tongue and in a foreign language. The rationale behind its difficulty is that writing in a second language does not only use a process similar to writing in a first language, but it also requires a certain level of language proficiency in order to master the writing (Silva, 1993; Weigle, 2002). Additionally, the difficulty of the writing skill is due to the ways that the writer generates ideas which require choice of proper vocabulary and sentence structure, as well as paragraph organization to create a readable text (Richard & Renandya, 2002). Several researchers in Thailand have investigated what causes the problem of weak English writing ability among Thai students. The results revealed that English writing is problematic because it requires knowledge of grammatical rules, vocabulary and a writing structure, all different from their first language; thus writing becomes a difficult skill for second language students, including Thai students (Ka-kan-dee & Kaur, 2014; Pawapatcharaudom, 2007; Pinyosunun, Jivaketu, & Sittiprapaporn, 2009; Watcharapunyawong & Usaha, 2013). Therefore, writing is a difficult skill for foreign language students, including Thais.

Many EFL studies indicate the causes that make English writing among EFL students a problem. Al-Khasawneh (2010) states that the teaching method and the environment are the main causes of weaknesses in English writing. The teacher's lack of motivation and interest is another cause that affects the students. Also, the use of L1 in the classroom and the lack of writing practice are an issue. Rabab'ah (2003) affirms that EFL students have a limited vocabulary; therefore students end up repeating the same words over and over, hindering their creativity. Adas and Bakir (2013) support the theory that EFL students only employ the present tense in their writing. Also, the ill-structured sentences used in their writing make it tough to

understand. Importantly, students are unwilling to share their writing with their peers or they do not get suitable feedback from their peers.

Writing is a problem not only in a Thai EFL context but also in a global EFL context. The common problems in English writing that the researchers have found are lexical limitation, grammatical errors, teaching and learning techniques, language use in the classroom, and students' readiness in sharing their works and expressing their ideas in their writing (Bennui, 2008; Thep-Ackrapong, 2006). Besides that, students have a difficulty in transferring the ideas in their native language into the target language (Widodo, 2006).

However, not only is the English writing skill a problem but thinking skills are also an ability that Thai students lack. The main problems with regard to thinking skills among Thai students are based on the students' behaviors in learning, the friendly characteristics of Thai students and the habit of being the follower. More importantly, the main barrier has been the Thai curriculum, which has put less effort into promoting students' thinking (Kaowiwattanakul, 2012). According to the study related to thinking skills by Buranapatana (2006), the learning environment of the Thai classroom is restricted to the role that students are passive receivers. Teaching and learning activities are set as a routine and promote repetitious methods of transferring knowledge. Thus, the students have limited opportunity to train their analytical thinking as well as their critical thinking skills.

Since thinking, especially critical thinking, skills are not new features in Thai education, one way to solve this problem suggested by the Office of National Education (2000, p. 17) is "to give the students to think, do, check, and verify results for application in real life. They must become self-reliant, so they are able to seek knowledge themselves and use the knowledge gained creatively for the public benefit." Also, the Office of Higher Education (2013) states that the role of education should focus more on strengthening critical thinking skills than memorization, and on developing more practical working skills than learning theories. Importantly, the Office of the National Educational Commission (2003) suggests the solution of the critical thinking problem by stressing it in the National Education Act 1999, as stipulated in section 24 that:

"In organizing the learning process, educational institutions and agencies concerned shall provide training in thinking process, management, how to face various situations and the application of knowledge for obviating and solving problems; organize activities for students to draw from authentic experience; drill in practical work for complete mastery; enable students to think critically and acquire the reading habit and continuous thirst for knowledge"

The aforementioned data showed the evidence that the problem has been acknowledged by the education people and the government. It is indicated that Thai students should acquire the skills and master the processes of critical thinking.

The thinking process is one of the skills that need to be improved in the Thai educational system, alongside collaborative learning skills and the skill to use English (Wongsothorn, Hiranburana, & Chinnawongs, 2002). One of the suggested ways to improve Thai schools, recommended by Thailand Development Research Institute (TDRI), is that "students must learn the skills and knowledge necessary to live and work in the 21st century. The ability to think for themselves, critical thinking, and team building are what was needed to include in the Thai educational system" (Tangkitvanich, 2013, p. 3). The Office of the Higher Education Commission (2013) underlines the role of educational institutions in placing more emphasis on strengthening critical thinking skills than memorization and in developing more practical working skills than learning theories. The aforementioned issues show that teaching language skills is not sufficient; thinking skills should be focused on in the language classroom as well as other skills.

Writing and thinking are skills that go together; that is when people write, people think about what they have to write. According to Harris (1989); Langer and Applebee (1987); Menary (2007); and Stanovich (1986), writing can help establish acts of thinking. It is an intellectual tool that can change the way people think. Klimova (2013) suggests that students use thinking processes when they compose a text. It can be demonstrated in the following ways according to Bloom's Taxonomy cited in Klimova (2013): (1) collecting information is one of the lower thinking skills under the categories of knowledge, (2) describing the background of the topic is also one of the lower thinking skills, namely: knowledge and comprehension, (3)

identifying and comparing arguments is one of the higher lower-thinking skills under the categories of comprehension and analysis, and (4) formulating and verifying conclusions are synthesis and evaluation skills that are among the higher-order thinking skills. Therefore, in order to create an effective English writing classroom, the course should implement the development of the students' thinking skills along with the writing practice. In Thailand, both writing ability and thinking skills are problematic in English language learning in terms of the students' abilities and the educational system. The mentioned skills are very important for Thai educators to take into consideration.

The students majoring in English at Srinakharinwirot University are a group that is expected to have a high proficiency in English language skills. Due to the many entrance requirements for this university, such as the ONET scores (Ordinary National Education Test) that must be higher than 65 points out of a hundred, the submission of a portfolio proving the ability of mastering the English language and a face-to face interview in English, the students are expected to have a good command of English at B1 level based on the Common European framework. Due to their high ability in English language, this group of students is also expected to be able to write in English and also to be able think logically, critically and creatively by showing perfectly their thinking ability in their paragraphs.

The preliminary writing survey with thirty First year English major students asked the students to compose a persuasive paragraph to investigate their writing ability. The results showed that the students composed the paragraph using the narrative techniques rather than stating their opinion. This showed that the students tend to have the ability to finish a paragraph without the awareness of the genres of their paragraph. Also, more than a half of the students wrote a paragraph without the paragraph organization. Outstandingly, many students tended not to express what they think about the issues into their paragraph but they only gave general information toward the issues given. Lastly, the language functions such as the transitional and tenses were spotted as another problem proved by the errors made on these tasks. Additionally, the data from the preliminary interview showed that the students still faced problems in English writing. Even though they could recognize the structure and mechanics of many tenses whilst knowing lots of vocabulary, most of them claimed that they were not confident in using the grammar and the vocabulary that they knew in writing a proper paragraph. They also said that they were afraid of using the new vocabulary and structures in their writing. Some students said that they were confused about how to organize sentences and how to apply the proper tense into their paragraph.

The survey results confirmed that the writing is not just the product from combining grammar and vocabulary together but it is an ability that involves the strategies. Hence, the approach that should be proposed to polish the students writing together with facilitating them with the thinking skills activity is the genre-based approach.

In a Thai context, the genre-based approach seems to be an appropriate approach to teaching writing to Thai students who use English as a second language. Many researchers have conducted studies related to genre-based writing in Thailand, where they found that the genre-based approach can improve students' writing, and can also be successfully implemented in a foreign language context (Kongpetch, 2003; Krisnachinda, 2006; Payaprom, 2012).

Therefore, a genre-based approach seems to be the applicable method to improve the aforementioned problems. The genre-based approach has its effectiveness in that it is explicit, systematic, need-based, supportive, empowering, critical and consciousness-raising (Hyland, 2013). Also, the genre-teaching learningcycle key stages are namely contextualizing, modeling, negotiating, constructing, and connecting, which involve the thinking process to help the students complete the writing task (Feez, 1998; Hyland, 2003, 2014). The term "genre-based writing" is not new, and it has been defined by many experts. Genre refers to abstract, sociallyrecognized ways of using language (Hyland, 2003, p. 21). "It is a term of grouping text together representing how writers typically use language in response to a recurring situation" (Hyland, 2014, p. 4). The genre-based writing approach is a way of writing that emphasizes the use of appropriate language with different types of written text and a recurring situation, which is a situation where specific written communication takes place (Matsuda & Silva, 2010; Swales, 1990; Thornbury, 2006). Paltridge (2001) mentions that the implementation of genre based approach can be done by getting the students to compose a text on basic of purpose, organization and

audience. A genre represents a group of texts that share a communicative purpose by sharing similar discourse structures and using language in a similar way. Thus, this concept is important in teaching writing, where the teacher should be aware of teaching the students when, what, and how they should write a text. A focus on genre in the second language writing classroom helps the students to explore the discourse community and a form of writing that is valuable to them in terms of application in their lives.

The notion of move in each genre of writing also served as a significant tool that helps to enhance the writing ability of the students. The notion of moves identifies the textual regularities in each genre of writing and also it describes the functions the text realizes in the relationship to the overall task (Connor, Davis, & De Rycker, 1995). Ding (2007) mentions that in genre studies move analysis is useful because moves are related to semantic and functional units of texts that can be identified by their communicative purposes and linguistic boundaries. In other words, improving the students' writing by emphasizing on the move analysis is helpful since it helps the students realize the consistencies and the function of the text in each specific genre.

In addition, a genre-based approach not only encourages the students to improve their writing but also facilitates the students' thinking. As Fisher (1998) affirms, thinking skills enable students to turn their experience into learning by focusing on 'knowing how', rather than 'knowing what'. Genre-based learning can foster the students' critical thinking skills, because the approach asks students to analyze the text's organization and composition strategies (Wongchareunsuk, 2001). According to Lassiter (2014), genre pedagogy in the classroom allows the teacher to ensure that the students will be able to think critically about the writing situations they will encounter in the future. Also, it allows the students to understand the practical knowledge necessary for survival in the communities. Kay and Dudley-Evans (1998) mentions that the genre approaches encourage students to participate in the world around them. Also, it allows the students to become more flexible in their thinking and to realize how authors organize their writings. According to Feez (1998), a genre-based approach encourages the students to write a composition with a clear purpose, audience and organization in mind; meaning that the students are

encouraged to think about why they are writing a composition, who they are writing for, and constructing their writing with clear organization. The previously-mentioned studies on the genre-based approach revealed that a genre-based method supports the students in being able to think critically and in developing their ideas. Additionally, a genre-based approach was proven to help the students to think in a more flexible and practical way. It was also proven that this approach encourages the students to think and also enhances the students' thinking critical skills. Therefore, to enhance the students' thinking skill through the genre-based approach, the Bloom's revised taxonomy of cognitive domain is implemented. This domain of the Bloom's taxonomy consists of remembering, understanding, applying, analyzing, evaluating and creating (Anderson et al., 2001). The application of Bloom's taxonomy is done by applying key words and uses types of questions that can establish and encourage critical thinking at higher levels into the teaching learning stages of a genre-based cycle.

In helping the students get a chance of exposure to various types of genre, the implementation of technology in blended-learning environments is the kind of support that teachers should take into their consideration. There are many advantages of incorporating technological tools into the proposed genre-based approach.

Firstly, word processing and applications to do the language revision for the writing draft. Next, the students can employ presentation programs for their essay outline or presentation. Lastly, the students can use internet resources to generate ideas and develop them to complete the paragraph. Also, feedback can be done through email (Widodo, 2006). Therefore, the genre-based writing instruction that is integrated with such resources can be implemented in the context of blended learning environment.

The term 'blended learning' has been defined by many experts with various definitions. Driscoll (2002) presents four different concepts for this term, where the term can be explained as: (1) the incorporation of web-based technology to accomplish an educational goal, (2) the combination of the pedagogical approaches (e.g. constructivism, behaviorism, cognitivism) to produce an optimal learning outcome, with or without instructional technology, (3) the combination of any form of instructional technology with face-to-face instructor-led training, and (4) the

combination of instructional technology with actual job tasks. Many researchers are agreed that blended learning is the integration of the face-to-face classroom with computer-mediated instruction (Bonk & Graham, 2006; P. Sharma & Barrett, 2007). In summary, blended learning is learning which combines face-to-face instruction with online instruction (Bonk & Graham, 2006; Driscoll, 2002; Heinze & Proctor, 2004; Kerrs & De Witt, 2010; Oliver & Trigwell, 2005).

Blended-learning is significant since it reduces the time spent in the traditional classroom but does not eliminate it; it meets the students' flexible time requirements and also offers more choice for content delivery (Allan, 2006; Garnham & Kaleta, 2002; Singh, 2003). Also, pedagogical richness, access to knowledge, social interaction, personal agency, cost effectiveness, and ease of revision are the reasons that teachers should apply blended learning in the classroom (Osguthorpe & Graham, 2003). Blended learning should be implemented in language learning since it enhances pedagogy, can be accessed anywhere and anytime and increases costeffectiveness (Stien & Graham, 2014). Blended learning also allows the students to manage their learning and have opportunities to interact with other people through real world tasks and tools. Dudeney and Hockly (2007) states that technology offers the students chances to assess and practice their language through various authentic tasks and materials. Therefore, with the appropriate technology-based materials, e.g. applications, websites, or social networks, the genre-based approaches would specifically help Thai students to improve their English writing ability and thinking skills.

Technology specifically the internet is a huge part of the society and people's lifestyle. The higher-order thinking skills could be improved by using the computer, since computer and technological tools are reasonable as a resource to engage a student in a problem solving and critical thinking skills (Hopson, Simms, & Knezek, 2001). Technology, itself, does not lead to transferable thinking skill but it is a support and resource in which thinking skills are taught, applied and learnt and also the students' thinking skills are specifically enhanced when teachers integrate technology into the collaborative-learning classroom (Wegerif, 2002). Wegerif and Dawes (2004) mentions that "programming is a good example of the use of the computer" and the thinking skills that result from programming are diagnostic

thinking skills such as: problem-solving, planning, reasoning, and reflecting. By integrating technology in learning, students are developing the skills such as collaboration, and skills in problem solving and critical thinking. Churches (2008) describes that technology could be used to enhance or support a learning experience. He also presented Bloom's digital taxonomy, which aims to merge and integrate Information and Communication Technologies into the classroom and the lives of the students, in order to improve the students' lower-order thinking skills and higher-order thinking skills.

In conclusion, the application of technology as a tool in blended learning environments, in the genre-based writing class, is beneficial since it provides the students with online authentic texts and resources, as well as technological products that support the students in every writing process. Besides the development of English writing ability, the technology also encourages the students to think. Computers will not teach thinking skills directly, however, the students will be encouraged to think critically and creatively. Wegerif (2002) states that "teaching thinking skill is promoted by the technology-driven." Additionally, the teacher of a genre-based writing class should focus not only on helping students to write better, but also on encouraging the students to make use of technological products, in order to facilitate the students' writing and thinking in more interesting and interactive ways.

Therefore, this study aims to develop a technology-enhanced, genre-based writing instruction module to enhance Thai students' English thinking skills and writing ability. Technology as a tool in blended learning environments provides the students with opportunities for exposure to various authentic texts in different genres that help the students improve their writing. Genre-based writing places emphasis on the writers' response to a rhetorical situation through processes that not only improve the students' writing but also thinking skills. By knowing the purposes of the writing tasks and being able to apply language appropriately in each genre, by the use of technology the students will be able to improve their thinking and writing effectively.

This present study is different from other genre-based writing studies for two main reasons. Firstly, most of the previous genre-based approaches to English writing were constructed using the application of paper-based tools and materials. However, this study is constructed by utilizing technology as a tool in a blended learning environment. Secondly, the genre-based approach is known as the proper approach in improving second language students' writing ability, as many researchers have proved its effectiveness in facilitating the students' writing. However, this present course is developed to not only improve the students' writing abilities but also their thinking skills. Hence, the researcher proposes a genre-based writing instructional module in blended learning environment (GWIMBLE) as to improve students writing ability and thinking skills since it empowers the thinking process while presenting a way to write a text in the recurring situation.

### **1.2 Research questions**

- 1. To what extent does a genre-based writing instructional module in a blended learning environment improve Thai students' writing ability?
- 2. To what extent does a genre-based writing instructional module in a blended learning environment improve Thai students' thinking skills?
- 3. Are there any relationships between writing ability and thinking skills?
- 4. What is the students' attitude toward a genre-based writing instructional module in a blended learning environment?

### จุหาลงกรณ์มหาวิทยาลัย

### 1.3 Objectives of the study

The purposes of this study are:

- 1. To develop a genre-based writing instructional module in a blended learning environment.
- 2. To investigate the students' writing ability after implementing the genrebased writing instructional module in a blended learning environment.
- 3. To investigate the students' thinking skills after implementing the genrebased writing instructional module in a blended learning environment.
- 4. To investigate the relationship between writing ability and thinking skills.

5. To investigate the students' attitude toward using genre-based writing instructional module in a blended learning environment.

### **1.4 Statements of hypothesis**

Based on the reviews of literature (Feez, 1998; Hyland, 2003, 2014; Lassiter, 2014; Swales, 1990), it can be concluded that teaching English second language writing based on the genre-approach is able to improve the students' writing abilities and thinking skills. Thus, the hypotheses of this study are as follows:

- The writing scores in the post-test of the students who are taking the genrebased writing instruction module in blended learning environment course will be significantly higher than those obtained in the pre-test.
- 2. The thinking scores in the post-test of the students who are taking the genrebased writing instruction module in blended learning environment course will be significantly higher than those obtained in the pre-test.
- 3. There is a positive relationship between students' writing ability post-test scores and thinking skills post-test scores.

### **1.5 Scope of the study**

The present study was carried out using a mixed-method research design. It aimed at investigating the use of the genre-based writing instruction module in a blended learning environment to develop writing ability and thinking skills of the EFL students. The study sample consisted of thirty-five first year students majoring in English from the Faculty of Humanities at Srinakharinwirot University. The independent variable was the genre-based writing instruction module in a blended learning environment. The dependent variables were writing ability and thinking skills of the students and their opinion toward the lessons. Quantitative data collection was conducted using the GWIMBLE pre-test and post-test and the attitudes' questionnaire, while the qualitative data was collected by means of stimulated recall, attitude questionnaire, and focus group interview. Quantitative data was analyzed by t-test, whereas qualitative data was analyzed by means of content analysis.

### **1.6 Definition of terms**

- 1.6.1 Writing instruction is an instruction in which the students are asked to construct a paragraph of text in English with the appropriate focus either on language structure, text function, creative expression, writing process, or content (Hyland, 2003). In this study, writing instruction refers to the 15-week training that aimed to enhance the first year English major students at Srinakharinwirot University students writing ability in writing a paragraph of four genres, namely procedure, description, narrative and exposition through face-to-face activities and online tasks. The approach employed in this study is the genre-based approach in the blended learning environment. Additionally, 12 lessons were given to the students to enhance their writing ability and also to improve their thinking skills based on the revised Bloom's taxonomy through classroom writing activities and tasks, and peer evaluation both in class and online.
- 1.6.2 Genre-based writing instruction is English writing instruction that applies the genre-based approach, which is the grouping of text that represents how writers typically use language in response to a recurring situation (Hyland, 2014). In this study, the teaching and learning of writing is focused on the three stages of genre-based teaching and learning cycle in four genres: procedure, description, narrative, and exposition in the blended-learning environment. Each genre was taught for three weeks by following the stages of modeling the text, collaborative writing, and self-writing (Hyland, 2013; Martin & Rose, 2005; Widodo, 2006). Also, the students were asked to compose their paragraph at the end of each stage of genre-based teaching and learning cycle and evaluate their own works and their peers' works both faceto-face in the classroom and also the online classroom via Facebook group. By focusing on the stages of modeling the text, collaborative writing, and selfwriting, the students were able to write a paragraph using correct organization with the appropriate choices of vocabulary and grammar. What's more, the students were able to evaluate their own work and their peers' works.

- **1.6.3 Blended learning environment** refers to an instructional method of the study which combines a face-to-face (F2F) classroom component with an online learning component (Heinze & Proctor, 2004). In this study, the students are required to work both collaboratively and individually in face-to-face and online instruction, in order to improve the students' thinking skills and writing ability through 12 lessons of four units. In this study, the face-to-face is conducted by allowing the students to model the text in each genre and practice writing collaboratively. While in the online session, the students' are asked to conduct the paragraph individually as participating on the peer review of the peers' paper.
- Genre-based writing instructional module in a blended-learning 1.6.4 environment refers to a course that aims to apply technology in teaching writing with a genre-based approach in order improve the students' writing ability and thinking skills. In this study, the classroom was divided into two parts; face-to-face instruction and online instruction (Heinze & Proctor, 2004) combined with the genre-based teaching and learning cycle (Hyland, 2013; Martin & Rose, 2005; Widodo, 2006). Also, the application of the Bloom's revised taxonomy was implemented in the writing activity. Therefore, the genre-based writing instructional module in a blended learning environment referred to 3 stages of instructional model of genre analysis: (1) the participants participated in a class to learn paragraph organization and features individually and in groups through activities such as classroom discussion and in-class exercises, (2) after each class, the participants were to access to EN 131 the Facebook group so called GWIMBLE (https://www.facebook.com/groups/653280801507993/) in order to compose their paragraph based on the tasks given by the teacher and published their works. Also, the students were asked to evaluate and give feedback to their peers both with guided questions and without questions, and (3) at the end of each lesson (genre), the students were asked to compose the text in accordance with the tasks and also apply the online application such as EMAZE or Story

bird to produce the final draft of their paragraph in order to share their finished works online.

- **1.6.5** Writing ability refers to skill to produce grammatically accurate sentences, connect and punctuate the sentences, select and maintain an appropriate style of writing, signal the direction that the message is taking, and anticipate the reader's likely questions (Thornbury, 2006). In this study, writing ability refers to the ability to construct a paragraph systematically in four genres, namely; procedure, description, narrative, and exposition in a blended learning environment classroom. The students were made to write individually and write with the class through the writing processes, namely outlining, writing a first draft, revising and editing the work and writing a final draft. The expected writing ability of the students included the ability to write a clear topic sentence, compose a paragraph in the logical order, provide content appropriate to each genre and situation given, employ the correct used of grammar and vocabulary and conclude a paragraph with a suitable concluding sentence.
- 1.6.6 Thinking skills refers to the ability to think in mindful ways to achieve certain purposes which include the processes of remembering, questioning, forming concepts, planning, reasoning, imagining, solving problems, making decisions and judgments, or translating thoughts into words (Fisher, 1998). According to Bloom's revised taxonomy, thinking skills can be classified into lower-thinking and higher-order thinking through the stages of remembering, understanding, applying, analyzing and creating (Anderson et al., 2001). In this study, thinking ability refers to the students' ability to think when they write in procedure, description, narrative, and exposition while completing the tasks applied in the instructional model of genre analysis (Hyland, 2013; Martin & Rose, 2005; Widodo, 2006)., meaning that the participants were employing their lower thinking skills, namely remembering and understanding skills through the modeling the text stage. They were engaged with the higher order thinking skills such as applying, analyzing and evaluating skills while

they worked on the collaborative stage. Last, the remembering, understanding, applying, analyzing, evaluating and creating skills were used while the participants were working on the self-writing stage. Importantly, the students would show memory of previously learned content, rhetoric and paragraph organization using acquired knowledge, facts, writing techniques and language mechanics to examine and break information into parts by identifying motives, causes, relationships, presenting and or defending opinion by making judgments about information and compiling, generating, or viewing information, ideas or products together in a different way by combining elements in new patterns in their paragraph.

**1.6.7** Undergraduate students refer to the students of the University. In this study, the students refer to the first year students majoring in English, Faculty of Humanities, Srinakharinwirot University, who enrolled for EN 131 Basic Writing course in the first semester of academic year 2016. One of the qualifications of the English major students is that their ONET scores (Ordinary National Education Test) have to be higher than 50 points out of a hundred; therefore, the students are expected to have a good command of English. Also, these students were all expected to be spending time studying English for at least 12 years in school based on the Ministry of Education requirement.

#### **1.7 Significance of the study**

The study aimed at enhancing the students' thinking skills and writing ability through a genre-based instructional module in a blended learning environment. The findings of the study are useful to provide solutions to the unsatisfactory level of the genre-based writing instruction in blended learning environment.

In terms of theoretical contributions, this study would serve as a springboard for English writing instruction as an innovative model focusing on genre-based writing in the blended learning environment in terms of applying the technology as a tool to enhance the students' single paragraph writing. Additionally, the GWIMBLE model could be utilized as an alternative teaching model to develop writing ability alongside with thinking skills of the undergraduate students in Thailand. Therefore, it is expected that the findings of the study may provide a practical method of applying technology to the English writing classroom in order to improve the students' writing and thinking skills. Also, it could serve as a ground theory to make the theory become more solid.

Next, in pedagogical field, the finding of this study could contribute to English language teaching in Thailand and other English as a Foreign Language context by providing a basic guideline to design other English writing and thinking courses based on a genre-based approach and blended learning. With a few adjustments, it could be implemented to other writing courses. Since the model instruction of this study was designed as a 15-week English writing course, a few adjustments in terms of time, the proportion of the face-to-face activity and online activity, the tasks and the level of paragraph writing could be made. Moreover, the findings of the study not only provide significance for the development of writing and thinking skills, but they may also contribute to the instruction of other language skills, other instructional approach, or in other subjects.

Last, regarding the significance of the research, the findings may reveal ways in which the study could be undertaken in the classroom where either a genre-based approach or blended learning environment are employed to promote the writing ability of Thai undergraduate students. Also, it is hoped that the findings of the study may shed some light for other researchers to conduct further studies on the genrebased approach and blended learning of the other language skills including listening, speaking, and reading for undergraduate students. Therefore, the data gathered in this study would facilitate a grounded understanding on implementation of a genre-based in blended learning environment to promote writing and thinking skills among the undergraduate students in Thai university.

## CHAPTER II LITERATURE REVIEW

In order to develop a genre-based instructional module in a blended learning environment, a review of literature was conducted consisting of the four major areas of the study which are second language writing, thinking skills, genre-based approach and blended learning. This paper presents the literature review on the mentioned topics.

#### 2.1 Second Language Writing

The term "writing" has been defined by many experts. The general idea of it is the art of putting text together to convey an idea that the writer intends to communicate.

According to Matsuda and Silva (2010), writing can be described as both the written text, which is the combination of letters that resemble the sound that people make, and the act of constructing the written text. Nunan (2003) describes writing as a physical act of committing words and ideas to some medium. On the other hand, it is the mental work of formulating an idea, expressing it in an appropriate way, and organizing it into a comprehensible paragraph. Also, Byrne (1991) states that writing is the act of forming the symbols which have to be arranged to form words, and arranging the words to form sentences. In reality, however, people produce a sequence of sentences arranged in a particular order and link them together in certain way in order to form a text. Therefore, writing is not just putting the alphabet together in order to imitate the sound. As a writer, writing requires certain skills, e.g. outlining, planning, and organizing the idea, in order to create paragraphs that will be understood by the readers.

Furthermore, writing is a productive skill that involves a hierarchy of subskills that range from the mechanical through to the ability to organize a written text. Therefore, writers need to have an extensive knowledge base, meaning that writers need to have knowledge of connected discourse. Knowing only the vocabulary and grammar is not enough, writers need to be able to produce grammatically accurate sentences, connect and punctuate these sentences, select and maintain an appropriate style, signal the direction that the message is taking, and anticipate the reader's likely questions so as to be able to structure the message accordingly (Thornbury, 2006).

By the same token, Matsuda and Silva (2010) mention that the writing process involves a series of highly complex cognitive activities that take place in response to a rhetorical situation – a complex web of relationships between the elements of writing, including the writer, the reader, the text and reality. Writers are not only presenting their view of reality but also constructing their discursive identity, which may affect the way the text is read and responded to.

Consequently, it can be concluded that writing is a complex skill for most people since writing is not just grouping the alphabets on a piece of paper, but it requires planning skills – outlining and organizing ideas – as well as writing abilities including grammar proficiency, discourse competence, sociolinguistic competence, and strategic competence. Moreover, the writers need to be aware of a rhetorical situation which defines what to write, how to write and who will read.

#### 2.1.1 First language and second language differences

Unlike writing in general, there are some distinctions between writing in a mother tongue and writing in a foreign language. Silva (1993) argues that "L2 writing is strategically, rhetorically, and linguistically different in important ways from the L1 writing." Silva (1993) also notes that the L2 writer tends to write fewer words, make more errors, use more simple structure, and receive lower evaluation. Focusing on the discourse level, it appears that the L2 texts use a different pattern of organization that is also stylistically different from L1 texts.

In addition, Hyland (2003) suggests the distinctions between the L1 and L2 writer that affect proficiency in L2 writing are as follows:

### (1) Individual difference

It refers to linguistic, social, and psychological factors that play a role in the students' successful acquisition of a second language. Students at the same level are

different in their learning backgrounds, their attitudes, and their personalities, affecting how quickly, and how well, they learn to write in a second language.

## (2) Language and strategy difference

Unlike the L1 writer who has a vocabulary of several thousand words, and is able to handle grammar easily, second language students have difficulty in adequately expressing themselves in English.

## (3) Cultural difference

Cultures help shape students'background understanding, or schema knowledge, and impact on how they write. Culture can have an impact on the way students write.

Therefore, writing in a second language is a challenging task for L2 writers. That is because L1 and L2 writers are diverse in terms of their linguistic backgrounds, their social circles, their audiences, their attitudes, and their personalities. Moreover, L1 and L2 writers are dissimilar in terms of their languages, cultures, and their strategies as well.

In the researcher's opinion, there is the gap between the ability to write in L1 and L2 due to the students' knowledge of the lexis and grammar. The students know the words and the structures, but they may not know how to construct writing using the language knowledge properly and correctly. Also, students with low confidence in using new words and structures in their writing are limited in their writing ability.

Due to the differences between L1 writing and L2 writing, it is crucial to know the language knowledge in writing.

## 2.1.2 Language knowledge in writing

The knowledge of writing is grounded information for the instructor and the course designer to apply in their writing classroom. Also, the information is also significant for the English language writing students in terms of their guidelines of writing a text. Therefore, many experts have discussed on this topic.

To begin, Johnson (2005) summarizes the critical areas of knowledge that are involved in second language writing, which are:

## (1) Language knowledge

Writers need to have fluent access to linguistic resources (e.g. vocabulary), grammatical knowledge, and orthography. Writers also need to have knowledge of how language functions in discourse (e.g. knowledge of organizational structures) and society (e.g. functional uses of written language and the constraints of formality). The area of language knowledge provides the most outstanding distinction between first and second language writers.

(2) Topic knowledge

Writing flows easily on a topic that is familiar. Topic knowledge has been proved to affect the quality of revision in both children and adults.

### (3) Genre knowledge

Genre is important in writing for a specific purpose, in the way that writers should know something about the genre that they write in Since different genres are dissimilar in terms of vocabulary, grammatical patterns, and formatting, these differences therefore affect the choice of vocabulary and sentence structure in the writing.

(4) Audience knowledge

Writers need to know something about the readers of their writing. It is important because it takes into account of what the reader wants to know, which vocabulary should be used, and what the reader's attitude toward the topic is likely to be.

## (5) Task schemas

A task schema is information that is stored in the part of the long-term memory which specifies how to carry out a task. It includes information about the task's goals, the process required to accomplish the task, and how the task will be evaluated.

## (6) Metacognition

Metacognition is "a kind of higher-order thinking that involves the active management of the cognitive processes engaged in a task."

Additionally, Grabe and Kaplan (1997) and Weigle (2002) provide the taxonomy of language knowledge relevant to writing. This particular knowledge is useful in terms of designing and scoring writing tasks for assessment. The language knowledge can be divided into three types as shown in Table 1.

Linguistic	It includes knowledge of structural elements of the		
knowledge	language, for example:A. Knowledge of written code e.g. orthography, spelling, punctuation, and formattingB. Knowledge of phonology and morphology e.g. sound, syllabus, morpheme structureC. Vocabulary e.g. interpersonal, formal and technical, topic-specific, non-literal and metaphoricD. Syntactic/structural knowledge e.g. basic syntactic patterns, preferred formal writing structures, tropes and figures of expression, metaphors/similes		
จ Снเ	<ul> <li>E. Awareness of differences across languages</li> <li>F. Awareness of relative proficiency in different languages and registers</li> <li>It refers to the knowledge of the way in which cohesive text is constructed, for example:</li> </ul>		
Discourse knowledge			
	A. Knowledge of cohesion and syntactic parallelism		
	<ul> <li>B. Knowledge of informational structuring (topic/comment, theme)</li> <li>C. Knowledge of semantic relations across clauses</li> </ul>		

	D. Knowledge of recognizing main topic		
	E. Knowledge of genre structure and genre		
	constraints		
	F. Knowledge of organizing schemes (top-level		
	discourse structure)		
	G. Knowledge of inference		
	H. Knowledge of differences in features of		
	discourse structuring across languages and		
	cultures		
	I. Awareness of different proficiency levels of		
	discourse skills in different languages		
Sociolinguistic	It includes knowledge of appropriate language use in		
knowledge	society, for example:		
	A. Functional uses of written language		
	B. Application and interpretable violation of		
	Gricean maxims		
	C. Register and situational parameters		
	a. Age of writer		
	b. Language use by writer		
	Proficiency in language used		
	CHULALONGKOR d. Audience considerations		
	e. Relative statuses of interactants (power/		
	politeness)		
	f. Degree of formality		
	g. Degree of distance (detachment/		
	involvement)		
	h. Topic of interaction		
	i. Means of writing (pen/pencil, computer,		
	dictation, shorthand)		
	j. Means of transmission (single		
	J. Weaks of transmission (single		

page/book/read aloud/printed)	
D. Awareness of sociolinguistic differences	
across languages and cultures	
E. Self-awareness of roles of register and	
situational parameters	

According to Canale and Swain (1980), writers need to have the following competences: grammatical competence – knowledge of grammar, vocabulary, and language systems; discourse competence – a knowledge of genres and the rhetorical patterns that create them; sociolinguistic competence – the ability to use language appropriately in different contexts, understand readers, and adopt an appropriate authorial attitude; and strategic competence – the ability to use a variety of communicative strategies.

Based on the abovementioned information, L2 writers need to have knowledge in language, topic, genre, readers, task, and metacognition, in order to compose the text. Additionally, an awareness of discourse and sociolinguistics is also needed. Knowing this information is useful for the teachers in terms of second language instruction; for example, designing appropriate courses for L2 writers, and conducting the language assessment.

However, the competences do not identify the writers' problems in second language writing, thus the problems of second language writing are another issue that the writing teacher needs to be concerned about.

## 2.1.3 The problems of second language writing

Writing is one of the most problematic language skills; it is a difficult activity for most people, both in their mother tongue and in a foreign language. Weigle (2002) states that second language was defined as control over the linguistic elements of second language, that is, "second language writers use the same writing processes in their second language as in their first, and expertise in writing can transfer from the first to the second language, given at least a certain level of language proficiency" (p. 35). Silva (1993) reviews the differences between first and second language writing and found that in a second language, writing tended to be "more constrained, more difficult, and less effective" than writing in the first language.

According to Byrne (1991), the problems that cause weak writing abilities are explained as the following:

## (1) Psychological problems

Difficulties in writing occur since the writers have to write on their own. The writers have no chance to interact or to get feedback.

## (2) Linguistic problems

When people speak, incomplete and ungrammatical utterances usually pass unnoticed. In writing, writers have to compensate for the absence of these features and the writer needs to be sure that the text he produces can be interpreted on its own.

## (3) Cognitive problems

Writing is learned through a process of instruction. People have to master the written form of the language, to learn the structure that is less used in speech, and to learn how to organize an idea that is able to be understood by the reader.

Moreover, Matsuda and Silva (2010) argue that writing is a complex phenomenon because writers have to negotiate the elements of writer, reader, text, and reality, and construct written discourse accordingly. Writers need to develop and use various strategies to manage this complex. Understanding the strategic aspect of writing is important for the writing teacher because it enables them to teach "writing", not to teach "about writing". The writers also identify and develop writing by focusing on one of these elements: exploring or discovering what the writer already knows (focus on writer), looking for dissonance or conflict in the community (focus on reader), examining reality through reading (focus on reality), or choosing a form of writing (focus on text).

In conclusion, writing is a challenging skill for the second language writer since there are many factors that cause difficulties when the second-language writer writes in English. Writing in a second language is problematic because the writers have to write on their own and they must be sure that what they write is meaningful for their reader. Also, the writer must be sure that they will not make any mistakes in terms of the language structure; this may cause the problems in terms of interpretation.

## 2.1.4 Second Language Writing Instruction

## 2.1.4.1 The pedagogical purposes of teaching second language

### writing

According to the aforementioned research, it has been shown that writing skills are difficult to acquire. As a second language writing teacher, the purpose of writing should be obvious. Therefore, Byrne (1991) proposes that the pedagogical purposes of writing are discussed as follow:

- (1) The introduction and practice of writing facilitates the provision of different styles and needs by the teacher. For instance, the student who feels unconfident to speak in their second language may feel secure when they write in their second language.
- (2) The tangible evidence of writing helps the students to observe their progress in their second language writing.
- (3) Giving students a chance to explore more than one language skill appears to be more effective. While the teacher concentrates on the aural-oral skills, the teacher could also integrate writing skills into the classroom.
- (4) Writing provides various classroom activities which give students a break from oral work, and it also creates out-of-class activities.
- (5) Formal and informal testing is needed for teaching writing.

#### **JHULALONGKORN UNIVERSITY**

Additionally, second language teachers need to know how to teach second language writing. In order to tackle the problems of teaching and learning second language writing, the teacher should follow the following solutions:

- (1) Language teachers should make the second language students aware of why they should write in English. Explaining the function of writing as self-expression and communication before having the students practice writing, along with exploring the students' intrinsic motivations and extrinsic motivations for writing, will help the teacher design a meaningful task for the students (Grabe & Kaplan, 1997; Kellog, 1994; Ur, 1996).
- (2) The process approach, which can be summarized as a process of planning, writing, and reviewing, is what the teacher should emphasize when

teaching writing. It is obvious that the teacher should provide input before asking the students to write, help the students to develop writing styles appropriate for specific contexts, and make the student aware of how the context of language can influence their writing (Grabe & Kaplan, 1997).

In sum, knowing the purposes of teaching second language writing will help the teacher to apply the best techniques to teach the students. Also, it will give a chance for the students to evaluate their writing progress. By applying the appropriate focus and approach to the second language writing classroom, it might help the students to enhance their writing successfully.

## 2.1.4.2 The focus on second language writing

A number of research studies help the teacher to understand the rationale, to recognize the problems and to develop the second language writing classroom. Hyland (2003) argues that it is helpful if the teacher of second language writing organize the second language writing around the focuses below:

## (1) Focus on language structure

The basis of writing teaching is emphasized by a four-stage process, namely: familiarization (Students learn grammar and vocabulary through the text), controlled writing (Students operate fixed patterns), guided writing (Students reproduce model texts), and free writing (Students apply the patterns they have developed to write text in various genres).

## (2) Focus on text function

By introducing the idea that particular language forms perform certain communicative functions, the students can be taught the functions that are relevant to their needs.

## (3) Focus on creative expression

Fostering second language students' expressive abilities and encouraging the students to find their own voices in producing spontaneous writing can be done in a classroom that is organized around the students' schemata, experiences, and opinions.

## (4) Focus on writing process

The writer is the producer of the text. The writing process model most widely accepted by L2 writing teachers is the 'planning–writing–reviewing' framework that sees writing as a non-linear, exploratory, and generative process.

## (5) Focus on content

Content tells the students what to write about. It involves a set of themes or topics of interest that establish a coherence and purpose for the course, or set out the sequence of key areas of subject matter that the students will address.

## (6) Focus on genre

Genre orientation looks beyond the subject content, composing processes and forms to see writing as an attempt to communicate with the reader. The central belief of genre is that writers do not just write but they write to achieve some purpose.

In conclusion, the appropriate focus either on language structure, text function, creative expression, writing process, or content, might help the teachers to find ways to support their teaching. Also, the writing instruction will be more effective if the teacher can apply the appropriate approach to their classroom.

In this study, writing was used as a productive skill in the written form in the four genres; namely procedure, descriptive, narrative, and expository. The students expressed their ideas or knowledge using their writing ability and their thinking skills in each specific situation. That is because in real life, the writers have to face various types of writing challenges in various circumstances; therefore, they need to be able to choose the appropriate words and grammar structures, together with the text organization in their writing in order to communicate with the reader successfully.

## 2.1.5 Related studies on second language writing

Thailand is one of the countries that use English as a second language, and many researchers in the field of second language writing have investigated the writing problems among Thai University students. The findings are similar in the way that they all found English language writing is a challenging skill for Thai students.

Wongsothorn (1993) conducted research aimed to study the levels of unitary and integrative English skills, and the knowledge of language components among high school and University students in Thailand. She found that ninth grade students were weak in the skills of using English in the sound modality and the graphic modality, needing improvement, especially in the skills of reading and writing. Twelfth grade students had a medium level of English skills in the sound modality, needing improvement, while their skills in the graphic modality were rather weak, with writing skills especially needing improvement. Also, university students had medium-level skills in both the sound and the graphic modalities, needing improvement, especially in the skills of writing and reading-writing (integrative skill), which were very weak. Thus, the findings proved that the writing skills of Thai students at the secondary level, high school level, and university level are less proficient.

Pawapatcharaudom (2007) investigated English language learning problems and the learning strategies used to solve them, in order to achieve the target goal of Thai students in an international program at Mahidol University. The researcher found that the most serious English problem reported by this group of students was writing skills. Pawapatcharaudom discusses the fact that that writing is a productive skill. Therefore, it is too complicated for the Thai students to acquire since it involves not just the graphic representation of speech, but the development and presentation of thoughts in a structured way. Pawapatcharaudom found that the students were unable to write an essay within a limited time, unable to write an academic paper in English, unable to use grammatical rules perfectly in writing any papers, and unable develop a suitable structure for the content.

According to the previous studies related to the Thai students' writing abilities, Thai students make errors in terms of grammar, word choice, and sentence structure. However, there are more errors that the Thai students made.

Thep-Ackrapong (2006) studied the overall patterns or errors found in Thai EFL students' written products. The results showed that there were two major sources of errors that are at the rhetorical level, and the sentential level. At the rhetorical level, the Thai rhetorical pattern and the authority of the text are major influences on the inaccurate writing of Thai writer. At the sentential level, the differences in the concepts of Thai and English language cause the grammatical errors among Thai writers.

Bennui (2008) analyzed and described the features of L1 interference in paragraph writing by the English-minor students who enrolled in the Basic Writing course at Thaksin University. The findings showed that among the syntactic interference, grammar errors seemed to be the most continual problem. Thai students often create inter language sentence structures; their English sentences are mixed with Thai grammar rules such as word order and modification. The mistakes also occur because many English grammar elements are not found in Thai such as articles, indefinite determiners, and verb-tense. Moreover, the students' English sentences were also inevitably influenced by Thai sentences.

Bootchuy (2008) observed the extent to which Thai graduate students transferred their Thai into academic English in terms of ill-formed sentences, and found out the different error types that occur. The errors that the researcher found are the omission of subjects, objects, and complements; using adjectives as main verbs; omission of transitive verbs before direct objects; phrasal verb errors; using serial verbs constructions; redundancy of two conjunctions; lack of subordinators; misplacement of modifiers and quantifiers; disordering of compound nouns; run-on sentences; fragments; and word by word translation.

Pinyosunun et al. (2009) examined and found causes of problems in using English, in 929 international graduate students of four private universities in Thailand. In the case of writing, the results of this study show that subject writing proficiency was low. The writing errors included sentence arrangement, the use of punctuation, and grammatical structure.

Watcharapunyawong and Usaha (2013) analyzed writing errors caused by the interference of the Thai language, regarded as the first language (L1), in three writing genres, namely narration, description, and comparison/contrast. The results revealed that the first-language interference errors fell into 16 categories: verb tense, word choice, sentence structure, article, preposition, modal/auxiliary, singular/plural form, fragment, verb form, pronoun, run-on sentence, infinitive/gerund, transition, subject-verb agreement, parallel structure, and comparison structure. From the results, it can be seen that each writing genre had a different frequency of errors, which could be used to claim that when teaching writing, the genre also had an impact on L1 error categories.

Ka-kan-dee and Kaur (2014) examined the difficulties that Thai EFL English major students experienced when writing argumentative essays. They found that the main difficulties faced by Thai EFL English major students were "vocabulary, grammar structure, structure of argumentative writing, providing solid evidence, time constraints, organized idea, fulfilling task demand, understanding the questions, L1 transfer and translating, writing the thesis statement, interpreting the questions, pacing, evaluating, topic choice and length." Additionally, the students experienced various difficulties ranging from 'finding solid evidence to support the thesis statement' to 'how to write a good thesis statement to convince readers'. These difficulties were prominent barriers to writing argumentative essays in the Thai context.

From the findings above, it can be concluded that writing has become the most difficult skill for Thai students at every level. That is because writing requires knowledge of the grammatical rules, the vocabulary, and the structure of writing. Additionally, the students have difficulties in finding the evidence to support their writing, and also they are unable to apply the proper structure that is appropriate to their writing content. Therefore, the teacher should place emphasis on the grammatical rules that are appropriate to each writing genre. Also, practice at the 'writing in sentences' level should be considered.

The literature shows that there are many researches on the problem of Thai students' writing ability and ways to solve the problems. Somehow, the research on the use of technology to improve writing skills in Thailand is still limited. Thus, an appropriate knowledge of writing instruction, a suitable teaching approach and the implementation of technology in the EFL writing classroom might be the proper way to help improve Thai students' writing ability.

## 2.2 Genre-based approach

### 2.2.1 Genre

The terms genre has been defined by many experts with the basic ideas that it is the set of language and structures that the writers use to create the text in each specific purpose. To start with, Yasuda (2011) defines genre as "systemic functional linguistics (SFL), which sees language as a resource for making meaning in a particular context of use rather than as a set of fixed rules and structures". Additionally, Hyland (2014) defines the terms "genre" as the grouping of text representing how writers typically use language in response to a recurring situation. A genre represents a group of texts that share a communicative purpose by sharing similar discourse structures and by using the language in a similar way. Genre is the knowledge that responds to a particular rhetorical situation – a particular social and material condition under which written expression and communication take place.

Therefore, genre means the category of text that share the same text organization, language features, and the communicative purpose.

## 2.2.2 Genre-based writing

The term "genre-based writing" is not new, and it has been defined by many experts.

First, genre-based writing has provided a powerful way of understanding situated language use since it is the way of grouping together texts that have similar purposes, structures, and contexts (Hyland, 2003). To make it clearer, Swales (1990) supports that genre and community need to be together in order to exhibit how meanings are socially constructed in writing. Meaning that genre is not only the collection of the text but it is the knowledge that we have developed through a similar experience in order to see how the texts help construct the specific contexts.

Genre knowledge functions as scaffolding that assists writers in managing the complexity of writing, and assists readers in interpreting the text (Matsuda & Silva, 2010). Also, Thornbury (2006) mentions that genre analysis attempts to show the structure of the particular text-types that are shaped by the purposes they serve in specific social and cultural contexts. A genre-based approach rejects a process approach to teaching writing; nevertheless, it starts with model texts that are subjected to analysis and replication.

Additionally, genre is not only the types of writing but also a communitybased resource where the reader and the writer with the same focus could share their ideas and knowledge. Hyland (2015, p. 33) affirms that "genre is the interface between individual and community: the ways that academics who, at the same time as they construct their texts, also construct themselves as competent disciplinary members who have something worthwhile to say within their framework of understanding and values." He also mentions that genres are "community resources that allow users to create and read text with some assurance that they know what are they dealing with". Since the discipline is a community language that helps join writer, readers, and text together (Hyland, 2015), the writers not only construct the text but also construct themselves as disciplinary members.

In summary, a genre-based writing approach is a way of writing that emphasizes on the use of appropriate language in different types of writing text and recurring situations. This concept is important in teaching writing because the writing teacher should be aware of teaching the students when, what, and how they will write. In addition, in order to facilitate the students to be the members of the writing community, it is crucial for the writing teacher to know the types and the teaching and learning cycle of genre analysis.

## 2.2.3 Types of genre

Writing genres are categorized into many types, and each type of genres has its own purposes of usage and the move structures.

To begin, Hyland (2014) provides examples of genres in seven types as shown in Table 2.

Genre	Purpose	Example
Recount	To provide information about a	Personal letters, police reports,
	situation, to present the experience	insurance claims, incident
	in its original sequence.	reports
Procedure	To give instructions or to show	Instruction manuals, science
	how to do something.	reports, cookbooks, DIY
		books
Narrative	To entertain by giving the	Novels, short stories
	character's information and	
	experience	

Table 2: Types of	genres
-------------------	--------

Description	To define, classify, or generalize	Travel brochures, novels,
	about the factual events	product details
Report	To present factual information by	Brochures, government and
	classifying and describing their	business reports
	characteristics.	
Explanation	To give reasons for a state of	News reports, textbooks
	affairs or a judgment.	
Exposition	To give arguments for the purpose	Editorials, essays,
	of an idea	commentaries, forum

Similarly, Derewianka (1990) has identified six main types of genre which according to their primary social purposes include:

- 1. Narratives: telling a story, usually to entertain;
- 2. Recount: telling what happened;
- 3. Information reports: providing factual information;
- 4. Instruction: telling the listeners or readers what to do;
- 5. Explanation: explaining why or how something happens; and
- 6. Expository texts: presenting or arguing a viewpoint.

Beers and Nagy (2011) state that students are implicitly required to distinguish among narrative, descriptive, and the persuasive genres that include explanation, persuasion, and compare/contrast since they were in the primary grades. Therefore, the four genres, namely narratives, descriptive, procedural, and persuasive that will be taught in this course are benefit for the students not only in their further courses required in their study program, but it is the genres that are common for the students' daily life and what they have implicitly known and have experienced.

Knowing the characteristics of each genre that they have to write will help the students to get the clear image of the paragraph they have to write better. Thus, in order to help the students to get the better understanding of the function and the relationship of the text that they have to compose, the move analysis is crucial in terms of the implementation as one of the lesson's activity.

## 2.2.4 Move analysis

Kanoksilapatham (2005) mentions that "move analysis, as articulated by Swales, represents academic RAs in terms of hierarchically organized text made up of distinct sections; each section can be subdivided into moves, and each move can be broken into steps." Thus, the move is different from the step, and it can be said that there are steps in each move as mentioned by many researchers. Bhatia (1993) defines the word "move" as "discriminative elements of generic structure" Also, Yang and Allison (2003) mention that "move" focuses on the function and purpose of a segment of text at a more general level; while "step" provides a more detailed rhetorical means of realizing the function of a move."

As mentioned earlier that this study focused four genres of writing, namely description, narrative, procedure and exposition, thus, the move structure of each genre is presented in Table 3.

Genre	Definition	Move-structure
Description	A text that explains the idea, place, person, and thing by listing characteristics, features, and example.	<ol> <li><u>Introduction</u> – it introduces the thing, people, or place that the writer will describe together with the writer's opinion about it.</li> <li><u>Information</u> – it gives background information about the thing, people, or place and may describe the writers' feeling about the items. It also describes how the item looks, smells, feels, sounds, and tastes.</li> <li><u>Conclusion</u> - it restates the ideas in the topic sentence using different words</li> </ol>

Table 3: Move structure of the descriptive genre, narrative genre, procedural genre, and persuasive genre.

Narrative	A story text which is a	
INallative	A story text which is a fiction.	1. <u>Orientation</u> – the starting
		point of the story usually tells when and where the
		story begins
		2. <u>Complication</u> – the events
		that start the action and
		involves the character into
		the problem.
		3. <u>Resolution</u> – it tells how
		the problem is solved.
	SAM MARY	4. <u>Ending</u> – it tells what has
		come from the experience.
Procedure	A text that tells how to do something	1. <u>Goal</u> – it tells what the
		procedure aimed to explain.
		2. <u>Needs</u> – it describes what
		is needed to complete the
		procedure.
	A second second and a second s	3. <u>Steps</u> – it describes the
	Q ANNA C	step-by-step how to complete
	Charles and the second se	the procedure.
		4. <u>Check</u> – it tells how to
	<b>จุหาลงกรณมหาวทยาล</b>	check if the procedure
Ci	iulalongkorn Univers	worked.
Exposition	A text used to persuade others and also criticize and	1. <u>Overview</u> – it tells a brief
	review ideas and actions.	statement of the writer's
		view about the main topic.
		2. <u>Reasons</u> – it tells the
		points that support the
		writer's view.
		3. <u>Conclusions</u> – it is the
		parts that summing the ideas
		up.

Form the above table, it can be said that each type of paragraph is consisted of diverse moves. Raising the students, awareness to these differences would benefit the students to get the clear idea of the paragraph that they were asked to compose better.

This study requires the students to write a paragraph of 150–200 words where they will be asked to write a recipe in a cookbook, describe a place in their institution, tell an urban legend of their University, and state their opinion toward a given issue. The teacher's goals are to make the key features of each genre silent and request the students to explore the key vocabulary, grammatical and rhetorical features of the samples provided by the teacher. Then, the students will be able to construct their own paragraph based on the samples.

Moreover, the move structure in a paragraph of the sample genre and in the paragraph that the student will be asked to write will share the same move structure of paragraph essay so that are topic sentence move, supporting details, and conclusion so the students will explore the above mentioned move of each specific genres and the steps through the tasks. The move structure of a paragraph essay is presented in Table 4.

Move	Example	
Topic sentence move	Procedure: If you are serious about managing your time better,	
C	you should follow this procedure.	
UHU	Description: I have an ancient abacus from my mother's village.	
	Narrative: When I was thirteen, I had a great surprise.	
	Exposition: In my opinion, the internet is the most valuable tool	
	we have today for assessing information.	
Supporting details move	Procedure: Next, make a schedule that you can follow.	
	Description: My abacus has a wooden frame, beads, and ten	
	metal bars.	
	Narrative: My voice was trembling, but I could control it.	
	Exposition: In addition, you can find scholarly information on	
	almost any topic you want to study.	
Concluding sentence	Procedure: If you follow these steps, you will have a happier	
move	and more organized life.	
	Description: With an abacus, my children touch the beads can	
	see why the answer is correct.	
	Narrative: That was the most delicious sandwich I ever ate.	

Table 4: Move structure of a paragraph essay (Savage & Shafiei, 2012)

Exposition: In today's world the more you know the better off
you are; the internet may very well hold the key to success.

Knowing the types and the moves of genres may be the gateway for the students to get a clear idea of what and how they have to write. Therefore, this course is designed to provide the students with linguistic knowledge in the following genres, namely: procedural, descriptive, narrative, and persuasive; through the implication of technology as a tool in the blended learning environment, in order to shape the students into effective writers. The course will provide the students with broad guides to further their writing.

In order to help the writing to be more effective, the genre teaching and learning cycle is a process that the students can use to develop the text and also to understand the text better.

## 2.2.5 Genre analysis

The concept of genre-analysis or the exploration of the use of the language has been delineated by many scholars. First, genre analysis is a developing multidisciplinary approach to the study of text drawing from studies in linguistics. It is a branch of discourse analysis that explores the specific used of language (Hyland, 2014). According to Bradford-Watts (2003), genre-analysis is focused on the common patterns of grammar usage, key vocabulary, and text structure in a particular text types. Hyland (1992) states that genre-analysis is the study of how the language is used in each specific context. Moreover, Bhatia (1991) explains that genre-analysis is "a framework which reveals not only the utilizable form-function correlations but also contributes significantly to our understanding of the cognitive structuring of information in specific areas of language use, which may help the ESP practitioners to devise appropriate activities potentially significant for the achievement of desired communicative outcomes in specialized academic or occupation area." According to Hyland (2003), genre analysis is applied to find the link between the linguistic features of genre and the action they perform. Henry and Roseberry (2001) utter that the aim of a genre analysis is to identify the moves and strategies of a genre, the acceptable order and the key linguistic features. Also, Hyland (2014) states that "genre analysis is a powerful tool to help teacher uncover connections between language and types of texts and between form and functions, enabling us to offer students information and activities that raise their awareness of genres and perhaps make them better writers." Additionally, Kanoksilapatham (2007, p. 2) points out two typical characteristics of genre-analysis as explained below:

- A. Move analysis (top-down approach)
  - 1. Rhetorical organization / structural organization
  - 2. Two levels of analysis: move and step status of a move/step: obligatory and optional
  - 3. Sequence of moves (opening and closing moves)
  - 4. Cycle of moves
- B. Linguistics features (bottom-up approach)
  - 1. A cluster of linguistic features (e.g. grammatical and lexical features and constructions) co-occurring to perform a communicative function
  - 2. A move can be a phrase, a sentence, a group of sentences, or even a paragraph
  - 3. Commonly used features in each move

In brief, the genre analysis is the study of the language used in the text that also illuminates the process of communication in each particular genre. Hence, it is a useful strategy that the L2 writing teacher should apply in the classroom. However, the knowledge of the processes to conduct and the activities genre-analysis is crucial.

In order to conduct the genre-analysis in the L2 writing class, it is very important for the teacher to know the steps of genre-analysis. Many experts have proposed the steps and the activities of the genre-analysis that helps the teachers to get the better idea on applying the genre-analysis into the classroom. Hyland (2014) proposes the steps of the genre analysis as the following:

- 1. Identify how text is constructed in terms of functional stages or moves.
- 2. Identify the features that characterize text and their communicative purposes.
- 3. Observe the understanding of the writer and the reader in each particular genre.
- 4. Learn how the genre relates to users' activities
- 5. Explain the selection of language in terms of social, cultural, and psychological context, and
- 6. Provide insight for language teaching

According to Bhatia (1993), the steps of genre analysis that aim to emphasize the important of the texts in contexts and pay attention to the reflection on what is happening during analysis are as follows:

- 1. Select the text that represent each genre that the teacher intends to teach;
- Put the text in a situational context i.e. use the reader's background knowledge and text clues to understand where the genre is used, who uses it, and why it is written in the particular way.
- 3. Identify how the texts are structured and written.
- 4. Refine the situation analysis to more clearly identify users' goals, who are the writer and the reader, the network of surrounding text, and the context in which the genre is used;
- 5. Compare the text with other similar genre related texts to ensure that it represents the genre;
- 6. Study the institutional context in which the genre is used to better understand the conventions that text users often follow;
- Analyze the language at the linguistics level (looking at common vocabulary and grammar, types of cohesion, move structure, and soon),
- 8. Gather information from specialist information to confirm your findings and to add the psychological reality to the analysis.

Table 5 shows the relationship of the steps of genre based analysis based on Bhatia (1993) and Hyland (2014). Also, the conclusion of the genre-analysis of this study is presented.

Steps of genre analysis (Bhatia, 1993)	Steps of genre analysis (Hyland, 2014)	Genre analysis of this study
<ol> <li>Select the text that represent each genre</li> <li>Put the text in a situational context</li> <li>Identify how the texts are</li> </ol>	1. Identify how text is constructed in terms of functional stages or moves	1. Select the text and identify the text construction.
structured and written. 4. Refine the situation analysis to more clearly identify users <sup>,</sup> goals	<ul> <li>2. Identify the features that characterize text and their communicative purposes</li> <li>3. Observe the understanding of the writer and the reader in each particular genre.</li> </ul>	2. Identify the moves of the text, the language features of the text, and the purpose of the text.
5. Compare the text with other similar genre related texts to ensure that it represents the genre	4. Learn how the genre relates to users activities	3. Compare the text with other texts in the similar genre.
<ul> <li>6. Study the institutional context in which the genre is used to better understand the conventions that text users often follow</li> <li>7. Analyze the language at</li> </ul>	5. Explain the selection of language in terms of social, cultural, and psychological context.	4. Study the use of the language in linguistic level, sociolinguistic level and psychological level.
the linguistics level 8. Gather information from specialist information to confirm your findings and to add the psychological reality to the analysis.	6. Provide insight for language teaching	5. Apply the finding into the pedagogical context.

Table 5: The steps of genre-based analysis

Activities are also other important factors to conduct the genre-based writing classroom. Therefore, Miller (2011) suggests a range of activities of the genre analysis that the teacher might use as follows:

(1) Genre and context awareness activities

This activity asks students to focus mainly on the purpose of the communication and the people involved. Types of activities could include noticing

how language becomes formal or informal depending on the audience. The sample activity is to discuss about the appropriateness of when people should send email or SMS.

## (2) Genre and discourse awareness activities

This activity focus on how genres are structured in different ways, using different moves to achieve the communicative purpose. The types of activities could be comparing the authentic text form the same genre for example; the recipe, and discovery what they have in common in terms of structure.

#### (3) Genre and language awareness activities

This activity focus on the ways different lexico-grammatical structures and patterns are used in different genres to achieve the communicative purpose. The activities include examining an authentic text, highlighting the part of speech, and discuss their use. Also, comparing the texts from the same genre and discuss what tense they use and why is could be possible.

Due to the steps of genre-analysis and the activities, L2 teachers are able to construct the genre-analysis by selecting the text, grouping the text in the situational context and text-type, analyzing the situation and the linguistics in the text, relate the genre to the users, activities (context, discourse, and language), and also provide the insight for language teaching.

## ุหาลงกรณ์มหาวิทยาลัย

## 2.2.6 The Genre-Based Instruction

Since genre-based approach placed great emphasis on the relationship between text-genres and their contexts (Hyon, 1996), nowadays, genre-based approaches have become the main alternative to process approach of writing instruction. Also, the emphasize of the genre-based approach is based on the importance of exploring the social and cultural context of language use and its look looks beyond subject content, composing processes and linguistic forms in order to view a text as a tool in a form of writing text that communicate with readers (Tuan, 2011). Lastly, the explicit teaching of the linguistic of each genre is the main focus the genre-based approach in teaching the L2 novice student (Christie, 1990).

To make this approach become possible in explicit teaching of the genre-based approach, the genre teaching and learning cycle need to be employed. The genre teaching and learning cycle comprises of three phrases namely, modeling of a "sample expert" text, joint-negotiation of text with teacher and peers, and construction of text by individual student (Cope & Kalantzis, 1993). The objective of this cycle is to allow the students to use genre flexibly. It allows students to enter any stage of the genre.

The three phases of the teaching and learning cycle by Martin and Rose (2005, p. 252) is explained in Table 6.

The phases of the teaching	Purposes
and learning cycle	
Deconstruction	In this phase, the teacher introduces the model text in the specific genre that students are expected to write. Then, the teacher guides the students to deconstruct model text through demonstration and modeling, which is followed by discussing the purposes, text structures and language features of the particular genre.
Joint construction	In this phase, the teacher shares responsibility with students for writing in the same genre. Teacher and students work together to co-construct texts that are similar to the model text that they already learned. Students start applying the linguistic features of the specific genre that they are learning.
Independent construction	In this phase, students work independently to construct their own text in the particular genre. The teacher is expected to scaffold and guide the students.

Table 6: Teaching and learning cycle (Martin & Rose, 2005, p. 252)

Furthermore, Hyland (2003, 2014) states that genre-based writing instruction places emphasis on teacher-supported learning and peer interaction, which compose the five stages of the teaching and learning cycle shown in Table 7.

Stages of teaching	Purposes	Activities
and learning cycle		
Developing the context (Contextualizing)	In this stage the teacher has to raise the students <sup>-</sup> awareness of the institutional and the social purpose of genre. Therefore, the students are introduced to the social context of the genre to learn the use of each genre in the general context, to learn its social purpose, and the immediate context of the situation.	<ul> <li>Present and discuss the context through pictures, films, site visits, realia, guest speakers, excursions etc.</li> <li>Provide the students with analytical tasks</li> <li>Discuss the cross-cultural comparison between the target context and the home context</li> <li>Explore register features of sample texts in each genre to raise student awareness of the context</li> <li>Engage students in simulations, role plays, or activities that focus</li> </ul>
		on aspects of the target culture
Modeling and deconstructing the text (Modeling)	It is an important scaffolding activity that involves the discussion of the grammatical and rhetorical features of each genre. The purpose of this stage is to raise the students <sup>,</sup> awareness of each genre.	<ul> <li>Text-level tasks:         <ul> <li>Naming stages and identifying their purposes</li> <li>Sequencing, rearranging, and matching</li> <li>Comparing texts</li> <li>Identifying different and similar simple texts as particular genres</li> </ul> </li> <li>Language tasks:         <ul> <li>Reorganizing the paragraph</li> <li>Completing gapped sentences</li> <li>Substituting a feature (e.g. tense, modality, voice, topic sentence)</li> <li>Collecting examples of a language feature</li> <li>Working in groups to correct errors</li> </ul> </li> </ul>
Joint construction of the text (Negotiating)	Teacher and students work together to construct a whole example of the genre, with the teacher- supported practice in the genre.	<ul> <li>Teacher-led whole class construction on the board</li> <li>Collecting information through research and interviewing</li> <li>Small-group construction of texts for presentation to the whole class</li> <li>Completing unfinished or skeletal texts</li> </ul>

Table 7: The teaching and learning cycle (Hyland, 2003, 2014)

Independent construction of the text (Constructing)	The purpose of this stage is for the students to apply what they have learned and write a text independently-monitored by the teacher.	<ul> <li>Creating a parallel text following a given model</li> <li>Creating a text using visual or audio stimulus</li> <li>Editing a completed text</li> <li>Negotiating an information/opinion gap</li> <li>Practice a range of pre-writing activities e.g. brainstorming, free writing, cubing, etc.</li> <li>Outline and draft a text based on pre-writing activities</li> <li>Revise a draft in response to others' comments</li> <li>Proofread and edit a draft for grammar and rhetorical structure</li> <li>Read and respond to the ideas/language of another's draft</li> <li>Research, write, and revise a</li> </ul>
Linking related text/ Comparing text (Connecting)	This final stage provides opportunities for students to investigate how their studies on genre are related to other texts that occur in the same or similar context, or in other genres they have studied.	<ul> <li>whole text</li> <li>Comparing the use of genre across different disciplines, or cultures</li> <li>Studying how the information changes when written for different readers or purposes</li> <li>Transforming texts for different media</li> <li>Researching other genres used in the same situation</li> <li>Comparing written and spoken genres</li> <li>Interviewing the text user</li> </ul>

In addition, Derewianka (1990) summarized the teaching – learning cycle and suggests that there are two main teaching-learning cycles in standard genre-based writing teaching: writing with the class and writing independently.

	learning cycle (Derewian Stages in the teaching and	
	learning cycle	Purposes
	Building knowledge of the field (genre)	Activating students, schema is essential for enabling students to know something about the topic that they will write on, so that they are able to develop it easily into a complete essay. Schema activation encourages students to determine a purpose, organization and readership.
Writing with the class	Exploring the genre	This activity provides the students with input about the organization of the text that they are going to write. Teachers encourage the students to focus on the grammatical features employed in the text.
	Joint text construction	Teacher becomes a co-writer with his/her students to shows the students the way to write a text using a certain text-type along with a particular organizational pattern. Teacher also reinforces the use of generic structures and grammatical features in the meantime.
	Building knowledge of a similar field	This stage is similar to the building of genre in the writing-with-the-class phase. In this case, there are two main activities that the students need to go through. These are forming a small group, and brainstorming and outlining ideas.
Writing independently	Drafting, revising, and conferencing	After the students have outlined their ideas and the outline is approved, the students have to rework their outline according to the text organization in each particular genre. After that, students revise the essay on the basis of the peer and teacher feedback given in the essay conference.
	Editing and publishing	Teacher encourages students to check minor mistakes related to grammar, spelling, punctuation etc. Then, the students are required to submit their revised essays and publish their works.

Table 8: The teaching – learning cycle (Derewianka, 1990)

Table 9 shows the correlation between the three teaching and learning cycle models. It reveals that there is a relationship between the three teaching and learning cycles developed by Hyland (2013), Martin and Rose (2005), and Widodo (2006). It

shows that writing can occur in two ways, which are writing with the class, and writing independently.

Instruction	Martin and Rose	Hyland (2013)	Widodo (2006)
	(2005) Deconstruction: Teacher introduces the model text that the students have to write, and discusses the purpose, structures and language	<i>Setting the context:</i> Teacher and students explore the purpose and the setting of the particular genre.	Building knowledge of field: Teacher activates the students' schema about the topic that they will write on.
Writing with the class	features of the specific genre.	<b>Building the context:</b> Teacher and students analyze the language features of the particular genre.	<i>Exploring the genre:</i> <b>Teacher</b> provides students with input about the purpose, organization and audience of the text.
	<i>Joint construction:</i> Teacher and students co- construct the text by imitating the model text.	<i>Joint construction:</i> Teacher and students work together to construct a whole example of genre.	Joint text construction: Teacher encourages the students to write with her/his help to prepare the students for writing cooperatively.
Writing independently	Independent construction: Students work independently to write the text in the specific genre.	Independent construction of the text: Students apply what they have learnt in their individual writing in an activity which is monitored by the teacher.	Building knowledge of a similar field:Students form a group to brainstorm the outline of their writing.Drafting, revising, and conferencing:Students create their draft through the stages of revising and discussing.Editing and Publishing: Students rework their writing by checking the language features and text organization, and then submit and publish the work.
		<i>Comparing:</i> Students investigate how the given genre that they have been studying is related to other texts that share a similar context.	

Table 9: The teaching and learning cycle models

To sum up, in writing with the class, the ranges of the instruction are based on deconstruction and modeling the genre text. Hyland (2013), Martin and Rose (2005), and Widodo (2006) are all agreed that during this stage, the students are required to do the genre-analysis by modeling the text in order to notice the purposes of the text, the grammar structures and language features. Additionally, the joint construction is another important step of writing with the class, since it allows students to construct the text based on the model. It can be said that it is the stage of collaborative writing.

The idea of the collaborative writing is allied with the study of Vygotsky (1978) which mentions that social interaction plays a significant role in the students' cognitive development. It is believed that working in a community where the member is the group of students who have and learn similar knowledge could help them develop their learning. According to Hyland (2013); Martin and Rose (2005) and Widodo (2006), the collaborative writing is the stage which the students were asked to co-construct the text by mimicking the model text, and to prepare the students for writing individually. Storch (2005) states that collaborative writing can help improve the proficiency of the text in terms of tasks' fulfillment, grammatical accuracy, and complexity. Hirvela (1999) confirms that that collaborative writing provides chances to the students to become a member of a community where they can use each other as assistance and support. In this study, peer review or peer feedback was implemented as one of the strategies to enhance the students' writing as well as thinking skills in the collaborative learning environment. Farrah (2012) states that peer evaluation functioned as an approach that enhances the students writing ability in terms of increasing the students' motivation to write and to learn how to treat writing as a collaborative social activity.

In writing independently, the students are assigned to compose their writing according to the genre. As mentioned by Vygotsky (1978) that "Every function in the child's cultural development appears twice: first, on the social level, and later, on the individual level; first, between people and then inside the child". Hence, in this stage, the students need to write the text independently through the processes of outlining, drafting, revising, editing, and publishing that are monitored by the teacher (Hyland, 2013; Martin & Rose, 2005; Widodo, 2006).

Additionally, Hyland (2013) states that after the students publish their work, the next step of writing independently is that the students should investigate the relationship of the studied genre with other texts that occur in the same or similar context.

From the aforementioned teaching and learning cycle, the instructional model of genre analysis is shown in Table 10.

	<b>Instructional model of genre analysis</b> (Hyland, 2013; Martin & Rose, 2005; Widodo, 2006)	
Writing with the class	1. <i>Modeling the specific text</i> : To explore the purpose and the language features of the text.	
	2. <i>Collaborative writing:</i> To co-construct the text by imitating the model text, and to prepare the students for writing individually.	
Writing independently	3. <i>Self-writing:</i> To compose and monitor the text independently.	

Table 10: Instructional model of genre analysis

Therefore, the genre-based writing approach is a way of writing that places emphasis on the use of appropriate language in different types of written text and recurring situations, which are the situations where the specific writing communication takes place. This concept is important in teaching writing because the teacher should be aware of teaching the students when, what, and how to write the text.

For this study, the model of instruction was designed under the teaching and learning cycle of genre-based instruction. The students were asked to compose the paragraph in four genres that are procedural writing, descriptive writing, narrative writing, and persuasive writing since these four genres are appropriate to the present level of students and their further writing. During the lesson, the students would get through the three stages namely: (1) modeling the text – that the students were asked to do the genre analysis in order to learn the paragraph organization, moves, and language features, (2) collaborative writing – that the students were asked to

constructed the text together, and (3) self-writing – that the students would apply the knowledge from the previous stages to construct their paragraph individually.

#### 2.2.7 Related studies on the genre–based writing approach

There has been a great deal of research relating to a genre-based approach which can be divided into the studies of genre-based writing as to improve the students' academic writing and the studies of genre-based approach in Thailand. Many studies believe that genre-based approach was able to promote the EFL students' academic writing. Thus, many studies put the awareness on applying this approach in teaching writing as follows.

Emilia (2005) studied the effects of using critical genre-based approach (GBA) in teaching English writing to the EFL students in the state university using a qualitative research design. The findings showed that the students' argumentative writing ability improved in terms of having a clear schematic structure, using of evidence to support the argument, and using various linguistic resources. Also, the study proved that GBA could enhance the students' critical thinking skills and critical literacy.

Yusuda (2011) conducted the study to investigate how the EFL writers develop their genre awareness, linguistic knowledge, and writing competence in genre-based writing course through email-writing task with 70 undergraduate students in Japan. The results revealed that the students improve their genre awareness and perceptions.

Chen and Su (2012) investigated the genre-based approach instruction to teach summary writing to Forty-one students in Taiwan. The students were asked to summarize a simplified version of The Adventure of Tom Sawyer. They found that genre-based approach was effective in improving the students summarizing performance in terms of the content, vocabulary and language use.

Flowerdew (2000) conducted the study to investigate the use of genre-based framework for the teaching of the organizational structure of academic writing. The results revealed that there is the occurrence between the generic move structure and problem-solving pattern.

The abovementioned studies showed that genre-based approach has been used in order to solve the writing problems in the EFL students. It could be said that writing might be able to promote by the use of this approach.

In Thailand, the theory of the genre-based writing approach is quite popular. Many researchers have conducted studies on the genre-based approach with the aim of investigating its effectiveness on second language writing among Thai students.

With the belief that genre-based learning can enhance the students writing ability, Krisnachinda (2006) conducted a case study on a genre-based approach to teaching writing in a tertiary context, in Thailand, in order to examine how the genrebased approach to teaching affects the the students ability in the 'writing a recount' genre, and to investigate the students attitude toward the genre-based approach. The findings proved that the students became better in the 'writing a recount' genre and showed a positive attitude towards the genre-based approach. The researcher also claimed that the genre-based approach was an appropriate teaching approach.

Another study on the effects of genre-based writing on the students writing ability belongs to Kongpetch (2003). Kongpetch conducted the study on the implication of the genre-based approach on the teaching of English writing, with 45 third year English majors, in Khon Kaen University. The focused genre was the exposition genre. The students were taught explicitly based on the systematic functional linguistic theory, and the genre-based approach that required the students to write text, paragraph, and clause. The results of the research showed that the genrebased approch has positive effects on the students expository writing. It was suggested by the researcher that the genre-based approach should be implemented in the Thai English language learning context.

Payaprom (2012) was also interested in the effects of a genre-based writing approach on Thai students' writing ability. Payaprom studied the effects of the genre-based approach on Thai students' English literacy development, and explored the students' attitudes towards the teaching programs. The subjects of this study were fourteen third-year students majoring in English. The results showed that the genrebased approaach had a positive impact on students' English writing. The students also showed a positive attitude toward the approach.

In the field of English for Specific Purposes, Changpueng (2009) conducted research on genre-based course development for engineering students. The aims of the study were to investigate the students' needs of English writing skills, to develop the genre-based approach for the students, and to explore the effectiveness of the course and the students attitude toward the genre-based English writing course. The results showed that the most required genre were request emails, enquiry emails and investigation reports. The data from the pre-test and post-test, as well as the interviews, proved that the course was effective. The data from the attitude toward the students had a positive attitude toward the course.

To summarize, the number of studies proved that the genre-based approach is effective in terms of enhancing the students writing ability. Also, the students have a positive attitude toward learning through this approach. However, the studies were mainly focused on improving the students' writing ability and investigating the students' attitude to the paper-based materials. The focus on other skills is also limited. Therefore, this study is to be conducted to apply technological tools in a blended learning environment, to enhance the students' writing ability as well as thinking skills.

## 2.3 Genre-based learning and thinking

Many experts conformed that genre-based not only enhance the students' writing ability but also improve the students' thinking skills. First, genre-based learning can foster the students' critical thinking skills because the approach asks the students to analyze the text's organization and carry out composition strategies (Wongchareunsuk, 2001). Also, genre-based approach has its effectiveness in that it is explicit, systematic, need-based, supportive, empowering, and critical and consciousness raising (Hyland, 2013). Additionally, the genre-based teaching learning cycle key stages, namely; contextualizing, modeling, negotiating, constructing, and connecting, involve the thinking process to help the students complete the written task (Hyland, 2003, 2014). According to Lassiter (2014), genre pedagogy in the classroom offers the teacher the chance to ensure that the students will be able to think critically

about the writing situations they will encounter in the future. Also, it allows the students to understand the practical knowledge necessary for survival in the communities.

Schleppegrell (2004) discusses the genre of analytic exposition, which includes the commitment to a central organizing idea, as well as the ability to develop this idea through the use of supporting information. Kay and Dudley-Evans (1998) mentions that the genre approaches encourage students to participate in the world around them. Also, it allows the students to become more flexible in their thinking and to realize how authors organize their writings. According to Feez (1998), a genre-based approach encourages the students to write a composition with a clear purpose, audience and organization in mind; meaning that the students are encouraged to think about why they are writing a composition, who they are writing for, and how to construct their writing with clear organization.

From the previously-mentioned studies on the genre-based approach, it was revealed that a genre-based approach supports the students in being able to think critically and to develop their idea. Additionally, a genre-based approach helps the students to think in a more flexible and practical way. It has been proven that this approach encourages the students to think and also enhance the students thinking skills.

## จุหาลงกรณ์มหาวิทยาลัย

# 2.4. Thinking skill CHULALONGKORN UNIVERSITY

The term "thinking" has been explained by many experts. Fisher (1998) states that the term thinking skill means the human capacity to think in conscious ways to achieve certain purposes. Such processes include remembering, questioning, forming concepts, planning, reasoning, imagining, solving problems, making decisions and judgments, or translating thoughts into words. According to Department of Education Department of Education and Employment (1999), the national curriculum in England has been revised to include thinking skills in its rationale, under the belief that thinking skills are essential in learning how-to-learn. The list of thinking skills in the curriculum contains: information processing, reasoning, enquiring, creative thinking and evaluating. Johnson and Siegel (2010) give examples of the general taxonomy of thinking skills, as shown below:

Examples of the different kinds of thinking are: sequencing and ordering information; sorting, classifying, grouping; analyzing, identifying part/whole predictions relationships, comparing and contrasting; making and hypothesizing; drawing conclusions, giving reasons for conclusions; distinguishing fact from opinion; determining bias and checking the reliability of evidence; generating new ideas and brainstorming; relating cause and effect, designing a fair test; defining and clarifying problems, thinking up different solutions, setting up goals and sub-goals; testing solutions and evaluating outcomes; planning and monitoring progress towards a goal, revising plans; making decisions, setting priorities, weighing up pros and cons (p. 32-33).

The well-known classification of 'thinking' was elaborated on by Dr. Benjamin Bloom, under the title of Bloom's taxonomy. Bloom's taxonomy of thinking divided cognition into lower-order thinking and higher-order thinking, conceptualizing them into a hierarchical ranking of thinking levels. At the first level, the thinker operates a concrete level of "knowledge". Then, the individual is able to "comprehend" what the facts are about. At the next level, the individual is able to "apply" what they have learned from the facts and subsequent comprehension. After that, 'thinking' allows the thinker to "analyze" what they know by classifying, categorizing, discriminating, or defecting information. Next, the first highest level of higher-order thinking is "synthesis". The thinker is able to put ideas together, propose plans, form solutions and create new information. Last, the other higher-order thinking is "evaluation". At this level, the thinker is able to make choices, select, evaluate and make judgments about information and situations (Bloom, 1956).

In order to think systematically, it is necessary to know the taxonomy of cognitive thinking, as well as the elements of thinking that are also necessary to consider, since they will help the students to think more effectively.

In 1990, a group of cognitive psychologists restructured Bloom's Taxonomy, reflecting relevance to the 21<sup>st</sup> century. The six levels in the revised taxonomy

include, remembering, understanding, applying, analyzing, evaluating, and creating (Wang, 2012). Anderson et al. (2001) provides the verbs which are necessary in analyzing the lower-order thinking skills and higher-order thinking skills as presented in the Table 11.

Classification	Definition	Verbs
	(Anderson et al., 2001; Jansen, Booth, & Smith, 2009)	Verbs
Remembering	Retrieve, recognize, and recall relevant knowledge e.g. facts, terms, basic concepts and answers from long-term memory	choose, define, find, how, label, list, match, name, omit, recall, relate, select, show, spell, tell, what, when, where, which, who, why
Understanding	Demonstrate understanding of facts and ideas by organizing, comparing, translating, interpreting, giving descriptions, and stating main ideas.	classify, compare, contrast, demonstrate, explain, extend, illustrate, infer, interpret, outline, relate, rephrase, show, summarize, translate
Applying	Solve problems in new situations by applying acquired knowledge, fact, techniques, and rules through executing or implementing.	apply, build, choose, construct, develop, experiment with, identify, interview, make use of, model, organize, plan, select, solve, utilize
Analyzing	Examine and break material into constituent parts, determining how the parts relate to one another and to an overall structure or purpose through differentiating, organizing, and attributing. Make inferences and find evidence to support generalization.	Analyze, assume, categorize, classify, compare, conclusion, contrast, discover, dissect, distinguish, divide, examine, function, inference, inspect, list, motive, relationships, simplify, survey, take part in, test for, theme
Evaluating	Present and defend opinion by making judgments about information validity of ideas, or quality of work based on a set of criteria and standards through checking and critiquing.	Agree, appraise, assess, Award, choose, compare, conclude, criteria, criticize, decide, deduct, defend, determine, disprove, estimate, evaluate, explain, importance, influence, interpret, judge, justify, mark, measure, opinion, perceive , prioritize, prove, rate, recommend, rule on, select, support

Table 11: Revised Bloom's Taxonomy

	Compile elements together to form a coherent or functional whole; reorganize elements into a new pattern or structure through generating, planning, or producing.	adapt, build, change, choose, combine, compile, compose, construct, create, delete, design, develop, discuss, elaborate, estimate, formulate, happen, imagine, improve, invent, make up, maximize, minimize, modify, original, originate, plan, predict, propose, solution, solve, suppose, test, theory
--	---	---

As mentioned by Anderson et al. (2001, p. 309) that the Bloom's taxonomy provided the framework of the hierarchy of the six major categories of the Cognitive Process Dimension that ordered in terms of increasing complexity. It could be summarized that the Bloom's taxonomy acts as the steps that the students have to master the lowest stage or the least complex stage of the hierarchy before moving to the higher one. As mentioned by Churches (2008) that before students can create, they must have remembered, understood, applied, analyzed, and evaluated.

Klimova (2013) suggests that students use thinking processes when they compose the text. It can be demonstrated in the following ways according to Bloom's Taxonomy, cited in Klimova (2013): (1) collecting information is one of the lower thinking skills under the category of knowledge, (2) describing the background of the topic is also one of the lower thinking skills, namely: knowledge and comprehension, (3) identifying and comparing arguments is one of the higher lower-thinking skills under the categories of comprehension and analysis, and (4) formulating and verifying conclusions are synthesis and evaluation skills that are among the higher-order thinking skills. Mayer (2002) supports that the revised Bloom's taxonomy is based on a broader vision of learning that not only includes acquiring knowledge but also includes being able to apply knowledge in various new situations.

### 2.4.1 Writing and thinking skills

Writing and thinking are skills that go together. That is when people write, people think about what they have to write. Also, when people write, they will think. According to Vygotsky (1978), Harris (1989) and Menary (2007) claim that writing

can help establish acts of thinking; it is an intellectual tool that can change the way people think. Harris (1989) presents two ideas regarding thinking and writing. The first is "to regard writing as a useful way to perceive language rather than an active and powerful cultural agency of its own right." Second, "the mental differences between literacy and non-literacy have to do with memory (p.102)."

Additionally, there are some researches that study the connection between thinking and writing skills. Langer and Applebee (1987, p. 7) observe that "process-oriented approaches to writing instruction, such as guiding students through brainstorming, journaling, and reviewing peers' work, have been relatively ineffective in helping students to think and write more clearly". Wood and Kurzel (2008) state that peer assessment and peer review is the authentic approach to assess the students' achievement as well as contributes to develop the students' critical thinking, and self-evaluation. Min (2006) mentions that peer review feedback have a positively impact on the EFL students' draft revision and the quality of the writing text. It is to say that, the peer review is the activity that is crucial in developing the students' writing ability.

Stanovich (1986) states that the writing assignments improved students who had stronger critical-thinking skills in the first place. In other words, students who start with better thinking skills increase their writing abilities at a faster rate than students who start with weaker thinking skills.

Flower and Hayes (1981, p. 366), present the cognitive process theory on four key points:

- 1. The process of writing is best understood as a set of distinctive thinking processes which writers orchestrate or organize during the act of composing.
- 2. These processes have a hierarchical, highly-embedded organization in which any given process can be embedded within any other.
- 3. The act of composing is a goal-directed thinking process itself, guided by the writer's own growing network of goals.
- 4. Writers create their own goals in two key ways: by generating both highlevel goals and supporting sub-goals, which embody the writer's

developing sense of purpose, and then, at times, by changing major goals or even establishing entirely new ones based on what has been learned in the act of writing.

It can be concluded that writing and thinking have a connection where they collaborate with each other. That is because thinking is writing. Thus, in order to be able to write meaningfully, the students need to be able to think effectively.

Due to the aforementioned information, the implementation of teaching writing in each genre will be used to improve the students' thinking skills through each stage of the instruction. The students will be stimulated their thinking skills according to Bloom's taxonomy from remembering to creating using writing activities and blended learning. The revised Bloom's Taxonomy will also be applied in writing the lesson objectives and the thinking assessment rubric. The revised Bloom's taxonomy is presented in Table 12.

Categories of revised Bloom's taxonomy	Meaning and action verbs (Krathwohl, 2002)	The sample prompts and activities
Remember	Retrieving relevant knowledge from long-term memory. <u>Verbs</u> : choose, define, describe, give example	Can you give more examples of narrative writing?
Understand	Determining the meaning of instruction messages, including oral, written, and graphic communication. <u>Verbs</u> : discuss, explain, tell, summarize	How does the writer organize the story?
Apply	Carrying out or using a procedure in a given situation. <u>Verbs:</u> apply, plan, model	In your paragraph you should include: - Sequence words to tell the order of events - The sensory and emotional details
Analyze	Breaking material into parts and detecting how the parts relate to one another and to an overall structure or	Surf the internet to find information about the university, for example: the university history, the university building, the

Table 12: The implication of the revised Bloom's taxonomy action verbs in the writing prompts and classroom activities

	purpose. <u>Verbs:</u> compare, survey	university staff, and etc.
Evaluate	Making judgments based on criteria and standards. <u>Verbs</u> : evaluate, justify, tell	Tell someone what you learned from that experience.
Create	whyPutting elements together toform a novel coherent wholeor make an original product.Verbs:design, construct,compose	Write a narrative paragraph of 200 words telling the story of an urban legend about the classroom.

Based on the previous information, it shows that thinking is a skill that goes together with writing. Also, the level and element of thinking are topics that have been discussed. However, thinking skills are also one of the problems in English language teaching in Thailand. Many researchers have conducted research to investigate the problems with thinking skills among Thai students, as mentioned in the following topic.

For this study, the students' thinking skills that were aimed to developed were based on the six elements of Bloom's revised taxonomy namely: remembering, understanding, applying, analyzing, evaluating, and creating. The thinking instruction was conducted together with the writing instruction. To be precise, the students were practiced to employ their lower-order thinking skills and higher-order thinking skills when they composed the paragraph in each genre.

# Chulalongkorn University

# 2.4.2 Related studies on thinking

From the scores on the Programme for International Assessment (PISA) test, it can be seen that Thai students achieve the lowest scores in East Asia. The most common rationale behind those results is mainly because Thai educational systems put their emphasis on the time that the students spend in the classroom while other countries, such as Singapore, adopt the "teach less, and learn more" approach, succeeding in applying it in Singaporean schools. Importantly, the reason that lies behind the unsuccessfulness is the lack of accountability. The solution to the mentioned problems is to apply a system of accountability to the Thai education system. The Thailand Development Research Institute (TDRI) suggested five ways to improve Thai schools, one of which is that students must learn the skills and knowledge necessary to live and work in the 21st century. The ability to think for themselves, critical thinking, and team building are what needs to be emphasized in the Thai educational system (Tangkitvanich, 2013).

Kaowiwattanakul (2012) addresses the factors that affect the level of success in thinking critically among Thai students. There are three main factors, as follows:

- 1. The strong Thai culture of serenity, gratitude, and social harmony among the Thai people has become the weak point in terms of learning. Wallace (2003) mentions that a good Thai person is a follower, conservative, patriotic, friendly, hospitable and yielding. Those characteristics will limit the range of thinking among Thai people.
- 2. The Thai educational system is the main barrier to developing the students' critical thinking. Due to the belief that the parent should be the role model of their children, and that the teachers have the responsibility to tell the students what is right or wrong, the development of the students' thinking is affected since they hardly have a chance to think on their own.
- 3. The school curriculum does not make an effort to promote critical thinking among students. Even though they have changed the educational systems from teacher-centered systems to student-centered systems, the large number of the students in each classroom means they cannot succeed. With a lot of students in one class, it is hard to assess every student. Also, students have limited chances to express their ideas.

With the belief that culture could affect the students' thinking skills, Jersabek (2010) conducted research in order to compare the study behaviors of Thai students and Western students. The MOODLE learning Platform was applied to support the students' interaction. The results show that Thai students are open to the student-centered approach, instigating discussions, brainstorming and using mind-mapping. The research also found that even though the students are eager and willing to

embrace critical thinking and creative techniques, they still find it difficult to do within their cultural boundaries.

Based on the above-mentioned study and associated factors, it shows that the main problem that limits the Thai students' ability is culture. Therefore, it is possible that the educational systems should be adapted and made compatible with Thai culture. Then, it will help the Thai students to improve their thinking skills.

Education is not only crucial for the future of the Thai students but also Thailand. Thus, to help improve the teaching and learning system in Thailand, educational reforms need to be adapted. The required knowledge and skills in the Educational reforms aim to develop Thai students' skills to have a high proficiency in using foreign languages, and to have characteristics which are necessary in a competitive world. Among the crucial skills needed by Thai students are thinking skills.

The decentralized Thai curriculum includes lessons that emphasize thinking skills, the student-centered approach, and school-based standards, with the purpose of fostering the students to think creatively and critically (Foley, 2005; Jantrasakul, 2004). According to Office of the National Education Commission (2000), it is said that "students must be given an opportunity to think, do, check, and verify results for application in real life. They must become self-reliant so they are able to seek knowledge themselves and use the knowledge gained creatively for the public benefit". Moreover, Office of the Higher Education Commission (2013) underlines the role of educational institutions in placing more emphasis on strengthening critical thinking skills than memorization and on developing more practical working skills than learning theories.

Additionally, there are many researches in Thailand that have studied the various approaches that aim to develop Thai students' thinking skills.

Boonphadung and Unnanantn (2015) conducted research to compare the teachers' and students' critical thinking skills before and after implementing the Millers' model activities, and also investigated the students' opinions. They found that the learning activities used for the four steps of Miller's Model (Knows, Knows how, Shows how and Does) helped enable critical thinking in the sampling group. Moreover, Miller's Model helped the sampling group see the prospect of using

knowledge, and then, fortify their knowledge application in the real world. In terms of student satisfaction, the students had a positive attitude toward learning through the Miller's Model activities, and their impressions caused them to be more autonomous students and more assertive in sharing ideas.

Phrakhruvisitpattanaporn and Piromjitrapong (2012) investigated the teaching methods used to develop Thai students' critical thinking. The aims of this study were to study the teaching methods used to develop students' critical thinking, and to study the effectiveness of those teaching methods. The teaching approach toward critical thinking consisted of four components: (1) the principles, (2) the objectives, (3) learning and teaching activities, (4) instructional evaluation of the teaching method. In the process, there were three main parts, that is, introduction, presentation and conclusion. In planning the lessons, they considered five components which define critical thinking: (1) ability to define the problem, (2) ability to choose the information concerning the problems, (3) ability of being aware of the preliminary agreement, (4) ability to determine and choose a hypothesis and (5) ability to reasonably draw a conclusion. On completion, the results showed that the teaching method used to develop critical thinking proved a suitable one in developing an ability to critically think in five ways, among the subjects who studied in the Ecclesiastical School. The method could improve the students' critical thinking ability.

In summary, Thai students lack the ability to think for themselves and think critically because of the culture of seniority and social harmony, the Thai educational system and the large size of the classroom. The Ministry of Education recognizes the problem and has adjusted the curriculum so that it aims to develop the Thai students' thinking skills, both in the Basic Core Curriculum and the Higher Education Plan. However, the teacher in each classroom is also the most important person in facilitating the students' development of thinking skills.

Based on the aforementioned issues, weak writing ability and thinking skills therefore cause major difficulties in learning language. Thus, it is the teacher's responsibility to apply applicable strategies and approaches in their English language classroom, and the genre-based approach seems to be an appropriate teaching and learning approach that helps the teacher to improve writing ability and thinking skills at the same time.

### 2.5 Blended learning

The term blended-learning has been used for at least 20 years in the business environment. First, Sharma (2010, p. 456) defines the terms blended learning as "a course designed to allow workers to both continue in the workplace and study". Sharma and Barrett (2007) supports blended learning as a situation where the employee can continue working full -time and take a training course at the same time. Driscoll (2002) explains that the training means a web-based platform, videos, CD-ROMs, and paper-based manuals. Blended learning was adopted as a way of saving cost. Due to the benefits of blended-learning in the workplace, it is also applicable in the world of language learning and teaching.

In the world of education, the term "blended learning" has been defined by many experts. The Department for Education and Training provides a definition of blended learning as "learning which combines online and face-to-face approaches" (DET, 2003). Oliver and Trigwell (2005, p. 17) state that blended learning is "the integrated combination of traditional learning with web-based online approaches." Kerrs and De Witt (2010) describe blended learning as all combinations of face-to-face learning with technology-based learning, with the belief that traditional education can be supplemented with the use of technology. Stien and Graham (2014) define it as a combination of onsite and online experiences, with the aim of producing effective, efficient and flexible learning. Additionally, Obiedat et al. (2014) state that flexibility and time management of blended learning is noticed as one of the main advantage of blended learning.

Driscoll (2002, p. 1) sees blended learning primarily as a strategy to help start e-learning in the institute: "Blended learning allows organizations to gradually move students from traditional classrooms to e-learning in small steps, making change easier to accept". Bonk and Graham (2006) state that the blended learning classroom is a classroom that integrates a face-to-face classroom with computer-mediated instruction. Moreover, Sharma and Barrett (2007) mention that blended learning refers to a language course which combines a face-to-face (F2F) classroom component with an appropriate use of technology, for example: Internet, CD-ROMs, chat, email, blogs, and wikis. Heinze and Proctor (2004) introduce the model of blended learning that shows a flexible time allocation between the face-to-face classroom and the web-based classroom.

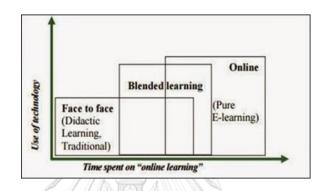


Figure 1: Blended learning model by Heinze and Proctor (2004)

Therefore, it can be concluded that the term 'blended learning' can refer to a combination of the face-to-face classroom with the online classroom, in order to help learning become more successful. However, the term 'blended learning' is defined differently among many researchers.

Blended-learning is the combination of web-based technology in order to accomplish an educational goal (Driscoll, 2002; P. Sharma & Barrett, 2007; Valiathan, 2002).

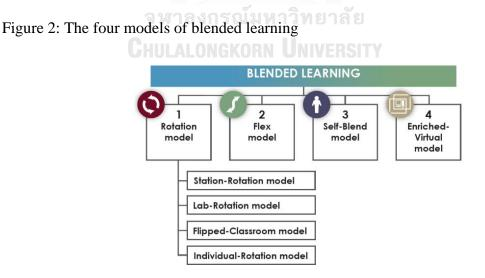
Blended learning is the combination of pedagogical approaches ('e.g. constructivism, behaviorism, cognitivism') to produce an optimal learning outcome with or without instructional technology (Driscoll, 2002; P. Sharma & Barrett, 2007) Lastly, it is skill-driven learning that combines self-paced learning with the instructor's support in order to develop the skills (Valiathan, 2002).

From the definition of blended learning, it can be concluded that blended learning is the combination of two concepts. It could be the mixing of the traditional classroom with the technology-based classroom. It can be the mixing of the media used in the classroom or the mixing of the pedagogical approaches. However, when blended learning is defined similarly among the researchers, it is explained with a belief in the combination of the traditional classroom with the online classroom.

The literature shows that blended learning should be implemented in language learning, since it enhances the pedagogy, can be accessed anywhere and anytime, and increases the cost-effectiveness. Also, the students can manage their learning and have opportunities to interact with other people. By some means, with the appropriate technology-based materials e.g. applications, websites, or social networks, the suitable pedagogical approaches would specifically help Thai students to improve their English writing ability.

# 2.5.1 Blended-learning models

In order to transform the traditional classroom into a blended learning classroom, the knowledge of each model of the blended-learning environment is crucial. Blended learning which is known as combinations of face-to-face instruction consists of several supported models. According to Staker and Horn (2012), the blended learning model can be described as shown in Figure 2.



## 2.5.1.1 The station-rotation model

The station-rotation model is a program in which, within a given course or subject, asks the students to rotate between learning modalities on a fixed schedule, or the teacher's discretion. One of the learning modalities must be online learning, while the other activities might be a small-group work, full-class instruction, group projects, tutoring, or paper-based tasks (Staker & Horn, 2012).

According to Walne (2012), the benefits of the station-rotation model are that it needs a very little adjustment to teaching, materials, and classrooms; it can deal with a large class size since it allows the teacher to work with smaller groups of students, and it facilitates the application of project-based learning in the classroom.

The limitations of this model are that the teacher needs to know how to arrange the right groups for both the face-to-face class and online-learning. Teachers need an effective classroom management system. Also, the online-learning station needs to be easy so that the students can complete it by themselves.

# 2.5.1.2 The lab-rotation model

This model facilitates study within a course by rotation between locations on a fixed schedule, or at the teacher's discretion, from computer lab learning for online learning, through to other learning modalities e.g. traditional classroom (Staker & Horn, 2012). The advantages of this model are that it requires little adjustment in terms of teacher contact and materials from the teacher. It is also cost-efficient. However, the challenge of this model is that the learning lab needs a good learning management system to facilitate effective learning (Walne, 2012)

### 2.5.1.3 The flipped-classroom model

The flipped classroom is one kind of rotation model where students rotate on a fixed schedule between face-to-face teacher-guided practices on campus, during the traditional school day, to self-study online learning after school (Staker & Horn, 2012). Fraga and Harmon (2014) support the idea that in this model, the activities that usually occur during the class time, e.g. lectures and demonstrations, take place at

home or out of class. Meanwhile, the homework which is normally expected to be done at home is done during the class time.

Also, Walne (2012) states that the benefit of the flipped classroom is that it creates free time in class for the teacher to deal with students' problems with their homework. However, the limitation of the flipped classroom is that the students need to be able to access the internet at home. Flipped learning can also be referred to as "reversed instruction", "blended learning," or the "inverted classroom" (Bergman & Sams, 2012).

# 2.1.5.4 Individual-rotation model

In this model, the students rotate individually among the other learning modalities, at least one of which is online learning. Also, the teacher needs to create individual schedules for the students (Staker & Horn, 2012). Walne (2012) provides many examples of the advantages of this model that allow the students to work at his or her own pace. Students can use the modality that works best for them for each task. Also, the fixed schedule is suitable for the students who need a predictable routine.

# 2.5.1.5 The flex model

In the flex model, online learning becomes the main part of the students' learning, since the content and instruction are delivered via the internet. Students are able to move flexibly through different learning modalities and the teacher–of–record is onsite. The teacher provides face-to-face support through flexible activities such as small-group instruction, group projects, and individual tutoring. For example, some flex models may have face-to-face certified teachers who supplement the online learning on a daily basis, whereas others may have little face-to-face involvement. (Staker & Horn, 2012).

### 2.5.1.6 Self-blend model

This model allows the students to complete one or more courses entirely online to supplement their traditional courses. The difference between this model and full-time online learning is that the students self-blend some of the online courses which have online teachers, together with the other courses at school which have face-to-face teachers (Staker & Horn, 2012).

### 2.5.1.7 Enriched-virtual model

This is a type of whole school-experience rather than a course-by-course model, in which the students divide their time between the traditional classroom and learning remotely, using online delivery of content and instruction. This model is appropriate to the school that operates the entire learning online. Students attend the brick-and-mortar classroom for only the first course meeting, and then online learning occurs (Staker & Horn, 2012).

The aforementioned information on blended learning models confirms the belief that the definition of the term, blended learning, is "the mixture between face-to-face instruction and online instruction". However, each model has its own benefits and limitations. Therefore, the teachers who are going to create a blended learning environment should observe the classroom, as well as the needs of the students and the school before using it. The benefits of blended-learning will significantly improve the student's language learning if the teachers really understand the model as well as the classroom.

For this study, the abovementioned blended learning models were not applied in this study since the design of the study was not appropriate with any techniques in the models. This study was planned based on the core concept of the blended learning that the blended learning instruction occurs in two types of environment that are faceto-face, and online. The modeling the text stage and the collaborative writing stage of the teaching and learning model of genre instruction were conducted in the face-toface environment, while the self-writing stage of the teaching and learning model of genre instruction was conducted in the online environment. Hussin, Abdullah, Ismail, and Yoke (2015) mention that the blended learning is benefits in the way that the students could get writing support during the revision and edited stage in the form of feedback or comments from the classmates and teacher, thus that the teacher and the students were requested to do the follow up activity after sharing the paragraph such as liking, commenting, and peer-reviewing.

Therefore, this study aims to develop the technology-enhanced genre-based writing instruction module to enhance Thai students English thinking skills and writing abilities. Technology provides the students with the opportunities to be exposed to various authentic texts in different genres, which will help the students to improve their writing. Genre-based writing places emphasis on those writing on a rhetorical situation, through processes that not only improve the students writing but also their thinking skills. By knowing the purposes of the writing tasks and being able to apply the language appropriately in each genre by using technology, the students will be able to improve their thinking and writing effectively.

### 2.5.2 Related studies on blended-learning

According to the researcher's review of the research on blended learning, there are some studies that have investigated the effects of blended learning on English proficiency in ESL and EFL contexts both learning ability of the students and the attitude toward learning.

With the interest in the effects of blended learning on reading, Sukavatee (2007) conducted research to examine the effects of the Social Constructivism Blended Learning Module on the students' reading ability and reading engagement, with 53 Grade 11 students. The implication of the study was that the reading ability of students with low reading ability improved significantly. However, there was no improvement on the students' reading ability among the students with high reading ability. Also, the students showed more social interaction during the blended-learning instruction. It can be concluded from this study that blended learning could enhance reading ability in low-proficiency students, and encourage collaborative learning.

Research into the effects of blended learning on Thai students' English writing abilities was conducted by Pongto (2011). The study aimed to investigate the students' writing abilities and their attitudes toward blended learning, by using local cultural content with 31 tenth grade students. This study used pre- and post-testing,

questionnaires, interviews and content analysis. A practical implication of this study is that the writing ability of the students was improved significantly, and the students also had a positive attitude toward blended learning using cultural content.

With an interest in the effects of blended learning on intrinsic motivation, Sucaromana (2013) conducted studies to compare the results of blended learning with face-to-face learning. The subjects were separated by gender, intrinsic motivation, and attitude. The experiment group was taught in a blended learning environment and the control group was taught by face-to-face instruction. The results showed that the students who were taught using blended learning had significantly higher levels of intrinsic motivation. They had a better attitude toward learning and a greater level of satisfaction.

Research on the effectiveness of cooperative and blended learning in Learning Grammar has been conducted by Chansamrong, Tubsree, and Kiratibodee (2014). The study was conducted with 100 ninth grade students in order to explore their learning abilities with regard to English grammar, specifically subject-verb agreement, and the students' attitudes to the blended-cooperative learning method. The findings showed that there was a significant improvement in the students' grammar ability, and the attitude of the students toward the blended-cooperative learning method was positive.

Tananuraksakul (2014) explored the Thai undergraduate students' experiences in using Facebook group as blended learning environment in a writing class and found that Facebook proven to be useful as a tool for Thai students to learn.

In addition, blended-learning is able to serve as the tool to encourage the students' to have a positive opinion toward learning.

Challob, Bakar, and Latif (2016) studied the effects of the collaborative blended learning environment on EFL students' appreciation and performance. They found that the blended learning activities had helped them reduced their writing anxiety and improved their writing performance in both the micro and macro aspects of writing.

Srijongjai (2013) explored the students' attitude towards collaborative feedback activities in a blended learning setting and found that students have positive perception towards collaborative feedback activities used in face-to-face and online environments.

Larsen (2012) and Miyazoe and Anderson (2012) investigated the effectiveness of the ESL/ESL students' perception toward the effectiveness of using blended learning approach in enhancing the writing skill. The studies found that the students have a positive awareness toward the practicality of blended learning in improving their writing ability.

From the above-mentioned study, blended learning can enhance the students' English language ability, cooperative learning, and intrinsic motivation, and increase their attitude in learning. However, the effect of blended-leaning on thinking was hardly noticed. Also, the number of studies on this topic with undergraduate students is limited. Therefore, this research will contribute some more knowledge of the effect of blended learning on the thinking skills of undergraduate students.

# 2.6 The application of technology in a blended learning environment

# 2.6.1 Technology in the English language classroom

Technology appears everywhere. It assists people in their personal life, academic life, and professional life. Therefore, technological literacy has become an essential skill for everyone (Lever-Duffy & McDonald, 2011). In the field of education, technology has become more and more important, with the appearance of computer-based materials for language teaching, referred to as CALL (Computer Assisted Language Learning). With the advent of widespread Information and Communication Technology (ICT) and internet, the term TELL (Technology Enhanced Language Learning) appeared (Dudeney & Hockly, 2007). Therefore, an awareness of technology trends and the tools that can be applied in the classroom is crucial for teachers who are interested in teaching with technology.

Technology, specifically digital technology, offers lots of opportunities in language learning. Sharma and Barrett (2007) believe that technology can be motivating. The technology can create more interactive exercises and feedback. It enables the students to communicate without limitation in terms of time and distance. The use of technology outside the classroom helps students to be autonomous. Also, the use of technology is timesaving, contemporary and authentic. The role of technology in developing language skills varies. Focusing only on writing skills, technology is quite ideal. Peterson-Karlan (2011) states that technologies have the potential to support writing and the teaching of writing. They also represent new ways of teaching writing. The National Commission on Writing (2003) mentions that technology-supported writing can occur in the processes of writing e.g. planning, transcribing, and editing and revising, by using tools which include the word processor. Technology also provides new sources of information and the means of obtaining it (e.g., the Internet, search engines) and enables sharing, editing, and collaboration among writers, teachers, and peers. Hussin et al. (2015) mention that the students could gather information from the internet and share knowledge and experience through online discussion via the use of an online environment.

It is to say that the Web 2.0 and 3.0 serve as great resources where the students can access for their learning at any time. According to Harvey (2004), lifelong learning can be defined as the learning activity formally and informally throughout one's life. The reason that Web 2.0 and 3.0 can promote the students'' lifelong learning is that it brings the students' closer to contact with the technological tools, the virtual environment and immersive world that help the students to gain the information to build their knowledge and promote their learning (Loureiro, Messias, & Barbas, 2012).

In conclusion, many experts confirm that technology can help the students to learn and well as improve their language skills learning. The following will be focused on the importance of technology in teaching writing.

# 2.6.2 Technology and writing teaching

In the world of Information and Communication Technology (ICT), the technology-based classroom is growing, and technology also has an impact on writing skills. Hyland (2003) states that technology influences the ways people write, the genres people create, the forms of the final products, and the way writers engage with the readers. Lankshear and Synder (2000) affirm that writing always involves an

application of technology in some way, whether quill, pencil, typewriter, printing press, or word processor.

Hyland (2003) proposes that the significance of technology in writing is that it facilitates the blending of the written text in media, and it helps entry into new online discourse communities. Also, it enhances the integration of marginalized writers and texts that had been disconnected from new writing technologies.

Despite the importance of technology, technology can provide greater challenges than writing with pen and paper. Therefore, technology application to language teaching has raised the questions of how the teacher should teach and what tools the teacher should provide to the students.

# 2.6.2.1 Technological platform for learning

Technology, nowadays, provides the news channel of interaction and communication. At the same time, technological tools have advantages in the field of teaching and learning. The growing of technology changed the platform and the tools of learning from paper and pencil to screen and keyboard. The development of web 2.0 technologies such as web blog, online discussion board, social media such as Facebook, Instagram, YouTube, and etc., also becomes popular tools. The new application in the Web 2.0 tools allows the users to interact and communicate with others via the virtual community (McCarthy, 2010). Web 2.0 application also produces some 21<sup>st</sup> century skills such as critical thinking, collaboration, communication, global awareness, and information literacy among the students (Dohn, 2009).

In this study, Facebook is selected as a platform for the students and teacher to communicate, interact, and socialize with each other. Facebook is the social media that is currently highly used by the students since it has the potential to become a valuable resource that is able to support their learning (AbuSaaleek, 2015). Also, Facebook has become one of the most prominent Social Networking sites. It seems to offer great potentials for teaching and learning as many students are using Facebook daily. One possible way of using Facebook for teaching and learning is to use its group (Wang & Woo, 2012). According to Terantino and Graf (2011), Facebook

provides the digital environment where the students can connect with the others to actively participate in creation and exchange information. Shih (2011) mentions that "integrating Facebook in blended-learning in higher education seems to be a feasible means for a teacher to enhance learning." Buga, Capeneata, Chirasnel, and Popa (2014) also support that Facebook has a great benefit in the field of teaching and learning of writing. Facebook is a means to engage the students to write in a foreign language and change the students' perception on homework.

Thus, the characteristics of the Facebook are the main rational of its success alternative teaching and learning tools.

# 2.6.2.1.1 The characteristics of Facebook

Facebook attracted many users and also being adopted by more and more educators for teaching due to its characteristics.

First, Facebook is a social networking that people can connect to each other by exchanging the profiles, conversation, photos, and videos (Terantino & Graf, 2011).

Second, the main concepts of Facebook such as wall, friend, like, comment, poke, send the messages, and share photos or video provide users with a mean to communicate and interact with others all over the world (AbuSaaleek, 2015).

Third, Facebook platforms offer the opportunities to assess the real world resources where people can construct the knowledge and rehearse using the target language through the discussion (Terantino & Graf, 2011).

Forth, people can instantly discuss all types of information and knowledge through the share status which is similar to the discussion board (Shih, 2011).

Lastly, McNeil (2008) affirms that Facebook can lessen the social distance between the participants.

The outstanding features of the Facebook are related to the great number of participants that connect to each other to share their own story and opinion. Also, Facebook provides a great opportunity for the user to share and discuss the information on the authentic materials. These characteristics of Facebook are useful and applicable in the language learning classroom.

### 2.6.2.1.2 The benefits of Facebook in education

The numbers of the students who connected to Facebook are increasing rapidly. Therefore, it is important to the teachers to explore how to apply this kind of social media in the classroom, especially English language classroom.

According to many researchers, Facebook has great advantages in the field of education. Terantino and Graf (2011) mention that "Facebook is a target-language-friendly interface for and used by the native. The students can choose to follow celebrities, athletes, places, and events from a target language so they can read the update news, read and give in the target language. Also, the instructor can facilitate the discussion on the target language.

Facebook also benefits in terms of the interactions among the participators. The interactions of the students in the online discussions can enable a studentcentered approach and also provide students opportunity to practice and learn in the supportive environment (Shih, 2011). McCarthy (2010) mentions that with an online environment, students can interact with others at their own pace and they have time to reflect the comments that they do not have to respond to it directly as it is in the traditional classroom.

The Facebook features such as sharing photos, videos, or the URL can promote the students to collaborate their idea through the discussion, status update, comment, and questions. Facebook also "allows for multi-dimensional conversation, both among the students and between the students and teacher" (Terantino & Graf, 2011). Facebook can also be used to promote the students motivation in learning (Blattner & Fiori, 2009).

Facebook also benefits in teaching writing skills. Facebook can be applied in the writing activity as the students can learn the new vocabulary by reading the comments of others students, discuss for the writing idea, and spell-check by peers (Yunas, Salehi, Hui Sun, Yong Phei Yen, & Kwan Su Li, 2012). Terantino and Graf (2011) also mention that the informal feedback from the instructor and peers can promote the sense of collaboration. According to Shih (2011), Facebook integrated blended learning was effective in enhancing the low-level students writing ability.

In conclusion, Facebook is a social media site (SNSs) that its features have advantages in the language education covering the English language writing instruction. In this study, Facebook was implemented as a teaching and learning platform of the GWIMBLE.

### 2.6.2.2 Web 2.0 writing tools

Online writing has been developing through the powerful role of the networked computer. Therefore, online writing can be comprised of synchronous and asynchronous writing.

### 2.6.2.2.1 Synchronous writing

Hyland (2003) describes this theory as the way that students communicate online in real time, through discussion software, with all participants contributing at the same time. An example of synchronous writing is:

# Text chat

Dudeney and Hockly (2007) states that text chat allows the chat users to communicate via typed chat. The users type their message and send it into the chat program, and then the message appears on the screen of other users. They also suggest several types of educational chat that can be conducted in the classroom. Text chat can be applied as follows: free topic chat, collaborative chats, task-oriented chats, informative or academic chats, and practice chats.

หาลงกรณ์มหาวิทยาลัย

# 2.6.2.2.2 Asynchronous writing

Hyland (2003) describes this as the way that the students communicate in delayed time using the networked computers. Asynchronous writing tools are comprised of:

# <u>Wiki</u>

Lever-Duffy and McDonald (2011) describe a wiki site as a website where content is written collaboratively, so anyone on the computer can make changes to the information by editing and adding to it. Szu (2008) suggests ways of applying the wiki to the writing classroom, such as the following activities: collaborative poetry writing, collaborative story writing, student-made quizzes and worksheets, personal descriptions, and assigned topic writing.

The advantages of using a wiki in teaching writing are various. Lever-Duffy and McDonald (2011) suggest the use of the MediaWiki (<u>www.mediawiki.com</u>) and claims that it can offer projects and shared resources to an online group. Warschauer (2010) states that wikis help with exploring identity, expressing one's voice, airing diverse views and developing community, and facilitating collaborative writing.

### Email

Email is a tool that the students can use to write, read, save, edit, and forward messages to other users. Hyland (2003, p. 156) states that email is a useful tool for writing instruction which "allows the teachers to set up classroom interaction and long-distance exchanges, and encourages students to focus on fluency and meaning while writing for a real audience and purpose."

## <u>Blogs</u>

Walker and White (2013) define blogs as websites where students can post their thoughts and pictures displayed in chronological order. Lever-Duffy and McDonald (2011) states that blogs are virtual online spaces that allow the user to post their personal commentary, share, and observe reader reactions through the web. Dudeney and Hockly (2007) state that blog consists of written text, and may include pictures or photos, or audio and video. The benefits of using blogs in education are that they can encourage reflection and critical thinking, and develop reading and writing skills (Walker & White, 2013).

From the example above, it can be seen that technological tools have been proven to have benefits in enhancing the students' writing, and by some means, the reading and thinking skills also. The students will not only improve their language skills by studying in the technological-based English classroom, but also improve their collaborative skills and opportunities to access and work in an authentic environment. Therefore, a possible way to integrate the technology into the classroom can be done by the application of blended learning.

For this study, the writing occurred in the teaching and learning platform socalled "Facebook" that the students were asked to share their paragraph that was transformed into the digital file using the presentation programs. In the platform, the students were allowed to attach the related photos, attach the outline and the first draft of their paragraph, the URL of the sources, and they were allowed to give their peers comments on the Facebook's comment box.

### 2.7 Genre-based and thinking skills in blended-learning

In order to help the students to get a chance of being exposed to various types of genre, the implementation of technology is a method that teachers should take into their consideration. That is because CALL materials add some advantages to the genre-based approach.

According to Miller (2011, p. 6), "genre approaches analyze many authentic text samples to find commonalities. This means that if teachers wish to analyze a particular genre with their students, they need either access to prior studies or access to a number of authentic texts. With the increasing reach of the Internet, gaining this access is becoming more and more feasible for many teachers around the world." Dudeney and Hockly (2007) state that technology offers the students chances to assess and practice their language through various authentic tasks and materials.

Digital technology is significantly important in writing. Technology has potential to support writing by providing the tools that help the writers to plan, transcribe, edit, and revise. It also provides new sources of information and the means of obtaining it (e.g., the Internet, search engines) and enables sharing, editing, and collaboration among writers, teachers, and peers (Peterson-Karlan, 2011; Walker & White, 2013).

Additionally, with integrative CALL resources in a genre-based writing class, the teacher focuses both on helping students write better, and also on encouraging them to employ technological products (e.g. word processors, the World Wide Web and computer-based communication/CMC) in order to facilitate the whole writing process (Egbert, 2005). The application of CALL materials in the genre-based writing class is beneficial since it provides students with online authentic texts and resources, using technological products that support the students in every process of writing.

Besides the development of English writing ability, the technology also encourages the students to think. Computers will not teach thinking skills directly; however, they will prompt the students to think logically. Wegerif and Dawes (2004) state that "programming is a good example of the use of the computer" and the thinking skills that result from programming are types of diagnostic thinking such as: problem-solving, planning, reasoning, and reflecting.

To summarize, genre-based writing has the potential to enhance the students' writing ability and also encourages the students to think. Therefore, it is crucial for the teacher to implement the genre-based approach in the English language writing classroom.

# 2.8 Organizing the genre-based writing instruction module in a blended

### learning environment

With the aim of developing the lesson plans for face-to-face writing instruction and web-based writing lessons, the researcher followed the teaching and learning cycle models propose by Widodo (2006), Hyland (2013) and Martin and Rose (2005). Martin and Rose (2005) extended the teaching-learning cycle which had been developed by Rothery (1996). This teaching – learning cycle is made up of three phases of activity: Deconstruction, Joint Construction, and Independent Construction.

Writing and thinking are skills that go together, that is because writing can help establish acts of thinking; it is an intellectual tool that can change the way people think (Harris, 1989; Menary, 2007). The genre teaching-learning cycle key stages are namely; contextualizing, modeling, negotiating, constructing, and connecting, which involve the thinking process to help the students complete the writing task (Hyland, 2003, 2013, 2014). The genre-based writing instructional model, thus, does not only enhance the students writing ability but it also fosters the students thinking skills as well.

Therefore, the final element in the teaching framework of genre-based writing instruction in blended learning in order to develop the students' thinking skills and writing abilities is the revised Bloom's taxonomy action verbs. The table below shows the relationship between the blended-learning instructional model of genre analysis and the revised Bloom's taxonomy, in order to create the instructional framework for this study.

earning environment		
<b>The Blended learning</b> <b>model</b> (Heinze & Proctor, 2004)	The instructional model of genre analysis (Hyland, 2013; Martin & Rose, 2005; Widodo, 2006)	Bloom's Revised Taxonomy (Anderson et al., 2001)
	<i>Modeling the specific text:</i> To explore the purpose and the language features of the text.	<i>Remembering:</i> to retrieve, recognize, and recall relevant knowledge.
Face-to-face instruction		<i>Understanding</i> : Demonstrate understanding of ideas by organizing, comparing, and interpreting.
	<i>Collaborative writing:</i> To co- construct the text by imitating the model text, and to prepare the students for writing individually.	<i>Applying:</i> to apply acquired knowledge and rules through implementing.
		<i>Analyzing:</i> To make inferences and find evidence to support generalization.
Online instruction	<i>Self-writing</i> : To compose and monitor the text independently.	<i>Evaluating</i> : To make judgments on information validity of ideas.
		<i>Creating</i> : To compile elements together to form a coherent or functional test.

Table 13: The teaching framework of genre-based writing instruction in a blended learning environment

From table 13, it can be seen that the blended learning instruction is divided into two parts, namely: face-to-face instruction and online-instruction.

In writing with the class, the model is focused on the process of modeling the purpose of the text, and the lower thinking skills of Bloom's taxonomy, namely: remembering, and understanding. The next process in this part is focused on the collaborative writing that encourages the students to construct texts based on the sample genre text which is related to the collaborative activities and instruction. The thinking skills at this stage are higher thinking skills: applying, analyzing, evaluating, and creating. However, the lower thinking stages are also applied in this process according to their appropriateness.

For the independent-writing instruction, the model is focused on self-writing where the students have to compose the text individually. It relates to the

individualized online instruction, and both the lower thinking skills and higher-order thinking skills of the revised Bloom's taxonomy.

# 2.9 The Students' Attitude toward GWIMBLE

According to Abidin, Pour-Mohammaddi, and Alzwari (2012), the success of the students in learning new language is based on the students' attitudes toward it. Robinson (2009) states that a meaningful education can create by the appropriate personalized condition. Therefore, the study of the students' attitude is crucial to be focused.

#### 2.9.1 Attitude

Attitude is the feeling that ones have about something such as place, people, objects, and situation. Thus, the attitude of the students toward the classroom environment is not an exception. To study the students' attitude is significant because it influences on the students' behaviors in the classroom.

Several experts have defined the terms attitude in several ways. Brown (2001) mentions that attitude can be characterized by a large amount of emotional involvement such as feeling, self, and environment. According to Bagozzi (1994), attitude refers to directly influence behavior. It is an umbrella of the terms such as preferences, feelings, emotions, beliefs, expectations, judgments, values, principles, opinions, and intentions toward someone or something. It is a summary evaluation of objects or thought (Malhotra, 2005). Attitude is an important concept to understand human behavior. It is a mental state that includes belief and feeling (Latchanna & Dagnew, 2009).

In summary, attitude is people feeling and belief toward something and it could affect people's feelings and action. Attitude can be both positive and negative; however, each side of attitude reflects the different results in the language classroom. Oroujlou and Vahedi (2011) state that negative attitude can lead to the obstacle in learning a language. Positive attitude is a good start of learning a language. Language students are not only communicator but a person with heart, feeling, and belief. Since attitude is a not permanent feeling, therefore, creating the classroom environment that possible to develop the students' attitude is important. Also, a teacher should have

awareness of the components of attitude in order to successfully develop them among the language students.

In this study, the attitude is measured on the students' perceptions based on the students' writing ability and thinking skills, the genre-based approach the application of technology, and the overall instruction of GWIMBLE.

# 2.9.2 Components of attitude

According to Jain (2014), attitude consists of three components that are affective component, behavioral, and cognitive.

First, affective component is the emotional responses such as liking or disliking toward something. It can refer to ones' feeling toward something.

Second, the behavioral component is the verbal or nonverbal behavioral tendency of someone that consists of the action or observable responses at is the results of attitude objects. Behavioral components are consisting of the person's favorable and non-favorable in doing something.

Last, the cognitive component relates to the individual's opinion such as belief and disbelief about something. It also relate to a general knowledge of a person.

In order to study the students' attitude, it is crucial to know the components of the positive attitude.

หาลงกรณมหาวิทยาลัย

# 2.9.3 Components of positive attitude

According to Schau (2003), the attitude toward learning can divide into six components that are: affective, cognitive capability, value, difficulty, interest, and effort.

First, affective refers to the students' expression toward the course such as interest, fun, not stresses, not threatened, and not disappointed.

Second, cognitive capability relates to the students' knowledge and intellectual skills in learning. It can refer to the students' ability to learn the target subjects. Michelon (2006) supports that cognitive abilities are brain-based skills that human need to carry out from the simplest to the most complex tasks. He also elaborates the

cognitive capability into seven components, and also explained the skills that are involved as follows.

- 1. <u>Perception</u> involves the recognition and interpretation of sensory stimuli.
- 2. <u>Attention</u> refers to the ability to sustain concentration on something in order to complete the demand.
- <u>Memory</u> is divided into short-term or working memory and long-term memory.
- 4. <u>Motor skills</u> refers to the ability to organize bodies and ability to manipulate the object
- 5. <u>Language</u> refers to the skills to translate sound into words and communicate.
- 6. <u>Visual and spiritual processing</u> means the ability to process the incoming visual stimuli and to understand the spiritual relationship between objects.
- 7. <u>Executive</u> functions refer to ability to achieve goals and ability to plan.

The third value is the students' attitude in terms of usefulness, relevance, and advantage of the subjects for themselves or for their future education or career.

Forth, difficulty is the students' trouble or struggle in understanding the content of the subject which also include how easy they can understand the subjects' matter.

Fifth, interest is the students' tendency or bias toward the subject. It can be assessed whether or not the students' interest in the information, activities, or the environment.

Last, effort refers to the act of the student's that show the attempt to study and participate in the classroom and intention in completing the assignment.

The positive complements of attitude can be grouped into the three components of attitude as presented in Table 14.

<b>Components of attitude</b>	Components of positive attitude
(Jain, 2014)	(Schau, 2003)
Affective component	Affective
	Value
Behavioral component	Difficulty
	Interest
	Effort
Cognitive component	Cognitive capability

Table 14: The components of attitude

Learning cannot be easy without a positive attitude toward it. To be specific learning the second language will be successful if the students have a positive attitude toward the language and the subject According to Abidin et al. (2012), the success of the students in mastering the second language is based on the students' attitudes and perceptions toward the target language. Students' attitude such as feelings, beliefs, likes, dislikes, needs should be considered while teaching the students since attitudes influence the students learning.

# 2.10 Conceptual framework of the Genre-based Writing Instructional Module in

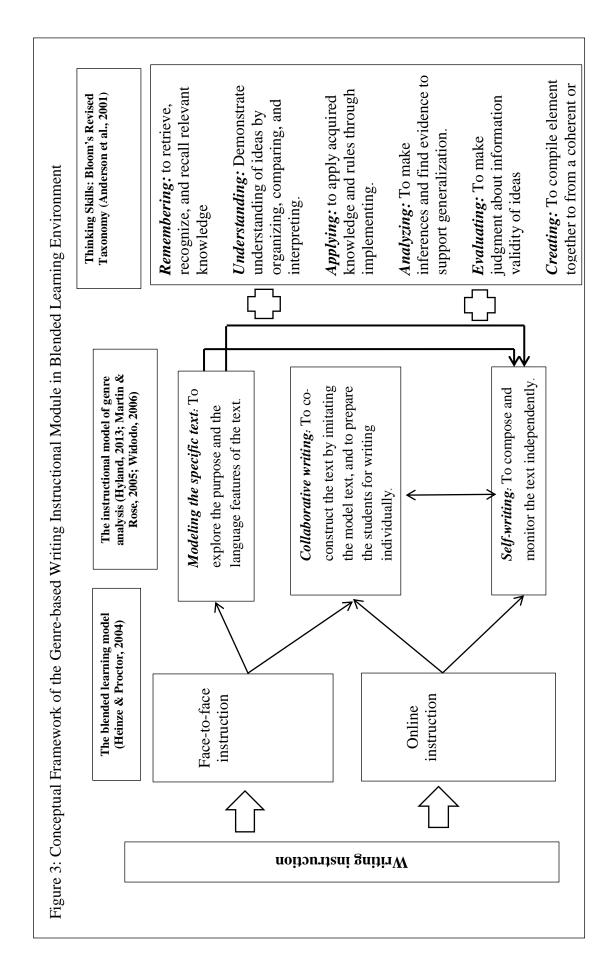
### **Blended Learning Environment**

In order to develop the Genre-based Writing Instructional Module in Blended Learning Environment, the issues related to the blended learning, the instructional model of genre-based analysis, writing ability, thinking skills, and Bloom's revised taxonomy were reviewed, analyzed, synthesized, as well as conceptualized into the GWIMBLE conceptual framework.

Figure 3 shows the framework that is divided into the face-to-face instructional session and online instructional session. To enhance the students writing ability, the students are asked to learn through the process of modeling the text which the students can work individually or in group to explore the language features and the purpose of the text in each genre during the face-to-face instruction. Also, the collaborative writing is employed in order to shape the draft of the paragraph. During the online session, students are experiences the individual writing that they are asked to composed the text and share it online. After that, the peers are allowed to give some

comments on the published works. Additionally, the Bloom's revised taxonomy of higher and lower thinking namely remembering, understanding, applying, analyzing, evaluating, and creating are applied on its appropriateness during each stage of the instructional process as to improve the students thinking skills.





# 2.11 Chapter Summary

Writing is the complex skill that required the planning and organizing skill together with the competence in grammar and discourse. To be able to write, the writer needs to get involved in the language knowledge, topic knowledge, genre knowledge, audience knowledge, task schemas, and metacognitive strategies. Since the problems that cause the weak writing are related to the physiological problems, linguistics problems, and cognitive problems, thus the genre-based approach was implemented in the study. The genre-based approach is the instruction technique that focuses on the application of appropriate language in each type of writing text and recurring situations. Additionally, based on the literature, this approach can help enhancing the students thinking skill. The elements of the thinking skills based on the Bloom's revised taxonomy were focused. Thus, the genre instruction was applied by following the model of teaching and learning cycle to improve the students' procedural, descriptive, narrative, and persuasive writing together with improving the students' skills. The cycle was implemented in the blended learning environment that the modeling the text stage and the collaborative writing stage were applied as the face-to-face instruction and the self-writing writing stage was implementing as the online instruction. The application of technological tools was employed to facilitate the writing and thinking skills in terms of the platform and the peer reviewing channel.

The conceptual framework of the genre-based instruction module in blended learning environment (GWIMBLE) was designed. The theories mentioned in the model are the genre-based approach, blended-learning, and thinking skill.

# CHAPTER III RESEARCH METHODOLOGY

# **3.1 Introduction**

This chapter discusses the research design and methodology used in the study. This study aims to investigate the effects of a genre-based writing instructional module in a blended learning environment, with regard to the thinking skills and English writing ability of Thai undergraduate students. The development stages of the Genre-based Writing Instructional Module in Blended Learning Environment (GWIMBLE) are reported. In this chapter, the population and samples are mentioned. The stages of research instruments construction are also described, then validation and revision plan are reported in detailed. The chapter also includes data collection and data analysis.

# 3.2 Research design

The study was conducted using the purposive one group design to compare students' English writing ability and thinking skills before and after using the Genrebased Writing Instructional Module in Blended Learning Environment (GWIMBLE) as a treatment. In this study the research was conducted in a university setting where students enrolled for the course and was assigned to be studied in the fixed section.

Table 15 illustrates the research design of this study: O represents the dependent variable which is the students' writing ability and thinking skill while X represents the independent variable which is the Genre-based Writing Instructional Module in Blended Learning Environment (GWIMBLE).

Table 15: Pretest-Posttest Quasi-experimental Design

Pre-test	Treatment	Post-test
01	$X_1$	O <sub>2</sub>

In this study, the instruction was divided into two sessions incorporating a face-to-face session and an online session. Both qualitative and quantitative research methods were used in this study. The scores from the test were compared by t-test to examine the effectiveness of the GWIMBLE. Stimulated recall was used to obtain the information required to determine thinking skills, while the questionnaire and the focus group interview were used to explore the students' attitude toward GWIMBLE.

### **3.3 Population and Sample**

The population in this study was the students who were EFL male and female undergraduate students, freshmen of Srinakharinwirot University. They were all Thai students.

The sample was thirty-five students, appropriate for doing the experimental study since it meets the recommended number of thirty (Hill, 1998). The samples were first year students who attended the Basic Writing course (Course code EN 131) during the first semester of the academic year 2016 from the second week of August to the last week of November. The sample was purposively selected based on the intact class assigned for the researcher by the Department of Western Languages; the Faculty of Humanities, Srinakharinwirot University. The demographic of the samples is presented in Table 16 below.

	InformationGKORN	UNIVERSITY Numbers
Age		
- 1	8 years old	14 students
- 1	9 years old	20 students
- 2	20 years old	1 student
Sex		
- N	Male	4
- F	Female	31
Level of	study	
- F	First year	35 students

Table 16: The demographic information of the participants

Experience	
- Years of learning English	10 years

According to Table 16, the participants are all first year students. There are 4 males and 31 females who have been learning the English language for around 10 years. Also the approximate age of the students is 19 years old. This group was recruited by means of intact group and all participants were informed on the first day of the week that they would automatically participate in the study; a consent form was signed by every participant. The letter of consent of this study is presented in Appendix N.

The researcher also selected six participants to respond in the stimulated recall and the focus group interview. The six participants were selected based on the students' pre-test scores - the students with two highest scores, two medium scores, and two lowest scores in the class.

## **3.4 Research Procedure**

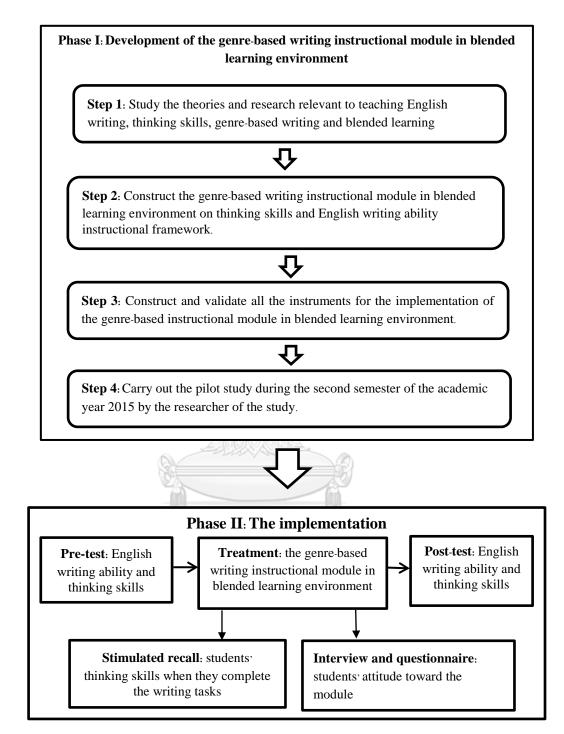
This research was divided into two major phases, which were (1) the development of the genre-based writing instruction module in a blended learning environment, and (2) the implementation. In the implementation stage, the research instruments employed to collect the data were pre-test and post-test, stimulated recall, attitude questionnaire, and a focus group interview. The independent variable is the genre-based writing instruction module in a blended learning classroom. The dependent variables are students' writing ability in English, students' thinking skills, and students' attitude toward learning through the genre-based writing instruction module in a blended learning classroom.

In phase 1, the development of the module, the procedure of this study was begun by studying the theories and research relevant to teaching English writing, thinking skills, and genre-based writing and blended learning. Then, the genre-based writing instructional module in a blended learning environment was constructed for the participants. The instruments, namely lesson plan, pre-test and post-test, questionnaire, and focus group interview were constructed and validated by experts. Also, the lesson plan and the test were piloted with 30 students who have a similar background to the samples.

In phase 2, the implementation stage, the participants were asked to attend instruction. The researcher first employed a pre-test of English writing ability and thinking skills. Then the participants were asked to study four units, each consisting of twelve lessons. At the end of each unit, stimulated recall was employed to investigate the students' thinking skills. At the end of the course, the participants were asked to complete a post-test of English writing ability and thinking skills. The researcher also investigated the students' attitude towards the course using the attitude questionnaire and the focus group interview. The diagram of the design of the study is presented in Figure 4.



Figure 4: The diagram of the design of the study



Based on the previous figure, the detail of each phase is described as follows:

# Phase I: Development of the genre-based writing instructional module in a blended learning environment

**Step 1:** Study the theories and research relevant to teaching English writing, thinking skills, and genre-based writing and blended learning

The researcher studied the theories and research related to second-language writing, thinking skills, genre-based writing, and blended learning, from textbooks, journals and websites in order to find current information that would benefit the research study. After that, the researcher analyzed and synthesized the information in order to apply solid information in developing the genre-based writing instructional module in a blended learning environment.

**Step 2:** Construct the genre-based writing instructional module in a blended learning environment, based on thinking skills and English writing ability

Based on the information gained from the theories and research studied in step 1, in order to meet the aim of developing the lesson plans for face-to-face writing instruction and online writing lessons, the researcher followed the teaching and learning cycle models proposed by Widodo (2006), Hyland (2013) and Martin and Rose (2005). This teaching – learning cycle is made up of phases of activity: modeling the text, collaborative writing and self-writing.

Therefore, in each lesson the students were required to study by both face-toface instruction, and online instruction. The face-to-face instruction was divided into two stages, namely modeling the specific text, and collaborative writing.

The lesson began with modeling the specific text, which is the first stage of the face-to-face instruction. The students were required to model the text in order to understand the purpose and explore the language features of the text in the specific genre. During this stage, the teacher could provide feedback on the students' ideas through activities and allow the students to ask questions.

The next face-to-face instruction stage was collaborative writing. The students were required to co-construct the texts in pairs or small groups by imitating the original text presented in the previous stage. This stage helped the students to get a better understanding of the language features of the text and the organization of the text in each specific genre. Also, it allowed the students to share their ideas with others and also give feedback on their peers' work.

The last stage is the online instruction or independent writing stage. The students were assigned to study online outside the class. They could access the online instruction at a convenient time either at the school or at another place. The students were required to complete the self-writing stage by composing and monitoring the text independently.

During this online instruction stage, the students were assigned to construct a first draft of their paragraph which the students could submit for teacher approval via the online media. After that, the students had to share their work online using various kinds of online media. The other students in the class were required to give a comment on their classmates' work.

**Step 3:** Construct and validate all the instruments for the implementation of the genre-based instructional module in a blended learning environment.

The instruments were used to assess the effectiveness of the study. The instruments were developed by following the objectives of the study. According to the first objective: to investigate the students' writing ability after implementing the genre-based writing instructional module in a blended learning environment, the instruments developed to measure the students writing ability were the lesson plan and the pre-test and post-test. In order to fulfill the second objective: to investigate the students' thinking skills after implementing the genre-based writing instructional module in blended learning environment, the researcher developed a verbal a pre-test and post-test and a stimulated recall.

Two instruments, namely the attitude questionnaire and the focus group interview, were developed to fulfill the last objectives. The attitude questionnaire and the focus group interview were developed to investigate the students' attitudes toward using the genre-based writing instructional module in a blended learning environment.

The instruments were validated by experts. The experts were asked to decide whether the instruments were appropriate or not. Also, suggestions for revisions and additional comments were welcomed as necessary. Data received were analyzed by using Mean and standard deviation. The Item-Objective Congruence Index (IOC) was employed to summarize the experts' opinion. IOC means the index of congruence

IOC

R means total score from the experts

 $\frac{R}{N}$ 

N means number of experts

Step 4: Pilot study

The pilot of the instruction and research instruments was carried out in this stage. The pilot study was applied in order to confirm the effectiveness of the instruments used to analyze the genre-based writing instructional module in a blended learning environment. Thirty-five first-year English majors at Srinakharinwirot University were randomly selected as the sample of the study. The pilot students were a group of students which has similar ability to the sample. The period of the pilot phase was three weeks. The pilot unit was unit 3 Narrative writing which assigned the students the task of composing the SWU urban legend.

The pilot study of the lesson plan was conducted to test the appropriateness of the lesson plan. The pre-test and post-test were piloted to test the appropriateness of the test in terms of the test tasks and the time allocation. Also, the questionnaire was piloted to the students who were not in the sample group, in order to investigate the ambiguity of the statements. Last, the students were asked to report any unclear items on the questionnaire to the researcher.

**GHULALONGKORN UNIVERSITY** 

#### Phase II: The implementation

This study was conducted using a pre-test and post-test, stimulated recall, an attitude questionnaire and a focus group interview in order to investigate the effectiveness of the study.

First, the pre-test and post-test of thinking and writing skills conducted at the beginning (week 1) and the end (week 15) of the study, in order to compare the students' writing and thinking ability before and after completing the genre-based writing instructional module in a blended learning environment.

Second, the stimulated recall was applied at the end of every unit in order to investigate the students' thinking skills based on Bloom's revised taxonomy, by Anderson and Krathwohl (2001) while doing the unit tasks.

Third, the attitude questionnaire was used as a quantitative instrument in order to investigate the students' opinion toward the genre-based writing instructional module in a blended learning environment after implementing the instruction. Lastly, a focus group interview was employed as a qualitative instrument to investigate the students' attitude toward studying the genre-based writing instructional module after implementing the instruction.

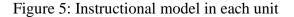
#### **3.5 Instructional plan**

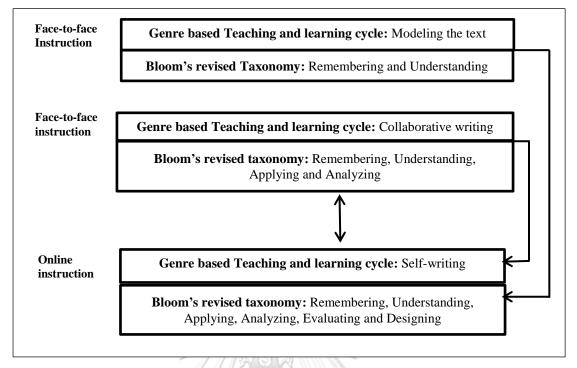
The Genre-based Writing Instruction Module in Blended Learning Environment is a series of four unit plans aimed to teach the students writing ability and thinking skill using the genre-based approach in the blended learning environment. The contents of the unit plan are procedural writing, descriptive writing, narrative writing, and persuasive writing. The module duration is fifteen weeks.

The Genre-based Writing Instruction Module in Blended Learning Environment from now on is referred to as GWIMBLE. The lesson plan of the GWIMBLE is described as the following:

#### **GHULALONGKORN UNIVERSITY** 3.5.1 Lesson plan

The lesson plan was designed based on the teaching framework of a genrebased writing instruction module in blended learning, in order to develop the students' thinking skills and writing ability. The teaching framework of genre-based writing instruction in blended learning, in order to develop the students thinking skills and writing ability, was based on the teaching and learning cycle model (Hyland, 2013; Martin & Rose, 2005; Widodo, 2006), the blended-learning model (Heinze & Proctor, 2004) and the revised Bloom's taxonomy (Anderson et al., 2001).





The instruction is divided into two parts, namely: writing with the class (faceto-face instruction) and writing independently (online instruction).

In writing with the class or face-to-face instruction, the model was focused on the process of modeling the purpose and the characteristics of the text as well as achieving a better understanding of the move structures of each type of paragraph, which is related to the lower thinking skills of Bloom's taxonomy, namely: remembering and understanding.

The next process of the face-to-face part was focused on collaborative writing that encourages the students to construct texts based on a sample genre text and the move structures that they had studied earlier, which is related to the remembering, understanding, applying, and analyzing stages in Bloom's taxonomy.

For the independent writing part of the online instruction, the model was focused on self-writing. In this stage, the students composed a text individually. The tasks were similar to the tasks that the students had completed in the face-to face instruction, which is related to the remembering, understanding, applying, analyzing, evaluating and creating stages of Bloom's taxonomy. A preliminary interview with random students majoring in English was employed to determine the students' preferences with regard to the activities and the online materials needed by the students. The results were translated into lessons which composed the genre-based writing instructional module in blended learning, in order to develop the students' writing abilities and thinking skills.

A genre-based writing instructional module was developed by focusing on the function of the language. Based on the ideology of the curriculum proposed by Richards (2001), it could be said that this course applied a social and economic efficiency perspective, which places emphasis on the practical and functional skills in a foreign language. The course required the students to apply and gain knowledge of English language writing by constructing various forms of written text types through different kinds of technology. The appropriate use of grammar, vocabulary, and language structures for each text type were the objectives of this course in terms of student application. Therefore, language functions were the highlight of this genrebased course.

Also, this syllabus design drew on the systemic functional model of language according to Graves (2000). With the belief that students should be able to acquire the language effectively by experiencing many kinds of written texts, this genre-based writing course put its focus on the skills and written texts that are useful for students' everyday lives and social functions, by using technology as a tool in the blended learning environment appropriate to each genre and writing task.

Hyland (2014) states that writing genres can be divided into seven types, where each type of writing genre has its own purposes and styles of writing. The types of genre are recount, procedure, narration, description, report, explanation, and exposition. Since the course is adapted from the Basic Writing course, the content of the test covered the four genres found in the course specification of the EN 131 Basic Writing course. Therefore, the lists of genre in this study were procedural writing, descriptive writing, narrative writing, and persuasive writing.

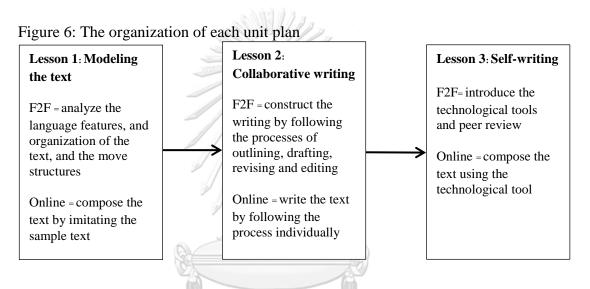
Units	Genres (Hyland, 2014)	Learning outcomes
Unit 1 Procedural writing (University secret recipe)	Procedure	Students will be able to write a procedural paragraph.
Unit 2 Descriptive writing (Place in a university)	Description	Students will be able to write a descriptive paragraph
Unit 3 Narrative writing (University urban legend)	Narration	Students will be able to tell a story.
Unit 4 Persuasive writing (Studying in a University)	Exposition	Students will be able to write a paragraph giving an opinion

Table 17: Summary of unit, genre-types and learning outcomes for the course in this study

This course emphasizes the practical writing skills that are needed for everyday writing in the world of Web 2.0 technology. Students analyzed the characteristics and the moves of different types of genres, e.g. narrative, description, procedure, and persuasion in the various text-types and then employed the technological tools appropriately to produce their texts. The students also downloaded and uploaded their work through an online platform. The technological platform that was used in this study is Facebook which was selected from the students' suggestion of the platform they were comfortable with. Facebook was also accepted as an alternative tool to support the students' language learning due to its characteristics that provides the students a variety of means of communication and interaction with various mechanisms such as wall, like, comment, send message, share photos and videos, and share links. It provided the students' with the digital environment that they can use to connect with teacher and peers as well as assess the real world resources (Ghani, 2015; Terantino & Graf, 2011).

Also, the students found the data on Google to study the information for their units' task. CALL materials such as Story bird and Emaze are the web-based tools to help the students create the presentation of their unit task. Also, in each unit, the students used a social network, specifically Facebook, to share their task, comment on their peers and complete the online activities.

The goal of this course is that the students are able to write and employ their thinking skills while working in four types of genres, e.g. narrative, descriptive, explanatory and persuasive and also to select the appropriate technology to complete their paragraph. The lesson plans were created for twelve weeks (three hours each). They covered the four types of genres, namely narrative, descriptive, explanatory, and persuasive. The thinking skills, higher-order thinking and lower-order thinking, were focused on in each lesson by applying the action verbs of Bloom's revised taxonomy by Anderson et al. (2001), in order to encourage and measure the students' ability to think. Also, authentic materials were provided for each lesson through the CALL materials using the blended learning approach. The organization of each unit plan is presented in Figure 6.



The implementation of the genre teaching and learning in each unit aimed to facilitate the students' ability to explore the moves structures of each genre. The unit started by asking the students to model the text as follows; the students analyzed the text features and the text's organization of the authentic materials from online sources in the face to face classroom. The moves of the texts in each genre, especially the topic sentence, the supporting sentences and the conclusion were analyzed in this stage. Then, the students had to work collaboratively to conduct a draft of a paragraph in each genre by applying the knowledge they gained from the previous stage and by applying the process writing approach in this stage. After that, the students worked individually online to compose a paragraph based on the directions given using an online application such as Emaze or story bird and they have to publish their final draft online via a Facebook group called EN131 GWIMBLE. During this stage, the

students shared their work and also give comments to others by peer reviewing in class and via Facebook comments online.

The move structure of this study was focused on the paragraph organization of the one paragraph essay, namely: topic sentence, the supporting sentences and concluding sentence. However, the ways to write each part were different due to the features and the characteristics of each genre. The language feature and the moves that the students had to analyze are presented in Table 18.

Genres (Hyland, 2014)	Move structures	Language features
<b>Procedure</b> A type of paragraph that	Topic sentence: describes the process that the writer will explain	Grammar: Imperative sentences
describe a process of doing	Supporting sentences:	Transitions: Time order and
something	describes a sequence of steps and gives the details information of each step	listing order signal.
	Concluding sentence: restate	Vocabulary: Food, kitchen
	the topic sentence and give	utensil, and adjectives
Ré	comments, make suggestion, or	describing food.
24	warning the reader about the	
	process given	
จุฬา	ลงกรณ์มหาวิทยาลัย	
Description CHULA	Topic sentence: introduces the	Grammar: Preposition,
	item that the writer will describe	Present simple tense
A type of paragraph that	Supporting sentences: give	Transitions: Spatial order
describe a person, place, or	detailed information to describe	
event in detail	how the item looks, smells,	
	feels, sounds, or tastes and	
	describes how the writer feels	
	about the item	
	<b><u>Concluding sentence</u></b> : restates	Vocabulary: Preposition,
	the topic sentence using	Adjectives, Places, sensory
	different words and include a	details
	writer's opinion or feeling about	
	the items.	

Table 18: Moves structure and the language features of each genre

Narration	<b>Topic sentence:</b> tells the reader	Grammar: Narrative tenses,
	what the story will be about,	e.g. Past simple, Past
A type of paragraph that tell a	tells when and where the story	continuous and Past perfect;
story	took place, and captures the	and Present simple
	reader's interest.	
	Supporting sentences: tell	Transitions: Time order
	what happened in the sequence	signals
	of events including the sensory	
	details and tell about the writer's	
	feeling during the events.	
	Concluding sentence: wraps up	Vocabulary: Sensory and
	the story and comment about	Emotional details, Adjectives
	why the experience was	describing places and people
	important or what the writer	
	learned from the experience.	
Exposition	Topic sentence: introduces the	Grammar: Modal verbs,
J.	topic and states the writer's	reason clause, contrast clause,
A type of paragraph that state	opinion	and results clause
the writer opinion and	Supporting sentences: give	Transitions: Opinion
convince the readers to believe	reasons that support the writer's	transitions
	opinion by providing facts,	
-01	explanations, and personal	
จุหา	experience.	
Chula	Concluding sentence: restates the topic sentence, and	Vocabulary: opinion adjective
	comments on the opinion in	
	some way.	

This study did not aim at move analysis of the paragraph, but the study of move was crucial in terms of giving the students the knowledge to develop their own paragraph properly in each genre.

The main study was conducted in the first semester of the academic year 2016, at Srinakharinwirot University. The course was a 15-week course consisting of three-hour sessions.

#### 3.5.2 The validation of the lesson plan

In order to confirm the content validity of the lesson plans, the course components including the course objectives, course descriptions, materials, activities and assessment plans were validated by a panel of three experts. The evaluation was undertaken using a checklist (congruent, questionable, and incongruent). The Item-Objective Congruence Index (IOC) was employed to summarize the experts' opinion. If IOC is higher than or equal to 0.50, it infers that the lesson plan is accurate. In contrast, if the IOC is less than 0.50, it infers that the statement is not appropriate. Additionally, the experts' additional comments were required. The researcher also revised the lesson plans according to the experts' suggestions and then conducted the pilot study. The validation of the lesson plan is presented Appendix O.

The IOC Index of the total portfolio was 0.78. The mean scores of most items ranged from 0.667 - 1.000, which could indicate that the items were suitable, while some items such as item 1.1, 1.2, 3.3.2 and 3.3.3 were unacceptable since the scores ranged from 0.000 - 0.333. The unacceptable items were the lesson plan layout and the thinking activities. However, the experts agreed that the instructional steps, the stages and the activities in the parts of modeling and collaborative writing in both writing ability and thinking skills and the online writing in the part of self-writing were acceptable.

In terms of the layout and the design of the lesson plan, the two experts found that the layout and design of the lesson plan needed to be adjusted due to the lack of the learning outcome sections and it was too lengthy. Therefore, the experts suggested adding the learning outcome section, specifically the enabling objectives, to the lesson plan and also readjusted the format of the lesson plan in order to reduce the length.

The original version of objective "Students will be able to write narrative paragraphs to describe the sensory and emotional situations in their lives" was modified by adding the enabling objective to it.

The added objectives were "Students will be able to recall and describe about the background for an event and the story of events in their lives, brainstorm and outline the story of events in their lives, identify the rhetorical focus of narrative organization: topic sentence, supporting sentences, and concluding sentences, identify the rhetorical focus of narrative organization: topic sentence, supporting sentences, and concluding sentences, create the narrative paragraph using the simultaneous events (meanwhile, while, at the same time that) and use order of events (first, second, third, after that, eventually, afterwards, next, then, soon, later, and finally), apply the criteria to peer-edit their narrative paragraphs, and revise their narrative paragraphs."

There were some other comments from the expert that related to the thinking activities. The experts suggested that online instruction included the activities that encouraged the students to evaluate peers' works. Hence, the experts suggested including the follow-up activity in the online section that the students were asked to complete after they publish their writing online; for example, making a comment on their peer's work or choosing the best writing of the day.

The original version of the self-writing task which was the online sessions is "Teacher asks the students to share their work in Facebook group" was modified to "Teacher asks the student's to share their work and teacher allows the others students to give comments on their classmates' works."

Lastly, one expert was not certain whether the peer review process was unclear, thus the expert suggested that this part need to be explicit address in the lesson plan.

Regarding to the original version of the lesson plan, the peer's editor questions "(1) What is your favorite part of the paragraph?, (2) What challenge did the writer face?, (3) What questions do you have for writer?, (4) What part of the vent can you picture most clearly?,(5)Where does the paragraph need more details?" that were unclear were improved as the following: "(1) Does the paragraph include the topic sentence?, (2) From the topic sentence, do you have a clear picture of where the paper is going?, (3) Does the paragraph provide specific arguments, examples, or illustrations supporting the topic sentence?, (4) Does the paragraph use the appropriate grammar structure for this type of writing?, (5) Does the paragraph include the topic the concluding sentence?, (7) Does the paragraph include the topic?, (8) Is it a good topic for this paragraph?"

Also, the overall lesson plan was rewritten according to the experts' suggestions. The revised version was approved once the researcher edited on the experts' comments. After the editing of the activities based on the expert suggestions, the lesson plans were approved by the advisor. Once the development of the GWIMBLE lesson plan, as well as the revision based on the expert suggestions and comments had been made, the lesson plan was piloted.

The GWIMBLE lesson plan was piloted with the group of thirty-three first year English Major students at Srinakharinwirot University in the second semester of 2015 academic year. The students were taught by using a sample lesson plan of unit 3 Narrative writing for three weeks. It was found that the various online tools that the students needed to use were problematic since the researcher required the students to get access to three social media platforms, namely Facebook, Instagram and Blog, within the same unit. Therefore, the modification was made to the part of the online tools by reducing the various choices of social media down to one, Facebook, which was decided by frequency of visits and also suggestions from the students. The original version was "*Teacher asks the students to share their work in their Instagram. Each student is required to write the hashtag (#gwimbleclass)*", was changed to "*Teacher asks the students to share their work in the Facebook group (EN131 GWIMBLE). The students are allowed to give comments on the classmate's paragraph.*"

The scope and sequence and lesson plan are presented in Appendix B and Appendix C respectively. Also, the students writing tasks instructions are presented in Appendix D.

#### **3.6 Research instruments**

This research was divided into two major phases, which were the development of the genre-based writing instruction module in a blended learning environment and the experiment. In the experiment stage, the research instruments employed to collect the data were pre-test and post-test, stimulated recall, thinking skills questionnaire, attitude questionnaire and the focus group interview as shown in Table 19.

Instrument	When	<b>Research</b> questions	Variables	Method of analysis
Pre-test and	Before and	1. To what extent does a	English	Dependent
post-test	after	genre-based writing	writing	sample <i>t</i> -test
-	implement-	instructional module in a	ability and	sample <i>i</i> -test
	ing the	blended learning	thinking	
	instruction	environment improve	skills	Mean
	(Week 1	Thai students' writing		
	and week	ability?		Standard
	15)			
		2. To what extent does a		deviation
		genre-based writing		
		instructional module in a		Correlation
		blended learning		coefficient
	1	environment improve		
		Thai students' thinking		between the
	4	skills?		students'
		3. Are there any		writing test
		relationships between		scores and the
		writing ability and		students'
		thinking skills?		
				thinking test
		Constantine Constant		scores
		K		
Stimulated	After	2. To what extent does a	Thinking	Verbal protocol
recall	completing	genre-based writing	skills	-
	each	instructional module in a	ß	analysis
	writing	blended learning	SITY	
	task of	environment improve		Coding
	each unit	Thai students' thinking		schemes
	(week 4,	skills?		
	week 7,			
	week 11,			
	and week			
	14)			
Attitude	After	4. What is the students'	Opinion	Mean
questionnaire	implementi	attitude toward a genre-	towards the	
	ng the	based writing	genre-based	Standard
	instruction	instructional module in a	writing	
	(week 15)	blended learning	instruction	deviation
		environment?	module in	
			blended	
			learning	

Table 19: Research instruments of the study

The focus	After	4. What is the students'	Opinion	Content
group	implementi	attitude toward a genre-	towards the	analysis
interview	ng the	based writing	genre-based	unitary one
	instruction	instructional module in a	writing	
	(week 15)	blended learning	instruction	
		environment?	module in	
			blended	
			learning	

The four research instruments, namely; the pre-test and post-test, stimulated recall, questionnaire and focus group interview that were used in this study were as follows.

#### 3.6.1 Pre-test and post-test of English writing ability and thinking skills

In order to verify the effectiveness of the course in terms of the students' ability in writing and thinking, a test of thinking skills and writing ability in English had been developed. The students were required to complete the pre-test and post-test to reveal their improvement after studying the genre-based writing instruction module in a blended learning environment. The pretest and post-test was designed in a correspondent form, using the goals and objectives of the course as the scope of the test. The content of the test covered the four genres in the course specification of the EN 131 Basic Writing course namely narrative, descriptive, explanatory and persuasive.

The approach employed in this test was Communicative Language Ability, or CLA. According to Bachman and Palmer (1996), the CLA requires the students to demonstrate their language competences, strategic competence, and psychophysiological mechanisms. Demonstrating language competences involves the test taker's knowledge of syntax, genre, rhetorical organization, cohesion, register and lexis. Demonstrating strategic competence requires the test takers to relate their language competence to communicative writing in order to succeed in the communicative purpose. Also, the revised Bloom's Taxonomy action verbs in the cognitive process dimension, provided by Anderson et al. (2001), were employed as verbs which instructed the students to complete the test in order to analyze the lower-order thinking skills and higher-order thinking skills of the students. The test is a criterion reference test, thus a cut-off score was used to separate the students who pass the test and those who do not. It also showed what the students have achieved throughout the course. According to Brown (2004), the lowest score of the 100 points test, using absolute grading criteria, is 60 points.

The pre-test and post-test consisted of three items aiming to assess the students' writing and thinking skills in four types of genre. Item 1 was designed to evaluate the students' skills in procedural and descriptive. Item 2 was constructed to assess the students' skills in exposition. Lastly, item 3 was created to evaluate the students' skill in narrative writing. The tasks required the students to write a short paragraph of 150–200 words.

The total scores of the test are 120 points. The scores are divided into two parts that are 20 points for writing ability of each test task, and 20 points for thinking skills of each test task. The total scores of the test are 120 which can divide into 60 points for writing ability and 60 points for thinking skills.

The test specifications of the pre-test and post-test is explained in Appendix E, the test task is presented in Appendix F and the rubrics are presented in Appendix G and H.

### **3.6.1.1** The validation of the test

The test validation was carried out after the test was created. The purpose of the test validation was to determine the quality of the test (Bachman & Palmer, 1996). The pre-test and post-test was validated by a panel of three experts. The experts were asked to decide whether the items in the questionnaire are appropriate or not. Also, suggestions for necessary revisions were requested. Data received was analyzed using the mean and standard deviation. The Item-Objective Congruence Index (IOC) was employed to summarize the experts' opinion. If the IOC is higher than or equal to 0.50, it infers that the pre-test and post-test are valid. In contrast, if the IOC is less than 0.50, it infers that the pre-test and post-test are not appropriate. Additionally, the experts' further comments were required. The researcher had revised the pre-test and post-test according to the experts' suggestions, then conducted the pilot study. The test was tried out with 30 English-majored students whose language ability is similar to that of the target participants. The validation of the test is shown in Appendix P.

According to the IOC Index results, the total of the mean score of IOC of the pre-test and post-test was 0.581 which can indicate that the test is reserved. The mean scores of most items range from 0.667 - 1.000 which can indicate that those items are suitable. However, there were some certain items indicated that need to be modified in terms of the test instruction (items 2.1, 2.5, 3.5), test time (items 1.7, 2.7, and 3.7) and the numbers of words (items 2.6 and 3.6). The experts agreed that the test time was not suitable.

In terms of the appropriate test instruction, the experts were concerned about the verbs that were used in the test instruction since they were not clear enough and some of them were misused. Revision of the verbs used in the test instruction was recommended by the experts. One expert commented that the instruction of the test task item 2 was too complicated since it asked the students to describe, compare and state opinion. Consequently, the expert suggested revising the instruction by deleting the part that asked the students to compare the information. The revision was done as the following:

The original test task item 2 was, "From the information given, briefly describe the Thai culture of kissing in public. Then, compare the situation of kissing on the public in Thailand with the western culture. State your opinion toward kissing in public in Thailand", was adapted to make it less complicated as "Do you agree or disagree with this statement? Why? You can answer the question by briefly describe the Thai culture of kissing in public. Then, state your opinion toward kissing in public in Thailand."

Regarding the experts suggestions in terms of test time adjustment, the original test time duration, which was "40 minutes per items (2 hours in total)" was changed to "60 minutes per item (3 hours in total)"

Also, two experts found that the number of words assigned for the students to complete each tasks were inappropriate. Thus, the original number of words, which was "150-200 words per paragraph", was changed to "200 words per paragraph".

Lastly, regarding writing ability and also the thinking skill rubrics for grading the student test, the two experts concerned that one writing rubric that had been designed to apply to every task in the test might not appropriate. Therefore, the suggestion of separating the rubric into one rubric for each genre, and a rubric for the thinking skills rubric were made by the experts: see Appendix G and H respectively.

The items, particularly ones below 0.5, were strictly rewritten following the experts' suggestions. The revised version was approved once the researcher edited according to the experts' comments. After editing the test, it was approved by the advisor.

The pre-test and post-test was piloted with the group of the same participants of the lesson plan pilot. They are thirty-three first year English Major students at Srinakharinwirot in the second semester of 2015 academic year. The problems regarding the test task, such as the confusion of the test tasks, the difficulty of the test, the test time and the amount of words were not found in the pilot study. Therefore, the test was adapted based on the suggestions from the experts. The pre-test and post-test is presented in Appendix F.

#### **3.6.1.2 Test implementation**

The test was given to the students at the beginning of the course (week 1) as a pre-test, and at the end of the course (week 15) as a post-test. The test was 3 hours long. The purpose of employing this test was to answer the research questions 1, 2, and 3. The details of the research questions are explained below:

RQ1. To what extent does a genre-based writing instructional module in a blended learning environment improve Thai students' writing ability?

RQ2. To what extent does a genre-based writing instructional module in a blended learning environment improve Thai students' thinking skills?

RQ3. Are there any relationships between writing ability and thinking skills?

The test was evaluated by three experts, based on the analytic scoring of writing ability and the analytic scoring of thinking skills. The experts included the researcher, a non-native university lecturer who has taught English for five years and a non-native university lecturer who teaches the English majored students at Srinakharinwirot University. The scoring scheme was designed by using analytic scoring.

There are two sets of rubrics, the rubric of GWIMBLE writing abilities, and the rubric of the GWIMBLE thinking skill. First, the rubrics of writing ability are divided into four sets that are; (1) the rubric of GWIMBLE procedural writing, (2) the rubric of GWIMBLE descriptive writing, (3) the rubric of GWIMBLE narrative writing, and (4) the rubric of GWIMBLE procedural writing. The criteria of each rubric were designed based on the paragraph moves and language features of each genre and were divided into introduction, content, language features, conventions, and conclusion. The ranges of the scores are from 4–1and the total scores of each rubric are 20 points. Second, the rubrics of the thinking skill were created based on the elements of the revised Bloom's taxonomy, namely; remembering, understanding, applying, analyzing, evaluating, and creating (Anderson et al., 2001).

The inter-rater reliability could be assessed by correlating the marks given by two or more raters for the same test takers. When the disagreement occurred between the raters, the discussion of the agreement was done in order to get the final conclusion of the scores. The data analysis from the scores showed that Cronbach's alphas for the writing and thinking were .997 and .998, respectively. The results of their grading were calculated using Pearson's Product Moment Correlation Coefficient and an independent sample *t*-test.

The test was a criterion reference test, thus a cut-off score was used to separate the students who pass the test and those who do not. It also showed what the students will have achieved throughout the course.

Chulalongkorn University

#### 3.6.2 Stimulated recall

The stimulated recall was employed to retrospectively gather the data on the participants' thoughts when they had decided on their writing. The stimulated recall was employed with six participants at the end of each unit to assess the students' thinking skills. They were selected according to their scores from the pre-test; the students with two highest scores, two medium scores, and two lowest scores in the class.

Due to the fact that the stimulated recall interviews should be carried out as soon as possible after the actual incident (Mackey & Gass, 2005), the researcher

conducted stimulated recall as soon as possible and audio-taped each stimulated recall interview (Seung & Schallert, 2004). Then, the researcher transcribed the participants' conversations. Therefore, to conduct the stimulated recall in order to investigate the students' thinking skills, the participants were prompted to voice record their interview right after finishing their writing tasks in each unit. The researcher used Thai language as a medium of communication in the stimulated recall interview to prevent any misunderstanding and to facilitate the participant to share their thoughts without any difficulty.

Therefore, the stimulated recall was conducted four times. The first was conducted after unit 1: lesson 1.3. The second was conducted after unit 2: lesson 2.3. The third was conducted after unit 3: lesson 3.3. The last was conducted after unit 4: lesson 4.3.

Once the participants were invited to the stimulated recall sessions, they were prompted using their own assignments by using the three following non-mediated stimulated recall questions suggested by Green (1995) in order to allow the participants to verbalized their thought during participating in actual activity.

- 1. What were your thoughts of doing this activity?
- 2. What were you thinking when you decide to do these?
- 3. Why did you decide to do that?

The questions were modified to make it appropriate to each genre, the tasks, and the activities that had done in each unit. The relationship between the stimulated recall's questions and the thinking skills are presented in Table 20.

No.	The stimulated recall's questions	Thinking skills
1	What were your thoughts when you see the directions of	Remembering
	the tasks?	
2	What were you thinking when you composed the topic	Understanding,
	sentence?	Applying, and
		Analyzing
3	What were you thinking when you write the body of the	Understanding,
	paragraph?	Applying, and
		Analyzing
4	What were you thinking when you decided to use this	Understanding,
	transitional word?	Applying, and

Table 20: The stimulated recall's questions and thinking skills

		Analyzing
5	Why did you choose this place/person/food/legend to write about?	Evaluating
6	What were you thinking when you decide to tell your paragraph in this way?	Applying
7	What were you thinking when you write the concluding sentence?	Understanding, Applying, and Analyzing
8	Why did you decide to give suggestion at the end?	Evaluating
9	Why did you decide to use Emaze/ Story bird to produce your final draft?	Creating

Additionally, a follow up question to each main question was asked in order to continue the interview smoothly. The students' accounts were audio-reported and transcribed for the data analysis using the coding schemes. The purpose of employing this tool was to answer research question 2. The detail of the research question is explained below:

RQ 2: To what extent does a genre-based writing instructional module in a blended learning environment improve Thai students' thinking skills?

Verbal protocol analysis was used to analyze the stimulated recall. The coding schemes were developed based on the framework of the Genre-based Writing Instructional Module in Blended Learning Environment (GWIMBLE). The codes and the description of the codes are designed based on the following elements; (1) blended-learning model, (2) thinking skills, and (3) attitude toward GWIMBLE, see Appendix L.

The focus on the stimulated recall to answer this research question was specifically base on thinking skill which followed the Bloom's revised taxonomy that categorized as remembering, understanding, applying, analyzing, evaluating, and creating (Anderson et al., 2001). However, the others elements were coded as the additional finding of the study. The coding schemes were assigned the codes, description, and expected utterances (see Appendix I). The coding schemes are presented in Table 21.

Table 21: The examples of coding scheme

Code	TR
	Remembering
Description	To retrieve, recognize, and recall relevant knowledge.
Expected	"I have heard about the urban legend from the TV documentary."
utterance	

Code	TE
	Evaluating
Description	To make judgment about information validity of ideas.
Expected	"I better add more examples into the supporting details because it
utterance	will help convincing the teacher."

The stimulated recall was analyzed using verbal protocol analysis (VPA), by two raters. To check the inter rater reliability between the two raters, the researcher and the inter-rater coded one set of verbal protocol report from the tried out session. The inter-rater reliability was test using Kappa Coefficient. Cohen's  $\kappa$  was run to determine if there was agreement between two raters. There was moderate agreement between the two raters' judgments,  $\kappa = .841$ , p<0.0005.

3.6.3 Attitude questionnaire

The attitude questionnaire was developed in order to investigate the students' overall satisfaction with the genre-based writing instruction module in a blended learning environment, with regard to the instructional framework and how it has been able to develop the students' thinking skills and writing abilities. The questionnaire was based on the instructional model of genre analysis (Hyland, 2013; Martin & Rose, 2005; Widodo, 2006), and applied from the questionnaire designed by Simsek (2008). The questionnaire analyzed the student's attitudes, after attending the genrebased writing instruction module, towards the framework of the genre-based writing instruction module in a blended learning environment and also asked for their opinion and suggestions about the study by providing the students with the open-ended questions. It is a 5-point Likert scale questionnaire and an open-ended question. The scale is: strongly disagree (1), disagree (2), not sure (3), agree (4), and strongly agree (5). The students were asked to rate their agreement with the given statements. Additionally, the student attitude toward the genre-based instructional module in blended learning environment (GWIMBLE) was determined by using the following scale: 1.00-1.50 = very negative, 1.51 - 2.49 = negative, 2.50 - 3.50 = neutral, 3.51 - 4.49 = positive, and 4.50 - 5.00 = very positive. The students were also required to write their comments on the course.

The questionnaire was divided into three parts as follows: <u>Part I:</u> Attitude toward the genre-based instructional module in blended learning environment (GWIMBLE)

This part was designed to evaluate the students' attitude toward the genrebased instruction after the students attended the course. The questions covered three stages of the instructional model of genre analysis namely modeling the text, writing process, and writing the final draft. Also, this part was created to evaluate the students' attitude toward the blended learning environment. A five-point Likert scale (strongly disagree, disagree, not sure, agree, and strongly agree) was employed. The questions were written in the form of statements.

<u>Part II:</u> Attitude and suggestion about the genre based instructional module in blended learning environment (GWIMBLE)

This part of questionnaire contained six open-ended questions that the subjects could comment and give suggestions, or they could make complaints and state opinions related to how the genre-based instructional module in a blended-learning environment has been conducted. Since the students answer to this part is concerned as the qualitative information, the data was analyzed by using the coding scheme. The coding scheme was designed based on the components of the positive attitude defined by Schau (2003). The components are consisted of affective, cognitive capability, value, difficulty, interest and effort. In addition, regarding to the instructional design, the main categories were as follows: the face-to-face-instruction, online instruction, modeling the specific text, collaborative writing, self-writing and Bloom's revised taxonomy.

The relationship between the questionnaire's questions and elements of positive attitude are presented in Table 22.

No.	The questionnaire's questions	Elements of positive
		attitude
1	Do you think the "Modeling the text" helps you to	Cognitive capability,
	write a paragraph? How does it help?	and Value
2	Do you think the "writing process" stages facilitate	Cognitive capability,
	you to learn what and how to write a paragraph?	and Value
	How?	
3	Do you think the "writing the final draft" stage helps	Cognitive capability,
	you to write a paragraph? Why?	and Value
4	Which activities do you like the most? Why?	Affective and interest
5	Which technological tools do you think benefit your	Affective, cognitive
	learning the most? Why?	capability, value,
		and effort
6	Do you think your writing is improved after learning	Affective, cognitive
	through the GWIMBLE? Why?	capability and difficulty

Table 22: The questionnaire's questions and elements of positive attitude

The part II of attitude questionnaire was analyzed by using verbal protocol analysis (VPA), by two raters. In order to assess the inter rater reliability between the two raters, the researcher and the inter-rater were coded one set of verbal protocol report from the tried out session. The Kappa Coefficient was used to check inter-rater reliability. Cohen's  $\kappa$  was run to determine if there was agreement between two raters. The results revealed that there was moderate agreement between the two raters' judgments,  $\kappa = .841$ , p < 0.0005.

#### 3.6.3.1 The validation of the GWIMBLE attitude questionnaire

The questionnaire was validated by a panel of three experts using an evaluation form. The experts were asked to decide whether the items in the

questionnaire are appropriate or not. Also, suggestions for necessary revisions were requested. The Item-Objective Congruence Index (IOC) was employed to summarize the experts' opinion. If the IOC is higher than or equal to 0.50, it infers that the questionnaire is suitable. In contrast, if the IOC is less than 0.50, it infers that the questionnaire is not appropriate. Additionally, the experts' further comments were required. The researcher also revised the questionnaire according to the experts' suggestions, and then conducted the pilot study. The validation of the attitude questionnaire is presented in Appendix Q.

According to the IOC index results, the means score of the part I and Part II of IOC of the attitude questionnaire were 0.619 and 1.000 respectively. The total score of the two parts was 0.809. The means scores of most items range from 0.667 - 1.000 which could be indicated that the questionnaire is acceptable. Some items in Part I needed to be modified since the IOC scores are below 0.5. The experts provided the comments and suggestion to the unacceptable items.

First, the three experts concerned that the terms "the student" needed to be changed into "the first person pronoun". For example, the original statement of the questionnaire that was "During the face-to-face session, students are able to construct the paragraph through the stages of final drafting." was changed to "During the face-to-face session, I am able to construct the paragraph through the stages of final drafting."

Second, the experts commented that there were some items that were closed to each other in terms of meaning, for example: item 24 was similar to 33, and item 22 was similar to 29, and 32. Therefore, the deletions of the paraphrasing items were suggested.

For example the items 29 and 32 in the original version of the questionnaire that said "*The GWIMBLE enhances my writing in English*" and "*I think that GWIMBLE is effective in terms of improving their writing in English*" were deleted, since it was similar to the item 22 which said "*The GWIMBLE encourage me to learn English writing*."

Last, the experts pointed out the unclear statements (item 11, 14, 21, 23 31, 35) needed to be revised. Therefore, the revision of the unclear statements was

revised due to the experts' suggestion. The examples of the revised statements are as followed.

The items 35 in the original version of the questionnaire which stated that "I prefer the blended learning to the other course", was changed to, "I prefer the blended learning to be used in other courses rather than in writing class".

The questionnaire was rewritten according to the experts' suggestions. The revised version was approved once the researcher edited on the experts' comments. After the editing the test, it was approved by the advisor.

The attitude questionnaire was tried out with the thirty people in the group of the same participants of the lesson plan pilot. The problem due to the questionnaire statement was not found from the tried out study. The attitude questionnaire is presented in Appendix J. The translated version of the attitude questionnaire is presented in Appendix K.

#### 3.6.3.2 Questionnaire implementation

The questionnaire was conducted with the students at the end of the course (week 15), with all participants, in order to investigate the students' attitude toward the genre-based instructional module in a blended learning environment.

The purpose of employing this questionnaire was to answer research question 4 quantitatively and qualitatively. The details of the research question are explained below:

RQ 4: What is the students' attitude toward a genre-based writing instructional module in a blended learning environment?

The questionnaire was given by the researcher. The questionnaire was tried out with 30 of the 45 English-majored students whose language ability was similar to that of the target participants and those who attend the pilot study.

The data obtained from the questionnaire was calculated the mean and standard deviation, using SPSS. The mean score obtained from the questionnaire was used to indicate the students' attitude toward the genre-based writing instruction module in a blended learning environment (GWIMBLE) by using the following criteria which adapted from Changpueng (2009).

4.51 - 5.00	means	the students reported that their attitude toward
		the GWIMBLE is at "very high" level
3.51 - 4.50	means	the students reported that their attitude toward
		the GWIMBLE is at "high" level
2.51 - 3.50	means	the students reported that their attitude toward
		the GWIMBLE is at "moderate" level
1.51 - 2.50	means	the students reported that their attitude toward
		the GWIMBLE is at "low" level
1.00 - 1.50	means	the students reported that their attitude toward
		the GWIMBLE is at "very low" level

Moreover, the students' accounts of the part 2 questions of questionnaire were analyzed by the Genre-based Writing Instructional Module in a Blended Learning Environment (GWIMBLE) coding scheme of the students' attitude toward GWIMBLE.

#### 3.6.4 Focus group interview

Focus group interview questions were composed in order to collect qualitative information related to the students' attitude toward the genre-based writing instruction module in a blended learning environment, which aimed to develop the students' thinking skills and writing ability. The interview questions were based on Luu (2011). The experts were asked to comment on the suitability of the interview questions.

The interview was conducted at the end of the instruction. The participants were interviewed by the researcher in a group of six participants, the students with two highest scores, two medium scores, and two lowest scores in the class. The interview was moderated by the researcher. The focus group interview was conducted in Thai language to help the students to express their opinion comfortably.

#### 3.6.4.1 The validation of the GWIMBLE attitude focus group

#### interview

Focus group interview was validated by three experts using an evaluation form. The experts were asked to decide whether the items in the focus group interview were appropriate or not. Also, suggestions for necessary revisions were requested. Data received was analyzed using the mean and standard deviation. The Item-Objective Congruence Index (IOC) was employed to summarize the experts' opinion. If the IOC is higher than or equal to 0.50, it infers that the focus group interview questions are suitable. In contrast, if the IOC is less than 0.50, it infers that the questions are not appropriate. Additionally, the experts' further comments were required. The researcher also revised the focus group interview according to the experts' suggestions. The validation of the GWIMBLE focus group interview is shown Appendix R.

According to the IOC index results, the means score of IOC of the attitude focus group interview was 0.866. It can be indicated that the questions for the focus group interview are acceptable. However, one expert suggested to ask the follow up questions such as *"Why?"* or *"Can you give the examples?"* after the main questions. The example is presented below.

The original version: "Do you think GWIMBLE can enhance your writing ability?"

The revised version: "Do you think GWIMBLE can enhance your writing ability? Can you give example?"

Focus group interview questions are presented in Appendix L. The translated version of focus group interview questions is presented in Appendix M.

#### **3.6.4.2** Focus group interview implementation

Focus group interview was employed with the students at the end of the course, (week 15), in order to investigate the students' attitude toward the genrebased instructional module in a blended learning environment.

The relationship between the focus group interview's questions and elements of positive attitude is presented in Table 23.

No.	The questionnaire's questions	Elements of positive
		attitude
1	Which activities in the class do you think	Affective, cognitive
	influence your writing most?	capability, value, interest
		and effort
2	What online materials do you think influence your	Affective, cognitive
	writing the most?	capability, value, interest
		and effort
3	Do you think GWIMBLE can enhance your writing	Cognitive capability,
	ability? Can you give example?	value and difficulty
4	Do you think GWIMBLE can enhance your	Cognitive capability,
	thinking skills? Can you give example?	value and difficulty
5	Do you think GWIMBLE are flexible in learning	Affective, difficulty,
	writing?	value, and interest

Table 23: The focus group interview's questions and elements of positive attitude

The students' accounts were audio-reported and transcribed for the data analysis using the coding schemes.

The purpose of employing this focus group interview was to answer research question 4 qualitatively. The details of the research question are explained below:

RQ 4: What is the students' attitude toward a genre-based writing instructional module in a blended learning environment?

The focus group interview was conducted by the inter-raters. The data from the focus group interview was transcribed and analyzed using content analysis. The coding scheme for the positive attitude toward the writing the categories were follow the five attitude components by Schau (2003) that are affective, cognitive capability, value, difficulty and interest see Appendix I.

#### 3.7 Data collection

The data collection was conducted over 15 weeks. The pre-test and post-test was administered at the beginning and at the end of the course. The pre-test was

carried out in the first week of the study. The test lasted three hours. The students were required to complete three tasks of four genres. The post-test was carried out in week 15, which was the last week of the study. The stimulated recall was employed at the end of each lesson with six students in order to assess the students' thinking skills. The questionnaire was given to investigate the students' attitudes toward the study. The data collection is illustrated in Table 24.

#### Table 24: Data collection

Before the implementation of	the study
The instruments and res	earch instruments of the genre-based
writing instruction mod	ale in a blended learning environment were
distributed to the expert	s to assess the appropriateness of the lesson plans.
• The researcher adjusted	the instruments according to the experts'
suggestions.	
Week 1	
• The pre-test and post-te	st were administered to the students.
• The orientation of the g	enre-based writing instruction module in a blended
learning environment w	as conducted.
• The training of the peer	feedback was conducted.
• The training of the appl	ication of technological tools in the GWIMBLE
class was conducted.	
Week 2-14	
• Students studied by face	e-to-face instruction and online instruction.
- One week of par	agraph organization per unit
- Three weeks / ur	nit of procedural paragraph writing,
1 0	ph writing, descriptive paragraph writing,
and persuasive p	aragraph writing.
• Students learned through	h three stages: modeling the text, collaborative
writing in class, and ind	ividual writing online.
• The data from the websi	tes used in the online instruction were observed and
analyzed qualitatively.	
• The stimulated recall wa	as collected from six students after they finish
their writing tasks.	
• The focus group intervie	ew was conducted at the end of unit 4.
Week 15	
• The pre-test and post-te	est was administered to the students.
• The questionnaire was	completed by the students.

• The questionnaire was completed by the students.

#### 3.6 Data analysis

This study was employed a mixed-research method of both qualitative and quantitative data. The quantitative data consisted of students' scores from pre-test and post-test, and the attitude questionnaire. The qualitative data was analyzed from the verbal protocol and the focus group interview. Data analysis according to each research question is discussed in the following sections:

<u>RQ 1:</u> To what extent does a genre-based writing instructional module in a blended learning environment improve Thai students' writing ability?

The answer to research question 1 was obtained from the students' score assessments from the pre-test and post-test writing skills rubric. The test scores were calculated by using a dependent *t*-test using SPSS.

<u>RQ 2:</u> To what extent does a genre-based writing instructional module in a blended learning environment improve Thai students' thinking skills?

The quantitative data was obtained from students' scores on the pre-test and post-test. The test scores assessed by the thinking skills rubric were calculated using a dependent *t*-test. The answer to this research question was drawn from the stimulated recall. The data from stimulated recall was coded using coding schemes developed by the researcher and they were analyzed using frequency. The two inter-raters experienced in course development ascertained the reliability of the coding and analysis.

<u>RQ 3</u>: Are there any relationships between writing ability and thinking skills?

The relationship between students<sup>,</sup> writing ability and thinking skills was investigated using the correlation coefficient. The correlation coefficient between the students<sup>,</sup> writing test scores and the students<sup>,</sup> thinking test scores was calculated using Pearson Product's Moment. <u>RQ 4:</u> What is the students' attitude toward a genre-based writing instructional module in a blended learning environment?

Quantitative data was drawn from the questionnaire scores which were used to calculate the mean score. Meanwhile, qualitative data was drawn from part 2 of questionnaire and focus group interview. The two inter-raters experienced in course development ascertained the reliability of the coding and analysis.

Research questions	Research	Data obtained	Data analysis
	instrument		
1. To what extent does	Pre-test and Post-test	Pre-test and Post-	A dependent t-
genre-based writing		test score	test
instructional module in			
blended learning			
environment improve			
Thai students' writing			
ability?	AGA		
2. To what extent does	Pre-test and Post test	Pre-test and Post-	A dependent t-
genre-based writing		test score	test
instructional module in	STREET, DODDELL	No. 1	
blended learning	Stimulated recall	Qualitative data	Coding and
environment improve	A CONTRACT		qualitative
Thai students' thinking	15	5	analysis
skills?			
3. Are there any	Pre-test and Post test	Pre-test and Post-	Correlation
relationship between	หาลงกรณมหาว	test score	coefficient
writing ability and		IIVEDCITY	
thinking skills?	JLALUNGKUNN UI	IIVENJIT	
4. What is the students'	Students' attitude	Questionnaire	Mean score
attitude toward genre-	questionnaire	scores	
based writing			
instructional module in	Focus group		Coding and
blended learning	interview	Qualitative data	qualitative
environment?			analysis

Table 25: Summary of the research questions, the data obtained and data analysis

# CHAPTER IV FINDINGS

#### **4.1 Introduction**

This chapter presents the findings of the main study according to the four research questions mentioned in chapter one. The research questions were answered by examining the qualitative and quantitative data. The findings were investigated based on the writing ability and thinking skills after completing the genre-based writing instructional module in a blended learning environment (GWIMBLE). This chapter consists of five parts.

The first part deals with the effects of the GWIMBLE on the students' writing ability. Analysis of the pretest and posttest scores regarding students' writing ability is presented. This part is to answer research question 1.

The second part shows the effects of the GWIMBLE on the students' thinking skills. Analysis of the pre-test and post-test scores regarding the students' writing ability together with the verbal protocol analysis are presented to answer research question 2.

The third part shows the relationships between writing ability and thinking skills, which are calculated from the scores in part one and part two. This part answers research question 3.

The fourth part presents quantitative and qualitative results of the students' attitude toward the GWIMBLE. This part answers research question 4.

Finally, the fifth part presents additional findings from the qualitative data from the verbal protocol analysis of the attitude questionnaire and focus group interview regarding the application of technology in the GWIMBLE classroom as well as the disadvantages of the GWIMBLE.

#### 4.2 The effects of the GWIMBLE on the students' writing ability

Research question 1: To what extent does a genre-based writing instructional module in a blended learning environment improve Thai students' writing ability?

This research question aimed to investigate the effects of the genre-based writing instructional module in a blended learning environment on the students' writing ability by assessing the pre-test and post-test scores in English writing ability and thinking skills. The results are presented as follows.

## 4.2.1 Results from the comparison of the pre-test and post-test scores in English writing ability

In order to obtain the results of the genre-based writing instructional module in a blended learning environment, the samples were pre-tested on their English writing ability before the implementation. They were also post-tested on their English writing ability after the implementation.

Three raters-including the researcher, a non-native university lecturer who had taught English writing for five years, and a non-native university lecturer who had taught English to the students majoring in English at Srinakharinwirot University-were assigned to rate the samples' performance using the set of writing rubrics which had been developed based on the written communication, critical thinking and creative thinking value rubrics (Association of American Colledges and The Association of American Colleges and Universities, 2012) (See Appendix G). The inter-rater reliability was calculated using Cronbach's alphas. Cronbach's alpha for writing ability was .997 (p<0.0005). To answer research question 1, the results are presented as follows.

4.2.1.1 The overall test
--------------------------

<b>L</b>	e <i>t</i> -test between the pre-test Pre-test		Post-test		<i>t</i> -test
	Mean	S.D.	Mean	S.D.	
Writing ability	21.15	2.39	46.52	2.94	45.57*

Table 26 shows that the mean score of the post-test of writing ability was higher than the mean pretest score. The mean score of the pre-test was 21.15, while the mean score of the posttest was 46.52. The results revealed that there was a significant difference between the pre-test and post-test mean scores of the students' writing ability at a 0.05 level of significance (p<0.05).

#### 4.2.1.2 Procedural and descriptive writing

Table 27: Pair-sample *t*-test between the pre-test and post-test of procedural and descriptive writing

	Pre-test		Pos	Post-test	
	Mean	S.D.	Mean	S.D.	
Procedural and	6.84	1.15	15.74	1.46	28.52*
descriptive writing					
* <i>p</i> <0.05 N=35					

Table 27 shows that the mean score of the post-test of procedural and descriptive writing was higher than the mean pre-test score. The mean score of the pre-test was 6.84, while the mean score of the post-test was 15.74. The results revealed that there was a significant difference between the pre-test and post-test mean scores of the students' procedural writing at a 0.05 level of significance (p<0.05).

#### 4.2.1.3 Narrative writing

Table 28: Pair-sample *t*-test between the pre-test and post-test of narrative writingPre-testPost-test of narrative writingPre-testPost-testt-testMeanS.D.MeanS.D.Narrative writing7.121.0315.251.1236.44\*

\* *p*<0.05 N=35

Table 28 shows that the mean score of the post-test of narrative writing was higher than the mean pre-test score. The mean score of the narrative writing pre-test was 7.12, while the mean score of the post-test was 15.25. The results revealed that there was a significant difference between the pre-test and post-test mean scores of the students' narrative writing at a 0.05 level of significance (p<0.05).

4.2.1.4 Persuasive writing

	Pre-test		Post-test		<i>t</i> -test
	Mean	S.D.	Mean	S.D.	
Persuasive writing	7.18	1.16	15.53	1.35	29.27*
* <i>p</i> 0.05 N=35					

Table 29 shows that the mean score of the post-test scores of persuasive writing was higher than the mean pre-test score. The mean score of the pre-test was 7.18, while the mean score of the post-test was 15.53. The results revealed that there was a significant difference between the pre-test and post-test mean scores of the students' persuasive writing at a 0.05 level of significance (p<0.05).

According to the comparisons of the pre-test and post-test scores, the first hypothesis of this study which stated that the students who took the genre-based writing instruction module in a blended learning environment would get significantly higher post-test writing scores than pre-test scores was accepted because it was found that the mean score of the post-test was higher than there of the pre-test. Moreover, the *t*-score showed that there was significant improvement in the students' writing ability after being taught with the genre-based writing instructional module in a blended learning environment (GWIMBLE).

Therefore, it can be concluded that the genre-based writing instructional module in a blended learning environment (GWIMBLE) was effective to improve the students' writing ability because the post-test score was higher than the pre-test score with a statistically significant difference.

#### 4.3 The effects of the GWIMBLE on the students' thinking ability

Research question 2: To what extent does a genre-based writing instructional module in a blended learning environment improve Thai students' thinking skills?

This research question was formulated to investigate the effects of the genrebased writing instructional module in a blended learning environment on the students' thinking skills by assessing the pre-test and post-test scores of English writing ability and thinking skills, and the stimulated recall. The results are presented as follows.

# 4.3.1 Results from the comparison of the pre-test and post-test scores of English writing ability and thinking skills

In order to obtain the results of the genre-based writing instructional module in a blended learning environment, the sample was pre-tested on their English thinking skills prior to the implementation. They were also post-tested on their thinking skills after the implementation by using the same set of test as the writing test.

The three raters, namely the researcher, the non-native university lecturer who had taught English writing for five years, and the non-native university lecturer who had taught students majoring in English at Srinakharinwirot University, were assigned to rate the sample's performance using the set of thinking skills rubrics developed by adapting the revised Bloom's taxonomy by Anderson et al. (2001) (See Appendix H). The inter-rater reliability was calculated using Cronbach's alpha. Cronbach's alpha for the thinking skills was .998 (p<0.0005). To answer research question 2, the results are presented as follows.

#### **4.3.1.1** The overall test

#### 4.3.1.1.1 Thinking skills in the overall test

Table 30: Pair-sample *t*-test between the pre-test and post-test of thinking skills in the writing ability test

	Pre-test		Post-test		<i>t</i> -test
	Mean	S.D.	Mean	S.D.	-
Thinking skills in the	28.75	2.25	48.87	0.81	56.28*
writing ability test					

\* p<0.05 N=35

Table 30 shows that the mean score of the post-test of thinking skills in the writing ability test was higher than the mean pre-test score. The mean score of the pre-test was 28.75, while the mean score of the post-test was 48.87. The results revealed that there was a significant difference between the pre-test and post-test mean scores of the students' thinking skills in the writing ability test at a 0.05 level of significance (p<0.05).

# 4.3.1.1.2 Thinking elements in the overall test

Table 31: Pair-sample *t*-test between the pre-test and post-test of thinking elements in the overall test

Pre-test Post-test					
	Mean	S.D.	Mean	S.D.	-
Remembering and	18.91	1.95	35.66	0.87	49.77*
Understanding					
Applying	17.74	3.36	28.49	1.96	24.19*
Analyzing	15.37	1.43	27.00	0.00	47.88*
Evaluating	19.14	2.57	27.05	0.33	18.46*
Creating	16.94	1.25	28.40	0.73	44.00*
* n < 0.05 N = 25					

\* *p*<0.05 N=35

Table 31 shows that the mean score of the post-test scores of thinking elements based on Bloom's taxonomy was higher than the mean pre-test score. The

mean score of the remembering and understanding aspects of pre-test was 18.91, while the mean score of the post-test was 35.66. The mean score of the applying aspect of pre-test was 17.74, while the mean score of the post-test was 28.49. The mean score of the analyzing aspect of pre-test was 15.37, while the mean score of the post-test was 27.00. The mean score of the evaluating aspect of pre-test was 19.14, while the mean score of the post-test was 27.05. Lastly, the mean score of the creating aspect of pre-test was 16.94, while the mean score of the post-test was 28.40. The results revealed that there was a significant difference between the students' pretest and posttest mean scores in all thinking elements, at a 0.05 level of significance (p<0.05).

To conclude, the most enhanced skill was remembering and understanding. The least enhanced skill was evaluating.

#### 4.3.1.2 Procedural and descriptive writing

# 4.3.1.2.1 Thinking skills in procedural and descriptive writing

Table 32: Pair-sample t- procedural and			and post-test	of thinking	g skills in
	Pre-	test	Post	-test	<i>t</i> -test
	Mean	S.D.	Mean	S.D.	-
Thinking skills in	10.41	0.39	16.57	1.36	25.08*
procedural writing			ERSITY		

\**p*<0.05 N=35

Table 32 shows that the mean score of the post-test of thinking skills in procedural and descriptive writing was higher than the mean pre-test score. The mean score of the pre-test was 10.41, while the mean score of the post-test was 16.57. The results revealed that there was a significant difference between the pre-test and post-test mean scores of the students' thinking skills in procedural and descriptive writing, at a 0.05 level of significance (p<0.05).

# **4.3.1.2.2** Thinking elements in procedural and descriptive writing

	Pre-test		Pos	<i>t</i> -test	
	Mean	S.D.	Mean	S.D.	_
Remembering and	6.14	0.60	11.94	0.23	54.25*
Understanding					
Applying	6.97	1.50	9.40	0.55	9.45*
Analyzing	6.11	1.20	9.00	0.00	14.14*
Evaluating	6.20	1.86	9.05	0.33	9.22*
Creating	-5.82	0.70	10.31	0.67	24.24*
* <i>p</i> <0.05 N=35	-///b	ēg 🛝			

Table 33: Pair-sample *t*-test between the pre-test and post-test of thinking elements in procedural and descriptive writing

Table 33 shows that the mean score of the post-test score of thinking elements based on Bloom's taxonomy in procedural and descriptive writing was higher than the mean pre-test score. The mean score of the remembering and understanding aspects of pre-test was 6.14, while the mean score of the post-test was 11.94. The mean score of the applying aspect of pre-test was 6.97, while the mean score of the post-test was 9.40. The mean score of the analyzing aspect of pre-test was 6.11, while the mean score of the post-test was 6.11, while the mean score of the post-test was 6.20, while the mean score of the post-test was 9.05. Lastly, the mean score of the creating aspects of pre-test was 5.82, while the mean score of the post-test was 10.31. The results revealed that there was a significant difference between the students' pre-test and post-test mean scores in all thinking elements in procedural and descriptive writing, at a 0.05 level of significance (p<0.05).

In procedural and descriptive writing, the most enhanced skill was remembering and understanding. The least enhanced skill was evaluating.

#### 4.3.1.3 Narrative writing

#### 4.3.1.3.1 Thinking skills in narrative writing

Table 34: Pair-sample *t*-test between the pre-test and post-test of thinking skills in narrative writing

	Pre-test		Post-	<i>t</i> -test	
	Mean	S.D.	Mean	S.D.	-
Thinking skills in	7.35	0.66	16.18	0.36	73.93*
narrative writing					

\* *p*<0.05 N=35

Table 34 shows that the mean score of the post-test of thinking skills in narrative writing was higher than the mean pre-test score. The mean score of the pre-test was 7.35, while the mean score of the post-test was 16.18. The results revealed that there was a significant difference between the pre-test and post-test mean scores of the students' thinking skills in narrative writing, at a 0.05 level of significance (p<0.05).

### 4.3.1.3.2 Thinking elements in narrative writing

Table 35: Pair-sample *t*-test between the pre-test and post-test of thinking elements in narrative writing

	Pre-test Post-te			test	<i>t</i> -test
	Mean	S.D.	Mean	S.D.	
Remembering and	6.11	0.40	11.91	0.50	54.25*
Understanding					
Applying	3.71	0.89	9.74	1.24	23.40*
Analyzing	3.28	0.62	9.00	0.00	54.37*
Evaluating	5.66	0.54	9.00	0.00	36.68*
Creating	5.14	0.91	9.02	0.17	24.66*
* n < 0.05  N = 25					

\* *p*<0.05 N=35

Table 35 shows that the mean score of the post-test of thinking elements based on Bloom's taxonomy in narrative writing was higher than the mean pre-test score. The mean score of the remembering and understanding aspects of pre-test was 6.11, while the mean score of the post-test was 11.91. The mean score of the applying aspect of pre-test was 3.71, while the mean score of the post-test was 9.74. The mean score of the analyzing aspect of pre-test was 3.28, while the mean score of the post-test was 9.00. Also, the mean score of the evaluating aspect of pre-test was 5.66, while the mean score of the post-test was 9.00. Lastly, the mean score of the creating aspect of pre-test was 5.14, while the mean score of the post-test was 9.02. The results revealed that there was a significant difference between the students' pre-test and post-test mean scores in all thinking elements in narrative writing, at a 0.05 level of significance (p<0.05).

In narrative writing, the most enhanced skill was analyzing. The least enhanced skill was applying.

#### 4.3.1.4 Persuasive writing

#### 4.3.1.4.1 Thinking skills in persuasive writing

Table 36: Pair-sample *t*-test between the pre-test and post-test of thinking skills in persuasive writing

	Pre-test Post-te			<i>t</i> -test
	Mean	S.D. Mean	S.D.	-
Thinking skills in	10.98	1.13 16.07	0.42	26.29*
procedural writing		น้มหาวิทยาลัย ดอน IIเมชาตะเร		
* p<0.05 N=35	ULALUNGR	UNN UNIVERSIT		

Table 36 shows that the mean score of the post-test scores of thinking skills in persuasive writing was higher than the mean pre-test score. The mean score of the pre-test was 10.98, while the mean score of the post-test was 16.07. The results revealed that there was a significant difference between the pre-test and post-test mean scores of the students' thinking skills in persuasive writing, at a 0.05 level of significance (p<0.05).

	Pre-test		Post	Post-test		
	Mean	S.D.	Mean	S.D.		
Remembering and	6.65	1.39	11.80	0.72	20.86*	
Understanding						
Applying	7.05	1.41	9.34	0.87	8.08*	
Analyzing	5.97	0.17	9.00	0.00	106.00*	
Evaluating	7.28	1.17	9.00	0.00	8.61*	
Creating	5.97	0.51	9.05	0.23	32.48*	
* <i>p</i> <0.05 N=35	11					

Table 37: Pair-sample *t*-test between the pre-test and post-test of thinking elements in

4.3.1.4.2 Thinking elements in persuasive writing

Table 37 shows that the mean score of the post-test scores of thinking elements based on Bloom's taxonomy in persuasive writing was higher than the mean pre-test score. The mean score of the remembering and understanding aspects of pretest was 6.65, while the mean score of the post-test was 11.80. The mean score of the applying aspect of pre-test was 7.05, while the mean score of the post-test was 9.34. The mean score of the analyzing aspect of pre-test was 5.97, while the mean score of the post-test was 9.00. Also, the mean score of the evaluating pre-test was 7.28, while the mean score of the post-test was 9.05. Lastly, the mean score of the creating aspect of pre-test was 5.97, while the mean score of the post-test was 9.05. The results revealed that there was a significant difference between the students' pre-test and post-test mean scores in all thinking elements in persuasive writing, at a 0.05 level of significance (p<0.05).

In persuasive writing, the most enhanced skill was analyzing. The least enhanced skill was applying.

In summary, the genre-based writing instructional module in a blended learning environment (GWIMBLE) was effective to improve the students' thinking skills because the posttest score was higher than the pretest score with a statistically significant difference.

#### **4.3.2 Results from the stimulated recall**

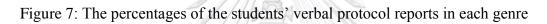
In order to answer research question 2, stimulated recall was employed to collect the qualitative data regarding the students' perception while completing the writing tasks in the GWIMBLE.

The data from the stimulated recall showed the findings related to the students' thinking skills while the genre-based instructional module in a blended learning environment was implemented. All verbal protocol reports reported the students' thinking skills based on Bloom's revised taxonomy, namely, remembering, understanding, applying, analyzing, evaluating, and creating. Each stimulated recall was videotaped, transcribed, and coded by using the coding scheme that had been developed based on the lower-order thinking and higher-order thinking skills presented by Anderson et al. (2001). The details of the coding scheme are presented in Appendix I. The stimulated recall interview was employed with six students after completing each writing task of each unit (week 4, week 7, week 11, and week 14). The subjects were selected according to their scores on the pre-test: the students with the two highest scores, the two middle scores, and the two lowest scores in the class. The following is the information related to the verbal protocol reports.

Two raters-the researcher and a non-native university lecturer who was experienced in teaching English-were assigned to interpret and code the sample's verbal protocol reports. Cohen's  $\kappa$  was run to determine if there was agreement between the two raters, and it appeared that there was moderate agreement between the two raters' judgments ( $\kappa$ =.841, p<.0005). To answer research question 2 qualitatively, the results are presented as follows.

			Writi	ng units	-		
Th	inking skills (Code)	Unit 1: Procedu ral writing	Unit 2: Descrip tive writing	Unit 3: Narra tive writing	Unit 4: Persua sive writing	Total	(%)
LOTS	Remembering (TR) and Understanding						39.6%
	(TU)	28	46	64	57	195	
	Applying (TA1)	35	23	54	51	163	33%
	Analyzing (TA2)	17	9	13	16	55	11.2%
HOTS	<b>Evaluating</b> (TE)	10	11	14	14	49	10%
	Creating (TC)	2	6	13	9	30	6.2%
	Total	92	95	158	150	495	
Per	centage (%)	18.6	19.2	31.9	30.3		100

Table 38: Stimulated recall of the overall verbal protocol report







Figure 8: The percentages of the students' verbal protocol reports in each thinking skill



In the stimulated recall data, the numbers of verbal protocol reports showed that the students' thinking skills increased. According to Table 38, the numbers of verbal protocol reports, focusing on unit 1 to unit 4, increased. The highest numbers of verbal protocol reports were found in narrative writing (31.9%), which was the third unit of the course, and the lowest numbers were found in procedural writing (18.6%), which was the first unit of the course.

Based on the data shown in Table 38, every thinking skill based on Bloom's revised taxonomy had been developed. The most frequently mentioned skill was remembering and understanding (39.6%), while the least mentioned skill was creating (6.2%).

#### 4.3.2.2 Thinking skills in procedural writing

In the stimulated recall, the students showed that they apply their thinking skills based on the cognitive process dimensions based on Bloom's revised taxonomy, namely remembering (TR), understanding (TU), applying (TA1), analyzing (TA2), evaluating (TE), and creating (TC), in order to construct their procedural paragraph.

	Code	Participants					Total	(%)	
		StA	StB	StC	StD	StE	StF		
	TR & TU	3	8	5	3	2	7	28	30.4
LOTS	TA1	6	10	4	77	10 <sub>4</sub> 11	4	35	38.1
	TA2	8	4	1	2	1	1	17	18.4
HOTS	TE	3	2	1	2	1	1	10	10.9
	TC	-	1	-	1	-	-	2	2.2
Г	<b>fotal</b>	20	25	11	15	8	13	92	
Percei	ntage (%)	21.7	27.2	12	16.3	8.7	14.1		100

Table 39: Stimulated recall reports of thinking skills in procedural writing

As shown in Table 39, there was a total of 92 verbal protocol reports related to thinking skills in procedural writing. In total, 35 of those verbal protocol reports (38.1 %) were ones where students presented their applying stage of thinking skills (TA1). A further 28 verbal protocol reports (30.4%) showed where the students' mentioned remembering (TR) and understanding skills (TU). In addition, 17 verbal protocol reports had students mention the analyzing skills based on the cognitive dimension of

Bloom's revised taxonomy (TA1). Next, 10 verbal protocol reports (10.9%) included the evaluating stage of the students' thinking (TE). Lastly, two verbal protocol reports (2.2%) showed creating skills of the students (TC).

The student who made the highest number of verbal protocol reports was student B (27.2%) and the student who made the lowest was student E (8.7%).

To retrieve the students' thoughts, the instructor showed the students their procedural writing paragraphs which had been posted on Facebook together with the draft and outline. The instructor asked questions to explore the thoughts and decisions made by the students while writing their procedural paragraphs. The following is examples of the verbal protocol reports in each thinking skill in procedural writing. The examples were back-translated by the English teacher to ensure that the Thai version and the English version of the students' reports matched.

#### 4.3.2.2.1 Lower-order thinking skills (LOTS)

Verbal protocol report 1 shows examples of the lower-order thinking skills called remembering (TR) and understanding (TU), and applying (TA1).

When the students studied unit 1 (procedural writing), it could be seen that they could recall their own paragraph organization from the example given in the classroom recall their own structure of procedural writing (remembering).

Verbal protocol report 1

Remembering (TR) and Understanding (TU)

<u>Student C:</u> "หนูดูจากที่อาจารย์สอนค่ะ ดูจากหลายๆ งาน ส่วนมากจะดูวิธีการเขียนย่อ หน้าค่ะ"

"I learned from what the teacher taught in the class. I observed a lot of examples which emphasised how to compose a paragraph."

<u>Student F:</u> "เห็นจากตัวอย่างที่ครูเอาให้ค่ะและมีการคูตัวอย่างจากคนที่เขียนคืนำมาปรับ ใช้กับงานของเราค่ะ"

"I observed from the examples given by the teacher. I also studied my peers' outstanding work, and applied what I had learned with my paragraph" Moreover, the students were able to explain how to write a topic sentence in procedural writing (understanding).

#### **Understanding (TU)**

<u>Student C:</u> "ก็คิดว่าทำยังไงให้มันตรงกับ topic sentence ทำยังไงให้ความหมาย เดิม"

"I tried to make it directly related to the topic sentence and do what it took to retain the original meaning."

Also, the students showed that they were able to apply the knowledge and rules of writing, such as the use of transitions and imperative sentences, which proved their ability to apply the knowledge and rules in their paragraph (Applying).

#### Applying (TA1)

<u>Student B:</u> "ก็เลยเลือกใช้ in conclusion มาใช้ในการเขียนนำประโยค concluding sentence ครับ"

"I chose the transition 'In conclusion' to begin my concluding sentence."

<u>Student C:</u> "เลือกใช้ imperative sentence ค่ะเหมาะสมกับการเขียนย่อหน้าเพื่อ บอกขั้นตอนที่สุด"

"I used the imperative sentence since it is the most suitable form for writing a procedural paragraph."

#### 4.3.2.2.2 Higher-order thinking skills (HOTS)

Verbal protocol report 2 shows examples of higher-order thinking skills according to the elements of analyzing (TA2), evaluating (TE), and creating (TC).

When the students studied unit 1 (procedural writing), they distinguished the parts of procedural writing by writing 'mind mapping' in the planning stage; the

students were able to explain the relationship between each sentence in their paragraph (analyzing).

Verbal protocol report 2

#### Analyzing (TA2)

<u>Student A1:</u> "สามารถแตกความคิดต่างๆออกไปได้ค่ะ สามารถแยกเป็นหัวข้อหลัก หัวข้อย่อยและยังแสดงกระบวนการวิธีขึ้นตอนที่ง่ายค่ะ"

"It could break up the ideas. I could separate them into the main topic and sub-topics, and then I could easily show the steps.

<u>Student A2:</u> "เพราะในช่วงแรกจะเป็นการเกริ่นก่อนค่ะ บอกว่าทำไมถึงต้องทำแบบนี้ จึงต้องเกริ่นก่อน แล้วก่อยมาบอกว่าขั้นตอนการทำมันง่ายนะไม่ได้ยาก แก่ทำตามขั้นตอน ดังนี้"

"At the beginning, it was the introduction part, I said why I chose this menu. Then, I said that it was not difficult to do if the readers followed the steps that I gave.

In addition, students said that they evaluated their work to make sure it was accurate before submission (evaluating).

# Evaluating (TE) หาลงกรณ์มหาวิทยาลัย

<u>Student A:</u> "ตอนนั้นตรวจสอบความถูกต้องของคำและรูปแบบ รูปแบบก็โอเคอาจจะ ไม่ได้สวยแต่คนอ่านก็เข้าใจก็เลยตัดสินใจส่งค่ะ"

"At that time, I checked the accuracy of the words and paragraph organization. It might not have looked nice, but it could be understood by the readers, so I decided to submit the work."

<u>Student F:</u> "หนูดูหลายรอบและแก้หลายรอบค่ะ ปรับแก้อยู่หลายครั้งจนมันสมบูรณ์ที่สุด ค่ะ "

"I read my paragraph many times and also revised it many times until it was perfect." Finally, the students showed how they created the paragraph by incorporating the environment around them into the paragraph. (creating).

#### Creating (TC)

<u>Student B:</u> ''วันนั้นผมนั่งทำงานอยู่ที่ห้อง แล้วเพื่อนก็ทิ้งนาฬิกาโอเมก้าไว้จริงๆ ผมเลย คิดว่าถ้าเรานำมุกนี้มาเล่นมันจะทำให้งานเขียนไม่น่าเบื่อจนเกินไปมีลูกเล่นเล็กๆน้อยๆ ไม่ มากจนเกินไป พอมีสีสันให้คนอ่านสนใจ''

"On the day I was studying in my room, I saw the Omega watch that my friend had left in the room. I had the idea that if I put this as a joke in my writing, it would make my paragraph more interesting. It was not too much but enough to draw the readers' attention"

#### 4.3.2.3 Thinking skills in descriptive writing

In the stimulated recall, the participants showed that they applied their thinking skills based on the cognitive process element based on Bloom's revised Taxonomy, namely remembering (TR), understanding (TU), applying (TA1), analyzing (TA2), evaluating (TE), and creating (TC), in order to construct their descriptive paragraph.

	Code	Participants					Total	(%)	
		StA	StB	StC	StD	StE	StF		
	TR&TU	8	7	10	9	8	4	46	48.4
LOTS	TA1	4	4	3	4	3	5	23	24.2
	TA2	5	1	2	0	0	1	9	9.5
HOTS	TE	2	4	1	1	3	-	11	11.6
	TC	1	1	1	1	1	1	6	6.3
Total		20	17	17	15	15	11	95	
Percer	ntage (%)	21	17.9	17.9	15.8	15.8	11.6		100

พาลงกรณมหาวัทยาลัย

Table 40: Stimulated recall reports of thinking skills in descriptive writing

As shown in Table 40, there were a total of 95 verbal protocol reports related to thinking skills in descriptive writing. A total of 46 of those verbal protocol reports (48.4%) reflected the students' remembering skills (TR) and understanding skills (TU). A further 23 verbal protocol reports (24.2%) mentioned the applying skills

(TA1). Next, 11 verbal protocol reports (11.6%) were obtained in which the students mentioned evaluating skills (TE). Nine verbal protocols (9.5%) portrayed the students' mentioning of analyzing skills (TA2). Lastly, in six verbal protocol reports (6.3%), the students mentioned creating skills (TC).

The student who made the highest number of verbal protocol reports was student A (21%), while the student who made the lowest was student F (11.6%).

In order to investigate the students' thinking, the instructor showed the students their descriptive writing paragraphs which had been posted on Facebook together with the draft and outline. The instructor asked questions to explore the students' thoughts and decisions made while writing their procedural paragraphs. The following are the examples of the verbal protocol reports in each thinking skill in descriptive writing. The examples were back-translated by the English teacher to confirm that the Thai version and the English version of the students' report matched.

#### 4.3.2.3.1 Lower-order thinking skills (LOTS)

Verbal protocol report 3 shows examples of the lower-order thinking skills called remembering (TR), understanding (TU), and applying (TA1).

When the students studied unit 2 (descriptive writing), it was proven that they could recall their paragraph organization from the example given in the classroom, they applied the background knowledge in their paragraph, and they searched for information from other sources outside the classroom, such as websites (remembering).

Verbal protocol report 3

**Remembering** (TR)

<u>Student C</u>: "ก็ดูจากตัวอย่างค่ะ ที่อาจารย์สอนและงานของเพื่อนว่ามี pattern มี form แบบ ใหน"

"I observed the examples given by the teacher and the peers' work, in terms of patterns and forms." <u>Student D:</u> "ที่เลือกใช้ present simple และ present perfect เพราะเราบรรยายว่าสิ่งนี้ นะเห็นอย่างนี้รู้สึกอย่างไรจากการที่จะบรรยายแบบนี้ควรใช้อันไหนหนูยึดความรู้ที่หนูเรียนมาดั้งเดิม ค่ะ "

"I chose the present simple and present perfect tenses to describe the place and my feeling. I did this based on my background knowledge."

Moreover, it could be seen that the students were able to explain their paragraph organization, specifically how to write a topic sentence and concluding paragraph (understanding).

#### Understanding (TU)

<u>Student A:</u> "ก็คือประโยคแรกของ paragraph บอกให้เขารู้จากโจทย์คือเราต้องบริหาร ที่นี่ เราก็เริ่มจากการที่จะเปลี่ยนตรงนั้น บอกให้รู้เลยว่าเราเป็นใคร เราจะมาทำอะไร"

"It is the first sentence of the paragraph which restates the instruction which said that I had to manage SWU and that I wanted to change the buildings in SWU, I wanted to tell the readers who I was and what I was about to do."

<u>Student C:</u> "Paragraph ที่จะจบแบบนี้เพราะว่า ผม conclude ด้วยการที่ restate โจทย์และสิ่งที่จะทำว่าสิ่งที่เขียนมาทั้งหมดเราสรุปด้วยอะไร ว่าอย่างไรเพราะทุกย่อหน้าต้อง มีการสรุปอยู่แล้วครับ"

ય વ

"I concluded the paragraph by restating the tasks and my supporting sentences because every paragraph must have a conclusion."

The students showed that they were able to apply the knowledge and the rules, and by using the spatial order in their paragraph, the students were able to explain how they selected the tenses to construct their paragraphs (applying).

#### Applying (TA1)

<u>Student D:</u> "หนูใช้ spatial order เลือกทำเป็นสองชั้น ทำเป็นโรงอาหารสองชั้น คือ บรรยายชั้นหนึ่งไปชั้นสอง"

"I used the spatial order, bottom to top, in my work since the building had two floors. So, I decided to describe the first floor of the building first, and then I moved on to the second floor."

<u>Student E:</u> "ตรงขึ้นต้นใช้ present perfect ก่ะ ตอนที่เล่าแต่ละชั้นก็ใช้ present simple ก่ะ"

"I began my paragraph with the present perfect tense. When I described each floor of the building, I used the present simple tense."

# 4.3.2.3.2 Higher-order thinking skills (HOTS)

Verbal protocol report 4 shows examples of the higher-order thinking skills according to the dimensions of analyzing (TA2), evaluating (TE), and creating (TC).

When the students studied unit 2 (descriptive writing), the students showed that they could distinguish the parts of descriptive writing by stating the rules of each element in the paragraph organization; students were also able to separate the paragraph into parts by writing an outline (analyzing).

หาลงกรณ์มหาวิทยาลัย

Verbal protocol report 4

#### Analyzing (TA2)

<u>Student C:</u> "อย่างแรกก็มี topic sentence การแนะนำแล้วก็เป็น supporting ค่ะหนู ก็เริ่มใส่รายละเอียดใส่ details เข้าไปค่ะ แล้วก็มี concluding ค่ะ ที่หนูจะต้อง restate โจทย์"

"I started by writing a topic sentence to introduce the paragraph, and then I added more details by writing the supporting sentences. I also restated the task in the concluding sentence." <u>Student F:</u> "ที่ใช้ Spider map เพราะทำให้เข้าใจง่ายไม่ซับซ้อนค่ะ เหมือนกับ โครงสร้างที่เข้าใจง่าย" "I used the spider map because it was not complicated. Its structure

was easy to understand."

Students evaluated their work by editing their grammatical and spelling errors (evaluation).

**Evaluating (TE)** 

<u>Student B:</u> "ก็คือแก้ ไขหลักๆก็เป็นการเรียงประ โยค การสะกดคำ และก็ grammar ครับ แต่ตัวความคิดหลักยังเป็นเหมือนเดิม" "Mostly, I edited the sentence structures, the spelling, and the grammatical errors, but I still kept the core idea of the paragraph."

Lastly, the students reported that they transformed their work on paper into digital files by using a presentation creator program (creating).

Creating (TC)

<u>Student E:</u> ''ของหนูใช้ Emaze มันเป็นการอธิบายแต่ละชั้น ชั้นนึงก็ใช้หน้านึงไปเลย มันจะได้หมุนๆ ไปเข้าใจได้ง่ายค่ะ ''

"I used Emaze to explain each floor of the building on each page. It was easier to understand when it turned the page automatically.

#### 4.3.2.4 Thinking skills in narrative writing

In the stimulated recall, the participants showed that they applied their thinking skills, namely remembering (TR), understanding (TU), applying (TA1), analyzing (TA2), evaluating (TE), and creating (TC), in order to construct their narrative paragraph.

	Code		Participants					Total	(%)
		StA	StB	StC	StD	StE	StF		
	TR & TU	17	9	8	9	12	9	64	40.8
LOTS	TA1	15	6	6	9	10	7	53	33.7
	TA2	2	4	1	1	2	3	13	8.3
HOTS	TE	1	2	2	3	2	4	14	8.9
	TC	2	3	2	2	1	3	13	8.3
Total		37	24	19	24	27	26	157	
Percer	ntage (%)	23.6	15.3	12	15.3	17.2	16.6		100

Table 41: Stimulated recall reports of thinking skills in narrative writing

As shown in Table 41, there were a total of 157 verbal protocol reports related to thinking skills in narrative writing. A total of 64 verbal protocol reports (40.8%) showed that the students had acquired the remembering (TR) and understanding skills (TU). A further 53 verbal protocol reports (33.7%) showed that the students had reached the applying stage of thinking skills (TR). Next, 14 verbal protocols (8.9%) were obtained from the students who had the evaluating skills (TE). Lastly, 13 verbal protocol reports (8.3%) indicated that the students had analyzing and creating skills (TA2 and TC).

The student who reported the highest number of verbal protocol reports was student A (23.6%), while the student who reported the lowest was student C (12%).

To explore the students' thinking, the teacher showed the students their narrative writing paragraphs which had been posted on Facebook together with the draft and outline. The instructor asked questions to explore the students' thoughts and decisions made while writing the narrative paragraphs. The following are the examples of the verbal protocol reports in each thinking skill in narrative writing. The examples were back-translated by the English teacher to ensure that the Thai version and English version of the students' reports matched.

#### 4.3.2.4.1 Lower-order thinking skill (LOTS)

Verbal protocol report 5 presented the verbal protocol of the lower-order thinking skills, namely remembering (TR), understanding (TU), and applying (TA1).

When the students studied unit 3 (narrative writing), it was apparent that they could recall paragraph organization and language features from the examples given in

the classroom and their writing experience. The students also reported how they searched for the information that was useful for their paragraph (remembering).

Verbal Protocol report 5

#### **Remembering** (TR)

<u>Student A</u>: "ตอนแรกศึกษาจากตัวอย่างที่อาจารย์ให้ก่อนค่ะแล้วก็ทบทวนที่อาจารย์สอน

บวกกับประสบการณ์ที่เคยเขียนอยู่แล้ว ''

"I began by studying the examples given by the teacher and reviewing them, and I also knew how to write a paragraph from my previous experience"

<u>Student C:</u> "พูดถึงใคร ทำอะไร ที่ใหนใน topic sentence ของ Narrative paragraph ค่ะ"

"I mentioned 'who, what, and where' in the topic sentence of the narrative paragraph."

Students were also able to explain how to write the topic sentence and concluding sentence of a narrative paragraph (understanding).

#### Understanding (TU)

<u>Student A:</u> "คิดว่ามีการจบแบบ restate ก่อนนะคะ แล้วค่อยบอกว่าได้อะไรจากเรื่อง เพื่อเป็นการให้ข้อคิด" GKORN UNIVERSITY

"I wrote my concluding sentence by restating the story and adding the motto from my story."

<u>Student C:</u> "พูดถึงใคร ทำอะไร ที่ไหนใน topic sentence ของ narrative paragraph ค่ะ"

"I mentioned the 'who, what, and where' in the topic sentence of the narrative paragraph."

Moreover, the students showed that they were able to apply the knowledge and the rules by using sensory and emotional details in their paragraph, the students were able to explain the use of the past tenses in their narrative paragraph, and they also showed how they plotted the story (applying).

#### Applying (TA1)

<u>Student B</u>: "ก็คิดว่า plot และตัวละครหลักเป็นใคร ทำอะไร ที่ไหน อย่างไร แล้วก็คิด ว่าจะใส่ความน่าสนใจ ความน่ากลัว สนุกสนานเข้าไปในเรื่องอย่างไรครับ"

"I designed the plot of the story by focusing on who, what, when, where, and how, and describing the main characters. I added some details to make my paragraph scarier and more interesting" <u>Student D:</u> "ก็คือที่วางแผนคือเรื่องที่เกิดขึ้นมาแล้ว ก็เลยใช้ past tense หมดเลยค่ะ เล่าเรื่องราวในอดีตค่ะ"

"I planned the story that already happened, so I used the past tense since it talked about my entire story that occurred in the past." <u>Student F:</u> "หนูเล่าเรื่องเป็นลำดับขั้นตอน และมีการใช้ emotional details แบบของ เพื่อนค่ะ "

"Similar to my friends' work, I described the events in order and I used emotional details."

### 4.3.2.4.2 Higher-order thinking skills (HOTS)

Verbal protocol report 6 shows examples of the higher-order thinking skills according to the dimensions of analyzing (TA1), evaluating (TE), and creating (TC).

When the students studied unit 3 (narrative writing), students showed that they could distinguish the parts of the story of their narrative paragraph by using the spider map and identify the plot structure of their story (analyzing).

#### Verbal protocol report 6

#### Analyzing (TA2)

<u>Student B:</u> "โดยสำคัญจะมี plot เรื่อง มีปมปัญหา มีจุด climax ก็ด้องมีบทสรุปให้ เนื้อเรื่องครับตามองค์ประกอบ"

"Mainly there are a plot, a problem, a climax, and a resolution, as in the components of the plot structure."

In terms of evaluation, students said that they assessed their work based on the grammatical errors and the content of the paragraph (evaluating).

### **Evaluating (TE)**

<u>Student A:</u> "มีค่ะเพราะบางตัวเขียน grammar ไม่ถูกเลย check อีกรอบก่อนจะเขียน เป็นเรื่องขึ้นมา"

"I checked and edited my grammatical mistakes one more time before composing my story."

<u>Student E:</u> "มีการแก้ไข้ข้อมูลด้วยค่ะเรื่องเวลาที่เกิดเหตุการณ์เพราะตอนแรกมันเร็วไป"

"I revised the content of my story because I thought the one in the first draft began too early."

<u>Student F:</u> "มีการ revise ข้อมูล และ edit ตัวเลข คำย่อ และคำพูดบางคำที่ใช้ภาษาได้ ดีกว่าค่ะ"

"I revised the information and the words used in conversation in the story, and edited the numbers and the abbreviations."

Lastly, students showed how they created the details of their story and how they designed the theme and characters of their urban legend (creating).

# Creating (TC)

<u>Student D:</u> "หนูสร้างเรื่องให้น่าติดตามและมาเฉลยตอนหลังค่ะ"

"I told my story by giving the readers a hint and gave them the answer in the end."

<u>Student E:</u> "เราก็ต้องเลือกตัวละคร รวมไปถึง theme ตำนานจะให้ตัวละครเจอ สถานการณ์อย่างไร"

"I selected the characters and the theme of the legend. I also planned the situation that the characters would face."

### 4.3.2.5 Thinking skills in persuasive writing

In the stimulated recall, the participants showed that they applied their thinking skills, namely remembering (TR), understanding (TU), applying (TA1), analyzing, evaluating (TE), and creating (TC), in order to construct their persuasive paragraph.

Code		Q		Partic	ipants	-D		Total	(%)
		StA	StB	StC	StD	StE	StF		
	TR&TU	17	12	9	10	5	7	60	42.5
LOTS	TA1	10	12	_7	9	6	6	50	35.5
	TA2	1	2	0	2	192	2	8	5.7
HOTS	TE	2		$\sim 2$	2	3	2	14	10
	TC	2	1	2	1	2	1	9	6.3
Total		32	30	20	24	17	18	141	
Percen	tage (%)	22.6	21.2	14.2	17.1	12.2	12.7		100

Table 42: Stimulated recall reports of thinking skills in persuasive writing

As shown in Table 42, there were a total of 150 verbal protocol reports related to the thinking skills in persuasive writing. A total of 60 verbal protocol reports (42.5%) showed that the students had obtained the remembering (TR) and understanding skill (TU). A further 50 verbal protocol reports (35.5%) were obtained from the students who used the applying skill (TA1). Next, 14 verbal protocol reports (10%) reflected the evaluating skill of the students (TE), and nine verbal protocol reports (6.3%) indicated the students had mastered analyzing and creating skills (TC).

Lastly, eight verbal protocol reports (5.7%) showed that the students had obtained the analyzing skill (TA2).

The student who reported the highest number of verbal protocol reports was student A (22.6%), while the student who reported the lowest number was student E (12.2%).

In order to explore the students' thinking, the instructor showed the students their persuasive writing paragraphs which had been posted on Facebook together with the draft and outline. The instructor asked questions to explore the students' thoughts and decisions made while writing their persuasive paragraphs. The following are the examples of the verbal protocol reports in each thinking skill in narrative writing.

### 4.3.2.5.1 Lower-order thinking skills (LOTS)

Verbal protocol report 7 shows the verbal protocol of the students' lowerorder thinking skills, namely remembering (TR), understanding (TU), and applying (TA1).

When the students studied unit 4 (persuasive writing), it was proven that they could recall the rules of persuasive writing from the example given in the classroom and their writing experience, and the students reported how they searched for information from reliable websites to use as the details of the paragraph (remembering).

Verbal protocol report 7

# **Remembering (TR)**

<u>Student A</u>: "แล้วค่อยดูจากตัวอย่างที่อาจารย์เคยให้มาด้วยค่ะ ก็จากประสบการณ์ที่เคยทำ เพราะอันนี้เป็นชิ้นสุดท้ายที่จะ ได้เขียน ''

"I studied the ways to write the paragraph from the teacher's example and from my previous writing experience since it was the last piece of paragraph writing."

Student C: "มีการค้นคว้าข้อมูลจากเว็บไซต์เพราะสะควกรวดเร็วค่ะ เว็บคณะศิลปกรรม

ศาสตร์ เพราะมันมีหลักสูตรบอกว่าควรที่จะเรียนอะไรบ้าง"

"I searched for the information from many reliable websites since it was convenient. I explored the Faculty of Fine Arts website because it provides the information about the curriculum of the faculty."

In terms of understanding, the students were able to explain the components of paragraph organization of the persuasive paragraph; they could also explain how to write the supporting sentences as well as the concluding sentence of the persuasive paragraph.

### Understanding (TU)

<u>Student C:</u> "ก็จบด้วย In conclusion ปกติ และเหมือนให้ความคิดของเราให้เขาเชื่อ ว่าทำได้นะ"

"I closed my paragraph with 'In conclusion', and added my opinion that I thought he could do it."

<u>Student F:</u> "ก็คือเราต้องมีสามเหตุผลหลักค่ะแล้วเราก็นำมาแจกแจงขยายเหตุผล

ยกตัวอย่างหรือจากประสบการณ์ที่เราเรียนรู้มา ''

"There are three main reasons in the body of the paragraph. I had to explain it by giving reasons and supported them with examples or my learning experience."

#### **Chulalongkorn University**

In addition, the students showed that they were able to apply the knowledge and the rules by using the transition signals in the body of their paragraph; the students mentioned that they used the present simple tense to compose their paragraph, and gave the reasons and examples in the supporting sentences (applying).

#### Applying (TA1)

<u>Student A:</u> "ส่วนใหญ่ใช้เป็น present simple ค่ะ เพราะว่าเกี่ยวกับการแนะนำค่ะ" "Mostly, I used present simple because it is related to introducing." <u>Student C:</u> "มี to begin with ก็คือเหมือนเป็นการเกริ่นเข้าเรื่องและมี for example เพราะหนูจะมีการยกตัวอย่างค่ะ เหมือนให้ง่ายต่อการเข้าใจค่ะ" "I used 'to begin with' to introduce the body and used 'for example' to

*I used to begin with to introduce the body and used for example to give examples that were easier to understand.*"

#### 4.3.2.5.2 Higher-order thinking skills (HOTS)

Verbal protocol report 8 shows the examples of the higher-order thinking skills according to the dimensions of analyzing (TA2), evaluating (TE), and creating (TC).

When the students studied unit 4 (persuasive writing), they showed that they could distinguish the parts of the story of their narrative paragraph by using the spider map (analyzing).

Verbal protocol report 8

Analyzing (TA2)

<u>Student A:</u> "มาแล้ว เราก็มา plan การเขียนแบบ spider map ที่เราใช้มาตลอดทั้ง เทอมเลย"

"I planned my writing using the spider map template that I have used throughout this semester."

<u>Student D:</u> "Outline ของหนูเป็น spider map คือใส่ topic ไปตรงกลางแล้วแยก เป็นสามเหตุผลค่ะ"

"My outline was on the spider map. I put the topic sentence in the middle and expanded reasons into three legs."

Also, the students said that they evaluated the work by editing and revising the sentences, and self-evaluated their own work (evaluating).

#### **Evaluating (TE)**

<u>Student A:</u> "ก็ได้ edit เพราะว่าดูรูปประโยคมันดูไม่ค่อยถูกต้องเลยต้องมาปรับแก้ให้ ถูกต้องค่ะ" "I edited incorrect sentences because my sentences were not written using the correct structure."

<u>Student C:</u> "มีการ revise ในบางประโยคก็เอามาจัควางใหม่ ปรับเปลี่ยนใหม่เพื่อความ ถูกต้องกว่า"

"I revised some sentences by rearranging them and making them more accurate."

<u>Student D:</u> "หนูไม่เคยทำอะไรอย่างนี้ได้เลย เพราะได้เรียนรู้และได้คำแนะนำก็ทำได้และ ได้พัฒนาไปเรื่อยๆ"

"I have never done anything like this before. Because of the suggestions and the learning activities, I could continuously improve my skill."

Last, students showed how they created their final draft by transforming the paper-based work into a digital file (creating).

### Creating (TC)

<u>Student C:</u> "ใช้ Emaze ค่ะ แบบโปสเตอร์ค่ะ เพราะหนูว่ามันน่าสนใจ และเราอ่านใน หน้าเดียวมันจบเลยมันดูง่ายเพราะเราต้องโน้มน้าวคนอื่น "

"I used the poster feature in Emaze because it is interesting as we could read it all on one page. Since we had to persuade the readers, one-page reading was suitable."

According to the above-mentioned data related to the students' verbal protocol reports, the second hypothesis study which stated that the post-test thinking scores of the students who took the genre-based writing instruction module in a blended learning environment would be significantly higher than those obtained in the pre-test. According to the comparison of the pre-test and post-test scores, the hypothesis of this study was accepted because it was found that the mean score of the post-test was higher than the pre-test. Moreover, the *t*-score showed that there was significant improvement in the students' thinking ability after attending the genre-based writing

instructional module in a blended learning environment (GWIMBLE). Moreover, the increased numbers of verbal protocol reports in every thinking skill prove that the students' thinking skills have improved. Remembering, understanding, and applying were the skills that showed the most outstanding improvement, shown by the fact they had the highest frequency of student reports in all genres: procedural, descriptive, narrative, and persuasive writing. Meanwhile, creating, which is the most complex skill in the taxonomy, showed the lowest frequency of student reports in all genres.

Therefore, it can be concluded that the genre-based writing instructional module in a blended learning environment (GWIMBLE) was effective in terms of improving the students' thinking skills.

#### 4.4 The relationships between writing ability and thinking skills

Research question 3: Are there any relationships between writing ability and thinking skills?

Writing can help establish acts of thinking; it is an intellectual tool that can change the way people think. (Harris, 1989; Menary, 2007; Vygotsky, 1978). Also, Klimova (2013) states that students use thinking processes when they compose texts. Hence, it can be said that thinking and writing are skills that go together.

Based on the mentioned beliefs, an investigation of the relationship between these two skills was conducted. The study of the relationship between writing ability and thinking skills was conducted by comparing the GWIMBLE posttest scores of the writing and thinking tests by using a Pearson product moment. Therefore, this research question aimed to investigate the relationships between writing ability and thinking skills by assessing the pre-test and post-test scores of English writing ability and thinking skills.

# **4.4.1** Correlation coefficient between overall writing ability and thinking skills

		<b>Overall Thinking skills</b>
Overall writing ability	Pearson correlation	.741**
	Sig (2 tailed)	.000

 Table 43: The correlation between overall writing ability and thinking skills

\*\* p<0.01 N=35

Table 43 shows a positive correlation between the writing ability and thinking skill in overall. A Pearson product moment was computed to assess the relationship between the overall writing ability and thinking skills. The overall writing ability and thinking skills of the students who took the GWIMBLE correlated significantly (r=0.741, p<0.01). There was a positive correlation between writing ability and thinking skills [n=35, p=0.000]. Increases in the students' writing ability scores correlated with increases in the students' thinking skills scores.

# 4.4.2 Correlation coefficient between the overall writing ability and thinking skills in procedural and descriptive writing

Table 44: The correlation between the overall writing abil	ity and thinking skills in
descriptive and procedural writing	
จุฬาลงกรณ์มหาวิทยาลัย	verall Thinking skills
Overall writing ability Pearson correlation	.619 <sup>**</sup>
Sig (2 tailed)	.000

\*\* p<0.01 N=35

Table 44 shows a positive correlation between the writing ability and thinking skill in procedural and descriptive writing. The students who took the GWIMBLE had writing ability and thinking skills in procedural and descriptive writing which significantly correlated (r=.619, p<0.01). There was a positive correlation between writing ability and thinking skills in descriptive and procedural writing [n=35, p=0.000]. Increases in the students' writing ability scores in descriptive and

procedural writing correlated with increases in the students' thinking skills scores in procedural and descriptive writing.

# 4.4.3 Correlation coefficient between the overall writing ability and thinking skills in narrative writing

		Overall Thinking skills
Overall writing ability	Pearson correlation	.563**
	Sig (2 tailed)	.000
** p<0.01 N=35		

 Table 45: The correlation between the overall writing ability and thinking skills in narrative writing

Table 45 shows a positive correlation between the writing ability and thinking skill in narrative writing. The students who took the GWIMBLE had writing ability and thinking skills in descriptive and procedural writing which significantly correlated (r=0.563, p<0.01). There was a positive correlation between writing ability and thinking skills in narrative writing [n=35, p=0.000]. Increases in the students' writing ability scores in narrative writing correlated with increases in the students' thinking skills scores in narrative writing.

# จุฬาลงกรณ์มหาวิทยาลัย

# 4.4.4 Correlation coefficient between overall writing ability and thinking skills in persuasive writing

Table 46: The correlation between the overall writing ability and thinking skills in persuasive writing

		<b>Overall Thinking skills</b>
Overall writing ability	Pearson correlation	.626**
	Sig (2 tailed)	.000

\*\* p<0.01 N=35

Table 46 shows a positive correlation between the writing ability and thinking skill in persuasive writing. The students who took the GWIMBLE had writing ability

and thinking skills in descriptive and procedural writing which significantly correlated (r=0.626, p<0.01). There was a positive correlation between writing ability and thinking skills in persuasive writing [n=35, p=0.000]. Increases in the students' writing ability scores in persuasive writing correlated with increases in the students' thinking skills scores in persuasive writing.

Thus, the third hypothesis of this study, which stated that there was a positive relationship between students' post-test scores in writing ability and thinking skills, was tested. According to the correlation between the post-test of writing ability and post-test of thinking skills, this hypothesis was accepted since it was found that there were positive correlations between the overall writing ability and thinking skills, the writing ability and thinking skills in procedural writing, the writing ability and thinking skills in procedural writing ability and thinking skills in persuasive writing.

Therefore, it can be concluded that the genre-based writing instructional module in a blended learning environment was effective in terms of creating a positive relationship between the writing ability and thinking skills of the students.

#### 4.5 The students' attitude toward the GWIMBLE

# Research question 4: What is the students' attitude toward a genre-based writing instructional module in a blended learning environment?

This research question intended to explore the students' attitude toward a genre-based writing instructional module in a blended learning environment by assessing the responses to a questionnaire and a focus group interview. The findings from both quantitative data (questionnaire) and qualitative data (questionnaire and focus group interview) were reported in order to present the students' attitude toward the course.

#### 4.5.1 Quantitative results from the questionnaire

To investigate the students' attitude toward the genre-based instruction module in a blended learning environment (GWIMBLE), a questionnaire was used (see Appendix J and K). The questionnaire was divided into two parts, namely part I: attitude toward the genre-based instruction module in a blended learning environment (GWIMBLE) and part II: attitude toward the genre-based instruction module in a blended learning environment (GWIMBLE) and suggestions on it. The first part of the questionnaire consisted of 40 items made up of statements that the students could rate according to their opinion.

Additionally, the second part consisted of six open-ended questions. Content analysis was used to analyze the data of this part. The following codes were employed to analyze the data: affective (AA), cognitive capability (AC), value (AV), difficulty (AD), interest (AI), and effort (AE) (see Appendix I). This part was interpreted by two raters: the researcher and a non-native university lecturer who was experienced in teaching English.

The mean score of the overall questionnaire was 4.44 (S.D.=0.59). It indicated that the students had a positive attitude toward the course. The following section reports the findings from the questionnaire in accordance with the GWIMBLE learning stages, which consisted of modeling the specific text, writing processes, writing the final draft, and the GWIMBLE itself.

The following reports the results obtained from the GWIMBLE questionnaire.

# 4.5.1.1 Attitude toward the learning stages in the genre-based instructional module in a blended learning environment (GWIMBLE)

The students' attitude toward the learning stages in the genre-based instructional module in a blended learning environment was presented in three stages, as can be seen in the following tables.

In the questionnaire, items 1–6 were constructed in order to investigate the students' attitude toward the 'modeling the text' stage of the genre-based instructional module in a blended learning environment (GWIMBLE). The findings are illustrated in Table 47.

Table 47: Students' attitude toward the 'modeling the text' stage of the GWIMBLE

Questionnaire items	Mean	S.D.
1. The GWIMBLE helped me realize the purpose of writing.	4.77	0.43
2. I realized how information had been structured in the online	4.14	0.65
sample.		

3.	The GWIMBLE helped me analyze the language features.	4.20	0.47
4.	The GWIMBLE helped me analyze the paragraph	4.62	0.60
	organization.		
5.	During the face-to-face session, I studied the useful language	4.77	0.43
	and structure that were needed to construct the writing in a		
	particular genre.		
6.	During the online learning session, I was able to compose a	4.17	0.66
	paragraph by imitating the sample text through the		
	technology in blended-learning tools.		
	Grand mean score	4.45	0.54
	4.50 - 5.00 = very positive, $3.51 - 4.49 =$ positive, $2.51 - 4.49 =$ 2.51 - 4.52 = 2.51 - 4.51 - 4.52 = 2.51 = 2.51 - 4.52 = 2.51 = 2.51 = 2.51 = 2.51 = 2.51 = 2.51 = 2.51 = 2.51 = 2.51 = 2.51 = 2.51 = 2.51 = 2.51 = 2.51 = 2.51 = 2.51	.50 - 3.50	= neutral,
	1.51 - 2.49 = negative, $1 - 1.50 = $ very negative		

Table 47 shows that the students were satisfied with the 'modeling the text' stage of the GWIMBLE (mean=4.45, S.D.=0.54). The mean scores which were higher than 4.50 (items 1, 4 and 5) indicated that the students had a very positive attitude toward the realization of the purpose of the text (question 1: mean=4.77, S.D.=0.43) and the examination of the paragraph organization (question 4: mean=4.62, S.D.=0.60). Also, they felt that they had a chance to study the useful language and structure that would benefit them in constructing the paragraphs during this stage (question 5: mean=4.77, S.D.=0.43).

Items 7–21 were created to explore the students' attitude toward the 'writing process' stage of the genre-based instructional module in a blended learning environment (GWIMBLE). The findings are illustrated in Table 48.

Questionnaire items	Mean	S.D.
7. The GWIMBLE helped me focus on writing a paragraph	4.63	0.60
based on the language and structure from the model of the		
text.		
8. The GWIMBLE helped me put the theories of each genre	4.49	0.56
into practice.		
9. The GWIMBLE helped me understand "what to write" in	4.54	0.51
order to accomplish the writing of each paragraph.		
10. The GWIMBLE helped me understand "how to write" in	4.54	0.51
order to accomplish the writing of each paragraph.		
11. During the face-to-face session, students were able to	4.09	0.70

Table 48: Students' attitude toward the 'writing process' stage of the GWIMBLE

construct the paragraph through the stages of listing.		
12. During the face-to-face session, students were able to	4.29	0.67
construct the paragraph through the stages of outlining.		
13. During the face-to-face session, students were able to	4.31	0.72
construct the paragraph through the stages of writing a		
first draft.		
14. During the face-to-face session, students were able to	3.97	0.89
construct the paragraph through the stages of peer		
reviewing.		
15. During the face-to-face session, students were able to	4.11	0.87
construct the paragraph through the stages of revising.		
16. During the face-to-face session, students were able to	4.17	0.66
construct the paragraph through the stages of editing.		
17. During the face-to-face session, students were able to	4.51	0.66
construct the paragraph through the stages of writing a		
first draft.		
18. During the face-to-face session, the GWIMBLE facilitated	4.46	0.70
the students to work collaboratively to improve their		
writing.		
19. During the online learning session, the GWIMBLE helped	4.29	0.67
me repeat the stages of listing based on the prompts given,		
and share my work online.		
20. During the online learning session, the GWIMBLE helped	4.29	0.62
me repeat the stages of outlining based on the prompts		
given, and share my work online.		
21. During the online learning session, the GWIMBLE helped	4.43	0.65
me repeat the stages of writing the first draft based on the		
prompts given, and share my work online.		
Grand mean score	4.34	0.67
4.50 - 5.00 = very positive, $3.51 - 4.49 =$ positive,	4.54 2.50 – 3.50	
1.51 - 2.49 = negative $1 - 1.50 = very negative$		

1.51 - 2.49 = negative, 1 - 1.50 = very negativeTable 48 shows that the students were satisfied with the 'writing process'

stage of the GWIMBLE (mean=4.35, S.D.=0.67). The mean scores which were higher than 4.50 (items 7, 9, 10 and 17) indicated that the students had a very positive attitude toward the GWIMBLE since it helped the students to focus on writing a paragraph based on the language and structure from the model of the text (question 7: mean=4.63, S.D.=0.60). The GWIMBLE also helped the students to get a better understanding of "what to write" and "how to write" in order to accomplish the

writing of each paragraph (questions 9 and 10: mean=4.54, S.D.=0.51). Additionally, the face-to-face session of the GWIMBLE facilitated the students to construct the paragraph through the stages of writing the final draft (question 17: mean=4.51, S.D.=0.66).

Items 22-29 were created to explore the students' attitude toward the 'writing the final draft' stage of the genre-based instructional module in a blended learning environment (GWIMBLE). The findings are illustrated in Table 49.

Questionnaire items	Mean	S.D.
22. The GWIMBLE introduced technological tools such as Emaze	4.77	0.60
and Storybird to create my work.		
23. The GWIMBLE introduced technological tools such as	4.71	0.46
Facebook to share my work.		
24. I realized the benefits of the technological tools used in each	4.37	0.60
lesson.		
25. I was able to model the text using the specific technological	4.49	0.51
tools.		
26. During the face-to-face session, I knew how to do the peer	4.34	0.76
review task.		
27. During the face-to-face session, I was able to revise the task	4.34	0.76
based on the peer review.		
28. During the face-to-face session, I was able to edit my work.	4.34	0.59
29. During the online session, I was able to complete the final	4.40	0.55
draft using the technological tools mentioned in the face-to-		
face session.		
Grand mean score	4.47	0.60
4.50 - 5.00 = very positive, $3.51 - 4.49 =$ positive, $2.50 = 2.50$	0 - 3.50 =	neutral,

Table 49: Students' attitude toward the 'writing the final draft' stage of GWIMBLE

1.51 - 2.49 =negative, 1 - 1.50 =very negative

Table 49 shows that the students were satisfied with the final draft stage of the GWIMBLE (mean=4.47, S.D.=0.60). The mean scores of all items were higher than 4.00. The items which had mean scores higher than 4.50 were items 22 and 23, which indicated that the students had a very positive attitude toward the GWIMBLE since it introduced technological tools such as Emaze and Storybird to create the students' final drafts (question 22, mean=4.77, S.D.=0.60), and it introduced technological tools such as Facebook to publish the students' paragraphs online (question 23: mean=4.71,

S.D.=0.46). Moreover, from the third-highest scores, one could interpret that a student had a positive attitude toward the GWIMBLE in terms of being able to model the text by using the specific technological tools (question 25: mean=4.49, S.D.=0.51).

# 4.5.1.2 Attitude toward the genre-based instruction module in a blended learning environment (GWIMBLE)

Items 30–40 were created to explore the students' overall attitude toward the genre-based instructional module in a blended learning environment (GWIMBLE). The findings are illustrated in Table 50.

Questionnaire items	Mean	S.D.
30. The GWIMBLE helped me to complete the tasks	4.23	0.55
conveniently.		
31. The GWIMBLE encouraged me to learn about English	4.83	0.38
writing.		
32. The GWIMBLE was flexible for me in terms of learning-	4.66	0.48
writing time.		
33. I am satisfied with the tasks that I completed in the	4.34	0.64
GWIMBLE.		
34. I am satisfied with the activities that I completed in the	4.49	0.51
GWIMBLE.		
35. I am satisfied with the materials that I learned from in the	4.54	0.56
GWIMBLE.		
36. I had chance to discuss things with my friends when learning	4.43	0.61
through the GWIMBLE.		
37. I believe that the GWIMBLE is suitable for learning writing	4.49	0.70
in various genres.		
38. I think that the GWIMBLE allowed me to show my identity.	4.34	0.68
39. I enjoyed learning through the GWIMBLE.	4.66	0.48
40. I would prefer blended learning to be used in other courses	4.66	0.48
rather than only in writing class.		
Grand mean score	4.51	0.55

Table 50. Students attitude toward the overall Ownvible	Table 50: Students'	attitude toward the overall GWIMBLE
---	---------------------	-------------------------------------

4.50 - 5.00 = very positive,3.51 - 4.49 = positive,2.50 - 3.50 = neutral,1.51 - 2.49 = negative,1 - 1.50 = very negative2.50 - 3.50 = neutral,

Table 50 shows that the students were satisfied overall with the genre-based instructional module in a blended learning environment (mean=4.51, S.D.=0.55). The

mean scores which were higher than 4.50 (items 31, 32, 35, 39 and 40) indicated that the students had a very positive attitude toward the GWIMBLE as they agreed that the GWIMBLE encouraged them to learn about English writing, (question 31: mean=4.83, S.D.=0.38) and it was flexible for them in terms of learning-writing time (question 32: mean=4.66, S.D.=0.48). Also, the students were satisfied with the materials that they learned from in the GWIMBLE (question 35: mean=3.54, S.D.=0.56). Additionally, the students stated that they were able to enjoy the GWIMBLE class (question 39: mean=4.66, S.D.=0.48), and would also prefer blended learning to be applied in other courses as well (question 40: mean= 4.66, S.D.= 0.48).

# 4.5.1.3 Attitude toward the genre-based instruction module in a blended learning environment (GWIMBLE) and suggestions on it.

Apart from the quantitative data questionnaire, the researcher also asked the students to state their attitude toward the genre-based instruction module in a blended learning environment (GWIMBLE) and make suggestions on it by answering six open-ended questions. All 35 students were asked to answer the questions.

The results from the questionnaire were also supported by the qualitative findings from the focus group interview. Six students, namely the students with the two highest scores, the two middle scores, and the two lowest scores in the class were selected to answer the open-ended questions orally at the end of the course (week 15). The focus group interview was conducted by the inter-raters, which were two human raters, namely the researcher and a non-native university lecturer who was experienced in teaching English.

Stimulated recall was also employed to collect information about the attitude toward the genre-based instruction module in a blended learning environment (GWIMBLE) and the suggestions on it. In the stimulated recall, the participants showed that they reported their attitude toward the GWIMBLE in the following elements: affective (AA), cognitive capability (AC), value (AV), difficulty (AD), interest (AI) and effort (AE) (see Appendix I). This part was interpreted by two raters: the researcher and a non-native university lecturer who was experienced in teaching English. The findings were presented based on the components of the attitudes. The examples of the reports were back-translated by the English teacher to ensure that the Thai version and the English version of the students' reports matched.

Regarding the first component of the attitudes, Verbal protocol report 9– which was retrieved from the qualitative data–showed that the GWIMBLE could create a fun and stress-free classroom environment.

Verbal protocol report 9

# Affective (AA)

### **Face-to-face instruction**

Data from the questionnaire <u>Student 22:</u> "ชอบกิจกรรมในห้องเรียน เราสามารถเห็น ไอเดียของเพื่อนๆคนอื่น" "I liked the classroom activity because I could observe my classmates' ideas." <u>Student 31:</u> "พัฒนามากอย่าง ไม่น่าเชื่อแต่ส่วนตัวคิดว่าต้องพัฒนาและพยายามขึ้นอีก ยัง อ่อนในเรื่องคำศัพท์และ ไวยากรณ์ทำให้การเขียน ไม่น่าสนใจ แต่ GWIMBLE ทำให้ฉัน ไม่เบื่อการเขียนอีกต่อ ไป"

"My writing skill has unbelievably improved. I still need further practice, especially on the vocabulary and grammar, which are my weak points. The GWIMBLE has changed my attitude toward writing. I am not bored of writing anymore."

Data from the focus group interview

<u>Student B</u>: "หนูชอบกิจกรรมที่ให้ทำงานเป็นกลุ่มค่ะเพราะ ได้ช่วยกันพัฒนา กิจกรรม แรกจะเป็นกิจกรรมที่เราเขียนได้ไม่ดีเท่าไหร่ "

"I liked the group work because the team could help develop each other's writing ability since the results of the first individual task is always bad."

<u>Student F:</u> "หนูซอบเวลาที่ครู ให้เวลาในการทำงานที่ครู ให้เป็นศุกร์เสาร์อาทิตย์ค่ะ จะทำ ให้เราไม่ต้องเครียดกับวิชาอื่นค่ะ เพราะเป็นช่วงพัก เรามานั่งคิดเบาๆสมองในวันหยุดค่ะ ถ้า ทำในวันหยุดเราได้ใช้จินตนาการอย่างเต็มที่ค่ะ ''

"I liked the time that teacher assigned me to do the work, which was at the weekend. During that time, I had more time to use my imagination to create my paragraph since I did not have to think about other subjects."

# **Online instruction**

<u>Data from the questionnaire</u> <u>Student 3:</u> "การนำผลงานไปทำใน EMAZE เพราะเกิดความเพลิดเพลิน" "To create the final task by using EMAZE was enjoyable." <u>Student 4:</u> "ชอบกิจกรรมที่นำผลงานไปลงในโปรแกรม EMAZE และ Story bird เพราะ สนุก"

"I liked the activity in which I could produce my final work by using EMAZE and Story bird, because it was fun."

Verbal protocol 10 reports the students' attitudes towards their knowledge and intellectual skill, or their cognitive capability. They mentioned that the GWIMBLE could help them develop their writing ability in terms of accuracy and intelligibility.

จุหาลงกรณ์มหาวิทยาลัย

Verbal protocol 10 CHULALONGKORN UNIVERSITY

# **Cognitive capability (AC)**

**Face-to-face instruction** 

Data from the questionnaire

<u>Student 3:</u> "กระบวนการเขียนทำให้ทราบว่าเขียนย่อหน้าที่ถูกต้องควรเรียงลำดับอย่างไร

และประกอบไปด้วยอะไรบ้าง "

"The writing process helped me to learn the correct way to order the sentences in the paragraph and the elements of the paragraph." <u>Student 6:</u> "จากที่ไม่รู้รูปแบบการเขียน ไม่รู้องค์ประกอบของรูปแบบ ถึงไม่ดีที่สุดแต่ก็ ได้พัฒนา" "I started from knowing nothing and having no ideas about paragraph organization. I can say that I have improved my writing to some extent."

<u>Student 8:</u> ''ใช่เพราะกระบวนการเขียนช่วยให้การเขียนออกมาเป็นระบบระเบียบและ แบบแผนที่ดีก็ช่วยให้งานออกมาสมบูรณ์ด้วย ''

"Yes because the writing process helped me to write systematically and the accurate pattern of writing could help me create the perfect paragraph."

# Data from the focus group interview

<u>Student A</u>: "แต่พอมาเรียนวิชานี้เราได้รู้ว่าหลักการเขียนแต่ละอันเราควรเขียนแบบไหน และลำดับความสำคัญอย่างไร มันก็เลยทำให้การเขียนดูเป็นระบบมากขึ้น "When I took this course, I learned the paragraph organization of each genre and the order of important ideas so I could compose a systematic paragraph." <u>Student B</u>: "เปรียบเทียบกับงานแรกคืองานแรกจะเขียนอะไรก็เขียน พอเรียนแล้วเราก็จะรู้

ว่าต้องมาจัดให้เป็นระบบ ว่ามีใจความสำคัญอยู่ตรงนี้"

"When I compared my present work to the previous one, in which I just wrote whatever I wanted, I found out that my work is more systematic."

<u>Student D:</u> "การเขียนแต่ละแบบจะมี pattern ที่ไม่เหมือนกัน ทำให้เราได้คิดอย่าง เป็นระบบค่ะ"

"Each genre has a different writing pattern which helps us think in a systematic way."

Verbal protocol 11 presents the students' attitude toward the usefulness of the GWIMBLE. The students mentioned that the GWIMBLE was useful in terms of knowledge application to improve the quality of the paragraph, and it could benefit their writing in the future.

Verbal protocol 11

Value (AV):

#### **Face-to-face instruction**

Data from the questionnaire

<u>Student 10:</u> "สามารถช่วยได้เพราะการมีตัวอย่างทำให้เราได้เรียนรู้ก่อนและสามารถ

นำมาประยุกต์กับของตนได้ ''

"It could help because I could study from the example and apply what I had observed from the examples in my writing."

Student 12: "ใช่ ฉันเรียนรู้การเขียนงานจาก modeling the text และนำมาปรับใช้ใน

การเขียน ได้มาก ''

"Yes. I could apply what I had learned during the 'modeling the text' stage in my writing."

<u>Student 21:</u> "พัฒนาขึ้นมากเพราะ ใค้รู้จักกระบวนการเขียน paragraph ใน

หลากหลาย genre และสามารถต่อยอดไปได้''

"I could improve my writing a lot because the paragraph writing process in various genres could be applied in further study."

Online instruction

Data from the questionnaire Student 5: "หนูชอบกิจกรรมออนไลน์เช่น ใช้โปรแกรมต่างๆในการทำงานส่ง ทำให้

รู้จักโปรแกรมใหม่ๆและสามารถนำไปใช้งานอื่นได้อีกด้วย "

"I liked the online programs that helped me to create the final draft. It also introduced me to the new presentation programs that I could apply in other assignments."

<u>Student 7:</u> "Emaze และ Story bird เพราะสามารถนำไปประยุกต์ใช้กับงานอื่นได้"

"Emaze and Storybird had advantages in terms of applying to other work." <u>Student 21:</u> "เหมาะแก่การนำไปประยุกต์ใช้กับสื่อการเรียนรู้อื่นๆ ได้ดีอีกด้วย" "It was suitable for applying with other multimedia"

# Data from the focus group interview

<u>Student C</u>: "พอเวลาเราเปิดคลิปของอาจารย์ค่ะ มันจะมีลิ่งค์ข้างๆที่เกี่ยวกัน เราสามารถ เปิดดูได้เรื่อยๆ แต่ละอันมันก็มีจุดที่ต่างกันค่ะ สามารถนำมาปรับปรุงการเขียนต่อๆไปค่ะ" "When we turned on the video clips that the teacher provided, there were other related video links that we could watch and study. I could apply the knowledge from the videos to improve my writing."

Verbal protocol 12 presents the students' attitude in terms of the difficulty in understanding the subject. The students reported that the GWIMBLE helped them to better understand the processes and the components of writing.

Verbal protocol 12 Difficulty (AD):

Face-to-face instruction

Data from the questionnaire

<u>Student 15</u>: ''พัฒนาขึ้นคะเพราะก่อนหน้านี้คิฉันไม่ทราบรูปแบบการเขียนพอมาได้ ทราบก็ทำให้เขียนง่ายขึ้น ''

"I did not know about the organization of the paragraph before. Once I knew it, I could write more easily."

<u>Student 32:</u> "ขั้นตอน modeling the text ช่วยให้เขียนดีขึ้นได้ เพราะช่วยให้เริ่มและจบย่อ หน้าได้ง่ายขึ้น"

"The modeling stage could help improve my writing because it helped me to start and end my paragraph easily." Data from the focus group interview

<u>Student C</u>: "ทำให้การเขียนงานง่ายขึ้นเราได้รู้ว่าเราขาดอะไรไป ควรเพิ่มเติมตรงไหน" "I could write a paragraph more easily than before and I noticed what should be added in my paragraph."

Verbal protocol 13 shows the students' interest in the course. The students' mentioned that the GWIMBLE was interesting.

Verbal protocol 13

Interest (AI)

**Face-to-face instruction** 

Data from the questionnaire

<u>Student 19</u>: "ชอบ final task เพราะได้ใช้สื่อในการทำ ทำให้การนำเสนองานดู น่าสนใจ"

"I liked the final task because I could apply the multimedia to my work. I made my work become more interesting."

**Online instruction** 

Data from the questionnaire

<u>Student 1</u>: "สำหรับคิฉันคิดว่า PowerPoint เป็นสื่อที่ทำให้นิสิตเรียนรู้ได้อย่างเข้าใจ มากขึ้น"

"I think PowerPoint is the tool that helped the students to understand better."

<u>Student 2</u>: "EMAZE เพราะเป็นเทคโนโลยีมีความหลากหลายและสวยงาม ทำให้การ เรียนเป็นสิ่งที่น่าสนใจและไม่น่าเบื่อ"

"I would say EMAZE is a technological tool that contains a lot of features and it is beautiful. It also makes learning become more interesting and not boring." <u>Student 27</u>: ''พัฒนาขึ้นเพราะจากตอนแรกที่มีการทำ pretest ผมได้เขียนแบบมั่วๆไม่มี pattern อะไรเขียนตามใจตัวเอง ทำให้งานมีความเละ แต่พอได้เรียน มันทำให้ผมสามารถ สนุกและเขียนงานได้เป็นอย่างดี"

"I think I improved my skill because at first I wrote my paragraph without any pattern. I just wrote whatever I wanted, and it turned out as a bad paragraph. However, when I studied, I enjoyed learning and improved my writing."

Data from the focus group interview

<u>Student B</u>: ''พอใช้ EMAZE แล้วงานน่าสนใจมากด้วยค่ะ แล้วคนไทยก็ไม่ค่อยใช้แบบ นี้ด้วย มันน่าสนใจอย่างมากเลยค่ะ ''

"When I used EMAZE, my work became more interesting. Also, many Thai people do not know this program, so it is really interesting."

Verbal protocol 14 presents the students' attitude toward the last elements of the positive attitude, which is effort in learning. The students reported their intentions in learning through answering the interview questions.

Verbal protocol 14 Effort (AE)

Face-to-face instruction

Data from the focus group interview <u>Student C:</u> "ทั้งอาทิตย์รอเรียนวันพุธวันเดียวเลยค่ะ รอเรียนวิชานี้อย่างเดียวเลยค่ะ มัน สนุก"

"I am looking forward to attending this class again on Wednesday. I had been waiting for this class the whole week. It was really enjoyable."

# **Online instruction**

<u>Student D:</u> "หนูจะพูดถึงเรื่องเวลานะคะ ระหว่างทางที่หนูกลับบ้านหนูต้องนั่งรถนานๆ บางทีเราคิดถึงการบ้านเราเลยหยิบโทรศัพท์ขึ้นมาเขียน แบบพิมพ์ทิ้งไว้ พอถึงบ้านเรา สามารถเอามาเขียนต่อ"

"I would like to mention time flexibility. On my way back home, when I sometimes had to sit in a car for a long time, I could think about the assignment. I then typed my paragraph on my phone and I could continue my work when I arrived home." Student D: "ด้วยความที่อาจารย์ให้ฝึกเขียนทุก week เลยทำให้เราค้นเคยและ ได้ฝึกฝนอยู่

เรื่อยๆ ยิ่งได้ฝึกฝนก็ทำให้เราพัฒนาขึ้นเรื่อยๆค่ะ ''

"Since the teacher let me practice writing every week, I got used to the writing, and had a chance to practice. The more I practiced, the more I improved my writing ability."

<u>Student F</u>: "ต้องดึงความรู้นำมาประยุกต์ใช้เพื่อตอบโจทย์ที่อาจารย์ให้เขียน" "I had to apply my schema knowledge to write a paragraph based on

the given task."

<u>Student A:</u> "แต่ตอนนี้มีความรู้ก็เริ่มอยากเขียนหลายๆ paragraph แล้วค่ะ"

"I want to write more than a one-paragraph essay already."

**CHULALONGKORN UNIVERSITY** 

Nevertheless, the data from interview showed the students' comments on the GWIMBLE in terms of encountering the difficulties in learning at the beginning of the course. The students mentioned that they faced problems in completing the tasks, but the application of the GWIMBLE analysis stages facilitated them to get through the problems. The excerpts of the students' comments are presented in Verbal protocol 15.

Verbal protocol 15

### **Difficulties in learning**

<u>Student C:</u> "หลังจากเห็นงานชิ้นแรกอยากถอนรายวิชาเลยค่ะ เพราะงานเยอะมากและ ยากมาก แต่พอเรียนไปเรียนมามันก็เข้าใจกระบวนการและสนุกกับมันค่ะ" "At first, I was thinking about dropping out of the course because of the number of tasks and the difficulty of the tasks. However, since I understood the learning stages, I enjoyed taking the course." <u>Student E:</u> "ทีแรกผมได้โจทย์มาอารมณ์เสียไม่อยากทำ ทำไมได้เลยลองปรึกษาเพื่อน แล้วใช้แนวทางเข้ามาปรับประยุกต์ใช้เลยเริ่มทำได้ครับ" "At the beginning of the course, I was frustrated doing the tasks. I could not complete the tasks, so I consulted my peers. Then, I applied the learning stages in my writing so I could complete the writing."

# **Online Instruction**

<u>Students A:</u> "แรกๆก็กลัวก่ะว่ากลัวว่าเราทำไม่ดีแล้วไปโพสใน Facebook จะ อายเพื่อนพอได้ลงไปทำจริงๆ เพื่อนก็คอยเราอยู่ รอแลกเปลี่ยนความกิดเห็นเพื่อ พัฒนาตัวเองก่ะ"

"At the beginning, I was unconfident in posting my paragraph on Facebook, because I was not sure if I had done a good job. But when I posted the work, I realized that my peers were waiting to see the work to share their valuable comments for my writing improvement."

According to the qualitative and quantitative results of the questionnaire and the focus group interview, the second hypothesis study–which stated that the results of the questionnaire survey would indicate the positive attitudes of the students toward the genre-based writing instruction module in a blended learning environment–was accepted. The quantitative results of the questionnaire proved that the students had a positive attitude toward the GWIMBLE. Also, the verbal protocol reports of the questionnaire and the focus group interview confirmed the students' positive attitude toward the GWIMBLE. However, negative feedbacks were indicated in the focus group interview. Generally, the comments were on the students' poor motivation to complete the GWIMBLE's tasks.

Therefore, it can be concluded that the students' had a positive attitude toward the genre-based writing instructional module in a blended learning environment (GWIMBLE).

# 4.6 Additional findings

The following presents (1) the application of technology in the GWIMBLE, (2) the genre-based approach, (3) the analysis of the online peer assessment.

# 4.6.2 Application of technology in the GWIMBLE

The additional findings were collected by using the coding scheme (see Appendix I). In the stimulated recall, the participants showed that they reported their use of technology according to the elements of technology-based learning: the use of websites and applications (BOW) and use of social media (BOS). This part was interpreted by two raters: the researcher and a non-native university lecturer who was experienced in teaching English.

# 4.6.2.1 Details of the application of technology, obtained from the stimulated recall

Verbal protocol report 16 is an example of the application of technology in the GWIMBLE while the students were practicing writing in four genres.

The students mentioned that they searched for information which was useful for composing the paragraph, on the internet. They also mentioned the selection of the presentation creator program and why they chose it to complete their final draft.

Verbal protocol 16

Use website and application (BOW)

The information searching

<u>Student A</u>: "ก็คิดว่าจะเขียนอย่างไรดี เลยคิดว่าจะหาข้อมูลจากอินเตอร์เน็ตแล้วก็นำมา วิเคราะห์ร่วมกับที่อาจารย์สอนค่ะ "

"I made a plan of how I was going to write, so I planned to surf the internet for more information and analyze it with what the teacher taught."

<u>Student B:</u> "แต่ถ้าเป็นข้อมูลของเนื้อเรื่องพยายามไปดูใน internetครับ แล้วนำข้อมูลที่

หามาจาก internet มาประยุกต์ใช้ครับ"

"I tried to search for information related to the content on the internet, and applied the information I found to my paragraph." Students E: "หาจาก Google ค่ะเพราะข้อมูลมหาวิทยาลัยมันก็เป็นความจริงสามารถ

เอามาเขียนได้ค่ะ ''

"I searched Google for information on the university and applied the facts of the university to paragraph."

<u>The presentation creators programs</u> <u>Students B</u>: "ตอนนั้นก็ทำความรู้จักกับโปรแกรม EMAZE อยู่ครับ ตอนนั้นยังไม่รู้การ เลือกสไลด์อะไร แต่เราลองเพราะถ้าไม่ลองก็ไม่รู้เพราะว่าเห็นว่าง่ายและสามารถทำได้ รวดเร็ว เป็นสไลด์"

"At that time, I tried to get to know what EMAZE was like. I had no idea of which slideshow I should select, but I tried to do it. Without trying, I would not have known that I could create a slideshow in a fast and easy way."

<u>Student D:</u> "หนูเลือกทำ Emaze ค่ะเพราะเน้นไปทางนำเสนอแล้ว หนูเลือก mini site เพราะรูปแบบมันเป็นระเบียบและสวยงาม เราสามารถเลือกรูปได้เยอะ สามารถทำ ตามใจเราได้"

"I chose EMAZE by using the mini-site feature to create my final draft because of its and beautiful and organized pattern. We could choose a lot of pictures to create the work in whatever style we wanted it to be." <u>Student F:</u> "เพื่อนบอกว่า Storybird ทำง่ายและสวยด้วย หนูชอบนะคะแต่รูปมัน เจาะจงเกินไปค่ะ"

"My friends told me that Storybird was nice and easy to use. I like it but I think the images in Storybird are too specific."

Additionally, the students mentioned the application of Facebook as a platform for submitting their work.

#### Use of social networks (BOS)

<u>Student B</u>: "แล้วพอ post ลง Facebook แล้วหนูกิดว่าชอบในงานของตัวเองก่ะ" "After I posted my work on Facebook, I thought I liked my work."

From the above verbal protocol reports from the stimulated recall, it can be concluded that students used the technological tools in the GWIMBLE for three main reasons, which are (1) to find additional or supporting information for their paragraph, (2) to produce the final draft using a slideshow creation application online, and (3) to use one of them as a channel to publish their paragraph.

# 4.6.2.2 Details of the application of technology, obtained from the questionnaire

Verbal protocol 17 shows examples of the application of technology in the GWIMBLE, retrieved from item 5 on the questionnaire. The question asked the students to provide lists of the technological tools that benefit their learning. Students reported that technological tools such as Emaze and Storybird had improved their writing practice.

Verbal protocol report 17

Use of websites and applications (BOW)

<u>Student 5:</u> "Emaze เพราะเป็นโปรแกรมนำเสนอรูปแบบใหม่ที่สามารถใช้อย่างเป็น ประโยชน์"

"Emaze is the new applicable way of making presentations." <u>Student 6:</u> "การทำงานโดยใช้โปรแกรม Emaze และ Storybird ทำให้งานเขียนของ เรามีความน่าสนใจมากขึ้น"

<u>Student 7:</u> "Emaze และ Storybird เพราะสามารถนำไปประยุกต์ใช้กับงานอื่นได้"

"Emaze and Storybird can be applied to other work."

<u>Student 21:</u> "ทำงานโดยใช้โปรแกรมออนไลน์ที่เรียกว่า Emaze หรือ storybird เป็น .

อะไรที่แปลกใหม่และสร้างสรรค์ ''

"I like working through online applications such as Emaze or

### Storybird because they are new and creative."

The students also reported the advantages of the social network called "Facebook" in terms of its use as a platform of peer reviewing.

### Use of social media (BOS)

<u>Student 6:</u> "Facebook เพราะผู้อื่นสามารถอ่านเรื่องที่เราเขียน และสามารถติชมได้โดย การคอมเม้นเพื่อที่จะได้นำไปปรับปรุงในงานเขียนต่อไป"

"Facebook helped me to share the paragraph that I wrote and allowed me to make comments as well as receiving comments for editing and revising my paragraph."

<u>Student 28:</u> "Facebook เพราะว่าจะมีการส่งงานและต้อง comment งานของเพื่อน ทำให้เราได้อ่านงานเขียนของคนอื่น เห็นข้อผิดพลาดหรือข้อคีของเพื่อนเพื่อนำมาพัฒนางาน เขียนของเราครั้งต่อไป"

"I had to submit the assignment through Facebook and make comments on my peers' work. This made me read other people's work and study their mistakes or strong points to improve my further writing."

จุหาลงกรณ์มหาวิทยาลัย

According to the questionnaire's verbal protocol reports which focused on the application of technology in the GWIMBLE, it can be summarized that the students enjoyed using technological tools that are presentation creator online programs, such as Emaze and Storybird, to create their final work before publishing it in the Facebook group. Also, they stated that posting to Facebook was an appropriate way to publish the work since the students could read other people's paragraphs and make comments.

# **4.6.2.3 Details of the application of technology, obtained from the focus group interview**

Verbal protocol report 18 shows examples of the application of technology in the GWIMBLE, retrieved from item 2 on the list of focus group interview questions. The question asked the students to list the online materials that influence their writing.

Similar to the other instruments, the students mentioned that the presentation creator programs that they applied when writing their final drafts had benefited their learning in many ways.

# Verbal protocol report 18

# Use website and application (BOW)

<u>Student A:</u> "มีที่อาจารย์ให้เลือกได้ค่ะ ว่าเราจะใช้ Emaze หรือ Storybird ตอนแรกก็ เจอ Emaze มันคืออะไร แต่ก็โอเกกว่าการใช้ PowerPoint มันมีอะไรเยอะกว่า มันช่วย เพิ่มจินตนาการให้เรามากยิ่งขึ้นค่ะปัจจูบันนำไปใช้กับหลายวิชาด้วยค่ะ"

"The teacher allowed us to choose whether to use Emaze or Storybird. At the beginning, I had no idea about what Emaze was. I think that it was easier to apply than PowerPoint since it has more features to be used and it could promote our imagination. Now, I apply Emaze in other courses as well."

<u>Stduent B:</u> "ภายใน Emaze มันมี options ค่ะ ต้องคิดว่าใช้ options ไหนด้วยค่ะ ดีกว่านำเสนอผ่าน PowerPoint ที่ไม่ค่อยมีลูกเล่นอะไร ทำให้งานไม่ค่อยน่าสนใจ พอใช้ Emaze แล้วงานน่าสนใจมากด้วยค่ะ แล้วคนไทยก็ไม่ค่อยใช้แบบนี้ด้วย มันน่าสนใจอย่าง มากเลยค่ะ"

"There are various options in Emaze. I had to choose which option I should use. I think it is better than the PowerPoint presentation software, which has fewer features and makes the work uninteresting. When using Emaze, the work is a lot more interesting. Thai people do not use this application that much, so it is really interesting to use." Students reported that social media websites such as Facebook, YouTube and Pantip benefited their writing practice while taking the GWIMBLE.

#### Use of social media (BOS)

<u>Student A</u>: ''หนูกิดว่า Facebook ค่ะ เพราะมันเป็นแหล่งหลักที่เราก้นงาน เราได้เห็น งานของเพื่อนที่เป็นจุดรวมของกวามรู้และได้กิดกวามกิดของเพื่อนด้วยก่ะ ''

"I think Facebook was a source of information where I could read my friends' work and receive their comments."

<u>Student B:</u> "YouTube ค่ะ เพราะที่อาจารย์โพส์ตลงให้ดูค่ะ เราก็เอาไปดูต่อแล้วก็เอา ไปฝึกทำที่บ้านเรา พอเวลาเราเปิดกลิปของอาจารย์ค่ะ มันจะมีลิ้งค์ข้างๆที่เกี่ยวกัน เรา สามารถเปิดดูได้เรื่อยๆ แต่ละอันมันก็มีจุดที่ต่างกันค่ะสามารถนำมาปรับปรุงต่อๆไปค่ะ" "I think YouTube was the one that the teacher shared especially. When we watched the clips at home, we could continue learning by clicking on a related link that appeared on the side of the video. There were some differences in each clip which I could study and apply to my work."

<u>Student C:</u> "Pantip.com ครับ จะเป็นข้อมูลที่ไม่ใช่เชิงวิชาการค่ะ จะเป็นเหมือนความ กิดเห็นของบุกกลนั้นๆมากกว่าแต่เราจะได้รู้ว่าความกิดเห็นของบุกกลนั้นๆ สอดกล้องกับของ เราหรือไม่ หรือแตกต่างกันอย่างไร"

"Even though Pantip did not provide academic information, I could learn something from the shared opinions of many people on Pantip. I could compare the similarities and differences between the ideas that people share on this discussion forum."

In summary, the students' reports in the focus group interview showed that the students applied various social media websites and online applications in their learning of writing. Also, they stated that the presentation creator programs such as Emaze and Storybird provided them with choices to create the presentations of their paragraphs.

From the findings, it can be concluded that technological tools such as websites, YouTube, Pantip, Facebook, Emaze, and Storybird were applied in the GWIMBLE classroom as sources of information, software to create the slideshows of the final drafts, and as a publication channel.

#### 4.6.4 The genre-based approach

The additional findings regarding the genre-based approach were collected by using the coding scheme (see Appendix I). Regarding the data from the qualitative part of the questionnaire, and the focus group interview, the constituents of the information from students' excerpts were divided into three topics. The topics were designated based on the codes of the instructional model of genre analysis, which are the 'modeling the specific text' stage (GM), collaboration stage (GC), and self-writing stage (GS). The data are presented in Verbal protocol 19.

#### Verbal protocol 19

# Modeling the specific text (GM)

The students mentioned that the modeling stage helped them to write a paragraph more systematically due to the understanding of the use of vocabulary and grammar in each genre.

# Data from the questionnaire

<u>Student 11:</u> "Modeling stage สามารถช่วยคิฉัน ได้เพราะการศึกษารูปแบบ ไวยากรณ์ และกำศัพท์เป็นการเสริมสร้างความรู้พื้นฐานที่จะนำมาใช้เขียนย่อหน้าภาษาอังกฤษ"

"The 'modeling the specific text' stage helped me to study the grammar and vocabulary that is the basis of paragraph writing."

<u>Student 29:</u> "การสร้างงานเขียนจากการศึกษาไวยากรณ์ก่อนสามารถช่วยในการเขียนย่อ หน้าภาษาอังกฤษได้ดีขึ้นมากเพราะเมื่อเรารู้ว่าเขียนเรื่องอะไรก็สามารถใช้คำได้ถูกต้อง ทำให้ ผ้อ่านเข้าใจได้"

"Studying the grammatical patterns before writing a paragraph helped me to compose a better paragraph. That is because when I knew what I had to write, I was able to select the appropriate vocabulary for that paragraph, which helped the reader understand my paragraph better." <u>Student 34:</u> "ช่วยให้เขียนย่อหน้าได้เพราะเมื่อเรารู้หลักและรูปแบบแล้ว การเขียนก็จะง่าย และคียิ่งขึ้น"

However, one student mentioned in the questionnaire that the 'modeling the text' stage was not necessary for her writing.

<u>Students 33:</u> "Modeling the text ไม่จำเป็นเสมอไป ขึ้นอยู่กับการจัดการและวิธีการ

เขียนของตนเองมากกว่าว่าจะเขียนแบบ ใหน "

"The 'modeling the specific text' stage is not always necessary. Actually, it is dependent on the self-management and style of the writer.

# **Collaborative writing stage (GC)**

In terms of collaborative writing, the students mentioned that they liked the group writing activity and peer review activity because they helped them improve their writing ability.

# Data from the questionnaire

<u>Student 1:</u> "ชอบทำงานเป็นกลุ่มเพราะ ได้ร่วมระดมความคิดระหว่างสมาชิกในกลุ่ม ได้ แลกเปลี่ยนความคิดช่วยเหลือแก้ไขข้อบกพร่องของเพื่อนและทำให้มีความสุขกับการเขียนย่อ หน้ามากขึ้น"

"I liked the group work because it facilitated us to brainstorm our ideas as well as share and overcome our weaknesses. It helped me enjoying writing."

<u>Student 31:</u> "การให้วิเคราะห์งานเขียนของเพื่อน ทำให้เรามีแบบอย่างในการเขียนของเรา ฝึกหาข้อบกพร่องงานเขียนของเพื่อนเพื่อจะนำมาปรับใช้กับงานเขียนของตนเอง"

"The peer review activity helped me to create my writing styles, and also learn from my peers' mistakes to improve my own writing."

# Data from the focus group interview

<u>Student D:</u> "หนูชอบตอนที่ต้องไป Comment งานของเพื่อนค่ะเราจะได้รู้ข้อผิดพลาดของ เพื่อนว่ามีจุดไหนที่เราก็ต้องเอาไปปรับใช้"

"I liked the peer review activity in which I had a chance to comment on my peers' work. That is because I could learn from the mistakes and apply what I had learnt in my paragraph."

Student F: "ชอบ Review ครับเพราะว่าเราจะใค้รู้ว่างานตรงนี้เราผิดงานต่อไปจะได้พัฒนา

และเก็บจุคผิคมาแก้ไขครับ"

"I liked the peer review activity because I could learn from my mistakes and improve my writing by editing my work."

However, the activities in which the teacher randomly selected samples of the students' work to elicit the students' analysis of the paragraphs was not be able to cover every student's work, so one student mentioned their disappointment about this.

<u>Student 14:</u> "ตอนที่อาจารย์หยิบ essay เอามาขึ้นหน้าจอเพื่อทำ peer review เพราะเราจะ ได้รู้ว่าอะไรที่เราเขียนผิดหรือขาดอะไรแต่ของหนูไม่ค่อยได้ขึ้น บางครั้งหนูก็อยากรู้ว่าหนูทำ ถูกหรือเปล่า"

"I was a little bit disappointed because the teacher rarely selected my paragraph for the peer review activity in the classroom. I just wanted to know if I had completed my work correctly."

# Self-writing (GS)

The students mentioned that they could compose the paragraph individually based on the previously mentioned activities. Also, composing a paragraph as homework helped them to better apply the knowledge into their writing.

# The results from questionnaire

<u>Student 21:</u> "หลังจากที่เขียน spider map ก็ทำให้สามารถเขียน final draft ได้ง่าย ยิ่งขึ้นและสามารถเขียนย่อหน้าเองได้ดียิ่งขึ้น สามารถจัดแบ่งกระบวนการเขียน paragraph ได้ดีขึ้น"

"After creating a spider map outline, I could compose a paragraph by myself better. Also, I was able to compose a paragraph more systematically."

<u>Student 29:</u> "ชอบกิจกรรมที่อาจารย์ให้งานเขียนเป็นการบ้านในส่วนที่ต้องทำงานเอง เพราะมันเหมือนเป็นการทบทวนสิ่งที่เรียนไปและสามารถทำให้ใช้งานได้จริงตาม สถานการณ์"

"I liked doing homework which allowed me to write a paragraph individually. I had a chance to review what I had learnt and applied it in the situation given."

According to the verbal protocol reports on the genre-based approach, it shown that the students realized the advantages of the instructional model of genreanalysis in that it could help them to enhance their writing ability.

# หาลงกรณมหาวิทยาลัย

# 4.6.3 Online peer-assessment

The first additional finding is a result of the online peer-assessment analyzed by content analysis. In each lesson, the students were asked to assess their classmates' paragraph compositions which had been published in the Facebook group named EN 131 GWIMBLE, and report their comments in the Facebook comment box. As for the convenience analysis, data was analyzed based on the types of comments that the students made in their peer assessments, with specific regard to the top three most frequent comments on the students' compositions.

The data revealed that the types of comments were; (1) giving compliments and expressing preference, (2) agreeing, (3) evaluating the paragraph, and (4) sharing a similar experience.

#### 4.6.3.1 Giving compliments

The students assessed their peers' paragraph by giving compliments, and showing their preferences toward the content of their peers' work by making comments on how they liked the topic of their peer's composition. The following is the students' examples of compliments on their peers' writing in terms of the quality of the writers' paragraphs.

*Example 1*: "I am one that also believes in destiny. Well done paragraph friend."

<u>Example 2</u>: "I love your idea; I think everyone will want to go to this canteen because it's very lovely and many menus are interesting and everyone can choose whatever they like. Personally, I want to try strawberry too."

<u>Example 3</u>: "I do love your idea. Personally, I think it is good for a girl who loves to take pictures."

<u>Example 4</u>: "This is a fantastic university. I like your idea so much." <u>Example 5</u>: "Your pre-writing looks wonderful. You drew it perfectly and I really enjoy your story."

### 4.6.3.2 Agreement

The other type of online assessment on Facebook was done by the process of agreement. The students stated their opinion on whether they agreed or disagreed with their peers' writing. The following is the examples.

Example 1: "I believe in destiny like you."

<u>Example 2:</u> "My work for this genre is about the canteen too. I think we should combine our work together in order to better make a new canteen."

<u>Example 3:</u> "It's really spectacular guys, so thrilled."

*Example 4:* "I think we cannot change their skin color, but we should beware everything. A black cat is not always bad."

### 4.6.3.3 Evaluating the paragraph

The writing evaluation in terms of the peer's review also occurred. The students commented on their peers' compositions by making comments on the paragraph moves and the writing styles. The following is the examples.

<u>Example 1:</u> "I love how you have written the essay. It's fantastic." <u>Example 2:</u> "I chose this paragraph because I'm a chocolate lover. I think this menu is very interesting. If I had free time, I would like to cook it from your information. Your explanation is easy to understand."

<u>Example 3:</u> "There is a topic sentence. We have a clear picture of where the paragraph is going. This paragraph has good supporting details. They use transitional signals in this paragraph. The sentence "girl who social phobia" doesn't have a verb; it should be " girl who had a social phobia". The vocabulary in this paragraph is appropriate and easy to understand; we are not confused when we read this paragraph. Also, there is a concluding sentence. They use "In overall" to begin the conclusion and they say what they have learnt from the story. This paragraph includes a topic that is appropriate to the paragraph and encourages the reader to read the story."

จุหาลงกรณ์มหาวิทยาลัย

# 4.6.3.4 Sharing similar experiences

Support by sharing a personal experience regarding their peers' work was also a type that was found in the students' online peer assessment. The following is the examples.

> <u>Example 1:</u> "What should I do? I'm falling in love with my roommate. It is making me suffer."

> <u>Example 2:</u> "I like Japanese foods like sushi but I've never been to Orathai Sushi Wang Lang, and your paragraph recommends that I go there. I want to try it once!"

*Example 3:* "After reading the paragraph, I want to go there right now because I haven't been to a zoo for a long time."

The data showed that the students' comments on Facebook were made by peers. The assessment was made in terms of evaluating the paragraph organization. Also, the assessment was focused on the content of the writing. However, the assessment proved that while assessing their peers' compositions, the students applied both lower-order thinking, such as remembering through the 'sharing similar experience' comments and applying through the 'agreement' comments, and higher-order thinking, such as analyzing and evaluating through the 'evaluating the paragraph' comments.

# 4.7 Summary

On the whole, this chapter presents the findings corresponding to the four research questions regarding the genre-based writing instructional module in a blended learning environment (GWIMBLE). According to the first and second research questions, focusing on the quantitative data, it appeared that the students' writing ability and thinking skills had significantly increased. The qualitative data retrieved from the stimulated recall showed that the students had improved their thinking skills with regard to remembering, understanding, applying, analyzing, and evaluating. However, the skills of creating were the skills that needed improvement. Also, there was a positive relationship between writing ability and thinking skills, which answered research question 3. Additionally, the researcher collected both qualitative and quantitative data from the questionnaire and the focus group interview. Both qualitative and quantitative data showed that the students reported a positive attitude toward the GWIMBLE. Lastly, the additional findings proved that the students the online presentation programs to create the final drafts of their paragraphs and the students applied social media, namely Facebook, as a platform to share their work.

# **CHAPTER V**

# SUMMARY, DISCUSSION, AND RECOMMENDATIONS

This chapter consists of four parts that summarise the study, discuss of findings, present the implications of the findings, and offer recommendations for future research.

### 5.1 Summary of the study

The objectives of this study were 1) to develop a genre-based writing instructional module in a blended learning environment (GWIMBLE); 2) to investigate the students' writing ability after implementing the genre-based writing instructional module in a blended learning environment; 3) to investigate the students' thinking skills after implementing the genre-based writing instructional module in a blended learning the relationship between writing ability and thinking skills, and 5) to investigate the students' attitudes toward using the genre-based writing instructional module in a blended learning environment.

The study used a single-group design employing both qualitative and quantitative methods. The aim of the design was to evaluate the effectiveness of the second-language English writing course based on the genre-based writing instruction module in a blended-learning environment (GWIMBLE). The study was conducted to compare the students' writing ability and thinking skills after using the GWIMBLE, and the students' attitude toward the design was also investigated after.

The study sample comprised a group of 35 students majoring in English from the Faculty of Humanities, Srinakharinwirot University, in the first semester of the 2016 academic year. This sample group was purposively selected. The participants were all enrolled in the EN131 basic writing course.

The study was divided into two main phases. In phase one, the GWIMBLE was developed. This phase involved the following stages: 1) the theories and research relevant to teaching English writing, thinking skills, genre-based writing and blended learning were studied; 2) the genre-based writing instructional module in a blended learning environment, based on thinking skills and the English writing ability

instructional framework, was constructed; 3) the instruments for the implementation of the genre-based instructional module in a blended learning environment were all constructed and validated; and 4) the pilot study was carried out during the second semester of the 2015 academic year by the researcher. Finally, the instruments were revised based on the validation and pilot study results.

The GWIMBLE was implemented in phase two. The experiment was conducted in the first semester of the 2016 academic year in order to examine the effects of the GWIMBLE on the students' writing ability and thinking skills. The instruction was divided into two sessions: a face-to-face session and an online session. The study began with the employment of the pretest of English writing ability and thinking skills. Then, the students were taught by using the four units of the GWIMBLE, unit by unit. At the end of each unit (every three weeks), stimulated recall was employed to investigate the students' thinking skills. At the end of the course, the students were asked to complete the posttest of English writing ability and thinking skills. Additionally, in order to investigate the students' attitudes towards the course, the attitude questionnaire and the focus group interview were employed. The experiment lasted 15 weeks, with three hours per week.

The GWIMBLE instruction comprised three stages. The first stage involved face-to-face instruction whereby students were asked to model the text in order to explore the purpose and study the language features of the text in each specific genre. The second stage involved face-to-face instruction of collaborative writing, which allowed the students to co-construct the texts in pairs or small groups by imitating the original text presented in the previous stage. The aim of this stage was to help the students to gain better understanding of the language features of the text and the organization of the text in each specific genre. The last stage was the independent writing stage, which was carried out as online instruction. During this stage, the students were asked to construct a paragraph as well as publish their paragraph online. In addition, the students were required to give comments on their classmates' work online.

In terms of promoting the students' thinking skills, Bloom's revised taxonomy was applied in each aforementioned stage. The lower-order thinking skills of Bloom's taxonomy, namely remembering and understanding were applied during the face-toface session of the 'modeling the text' stage. Meanwhile, the lower-order thinking skills of remembering and understanding, together with the higher-order thinking skills of applying, analyzing, evaluating, and creating, were employed during the collaborative writing stage in the face-to-face session. For the online independent-writing instruction, both the lower-order thinking skills and higher-order thinking skills of the revised Bloom's taxonomy were employed.

The data obtained from the pretest and posttest of English writing ability and thinking skills and the stimulated recall were used to explore the students writing ability and thinking skills. The data from the questionnaire and the focus group interview were used to investigate the students' attitude toward the GWIMBLE. For research question 1, the quantitative data from the test was analyzed using a *t*-test in order to evaluate the students' writing ability. For research question 2, the quantitative data from the test (analyzed using a *t*-test) and the qualitative data from the stimulated recall (obtained using the verbal protocol) were analyzed to assess the students' thinking skills. For research question 3, the correlation coefficient was applied to find the correlation between the writing ability and thinking skills. For research question 4, quantitative data from the focus group interview were employed to investigate the students' attitude toward the GWIMBLE. The findings of the study are reported in the following section.

ุหาลงกรณมหาวิทยาลัย

# 5.2 Summary of the findings

The findings of the study have been divided into four areas and summarized: 1) English writing ability, 2) thinking skills, 3) the relationship between writing ability and thinking skills, and 4) the students' attitude toward the GWIMBLE.

# 5.2.1 English writing ability

To answer research question 1, a paired-sample t-test was conducted to compare a pretest and posttest of the students' writing ability. A significant difference was found between the overall scores of the pretest (mean=21.15, S.D.=2.39) and posttest (mean=46.52, S.D.=2.39); t(34)=45.57, p=0.000. The results revealed that the

pretest and posttest mean scores of the students' writing ability differed at a significance level of 0.05 (p<0.05).

In addition, the pretest and posttest scores also differed significantly for procedural and descriptive writing, narrative writing, and persuasive writing. First, the mean score of the procedural and descriptive writing posttest was higher than the pretest score. The mean score of the pretest was 6.84, while the posttest was 15.74. Second, the mean score of the narrative writing posttest was higher than the pretest score. The mean score of the pretest was 7.12, while the posttest was 15.25. Last, the mean score of the pretest was 7.12, while the posttest was 15.25. Last, the mean score of the pretest was 7.18, while the posttest was 15.53. The results reveal a significant difference between the pretest and posttest mean scores of the students' persuasive and descriptive writing, narrative writing, and persuasive writing, at a significance level of 0.05 (p<0.05).

In summary, the genre-based writing instructional module in a blendedlearning environment (GWIMBLE) was effective in terms of improving the students' writing ability, as supported by the statistical difference between the pretest and posttest scores.

### 5.2.2 Thinking skills

In response to research question 2, a paired-sample t-test was conducted to compare a pretest and posttest of the thinking skills in the writing ability test. There was a significant difference between the scores of the pretest (Mean=28.75, S.D.=2.25) and posttest (Mean=48.87, S.D.=0.8); (34)=56.28, p=0.000. The results revealed a significant difference between the pretest and posttest mean scores of the students' thinking skills in the writing ability test, at a significance level of 0.05 (p<0.05).

Additionally, there were significant differences between the thinking skills scores of the pretests and posttests on procedural and descriptive writing, narrative writing, and persuasive writing. The mean scores of the posttests on thinking skills in procedural and descriptive writing, narrative writing, and persuasive writing were higher than the pretest scores. In procedural and descriptive writing, the mean score of the pretest was 10.41, while the posttest was 16.57. In narrative writing, the mean score of the pretest was 7.35, while the posttest was 16.18. In persuasive writing, the mean score of the pretest was 10.98, while the posttest was 16.07. The results reveal significant differences between the pretest and posttest mean scores of the students' thinking skills in persuasive and descriptive writing, narrative writing, and persuasive writing, at a significance level of 0.05 (p<0.05).

Focusing solely on the thinking skills based on the thinking elements in Bloom's taxonomy, the researcher found significant differences in all elements of thinking skills, at a significance level of 0.05 (p<0.05). The mean scores of the posttest, with regard to all components of thinking skills, were higher than those of the pretest. In the skills of understanding and remembering, the mean score of the pretest was 18.91, while the posttest was 35.66. In the skill of applying, the mean score of the pretest was 17.74, while the posttest was 28.49. In addition, the mean score of the pretest in the skill of analyzing was 15.37, while the posttest was 27.00. Regarding the evaluation skill, the mean score of the pretest was 27.05. Finally, for the skill of creating, the mean score of the pretest was 16.94, while the posttest was 28.40. The results reveal that the most enhanced thinking skill was remembering and understanding. The second most enhanced thinking skill was analyzing. However, the least enhanced thinking skill was evaluation.

Regarding the qualitative data collected from the stimulated recall, the overall verbal protocol reports showed that the highest number of overall verbal protocol reports can be found in the last two units of the course, which are narrative writing (highest) and persuasive writing (second highest). Meanwhile, procedural writing, which is the first unit, has the lowest number of verbal protocol reports. The addressing of the components of thinking skills namely remembering, understanding, applying, analyzing, evaluating and creating increased. To be specific, the lower-order thinking skill that was addressed the most was found to be the skill of remembering. The higher-order thinking skill that was addressed the least was that of creating.

#### 5.2.3 The relationship between writing ability and thinking skills

To address research question 3, the relationship between writing ability and thinking skills was analyzed by a Pearson product-moment correlation. The overall writing ability and thinking skills of the students who took the GWIMBLE were significantly correlated (r=0.741, p<0.01). There was a positive correlation between writing ability and thinking skills [n=35, p=0.000]. This can indicate that there was a positive correlation between the overall writing ability and thinking skills.

The writing ability and thinking skills of the students who took the GWIMBLE were significantly correlated in descriptive and procedural writing, narrative writing, and procedural writing: (r=0.619, p<0.01), (r=0.563, p<0.01) and (r=0.626, p<0.01), respectively. There was a positive correlation between writing ability and thinking skills in descriptive and procedural writing, narrative writing, and procedural writing: [n=35, p=0.000], [n=35, p=0.000] and [n=35, p=0.000], respectively.

In conclusion, the genre-based writing instructional module in a blendedlearning environment was effective in terms of creating a strong relationship between the writing ability and thinking skills of the students.

#### 5.2.4 The students' attitudes toward the GWIMBLE

In response to research question 4, the students' attitudes toward the GWIMBLE were analyzed by using both quantitative and qualitative data from the questionnaire and focus group interview. The overall mean score of the questionnaire was 4.44 (S.D.=0.59). This score indicates that an average student has a positive attitude toward the course. In addition, the data from the qualitative part of the questionnaire showed that the students have a positive attitude toward the GWIMBLE in terms of the writing stages, the technological tools, and the activities. Also, the students mentioned that the GWIMBLE was advantageous for them in terms of enhancing their writing ability since they claimed that their writing ability improved.

Meanwhile, qualitative data was obtained from the attitude questionnaire and focus group interview. Both instruments reveal that the students showed a positive attitude toward the GWIMBLE in terms of cognitive capability. In the students' verbal protocol report, the students mentioned that they can write a paragraph more systematically. Likewise, they also reported that they have a good attitude toward the treatment in terms of its value. The students believed that the GWIMBLE online materials influenced their improvement in writing.

In summary, the genre-based instructional module in a blended-learning environment (GWIMBLE) is effective in terms of developing the students' writing ability and thinking skills.

#### **5.3 Discussion**

This study set out to assess the impact of the genre-based instructional module in a blended-learning environment (GWIMBLE) on the students writing ability and thinking skills. The discussion is based on the following three aspects of the findings: 1) the improvement of the students' writing ability after implementing the GWIMBLE; 2) the development of thinking ability after implementing the GWIMBLE; and 3) the students' attitudes toward the GWIMBLE.

# 5.3.1 Improvement of the students' writing ability after implementing the GWIMBLE

The study demonstrated that the students' writing ability had been significantly enhanced by receiving the genre-based instructional module in a blended-learning environment (GWIMBLE). The students gained higher scores on the posttest in all genres, namely procedural writing, descriptive writing, narrative writing, and persuasive writing. The results in this study were consistent with the finding revealed in related research studies that the genre-based approach is an effective tool that has a positive impact on the students' English writing and makes them better writers (Changpueng, 2009; Kongpetch, 2003; Krisnachinda, 2006; Payaprom, 2012). This leads on to the next two key components of the discussion: 1.) The genre-based approach in the GWIMBLE and 2) the blended- learning environment in the GWIMBLE.

#### **5.3.1.1** The genre-based approach in the GWIMBLE

In this study, the GWIMBLE employed the principles of genre analysis study as an instructional model, which was developed based on the theory of the teaching and learning cycle as stated by Hyland (2013); Martin and Rose (2005) and Widodo (2006). The instructional model of genre analysis in the GWIMBLE was implemented in the framework of the GWIMBLE as a way of writing that places an emphasis on the use of appropriate language in different types of text and recurring situations. The cycles consist of three stages: 1) modeling the specific text, 2) collaborative writing, and 3) self-writing. Each stage of the instructional model played an important role in enhancing students' writing ability, in that it emphasized helping the students in analyze paragraph organization and the language features in the paragraph of each genre.

The significant effects of the GWIMBLE on the students' writing ability can be explained as follows:

First, the 'modeling the specific text' stage, in the instructional model of genre analysis in the GWIMBLE enhanced the students' writing ability in terms of accuracy in paragraph organization and language features. As mentioned by the students, the modeling stage helped them in realize the paragraph and language features, so that they could start and finish their paragraphs easily and systematically. According to Hyland (2013), the modeling stage helped students to notice the purposes of the text, grammar structure, and language features.

More specifically, "move analysis," which occurs in the modeling stage of the GWIMBLE, focuses on the function and purpose of a segment of text at a general level (Yang & Allison, 2003). According to Thornbury (2006), genre analysis shows the text-types' structure that is shaped by the purposes they serve in specific social and cultural contexts. Genre analysis acts as an effective tool to get students to see a clearer picture of the paragraph in terms of the organization of the paragraph, as well as helps the students realize the purposes of writing a paragraph in each genre. By knowing what and how to write, the students were likely to be able to produce a paragraph in an effective way. Based on what the students addressed in the openended part of the questionnaire, they realized that knowing the purpose and pattern of a paragraph helped them to realize the correct way of writing a paragraph. To put in

another way, the knowledge of accurate patterns could facilitate them to compose a better paragraph. The aforementioned activity corresponded with the genre and language analysis activities introduced by Miller (2011) which consist of stages such as examining an authentic text, highlighting the grammar, discussing the use, and comparing texts from the same genre. Hence, the text analysis activities in the modeling stage were proven effective in enhancing the students' writing ability. The students could explain the features of the paragraph that they needed to write in the stimulated recall, as shown in the following excerpt: "*I wrote the topic sentence of the narrative paragraph by mentioning who, where, and what happened. I also used the past and perfect tenses in my paragraph.*"

The second factor could be that the collaborative writing stage in the GWIMBLE classroom influenced the enhancement of the students' writing ability. In this study, the collaborative writing stage promoted the students' application of the previous stage's knowledge in the form of group work. In the focus group interview, the students addressed the fact that the peer review could help them to develop each other's writing ability, and they could compose a better paragraph individually afterward. According to Hyland (2013), Martin and Rose (2005), and Widodo (2006), the collaborative writing stage is the stage in which students were asked to coconstruct the text by imitating the model text and to prepare themselves for writing individually. Additionally, the finding on the usefulness of the collaborative writing stage was consistent with the study by Hirvela (1999) that collaborative writing provides students with opportunities to become members of a community where they can use each other for guidance and support. Thus, it can be said that collaborative writing influences improvement in the quality of the students' writing. The data from the focus group interview provided supportive data that confirmed the students' positive attitude toward the GWIMBLE. The subjects said that they liked both collaborative activities, namely the group work and the peer-review activity, since the comments from their team facilitated and supported each other's writing.

In this study, the students were asked to participate in collaborative writing in which they could apply what they had already learned in the previous lesson (the modeling stage) together with their peers in the form of pair work and group work in both the face-to-face classroom and the online classroom. The idea of the collaborative writing stage correlated with the work of Vygotsky (1978) who believes that social interaction plays a significant role in the students' cognitive development. Also, this concurred with the study by Hyland (2015) that genre is the line between individual and community. When the students construct paragraph, they also construct themselves as knowledgeable disciplinary members who can share useful concepts and ideas with each other in the community. The aforementioned classroom activity helped students to produce a more accurate paragraph due to the support of their peers in terms of the writing idea, the organization of the paragraph, the choice of vocabulary and also the use of appropriate grammar in their paragraph.

Moreover, the peer review activity served as a tool that allowed the students to evaluate their peers' paragraphs. In this study, the peer review was taught and conducted in both the face-to-face and online classes, and the students realized the effectiveness of doing it. This is evident from what the students mentioned in the focus group interview that the students preferred the peer review activity since it helped them to be able to learn from their mistakes, and that they could improve their paragraph from their peers' comments and their own mistakes. They also mentioned that they could acquire new knowledge through this activity. This was confirmed by the data in the verbal protocol reports and the interview, with the present study proving that the peer review activity could foster the students' writing proficiency as either a paper-based peer review or an online peer assessment. The findings concurred with other studies which showed that peer evaluation served as an effective approach to improve the students' writing ability, to increase motivation to write, and to enable them to learn how to treat writing as a collaborative social activity (Farrah, 2012).

The individual writing stage is the last aspect regarding the effectiveness of this study. The self-writing stage is the final stage in the teaching and learning cycle of the GWIMBLE, and it facilitates the students in composing and monitoring the text independently. According to Vygotsky (1978), "Every function in the child's cultural development appears twice: first, on the social level, and later, on the individual level; first, between people and then inside the child." Based on the aforementioned theory, self-writing was conducted as the last stage of the cycle. The aim of this final stage was to allow the students to apply and integrate all the knowledge that they had retrieved from the previous steps, in order to compose their own paragraph and share

it online. Additionally, the students also mentioned in the focus group interview that they had to write a paragraph every week in the GWIMBLE classroom, so they had to practice writing every week. They were of the belief that the more they practiced, the better they could write the paragraph by themselves. Moreover, the final draft stage, which required the students to compose the text individually, could build the students' confidence in writing. The students mentioned in the qualitative part of the questionnaire that they could write easily and systematically when they wrote individually.

Thus, the findings from the present study concur with the results from previous research. In conclusion, the GWIMBLE which implemented the teaching and learning cycle as an instructional model was somewhat effective in improving the students' writing ability.

#### 5.3.1.2 The blended-learning environment in the GWIMBLE

Another factor explaining the significant improvement in writing ability could also be the blended-learning classroom environment being integrated into the GWIMBLE. The three factors related to how the blended-learning environment impacted the students' writing ability were the technological tools, flexible learning in terms of time, and the work sharing platform.

According to Osguthorpe and Graham (2003), blended learning provides pedagogical richness, access to knowledge, social interaction, personal agency, cost effectiveness, and ease of revision. In this study, the application of technological tools was used to facilitate the students to explore authentic texts; the WWW, YouTube, and Pantip provided the students with a lot of authentic paragraphs that related to their writing lesson. Also, they were able to foster the students' motivation and collaboration. This enabled the students to write and create a new platform of their paragraph using CALL materials such as Emaze and Storybird, where the students could copy the URL of their work to share in their Facebook group. It could be asserted that the positive influence of the technological tools throughout the writing course facilitates the students to write conveniently and led to successful outcomes as concerns their writing. The data from the students' stimulated recall of the persuasive paragraph showed that they used the WWW to become exposed to authentic texts online. Also, when they were asked to compose the university urban legend, the students searched for a sample of an online urban legend in order to study the text. Then, the students applied what they had learned to narrate the story about the urban legend of the university. After that, the students had to share their writing in their Facebook group so that they could receive feedback from their peers. The students' performance was consistent with the study by Hussin et al. (2015) in that the students could gather information from the Internet and share knowledge and experience through online discussion. As mentioned by experts, technology supports the teaching and learning of writing because it influences the way people write, the forms of final products, and the way the writer engages with the reader (Hyland, 2003; Peterson-Karlan, 2011). Thus, the implementation of technological tools in the GWIMBLE achieved its objective in promoting the students' writing ability.

Additionally, a change from the traditional writing assignment – paper and pencil based writing to digital-based writing using keyboard and screen - was implemented in the present study. This is shown in one of the writing task steps that the students had to complete, which was to transform the first draft written on paper into a digital file as their final draft. Presentation creator programs such as Emaze and Storybird were used by the students frequently throughout the course in order to complete their writing tasks in each unit. These presentation programs provided the students with many writing benefits. First, students were able to access the programs via computers and mobile devices, so the students could complete their work at their own pace. Second, the students were able to edit and revise their writing. Also, they could save the project in the middle of the work, and they could continue their work on the next visit. Lastly, once the students had completed their work, the programs provided the students with a URL that the students could copy and publish on the learning platform. It appeared that the students enjoyed working with the presentation programs. The students mentioned in both the questionnaire and interview that they liked working with the online presentation program since they found out that their paragraph turned out to be more interesting and it could motivate them to apply the programs to complete their further writing. The students also stated in the questionnaire and the stimulated recall that learning became more interesting with the

use of presentation programs that contained a lot of digital features, such as Emaze or Storybird to compose the final draft of their writing.

Moreover, flexibility in terms of learning time was also a factor in the improvement of the students' writing. According to Obiedat et al. (2014), flexibility and time management of blended learning has been observed as one of the main advantages of blended learning. In this study, blended learning was able to create a flexible time and place of learning. The students mentioned in the verbal protocol report and interview that they felt more relaxed in terms of writing time, and as such, they could compose a better paragraph. This means that in the blended-learning environment, the GWIMBLE students' had more time to plan what they would write, and they could also compose their paragraph anytime and anywhere, within a reasonable time frame. By writing outside of the classroom, the students affirmed that they had more time to think about what they had written. They mentioned that they had more time to use their imagination and search for more ideas. Additionally, the students also had flexible time to revise and edit their work. More specifically, the students had more time to study their paragraph and peers' comments as well as study their peers' work for revising and editing their paragraph. Blended learning also provided the tools that they used flexibly to create the final draft of their paragraph and to publish their work. In the GWIMBLE, the students could produce their final draft using a presentation application and an online platform-Facebook-so they could easily do so on their mobile devices; this meant they could link the data to their computer, meaning that they could compose a paragraph at their own pace. One of the GWIMBLE students shared her experience during the interview of how time flexibility meant that she could create the draft of her paragraph on her mobile phone on the way home, and when she arrived home she could continue working on her computer. This correlated with the study of Vaughan (2007) who explored the benefits and challenges of blended learning and found that blended learning provides the students with greater time flexibility and enhances the students' learning outcomes while they encounter time management issues as well as, take responsibility for their own learning and use technology for learning.

Additionally, the use of an online work-sharing platform is also considered a reason why the students' writing performance improved. It appears that Facebook

became the most suitable alternative channel of teaching and learning English writing in the GWIMBLE. Due to the pilot results, the researcher decided to employ the CALL material called Edmodo as an instructional platform. However, participation in the use of Edmodo was low during the pilot session, and the students suggested using a Facebook group instead of the aforementioned tool due to the familiarity with the platform. To be specific, both applications provided a space where the students can type and share a link to their work. Moreover, the instructor and peers were also able to see the published paragraph for further activities, such as giving feedback, which the students could employ to develop their own writing. Therefore, Facebook replaced the Edmodo platform in the main study since the features of Facebook were similar. In this study, Facebook was used as a platform for the instructor and the GWIMBLE students to communicate, collaborate and share work successfully. This can be supported by the development of the students' writing ability, the students' positive attitude towards the course and their effort in high-frequency class participation, both face-to-face and online, and homework submission. According to Shih (2011), "integrating Facebook in blended-learning in higher education seems to be a feasible means for a teacher to enhance learning." The findings concurred with the study of Buga et al. (2014) which found that Facebook was of great benefit in the field of teaching and learning writing. Facebook is a means to engage the students in foreign language writing and change the students' perception of homework. The results also revealed that the changes in the ways of teaching were done and the changes in the way the assignments were submitted-from paper and pencil to a keyboard and screen with Facebook-could create a stress-free and resourceful environment for learning writing. The data from the qualitative part of the questionnaire showed that the students did not get bored of writing anymore, and they claimed that the application of technological tools made learning English writing more interesting.

In addition, the students improved their writing ability through their peers' immediate feedback and what they saw from their peers' writing that was published in the Facebook group called EN131 GWIMBLE. This corresponded to the advantage of Facebook in education outlined by Terantino and Graf (2011) that Facebook provides a digital environment where students in a group can connect with others to actively participate in creating and exchanging information. Regarding the effectiveness of the

online peer review, the study showed that the students were able to make use of their peers' reviews in order to edit and revise their paragraph. The students mentioned that submitting the assignment through Facebook helped them to see other peers' work, and that they could give their peers' some feedback as well as receive feedback for their own improvement. Additionally, the data concurred with the study by Hussin et al. (2015) that blended learning might benefit the students in the way that they can get writing support during the revision and editing stage in the form of feedback or comments from classmates and the teacher. The findings concurred with Rodliyah (2016) that the interaction created in the Facebook group is the interaction not only between teacher-students but also among students. All members can contribute and comment on each other. Teachers and peers have equal opportunity to give feedback and share ideas with other members of the group. This was also consistent with the theory of constructivism, which believes that social instruction is a fundamental of human cognitive development (Kurtz, 2014). Furthermore, writing practice was available all the time on Facebook. The students could sign into their Facebook account and visit the EN131 GWIMBLE group at their leisure, meaning that they could learn from their peers' and teachers' feedback, learn how other people write a paragraph, or comment on other students' work at any time they preferred. As users of Facebook, the teacher and the students were also able to share URLs and multimedia such as pictures and videos. This type of sharing activity could facilitate further written discussion, either as paragraph completion or short comments in Facebook's comment boxes.

## **5.1.3.3 Drawbacks of the GWIMBLE in the students writing ability**

As mentioned earlier, GWIMBLE proved effective in improving the students' writing ability. However, there were limitations in applying the GWIMBLE to the classroom. The negative effects that were observed are as follows: (1) the language proficiency of the students and (2) the GWIMBLE tasks.

The first drawback related with the level of English proficiency of the students. It can be said that part of the effectiveness may have resulted from the fact that the students had already acquired the skills of English writing before taking the

GWIMBLE class. This could be proven by the students' ONET (Ordinary National Educational Test) scores that to be an English major student, they should meet the standard of 50 scores of ONET or higher which is the average national standard (National Institute of Educational Testing Service, 2015). It showed that the students should have some knowledge and ability in using the English language. Next, the preliminary study with the English major students during the pilot section showed that these students were able to compose the paragraph by writing a sentence and trying to connect their sentences to complete the task. However, what they lack of was paragraph organization and details in writing such as the sensory or emotional details, and the transition signals. Last, the data from the pretest completed by the subjects of the study provided similar results to those discussed in the pilot study students. The students mentioned in the stimulated recall that they thought that composing the paragraph was just to write whatever the tasks asked them to write. However, the GWIMBLE made them realized that the ability to write required a lot more knowledge than grammar and vocabulary knowledge. They needed to understand the organization of the paragraph as well. It showed that the students who take the GWIMBLE class should have at least the skill of composing the words into sentences relevant to the tasks given. Thus, the students in the elementary level of learning or lower might not succeed in improving their writing within the GWIMBLE. The reason behind this is the nature of the classroom includes many activities that require an ability in using the English language to a certain extent such as searching for related information in English online, analyzing the sample paragraph and peers' paragraph, peers' feedback online, and peers' reviews of the classmate's work. Regarding the nature of the course, the students with low proficiency in English language might have the difficulty in achieving the goals of the aforementioned tasks. This is to say that, in order to effectively apply the GWIMBLE in the classroom, the students' level should be in the B1 level based on the Common European Framework of Reference for Languages (CEFR). So, students who take GWIMBLE should be able to "write straightforward connected texts on a range of familiar subjects within his field of interest, by linking a series of shorter discrete elements into a linear sequence" (Council of Europe, 2011).

The second drawback relates to the tasks that the students had to complete during the instruction. In the GWIMBLE classroom, the students were asked to write four essays in each genre. Meaning that they had to complete 12 essays in one semester; in other words, they were asked to write a paragraph every week. Also, to complete each task the students had to get through the process writing that required them to outline their paragraph, write a first draft, peer's review, and create their final draft using the presentation creator programs online. Hence, the numbers of tasks caused problems at the beginning of the instruction in terms of the motivation in learning since they could not see the significance of doing the tasks, and also the tasks demotivated the students from writing. According to Xie, DeBaker, and Ferguson (2006), the students feel that the learning is invalidated when the task is mandatory and when they cannot see the value of completing the task. The students mentioned that at the beginning they thought that they had to do a lot of work in one week, but once they got used to it and learnt how to improve, they did not think that it was a problem anymore. Additionally, the writing task instruction of GWIMBLE was observed as the problems during the first unit of the GWIMBLE. However, when the students got through and understood the whole process of the GWIMBLE in each unit, they found that the tasks were challenging for them to write. One student mentioned during the interview that she wanted to drop out from the class in the fourth weeks of training after she saw the direction of the third tasks of the procedural writing. Also, the students made the comment during the stimulated recall that some tasks were too complicated, but that they could complete the tasks by following the stages in the instructional model of genre analysis, and enjoy writing a paragraph. According to Keller (2008), when the students realized the value of the tasks, they will enjoy the task and expend more effort in completing the task. Therefore, the clear instruction and the support from the teacher are crucial for the students in learning with GWIMBLE.

With respect to the results, it can be concluded that the improvement in the students' writing ability has resulted from the GWIMBLE's activities, the instructional model of genre analysis, and the blended-learning platform supported by the application of technological tools to search for sample texts, to compare texts, to compose the paragraph, and to publish the paragraph. However, there are some

drawbacks regarding to the level of student's language proficiency, and the tasks that the students could finally overcome the training. Thus, the findings from this study conform to the results of the previous study which found that a genre-based approach and a blended-learning environment have positive effects on promoting the students' writing ability.

## **5.3.2** The development of thinking skills after implementing the GWIMBLE

The study investigated the students' thinking skills through the use of the genre-based instructional module in a blended-learning environment (GWIMBLE), and the results showed that their thinking skills had been significantly enhanced. The students gained higher posttest scores in all of the Bloom's revised taxonomy thinking elements highlighted by Anderson et al. (2001), namely remembering, understanding, applying, analyzing, evaluating, and creating. This can be seen from the mean score of the posttest, which was 21.15, compared to that of the pretest, which was 46.52. Also, the analysis of the stimulated recall showed the development of the students' thinking skills. The students reported higher numbers of thinking elements in the last two stimulated recall interviews. The results in this study correlate with the related research studies which state that the genre-based approach is an essential tool to promote the students' thinking skills (Hyland, 2013; Lassiter, 2014; Schleppegrell, 2004; Wongchareunsuk, 2001). They could be explained by the fact that the GWIMBLE provided a positive environment which could stimulate thinking skills. They also concur with a study which states that a blended-learning environment is also one that has a positive impact on students' thinking skills (Wegerif & Dawes, 2004). In the next section, the following two points concerning the development of thinking skills are discussed: (1) the development of the students' lower-order thinking skills (LOTS), and (2) the development of the students' higher-order thinking skills (HOTS).

# **5.3.2.1** The development of the students' lower-order thinking skills (LOTS)

There is consistency between the posttest scores and the stimulated recall. Both instruments showed that the lower-order thinking skills (LOTS) – namely remembering and understanding, and applying – are the most developed skills. According to the findings, there were three factors that affected the improvement in the skills of remembering and understanding (1) the instructional model of genre analysis, (2) the students' prior knowledge, and (3) the application of technological tools in the online classroom.

The first factor is that the stages in the instructional model of genre analysis could play an important role in developing the students' lower-order thinking skills. First, the 'modeling the text' stage could help develop the students' remembering and understanding since that stage is related to the text analysis activities. This means that the 'modeling the specific text' stage was able to provide the students with various examples from both the teacher and their own online searches, uses of language features, and a choice of vocabulary. It helped them to understand the concept of what to write and how to write in each genre effectively. Thus, they could apply the knowledge that they gained when composing a paragraph. One of the interview excerpts showed that a student studied the examples and then applied what she had learnt to her own writing: "I observed from the examples given by the teacher. I also studied my peers' outstanding works, and applied it to my paragraph." The findings were consistent with the study by Huitt (1992) that the more connections the students have with the concept, the more information they are likely to remember. Therefore, when the students were asked to compose their own paragraphs, they were able to recall their knowledge to complete their writing. According to the results of the stimulated recall interview, they successfully recalled the rules of paragraph organization and the language features that are appropriate for each genre, from the examples discussed in the classroom during the 'modeling the text' stage, and applied this knowledge in their collaborative and individual writing, for example, "I studied the way to write the paragraph from the teacher's example and from my previous writing paragraph."

Additionally, the links between the stages of the instructional model of genre analysis could help improve the students' applying skill. The objective of the instructional model was to train the students to apply the knowledge from what they had done in the previous stage to the next stages. One of the students' excerpts showed that the student applied all the knowledge she had gained in the previous lesson into the later lesson: "I applied the rules and knowledge of writing that I have studied into my work." In brief, what the students learnt from the "modeling the specific text stage" was applied to the "collaborative writing stage". Then, the knowledge from the first two stages was recalled again in the "self-writing stage". In the stimulated recall, the students addressed the fact that they applied the rules of transitions and imperative sentences, which they had learnt during the 'modeling the specific text' stage, in the collaborative writing and self-writing stages of procedural writing. Therefore, they could use transitions and the imperative appropriately when they completed their final tasks of the procedural writing stage, for example, "I used the imperative sentence since it is the most suitable form to write a procedural paragraph". Similarly, the students also showed that they could employ the rules of spatial order in descriptive writing, for example: "I used the spatial order, bottom to top, in my work. I decided to describe the first floor of the building first and moved to the second floor." Additionally, they could use past tenses in their narrative writing, for example: "I used past tense since it talked about the story that occurred in the past." Finally, they could use opinion transitions in their persuasive paragraphs, for example, "I used to 'begin with' to introduce the body and 'for example' to give an example to make it easier to understand." According to Kellogg (2008), the writer has difficulty in composing a fluent and quality piece of written work without applying the accessible knowledge, and that the writer needs to be trained in the skill of applying the knowledge so that they can retrieve and use what they already know while writing.

The second factor related to the development of lower-order thinking skills is the students' ability to recall their prior knowledge to compose the paragraph. The students showed that they were able to evoke what they already knew, both from the previous class and from their previous experience, and then apply it to the writing tasks in terms of content.

According to Marzano (2004, p. 1), "what students already know about the content is one of the strongest indicators of how well they will learn new information relative to the content". In this study, the students were asked to write 12 paragraphs within four genres, so the students showed that they recalled and selected a suitable scheme of knowledge in their writing assignments. The first example of this was when the students used their knowledge of a cooking recipe in the procedural writing tasks by describing how to cook a dish that they had to eat for one week within a 50 baht budget. During the procedural writing stage, the context of the cooking was only implicitly discussed in the classroom, but the students could explain from their prior knowledge how they would write a paragraph on how to cook the dish, for example, "I decided to make 'eggs in the sweet gravy' because it was cheap and easy to cook and I could search for the recipe on the internet." Moreover, grammatical rules were only implicitly taught during the instruction, but the students showed their ability in choosing the grammatical rules that were appropriate for their paragraph in each genre, for example: "I used present simple because it was related to introducing." and "I used past tense since it talked about a story that occurred in the past."

The last factor possibly leading to the development of the students' lowerorder thinking skills, especially the "applying skill", is the benefits of the technological tool that served as the learning platform of the GWIMBLE. In this study, the students were required to publish the final draft of their composed paragraph on the online platform called Facebook. It revealed that the students' pieces of writing which were shared online became a resource for other students to study their uses of language and paragraph structures, which they could then apply in their own writing, for example: "I observed the peers' work on Facebook to learn about the pattern and form of writing". Another related excerpt mentioned that "I studied my peers' outstanding works, and applied what I have learnt in my paragraph."

Additionally, the students' were required to review their peers' work published in the Facebook group. That is to say, the paragraphs that were posted on Facebook became resources which the students used to apply knowledge of paragraph organization and move analysis, and language features in order to give comments on their peers' paragraphs. Precisely, without knowing how to use the paragraph features and organization, the students would not be able to provide their classmates with feedback

on the paragraph published weekly in the Facebook group. Additionally, the students were able to apply what they had learned from reviewing their peers' paragraphs and getting feedback from peers to improve their writing, for example: "*I had to submit the assignment through Facebook and made a comments on my peers' works and study the mistakes or the strong points to improve my further writing.*", and "*I think Facebook is a source of information where I could read my friends' work and received their comments.*" The results concurred with Rodliyah (2016) that publishing their work online facilitates students to learn from peers' work in terms of expressing the ideas, arranging sentences, and choosing words and apply the knowledge to construct and improve their writing.

# 5.3.2.2 The development of higher-order thinking skills (HOTS)

Higher-order thinking skills are considered as complex thinking skills in Bloom's revised taxonomy that can be difficult to master. However, the study showed that the students' higher-order thinking skills were enhanced. According to the data from the tests, all elements of the higher-order thinking skills-namely analyzing, evaluating, and creating-were significantly enhanced. Meanwhile, the data from the stimulated recall revealed that those skills were less frequently mentioned. That is because when students mentioned analyzing, evaluating, and creating, they always mentioned remembering, understanding and applying as the starting points of their writing process. These lower-order thinking skills are less complex skills in the Bloom's revised taxonomy, and they are the foundation of the other higher-order thinking skills in the taxonomy. According to Anderson et al. (2001, p. 309), Bloom's taxonomy provide a framework for the hierarchy of the six major categories of the Cognitive Process Dimension, which are ordered in terms of increasing complexity. Remembering is seen as less complex than understanding, which is less complex than applying, and so on. To be more specific, lower-order thinking skills (LOTs) are fundamental to higher-order thinking skills (HOTs) as students experience a cognitive demand in writing because the tasks require them to analyze, discuss, construct an outline, give feedback, and create the content of the writing.

In this study, there are two main factors related to the development of higherorder thinking skills: (1) the peer review, and (2) the instructional model of genre analysis.

Firstly, the peer review in the Facebook group could promote the skills of analyzing and evaluating. In this study, the students were asked to review their peers' published work through the Facebook comment box, which is located under each specific post. The students' peer review on Facebook also proved the students' analytical and evaluating skills since they assessed their peers' work in terms of language use and explored the relationships of the paragraph's move analysis. After that, the students were asked to critically evaluate their peers' paragraph and comment on them. The findings were consistent with those of Wood and Kurzel (2008) in that peer assessment and peer review is an authentic approach to assess student achievement as well as contribute to the development of the students' critical thinking and self-evaluation.

In addition, the instructional model of genre analysis could promote the students' skills in evaluating and creating. First, process writing was applied in the model in order to promote students' evaluating skill. In this study, the students were required to compose a paragraph every week. The students had to get through the process of outlining, and then write a first draft. Then, they had to revise and edit their first draft before transforming it into a digital file as a final draft and sharing it online. In the stimulated recall, the students mentioned how they evaluated their own writing, as in the following excerpts: *"I checked and edited my grammatical mistakes."* and *"I revised some sentences by rearranging them and making them more accurate."* It could be inferred that the students had an opportunity to self-evaluate their own ability in every piece of their writing, meaning that the process writing integrated in the instructional model of genre analysis helped develop the students' evaluating skill. According to Hedge (2000) and Hyland (2003), in process writing, the teachers trained the students to become self-aware and to self-evaluate the activities and strategy of writing; this is also a process of discovery and thinking.

Next, the three stages in the instructional model were designed to promote the creating skill. Creating is the most complex thinking skill as regards Bloom's revised taxonomy. To achieve it, the students should apply the other thinking skills in the

taxonomy to reach the top of the hierarchy. According to Churches (2008), before students can create, they must have remembered, understood, applied, analyzed, and evaluated. Regarding the stages of the instruction, the lower-order thinking skills could be promoted in the 'modeling the text' stage. Next, in the collaborative writing stage, the students got the opportunities to help each other compose a paragraph by sharing ideas and knowledge; they had to choose what is appropriate for their paragraph and compose it. Last, the students needed to integrate all the knowledge and experience from the previous steps to design their own paragraph in the selfwriting stage. Hence, it showed that the instructional model could scaffold the students in reaching the highest levels of creative thinking ability.

In addition, task instructions could help facilitate the students' thinking skills. First, Bloom's revised taxonomy action verbs were integrated into the task instructions, serving as guidance to elicit thinking, for example: "Design a new dish that suits Adam's preference. You need to describe the dish by describing what it is and how it tastes. Then, explain how to cook this dish." The example shows that in order to "create" a new dish, the students had to practice their remembering and understanding skills by "describing and explaining" the dish. Also, they needed to apply their evaluation skill to select the best dish for Adam.

Moreover, the task instructions of each writing unit were designed to promote the students' creative thinking skills, for example: create a 50 baht menu that the students can eat for five days, design a new building for the university, narrate the story of a university urban legend, and develop a paragraph to solve Tom's further education problems. The aforementioned task instructions showed that practicing skills in creating was promoted in every unit, and the data from the stimulated recall showed the students' ability to creatively compose a paragraph, for example: "*I selected the characters and the theme for my legend. I also planned the situation that the characters would face.*" Additionally, the tasks also required the students to generate their final drafts using an online presentation program in order to share the outcomes in the Facebook group. That is to say that this task's direction could promote the students' creating skills along with their evaluating skill. This is because the students had to select the proper features and proper program to create their final draft, for example: "*I used poster features in Emaze because it is interesting as we*  *could read it in one page. Since we had to persuade the readers, one-page reading is suitable.*" In brief, the task requirements act as a ladder for the students to climb from the least complex thinking skill to the most complex thinking skill, called "creating."

In conclusion, the development of the students' thinking skills resulted from the GWIMBLE's instructional model of genre analysis, the application of technological tools, the online platform for peer reviewing, and the tasks' requirements.

## 5.3.3 The students' attitudes towards the GWIMBLE

The results of the attitude questionnaire uncovered the positive attitude of the participants toward the GWIMBLE. The overall mean score was 4.44, from which it can be interpreted that the participants were satisfied with the treatment. Another set of data from the verbal protocol reports received from the positive attitude questionnaires was analyzed. The highest mentioned components regarding the positive attitude are cognitive capability and values. Likewise, the verbal report from the focus group interview showed a positive opinion toward the treatment as regards to similar components. Thus, the two highest elements regarding the positive attitude - cognitive capability and value - are discussed.

## Cognitive capability

Among all elements of positive attitude, cognitive capability was reported with the highest frequency by the students in both the attitude questionnaire and the focus group interview. Two factors causing the positive attitude toward cognitive capability are: (1) the effectiveness of the GWIMBLE in improving the students' writing ability, and (2) the effects of the peer review activity.

Proving the success of the GWIMBLE in improving the students writing ability, the students acknowledged that they now write a paragraph in English more fluently. The qualitative data proved that the GWIMBLE helped improving the paragraph writing of the students, since it guides the students to use grammar correctly, as well as understand the paragraph moves. Thus, the students could produce a systematic paragraph. To be precise, the students believed that they understood what to write and how to write a paragraph better. Regarding the GWIMBLE, the students reflected on the fact that the GWIMBLE was able to improve their ability in the way that they could write a paragraph more systematically and also increase their ability to write. The students mentioned that comparing their present pieces of work with previous ones showed that they could write better in terms of paragraph organization and ideas. Importantly, the students mentioned that they were less stressed when they had to write, unlike before. The findings concurred with a study by Challob et al. (2016) who studied the effects of the collaborative blended learning environment on EFL students' appreciation and performance. The students perceived the blended learning activities as helping them reduced their writing anxiety and improved their writing performance in both the micro and macro aspects of writing.

The peer review acted as another factor related to the students' positive attitude in cognitive capability. In this present study, the students also showed a positive attitude toward the peer review activity. This finding showed that the students thought that the peer review was useful for them in terms of hearing the voice of others. The students' online peer assessment showed that the students gave feedback on their peers' compositions by making comments on the paragraph moves, and the writing styles. They reported that the aforementioned types of feedback and comments from peers helped them to revise the paragraph in an effective way. According to Min (2006), the peer review feedback had a positive impact on EFL students' draft revision and the quality of the writing text. The aforementioned statement shows that the reviewers were interested in their peers' work and participating in the activity, and it can be interpreted that the students displayed positive attitudes toward the GWIMBLE. The findings correlated with the study by Srijongjai (2013) who explored students' attitudes towards collaborative feedback activities in a blended-learning setting and found that students have positive perceptions of collaborative feedback activities used in face-to-face and online environments.

## Value

The second highest component was value. This is related to the usefulness and the advantage of the GWIMBLE in terms of the students' English writing. In this study, the students mentioned the values of the GWIMBLE in two ways: (1) peer review, and (2) the application of technological tools.

Regarding the students' awareness in terms of the usefulness of the peer review for improving their writing ability, the students claimed that this activity helped them to compose a more accurate paragraph. The students claimed that the factor which most influenced the improvement in their writing was the peer and group learning. They could observe their classmates' ideas and work, as well as receive useful feedback to edit and revise their paragraph. Using an online peer assessment in the form of feedback could enhance the effectiveness of learning and could promote students' positive attitudes, perception of peer assessment and perception of the course (Wen & Tsai, 2006).

In this study, it was also evident that the students could see the usefulness of the application of technological tools in learning English writing. The students applied digital tools for many purposes, such as searching (by using WWW, YouTube, and Pantip), creating (by using Emaze and Storybird), sharing (through the Facebook application), and peer-evaluating (through the Facebook comment box). The students also confirmed the effectiveness of the technological tools in that Emaze and Storybird supported them in the creation of an interesting final draft, while Facebook was a useful channel for publishing the final draft, and giving and receiving comments, both as compliments and suggestions for further writing. The findings also correlated with the research study by Larsen (2012) and Miyazoe and Anderson (2012), who explored the effectiveness of the ESL/ESL students' perception toward the effectiveness of using a blended learning approach in enhancing writing skills. The studies found that students were positively aware of the practicality of blended learning in improving their writing ability.

Moreover, the value of the course is perceived through the positive advantages for their further learning. The students mentioned that the writing practice in the GWIMBLE helped them improve their writing ability and styles, and they wanted to write at a more advanced level. Students also reported that they could apply the knowledge gained from using the technological tools in their paragraph as well as other courses.

#### Relationship between cognitive capability and value

In addition, it could be said that there is a positive relationship between cognitive capability and value. According to Abidin et al. (2012), the success of the students in learning a new language is based on the students' attitudes toward it. The findings in this study were consistent with the aforementioned study. The results of the present study show that cognitive capability and value tend to come together. It could be said that when the students are aware of the usefulness of learning, they will show positive affective reactions in a particular subject. The findings correlated with the study by Robinson (2009) that meaningful education can be created by an appropriate personalized condition. That is to say, if the students enjoy doing activities, they are likely to have a positive attitude toward the GWIMBLE and toward English writing. It could also enhance their ability in English writing. In this study, the GWIMBLE was successful in creating a positive classroom environment, so the students showed willingness and made effort to study. As mentioned by the students in the verbal protocol report, they were looking forward to studying in the GWIMBLE class, and they thought that the GWIMBLE helped them to overcome all difficulties in writing due to the flexible technological tools and the supported classroom activities. Thus, they could write better and now also prefer to write essays at a more advanced level and cover other text-types of essay. In summary, the students' cognitive capability correlates with the students' performance in learning.

From the results, it can be concluded that the students' attitudes toward the course are marked by the students' comments on the usefulness of the peer feedback and the technological tools. They believe that these two factors facilitated them to compose a better paragraph than before. Also, if the students realize the benefits of learning writing, their performance in writing improves.

To this end, the significant improvement in the students' writing ability and thinking skill can be seen in the results of applying the instructional model of genre analysis and the implementation of technological tools.

## **5.4 Implications**

According to the results of the study, the genre-based writing instructional module in a blended-learning environment (GWIMBLE) is characterized as an approach that can improve the writing ability and thinking skills among undergraduate students majoring in English. Therefore, integration of this module into writing instruction is advised. The following suggestions are derived from the research findings for research consumers and instructors who wish to implement the GWIMBLE in English writing instruction for EFL students.

## **5.4.1 Implications for the EFL instructors**

Instruction with the GWIMBLE shows a promising significant improvement in the students' writing ability and thinking skills. Therefore, there are some pedagogical implications for the teacher who plans to use the GWIMBLE in writing instruction. They are as follows.

## 5.4.1.1 Implications for the integration of the genre-based instructional model

The GWIMBLE was found to be effective because the students developed their writing ability and thinking skills to a significant level. It is believed that genrebased writing has positive effects on improving the students' writing ability (Changpueng, 2009; Kongpetch, 2003; Krisnachinda, 2006; Payaprom, 2012). The present study developed the instructional model of genre analysis by comparing the correlation between genre teaching and the learning cycle developed by Hyland (2013), Martin and Rose (2005), and Widodo (2006). Therefore, the English writing teacher in any course or at any level should apply the GWIMBLE's instructional model of genre analysis in the classroom, with emphasis on text analysis and constructing the text, which includes the stages of (1) modeling the specific text, (2) collaborative writing, and (3) self-writing. Also, recommendations on applying the GWIMBLE with low-proficiency students are followed.

### Modeling the specific text stages

The aim of the modeling stage is to facilitate the students to analyze the text in order to learn its purposes, organization, moves, and language features. Therefore, the teacher should implement this stage during the instruction in order to help the students to learn the purposes and features of the text. Thus, they will be able to apply the knowledge in their writing. Changpueng (2009) mentions that the knowledge of text should be taught to enable students to shape their work to the convention of target genres, and the instruction of genre analysis helped students to see, remember, and understand the significant components of each genre. Therefore, students need to be explicitly taught the knowledge of paragraph organization, language features such as transitional signals, grammatical rules, and sensory and emotional details. Additionally, the teacher should teach them how to analyze the paragraph moves and the purposes of each paragraph's text type. It will benefit the students to get a better understanding of what to write, why they are writing it and how they can construct a paragraph in each specific genre. However, low proficiency students may face difficulty in doing text analysis, so support from the teacher and high proficiency peers is needed in this stage. The support can be conducted in terms of classroom discussion, games, pair work, or group work. Another item that could possibly help the students to effectively analyze the paragraph is the analysis guideline form for the students. It will benefit students in terms of knowing what to focus on while participating in the tasks. Sutherland (1992) mentions that support from the teacher and peers as well as the teachers' guidance can facilitate the students to learn, and go beyond their actual capability.

In terms of promoting the students' thinking skills, tasks that help students to familiarize themselves with the concepts and features of the text they have analyzed should be conducted. This will enable students to remember, gain better understanding of the concepts, and be able to apply the knowledge effectively and automatically when they write their paragraph. Changpueng (2009) and Udomyamokkul (2004) state that when the students become familiarized with the text, they make increasing progress in completing the writing task by themselves. This can be done by providing students with tasks that enable them to take part in activities such as genre-analysis classroom discussion, games, and collaborative writing.

#### Collaborative writing stages

The next stage of the instructional model of genre analysis is the collaborative writing stage. The aim of this stage is to allow students to become more familiar with the text as well as collaboratively construct a paragraph with classmates in a small group, using the results from the genre analysis activity in the 'modeling the specific text' stage. Also, this stage allows students to learn from and share each other's ideas, and select the best pieces of knowledge and information for their writing. Other than that, it can be one of the strategies that peers could use to support each other to learn in order to produce an accurate paragraph. Dobao (2012) mentions that writing tasks that are collaboratively completed offer a way for students to solute their languagerelated problems, co-construct new language knowledge, and produce more accurate written text. Additionally, Storch (2005) found that collaborative writing could help improve the proficiency of the text writer in terms of task fulfillment, grammatical accuracy, and complexity. Hence, the teacher can facilitate the students in the negotiation of the paragraph's content and ideas by enabling them to create the outline of the paragraph. In this study, the mapping was implemented as a written outline of the students' work. Therefore, the teacher allowed the students to work in small groups of 3-4 and let them create the outline of the writing. Then, the teacher let each group share their outline with the class. This sharing idea is another way to open the discussion to the floor, where the other students in the class can help their peers shaping their work through feedback. Murphy, Wilkinson, Soter, Hennessey, and Alexander (2009) mention that classroom discussion has benefits for students' comprehension, and critical-thinking and reasoning outcomes.

This study was designed by implementing the peer review as a task to help the students support each other to promote their writing accuracy. It turned out that the peer review through the comments box on Facebook had a benefit in enhancing the students' writing ability. Also, the peer review showed its ability to promote the students' thinking skills, especially the analyzing and evaluating skills. According to Wood and Kurzel (2008), peer assessment and peer review is an authentic approach to assess student achievement as well as contribute to the development of the students' critical thinking and self-evaluation skills. Students doing the review received many benefits in terms of getting an external perspective to improve their work. Also,

students who act as reviewers may get ideas on how to improve their own work (Sims, 1989). The teacher should apply peer review in the classroom since it can help the students to feel more confident when they have to write independently, and it could foster their thinking skills. To make it efficient, students should be trained in carrying out the peer review task. The training session can be done during week 1 to week 3 of the semester. It is also crucial for the teacher to monitor the students' peer review performance and get ready to support the students when they require some help.

## Self-writing stage

The last stage in the model is when the students were allowed to integrate all the knowledge from the previous stage to create the paragraph individually. That is to say, this stage requires the students to use the most challenging skills. Thus, the teacher should provide the students with support in terms of discussing the paragraph outline, in order to help the students frame their ideas. Also, the teacher should provide the students with the clear objective of the writing tasks and clear task instructions so the students can see the purpose of the writing. In this study, the students were assigned to write in every lesson and the data from the stimulated recall showed that the students were more relaxed and gained motivation in writing in the last two units. Therefore, weekly writing practice helps the students to become more at ease in writing by themselves.

**Ghulalongkorn University** 

## Applying GWIMBLE with low proficiency students

According to the research findings, GWIMLBE proved its effectiveness in terms of developing the students' writing ability and thinking skills; however, the study was conducted with students with a good command of English language. However, the results might have differed if the study was conducted with low proficiency students. Thus, the weakness of the GWIMBLE is that it is appropriate for students who are somewhat high in proficiency. It means that the students who take GWIMBLE should have the ability to write at least at the sentence level. However, if the teacher prefers to apply GWIMBLE in the writing classroom with elementary students, modifications in terms of the number of tasks, choice of genres, and writing time, and also teacher support are important concerns.

#### 5.4.1.2 Implications for the integration of a blended learning environment

Blended learning has shown advantages for both teacher and student in the genre-based instructional module. The teaching and learning time in both face-to-face and online learning allowed students to work and interact with the teacher and their friends. Also, self-learning time online, with teacher support and peer comments, proved the effectiveness of the module in improving students' English writing ability and thinking skills.

Appropriately integrating blended-learning to support the students' learning is required. To promote the students' skills in learning with technology, the teacher should apply blended learning in appropriate concepts that are related to the learning goals, resources, and environment. The concepts are: 1) the incorporation of webbased technology to accomplish an educational goal; 2) the combination of pedagogical approaches required to produce the best learning outcome; 3) the combination of any form of instructional technology with face-to-face instructor-led training; and 4) the combination of a blended-leaning concept that correlates with the learning objectives will benefit the students in terms of learning achievement, and they will be able to apply it to pursue the knowledge required for their personal or professional purposes.

Nowadays, technology plays an important role in learning and many technological tools. That is to say, technological tools do not support the students' learning in school, but they promote the students' lifelong learning. According to Harvey (2004), lifelong learning can be defined as taking part in learning activities formally and informally throughout one's life. Web 2.0, and more recently 3.0, have been able to facilitate lifelong learning. This is because the Web 2.0 and 3.0 bring the students in closer contact with the technological tools, the virtual environment and immersive world that help the students to gain information to build their knowledge and promote their learning (Loureiro et al., 2012). Thus, it is crucial for the teacher to promote digital literacy skills among the students. The elements of digital literacy

skills consist of ability to access, manage, integrate, evaluate, create, and communicate (Loureiro et al., 2012). In order to train the students in digital literacy skills, the stages in the instructional model of the genre analysis of the GWIMBLE could possibly be applied because the objective of this GWIMBLE model is to allow the students to remember, understand, apply, analyze and evaluate so as to gain the knowledge and skills required to create the text. Additionally, once the students master these skills, they can then perform effective research, choose appropriate information, give feedback, collaborate, produce and share knowledge.

The application of each technological tool in this study is also reflected in the positive effects of the course. First, the use of social media such as Facebook encourages the students to learn since they usually visit the site frequently, so they never miss news that appears on the wall. This meant that the students' could see the task assignments that were posted on the wall, and they could see the peer assignments that had recently been published in the Facebook group. The Facebook group also had a feature which allowed students to upload and download materials and digital files, and see and give their peers comments on the assignment they had shared. Tananuraksakul (2014) explored Thai undergraduate students' experiences in using a Facebook group as a blended-learning environment in a writing class and found that Facebook proved to be useful as a tool for Thai students to learn. The teacher needs to plan tasks that allow other students to engage with the assignment post on Facebook, such as commenting on their peers' work, continuing the story, or voting for the best writing.

In this study, the students mentioned that they used Pantip and YouTube as sources of information. However, they had to be encouraged to think critically about whether they could believe the information from these two sources. Google was also a significant website where the students could find information, references, and samples for their paragraph. However, the teacher should employ these online sources with guidance and support. To help the students gain skills in choosing resourceful and reliable information, the teacher should train the students by reserving a session to discuss the reliability of the media from non-academic websites. Also, teachers should interact with the students online in order to create a stress-free environment, and make them feel more comfortable to share their work and give comments. Moreover, the concept of plagiarism needs to be focused on to raise their awareness of not stealing and publishing other people's work and passing it off as their own. This could be done as classroom discussion on the concept of plagiarism as well as case studies addressing it.

## 5.4.2 Implications for students

The genre-based writing instructional module in a blended-learning environment (GWIMBLE) is believed to develop students' writing and thinking skills. Thus, students should implement the GWIMBLE as follows.

First, the students should apply the stages of the instructional model of genre analysis in other academic genres of writing, such as example paragraph, definition paragraph, cause and effect paragraph, comparison and contrast paragraph, etc. The aim of applying the stages is to learn the organization, moves, language features, and purposes of a specific genre when they have an opportunity to write or when they prefer to practice writing their one-paragraph-level writing. Moreover, the stages are also able to be applied in their higher-level writing and in other kinds of academic writing such as the journal, report, project and thesis. The stages are also able to be applied in non-academic writing such as poems, novels, short stories, blogs, and on a forum in the case that they are interested in writing as a hobby.

Since the peer review showed its effectiveness in promoting accurate writing, the students should apply the process of peer reviewing in order to improve their writing, and also their analyzing and evaluating skills in their other English writing courses. This can be done through pairing with their best friends and taking turns evaluating each other's assignments. To do this, students will not only be able to enhance their writing but they will also have a chance to brush up on their background knowledge, review their lesson, and practice the skills of evaluation and generating ideas.

In terms of blended learning, students are advised to make use of technology in their learning, not only in English writing but in every course. Students should realize the appropriate use of media and technological tools in both their real life and their learning. Importantly, the students should realize when to use and how to use technology in both the face-to-face classroom and online classroom.

## 5.5 Limitations of the study

Some limitations of the study can be acknowledged as follows:

First, this study is subjected to the impact of confounding variables such as other English courses. The study was conducted in a semester when the students were enrolled for other English subject courses such as the Fundamental English course. This suggests that there could have been the opportunity for the students to practice writing in other courses and this might have affected their writing ability.

Second, this study is limited in terms of the semester's time constraint. Since the study was conducted in one semester, and the students were required to master writing a paragraph in four genres within 15 weeks. It might be possible that the students had only a limited time to crystallize the language features and the purpose of each genre. One semester practice might have limited the students' fluency in writing, so the extension of the practice time such as to two semesters should be considered.

Last, this study is limited in terms of the digital platform of learning. Social media such as Facebook was successfully substituted as the means for online learning because an educational platform like Edmodo was unsuccessfully implemented during the pilot study due to the low level of the students' participation. Thus, the digital learning platform that the students are familiar with comes into play in the online sessions.

## 5.6 Recommendations for further study

The following areas could be investigated for further study, according to this research study.

First, it is recommended that other researchers who intend to enhance the students' writing ability and thinking skills using the genre-based instruction in a blended-learning environment conduct future experiments with other sample group, such as non-English majors, secondary or high school students, or in other universities.

Second, this study had a one-group pretest and posttest design. It is recommended that researchers add more groups to future studies, such as a control group and a treatment group, in order to compare the results of the effects on writing ability and thinking skills.

Third, further research should focus on exploring the effects of a blended-learning environment on other skills, such as listening skills, reading skills, and writing skills. Additionally, it is worth exploring blended learning in different courses.

Fourth, this study used stimulated recall to collect qualitative data to explore the students' thinking skills. In order to investigate the students' thinking more profoundly, other instruments such as student log and classroom observation could be employed in further studies.

Fifth, the present study investigated students' writing ability by comparing the scores of the pretest and posttest. It is recommended that further studies should explore the effects on writing ability by employing other instruments, such as writing tasks as a tool to investigate students' writing.

Last, the explicit teaching of thinking skills should be conducted, so students will get a better idea of what skills they are practicing. Thus, students will be able to show their ability in using the skills accurately while working on the tasks.

223

## REFERENCES

- Abidin, M. J. Z., Pour-Mohammaddi, M., & Alzwari, H. (2012). EFL stduents' attitudes towards learning English languge: The case of Libyan secondary school students. *Asian Social Science*, *8*, 119-134.
- AbuSaaleek, A. O. (2015). Stduents' perceptions of English languge learning in the facebook content. *Teaching English with Technology*, 15(4), 60-75.
- Adas, D., & Bakir, A. (2013). Writing difficulties and new solutions: Blended learning as an approach to improve writing abilities. *International Journal of Humanities and Social Science*, 3(9), 254 - 266.
- Al-Khasawneh, F. M. S. (2010). Writing for academic purposes: Problems faced by Arab postgraduate students of college of business, UUM. *ESP World*, 2(28), 1-23.
- Allan, B. (2006). *Blended learning tools for teaching and training*. UK: Facet Publishing.
- Anderson, L., Krathwohl, R., Airasian, P., Cruikshank, K., Mayer, R., Pintrich, P., Wittrock, M. (2001). A taxonomy for Learning, teaching, and assessing: A revision of Bloom's taxonomy of educational objectives. New York: Longman.
- Bachman, L. F., & Palmer, A. S. (1996). *Language testing in practice*. Oxford: Oxford University Press.
- Bagozzi, R. P. (1994). Advanced methods of marketing research. Oxford: Blackwell Business.
- Beers, S., & Nagy, W. E. (2011). Writing development in four genres from grades three to seven: syntactic complexity and genre differentiation. *Reading and Writing*, 24, 183 – 202.
- Bennui, P. (2008). A study of L1 interference in the writing of Thai EFL students. Malaysian Journal Of ELT Research, 4, p. 72 - 102.
- Bergman, J., & Sams, A. (2012). *Flip your classroom: Reach every student in every class everyday*. Washington, DC: International Technology in Education.
- Bhatia, V. K. (1991). A genre based approach to ESP materials. *World Englishes*, *10*(2), 153-166.
- Bhatia, V. K. (1993). Analyzing genre: Language use in professional settings. In Hyland, K. (Eds.). Genre and Second Language Writing. USA: The University of Michigan Press.
- Blattner, G., & Fiori, M. (2009). Facebook in the languge classroom: Promises and possibilities. *Instructional Teachnology and distance learning (ITDL)*, 6(1), 17-26.
- Bloom, B. (1956). *Taxonomy of educational objectives*. *Handbook 1: The cognitive domain*. New York: David McKay.
- Bonk, J. C., & Graham, R. C. (2006). *The Handbook of blended learning global perspective: local design.* UK: Pfeiffer.
- Boonphadung, S., & Unnanantn, T. (2015). Miller's model for developing critical thinking skill of pre-service teachers at Suan Sunandha Rajabhat University. World Academy of Science, Engineering and Technology International Journal of Social, Education, Economics and Management Engineering, 9(2), 552-557.

- Bootchuy, T. (2008). An analysis of error in academic English writing by a group of first year Thai graduates majoring in English. (Master Thesis), Kasetsart University.
- Bradford-Watts, K. (2003). What is genre and why is it useful for language teachers? *JALT Journal.*
- Brown, H. D. (2001). *Teaching by principle: An interactive approach to languge pedagogy*. San Francisco: San Francisco Public University.
- Brown, H. D. (2004). *Language assessment: Principles and classroom practices*. New York: Pearson Education Limited.
- Buga, R., Capeneata, I., Chirasnel, C., & Popa, A. (2014). Facebook in foreign languge teaching - a tool to improve communication competences. *Procedia-Social Behavioural Sciences*, 128, 93-98.
- Buranapatana, M. (2006). Enhancing critical thinking of undergraduate Thai students through dialogic inquiry. (Doctoral), University of Canberra, Retrieved from file:///C:/Users/Macbook%20Air/Desktop/GWIMBLE/Sample%20Thesis/Mal iwan%20critical%20thinking.pdf
- Byrne, D. (1991). Teaching writing skills. London: Longman.
- Canale, M., & Swain, M. (1980). *Theoretical bases of communicative approaches to* second language teaching and testing. In Ken Hyland, Second language writing. . Cambridge: Cambridge University Press.
- Challob, A. I., Bakar, N. A., & Latif, H. (2016). Collaborative blended learning writing environment: Effects on EFL students' writing apprehension and writing performance. *English Language Teaching*, 9(6), 229-241.
- Changpueng, P. (2009). The development of an English writing course based on the genre-based approach for undergraduate engineer students at King Mongkut's University of Technology North Bangkok. (Doctoral Thesis), Chulalongkorn University.
- Chansamrong, A., Tubsree, C., & Kiratibodee, P. (2014). Effectiveness of cooperative and blended learning to assist Thai ESL students in learning grammar. *HRD Journal*, *5*(2), 105-115.
- Chen, Y., & Su, S. (2012). A genre-based approach to teaching EFL summary writing. *ELT Journal*, *66*(2), 184-192.
- Christie, F. (1990). Genre as social processes. A plenary Paper Delivered at the Meanjin Reading Council Regional Conference Brisbane March, 23-25, 74-78.
- Churches, A. (2008). *Bloom's digital taxonomy* Retrieved from <u>http://www.techlearning.com/showArticle.php?articleID=196605124</u>.
- Connor, U., Davis, K., & De Rycker, T. (1995). Correctness and clarity in applying for overseas jobs: a crosscultural analysis of U.S. and Flemish applications. *Text*, *15*(4), 457-476.
- Cope, B., & Kalantzis, M. (1993). *The Powers of Literacy: A genre approach to teaching writing*. London: Falmer Press.
- Council of Europe. (2011). Reference for Languages Learning, teaching, assessment: Structured overview of all CEFR scales. Retrieved 30 Novermber 2017 <u>http://ebcl.eu.com/wp-content/uploads/2011/11/CEFR-all-scales-and-all-skills.pdf</u>

- Department of Education and Employment. (1999). *The National Curriculum: Handbook for Primary Teachers in England*. London: QCA.
- Derewianka, B. (1990). *Exploring how text works*. Sydney: Primary English Teaching Association.
- DET. (2003). Blended Learning: NSW Department of Education and Training.
- Ding, H. (2007). Genre analysis of personal statements: Analysis of moves in application essays to medical and dental schools. *English for Specific Purposes*, *26*, 368-392.
- Dobao, A. F. (2012). Collaborative writing tasks in the L2 classroom: Comparing group, pair, and individual work. *Journal of Second Languge Writing*, 21(1), 40-58.
- Dohn, N. B. (2009). Web 2.0-mediated competence: Implicit educational demands on students. *electronic Journal of e-Learning*, 7(2), 111-118.
- Driscoll, M. (2002). Blended Learning: Let's Get Beyond the Hype.
- Dudeney, G., & Hockly, N. (2007). *How to Teach English with Technology*. Harlow: Pearson Longman.
- Egbert, J. (2005). CALL Essentials: Principle and Practice in CALL classrooms. Alexandria, VA: Teacher of English to Speakers of Other Languages, Inc.
- Emilia, E. (2005). A Critical Genre-based Approach to Teaching Academic Writing in a Teritory EFL Context in Indonesia. (Doctoral), The University of Melbourne, Faculty of Education.
- Farrah, M. (2012). The impact of peer feedback on improving the writing skills among Hebron university students. *An-Najah Uni.J. Res. (Humanities)*, 26(1), 180-210.
- Feez, S. (1998). *Text-based syllabus design*. Sydney: NCELTR-Macquarie University.
- Fisher, R. (1998). *Teaching Thinking: Philosophical Enquiry in the Classroom*. London: Continuum.
- Flower, L., & Hayes, J. R. (1981). A Cognitive Process Theory of Writing. *College Composition and Communication*, 32(4), 365-387.
- Flowerdew, L. (2000). Using a genre-based framwork to teach organizational structure in writing. *ELT Journal*, *54*(4), 369-378.
- Foley, J. (2005). English in Thailand. RELC, 36, 223-234.
- Fraga, L. M., & Harmon, J. (2014). The Flipped Classroom Model of Learning in Higher Education: An Investigation of Preservice Teachers' Perspectives and Achievement. *Journal of Digital Learning in Teacher Education*, 31(1), 18-22.
- Garnham, C., & Kaleta, R. (2002). Introduction to Hybrid Courses. *Teaching with Technology Today*, 8(6).
- Ghani, M. B. (2015). *Using Facebook in Teaching and Learning English*. Paper presented at the The International Conference on Language, Literature, culture and Education, Malaysia.
- Grabe, R., & Kaplan, B. (1997). *The Writing Course. In K. Bardovi-Harlig, B. Hartford (Eds.), Beyond Methods: Components of Second Language Education.* New York: McGraw Hill.
- Graves, K. (2000). *Designing Language Courses: A Guide for Teachers*. Boston: Heinle & Heinle.

- Green, A. (1995). Verbal Protocol Analysis. The Phychologist, 8(3), 126-129.
- Harris, R. (1989). How Does Writing Restructure Thought? . *Language and Communication*, 9(23), 99-106.
- Harvey, L. (2004). Analytic Quality Glossary. from Quality Research Internationa <u>http://www.qualityresearchinternational.com/glossary</u>
- Hedge, T. (2000). *Teaching and Learning in the Language Classroom*. Oxford: Oxford University Press.
- Heinze, A., & Proctor, C. (2004). Reflections on the use of Blended Learning, In Education in a Changing Environment conference proceedings EDU: University of Salford.
- Henry, A., & Roseberry, R. (2001). A narrow-angles corpus analysis of moves and strategies of the genre: letter of application. *English for Specific Purposes*, 20, 153-167.
- Hill, R. (1998). What sample size is "enough" in internet survey research? Interpersonal computing and Technology: An Electronic Journal for the 21st Century, 6(3-4), 1-10.
- Hirvela, A. (1999). Collaborative writing instruction and communities of readers and writers. *TESOL Journal of applied social psychology*, 8(2), 7-12.
- Hopson, M. H., Simms, R. L., & Knezek, G. (2001). Using a Technology-Enriched Environment to Improve Higher-Order Thinking Skills. *Journal of Research* on Technology in Education 34(2), 109-119.
- Huitt, W. (1992). Problem solving and decision making: Consideration of individual differences using the Myers-Briggs Yype Indicator. *Journal of Psychological Type*, 24, 33-44.
- Hussin, S., Abdullah, M. Y., Ismail, N., & Yoke, S. K. (2015). The Effects of CMC Applications on ESL Writing Anxiety among Postgraduate Students. *English Language Teaching*, 8(9), 167-172. doi:<u>http://dx.doi.org/10.5539/elt.v8n9p167</u>
- Hyland, K. (1992). Genre analysis: Just another fad? . Forum, 30(2), 14-17.
- Hyland, K. (2003). *Second Language Writing*. Cambridge: Cambridge University Press.
- Hyland, K. (2013). Second Language Writing: the manufacture of a social fact. Journal of Second Language Writing, 22, 426-427.
- Hyland, K. (2014). *Genre and Second Language Writing*. USA: The University of Michigan Press.
- Hyland, K. (2015). Genre, Discipline and identity. *Journal of English for Academic Purposes, 19,* 32-43.
- Hyon, S. (1996). Genre in Three Traditions: Implications for ES. *TESOL Quarterly*, 30, 693-732.
- Jain, V. (2014). 3D Model of Attitude. International Journal of Advanced Research in Management and Social Sciences, 3(3), 1-12.
- Jansen, B., Booth, D., & Smith, B. (2009). Using the taxonomy of cognitive learning to model online searching. *Information Processing and Management*, 45, 643-663.
- Jantrasakul, P. (2004). School Reform and Critical Thinking: Policy and Practice in Thai EFL Classrooms (Unpublished doctoral dissertation). . Indiana: Indiana University.

- Jersabek, A. (2010). Why Western Approaches Fail in Asia: A Classroom Action Research on Developing Creative Processes and Knowledge Sharing Abilities: Department of Information Technology King Mongkut's University of TechnologyNorth Bangkok.
- Johnson, K. (2005). *Expertise in Second Languge Learning and Teaching*. New York: Palagrave Mcmillan.
- Johnson, S., & Siegel, H. (2010). Teaching Thinking Skill. London: Continuum.
- Ka-kan-dee, M., & Kaur, S. (2014). Argumentative Writing Difficulties of Thai English Major Students.
- Kanoksilapatham, B. (2005). Rhetorical structure of biochemistry research articles. *English for Specific Purposes*, 24, 269-292.
- Kanoksilapatham, B. (2007). Discourse and genre analysis. In Changpueng, P. (Eds.). The development of English Writing Course Based on the genre-based approach for undergraduate Engineering stduents at King Mongkut's University of Technology North Bangkok. (Doctoral dissertation), Chulalongkorn University.
- Kaowiwattanakul, S. (2012). Revitalization of Critical Thinking in Thailand. *Naresuan Phayao Journal*, 5(1), 1-19.
- Kay, H., & Dudley-Evans, T. (1998). Genre: What Teachers Think. *ELT Journal*, 52(4), 308-314.
- Keller, J. M. (2008). First principles of motivation to learn and e3-learning. *Distance Education*, 29(2), 175-185.
- Kellog, R. T. (1994). Process and Performance, In Teaching EFL Writing in Vietnam: Problems and Solutions. *Foreign Language*, 25, 61-66.
- Kellogg, R. T. (2008). Training writing skills: A cognitive developmental perspective. Journal of writing research, I(1), 1-26.
- Kerrs, M., & De Witt, C. (2010). A didactical Framework for the Design of Blended Learning Arrangement. *Journal of Educational Media*, 28(2-3), 101-113.
- Klimova, B. F. (2013). Developing thinking skills in the Course of Academic Writing. *Procedia - Social and Behavioral Sciences*, 93, 508-511.
- Kongpetch, S. (2003). The Implications of the Genre-Based Approach on the Teaching of English Writing at the Department of English Writing at the Department of Foreign Languages, Khon Kaen University in North-Eastern Thailand. (Doctoral thesis), University of Technology Sydney.
- Krathwohl, D. R. (2002). A Revision of Bloom's Taxonomy: An Overview. *Theory into Practice*, *41*(4), 212-218.
- Krisnachinda, S. (2006). A Case Study of a Genre-Based Approach to Teaching Writing in a Tertiary Context in Thailand. . (Doctorate), University of Melbourne.
- Kurtz, G. (2014). Integrating a Facebook group and a course website: The effect on participation and perceptions on learning. *American Journal of Distance Education*, 28(4), 253-263.
- Langer, J. A., & Applebee, A. N. (1987). How Writing Shapes Thinking: A Study of Teaching and Learning. Urbana, IL: National Council of Teachers of English.
- Lankshear, C., & Synder, I. (2000). *Teacher and Techno-literacy*. St.Leonards: Allen&Unwin.

- Larsen, L. J. E. (2012). *Teacher and student perspectives on a blended learning intensive English program writing course*. Iowa State University, Unpublished Ph.D. thesis.
- Lassiter, M. R. (2014). *Collaborative and Genre-based Writing in the L2 Writing Classroom*. (Master Thesis), University of San Francisco,
- Latchanna, G., & Dagnew, A. (2009). Attitude of teachers toward the use of active learning methods. *E-Journal of All India Association of Educational Research*, 21(1).
- Lever-Duffy, J., & McDonald, J. B. (2011). *Teaching and Learning with Technology*. Boston: Pearson.
- Loureiro, A., Messias, I., & Barbas, M. (2012). Embracing Web 2.0 & 3.0 tools to support lifelong learning Let students connect *Procedia Social and Behavioral Sciences* 46, 532-537.
- Luu, T. T. (2011). Teaching writing through genre-based approach. *BELT Journal*, 2(1), 121-136.
- Mackey, A., & Gass, S. M. (2005). Second language research: methodology and design. . New Jersey: Lawrence Erlbaum Associates, Inc.
- Malhotra, N. K. (2005). Attitude and affect: new frontiers of research in the 21st century. *Journal of Business Research*, 58(4), 477-482.
- Martin, J. R., & Rose, D. (2005). Designing literacy pedagogy: Scaffolding democracy in the classroom. In Hasan, R., Matthiessen, C.,& Webster, J. Eds. Continuing discourse on language. *A functional perspective*, *1*, 251-280.
- Marzano, R. J. (2004). *Building Background Knowledge for Academic Achievement: Research on what Works in Schools*. Alexandria: Association for Supervision and Curriculum Development (ASCD.
- Matsuda, P. K., & Silva, T. (2010). Writing. An Introduction to Applied Linguistics, 232-246.
- Mayer, R. E. (2002). Rote Versus Meaningful Learning. *Theory into Practice*, 41(4), 226-232.
- McCarthy, J. (2010). Blended Learning Environments: Using social networking site to enhance the first year experience. *Australasian Journal of Educational Technology*, 26(6), 729-740.
- McNeil, T. (2008, August 19, 2017). Language, Culture, and Communication in Online Learning "Face Work" in Facebook: An analysis of an Online Discourse Community. Retrieved from
  - https://www.scribd.com/document/2587613/Face-work-on-Facebook
- Menary, R. (2007). Writing as Thinking. Language Sciences, 29, 621-632.
- Michelon, P. (2006). What are Cognitive Abilities and Skills, and How to Boost Them? Retrieved 20 November 2017

https://sharpbrains.com/blog/2006/12/18/what-are-cognitive-abilities/

- Miller, D. (2011). Promoting Genre Awareness in the EFL Classroom. *English Teaching Forum 2*, 2-15.
- Min, H. (2006). The effects of trained peer review on EFL students' revision types and writing quality. *Journal of Second Language Writing*, 15(2), 118-141.
- Miyazoe, T., & Anderson, T. (2012). Discuss, reflect, and collaborate: A qualitative analysis of forum, blog, andwiki use in an EFL blended learning course.

*Procedia-Social and Behavioral Sciences, 34*, 146-152. doi:http://dx.doi.org/10.1016/j.sbspro.2012.02.030

- Murphy, P. K., Wilkinson, I. A. G., Soter, A. O., Hennessey, M. N., & Alexander, J. F. (2009). Examining the effects of classroom discussion on students' comprehension of text: A meta-analysis. *Journal of Educational Psychology*, 101(3), 740-764.
- National Institute of Educational Testing Service. (2015). Thailand Ordinary National Educational Test. Retrieved 30 November 2017 file:///C:/Users/Macbook%20%20Air/Downloads/ddi-documentation-english-172.pdf
- Nunan, D. (2003). Practical English Language Teaching. Singapore: McGraw hill.
- Obiedat, R., Eddeen, L. M. N., Harfoushi, O., Koury, A. H. M., AL-Hamarsheh, M. J., & AlAssaf, N. M. (2014). Effect of Blended-Learning on Academic Achievement of Students in the University of Jordan *iJET*, 9(2), 37-44.
- Office of the Higher Education Commission. (2013). *Higher Education Development Plan Version 11, (2012-2016).* Bangkok: Chulalongkorn University Printing House.
- Office of the National Education Commission. (2000). *Learning Reform: A student-Centered Approach*. Bangkok, Thailand: Ministry of Education: Watana Panit Printing & Publishing.
- Office of the National Education Commission. (2003). National Education Act B.E. 2542 (1999) and Amendments (Second National Education Act B.E. 2545 (2002)). Bangkok, Thailand Pimdeekarnpim.
- Oliver, M., & Trigwell, K. (2005). Can "Blended Learning" be redeemed? *E-learning*, 2(1), 17-26.
- Oroujlou, N., & Vahedi, M. (2011). Motivation, attitude, and languge learning. *Procedia-Social and Behavioural Science*, 29, 994-1000.
- Osguthorpe, R. T., & Graham, C. R. (2003). Blended learning environments: Definitions and directions. . *Quarterly Review of Distance Education*, 4(3), 227-233.
- Paltridge, B. (2001). *Genre and the languge learning classroom*. MI: University of Michigan Press.
- Pawapatcharaudom, R. (2007). An Investigation of Thai students' English language problems and their learning strategies in the international program at Mahidol University. (Master Thesis), King Mongkut's Institute of Technology North Bangkok.
- Payaprom, S. (2012). *The impact of a genre-based approach on english language teaching in an EFL tertiary context in Thailand*. (Doctor of Education thesis), University of Wollongong.
- Peterson-Karlan, G. R. (2011). Technology to support writing by students with learning and academic disabilities: Recent research trends and findings. *Assistive Technology Outcomes and Benefits Focused Issue: Assistive Technology and Writing*, 7(1), 39-62.
- Phrakhruvisitpattanaporn, A., & Piromjitrapong, S. (2012). A teaching method to develop a critical thinking of the students of the general education ecclesiastical school. *Journal of Social Sciences*, 8(3), 467-471.

- Pinyosunun, A., Jivaketu, T. N., & Sittiprapaporn, W. (2009). Problems in using English of international graduate students of private universities in Thailand.
- Pongto, M. (2011). Effects of blended learning using local culture content on English writing ability of tenth grade students in Ayutthaya province. . (Master thesis), Chulalongkorn University.
- Rabab'ah, G. (2003). Strategic competence in language teaching and ELT syllabus. *Grazer Linguische studien*, 60, 77-90.
- Richard, J., & Renandya, W. (2002). *Methodology in languge teaching: An anthology of current practice*. Cambridge: Cambridge University Press.
- Richards, J. (2001). *Curriculum development in language teaching*. Cambridge: Cambridge University Press.
- Robinson, K. (2009). The element: how finding your passion changes everything. Penguin group. Retrieved August 18, 2017 <u>http://www.kimhartman.se/wp-content/uploads/2013/10/The-Element-by-Ken-Robinson-summary.pdf</u>.
- Rodliyah, R. S. (2016). Using a Facebook Closed Group to Improve EFL Students' Writing. *TEFLIN Journal*, 27(1), 82-100.
- Rothery, J. (1996). Making changes: developing an educational linguistics In R. Hasan & G. Williams (Eds.), . *Literacy in Society*, 86-123.
- Savage, A., & Shafiei, M. (2012). *Effective academic writing.* . Oxford: Oxford University Press.
- Schau, C. (2003). Survey of attitudes toward statistics. In Sahari, N.S., Judi. H.M., Mohamaed, H. & Wook, T.M.T (Eds.), Procedia Social and Behavorial Science, 18, 287-294.
- Schleppegrell, M. (2004). *The language of schooling: A functional linguistics perspective*. Mahwah, NJ: Lawrence Erlbaum.
- Seung, L. D., & Schallert, D. L. (2004). Emotions and classroom talk: toward a model of the role of affect in students' experiences of classroom discussions. *Journal* of Educational Psychology, 96(4), 619-634.
- Sharma, P. (2010). Blended learning. ELT Journal, 64(4), 456-458.
- Sharma, P., & Barrett, B. (2007). Blended learning: Macmillan Publishers Limited.
- Shih, R. (2011). Can Web 2.0 technology assist college students in learning English writing? Integrating Facebook and peer assessment with blended learning. *Australia Journal of Educational Technology*, 27(5), 829-845.
- Silva, T. (1993). Toward an understanding of the distinct nature of L2 writing: the ESL research and its implication. *TESOL Quarterly*, 27, 665-677.
- Sims, G. K. (1989). Student peer review in the classroom: A teaching and grading tool. *Journal of Agronomic Education*, 18(2), 105-108.
- Simsek, C. S. (2008). Students' attitude towards integration of ICTs in a reading course: A case in Turkey. *Computer & Education*, *51*, 200-211.
- Singh, H. (2003). Building effective blended learning programs. *Educational Technology*, *43*(6), 51-54.
- Srijongjai, A. (2013). Collaborative feedback in a blended learning environment A case study of an EFL writing class. . The Asian Conference on Society, Education, and Technology 2013: Official Conference Proceedings, Osaka, Japan.
- Staker, H., & Horn, M. B. (2012). Classifying K-12 blended learning. *Innosight Institute*.

- Stanovich, K. E. (1986). Matthew effects in reading: Some consequences of individual differences in the acquisition of literacy. *Reading Research Quarterly*, 21(4), 360-406.
- Stien, J., & Graham, C. R. (2014). *Essentials for blended learning*. New York: Routledge.
- Storch, N. (2005). Collaborative writing:product, process, and stduents' reflections. Journal of Second Language Writing, 14, 153-173.
- Sucaromana, U. (2013). The effects of blended learning on the intrinsic motivation of Thai EFL students. *English Language Teaching*, 6(5), 141-147.
- Sukavatee, P. (2007). A development of the social constructivism blended learning module for enhancing reading engagement and english reading ability of upper secondary school students. (Doctoral thesis), Chulalongkorn University,
- Sutherland, P. (1992). *Cognitive development today:Piaget and his critics*. London: Paul Chapman Publishing.
- Swales, J. M. (1990). *Genre analysis: English in academic and research setting*. Cambridge: Cambridge University Press.
- Szu, P. (2008). Online collaborative writing using Wikis. The Internet TESL Journal. In Walker, A & White, G. Technology enhanced language learning: Connecting theory and practice. Oxford: Oxford University Press.
- Tananuraksakul, N. (2014). Use of Facebook group as blended learning and learning management system in writing *Teaching English with Technology*, *3*, 3-15.
- Tangkitvanich, S. (2013). Teach Thais to think. Retrieved April 8, 2015 <u>http://www.eastasiaforum.org</u>
- Terantino, J., & Graf, K. (2011). In the Classroom: Using Facebook in the languge classroom as part of the net generation curriculum. *The Langueg Educator, November*.
- The Association of American Colleges and Universities. (2012). Value. Retrieved September 29, 2015 <u>http://www.aacu.org/value</u>
- Thep-Ackrapong, T. (2006). Overall patterns of errors found in Thai EFL students' written product. *Thai TESOL Bullentin*, 19(2), 93-108.
- Thornbury, S. (2006). An A-Z of ELT. Oxford: McMillan.
- Tuan, L. T. (2011). Teaching writing through genre-based approach. *Theory and Practice in Language Studies, 1*(11), 1471-1478.
- Udomyamokkul, W. (2004). A genre-based approach to teaching argumentative writing effects on EFL students writing performance. (Master thesis), Suranaree University of Technology.
- Ur, P. (1996). *A course in language teaching*. Cambridge: Cambridge University Press.
- Valiathan, P. (2002). Blended learning models. Retrieved 24 January 2015 www.learningcircuits.com/2002/aug2002/valiathan.html
- Vaughan, N. (2007). Perspectives on blended learning in higher education. *International Journal on E-Learning*, 6(1), 81-94.
- Vygotsky, L. (1978). *Mind in society*. Cambridge: Harvard University Press.
- Walker, A., & White, G. (2013). *Technology enhanced language learning*. Oxford: Oxford University Press.

- Wallace, M. (Producer). (2003, May, 30, 2015). Today's cultural dilemma for the Thai teacher: Moral parent and critical thinker? Retrieved from http://www.sewanee.edu/Education/mwhomejan03/MWThaiteach03%202.pdf
- Walne, M. B. (2012). Emerging the blended-learning school models and school profiles. *Grater Houston Community Foundation*(September).
- Wang, Q. (2012). Reflections on achieving educational objectives of Bloom's taxonomy in the simulated course for tour guides in Shanghai. *Journal of Hospitality, Leisure, Sport & Tourism Education, 11*, 161-167.
- Wang, Q., & Woo, H. L. (2012). Using Facebook Group as Learning Management System: An exploratory study. . *British Journal of Educational Technology*, 43(3), 428-438.
- Warschauer, M. (2010). Invited commentary; New tools for teaching writing. *Language Learning and Technology*, 14(1), 3-8.
- Watcharapunyawong, S., & Usaha, S. (2013). Thai EFL students' writing errors in different text types: The interference of the first language. *English Language Teaching with Technology Today*, 6(1).
- Wegerif, R. (2002). Literature review in thinking skills, technology and learning.
- Wegerif, R., & Dawes, L. (2004). *Thinking and learning with ICT: Raising achievement primary classrooms*. London: RoutledgeFalmer.
- Weigle, S. C. (2002). Assessing writing. Cambridge: Cambridge University Press.
- Wen, M. L., & Tsai, C. C. (2006). University students' perceptions of and attitudes toward (Online) peer assessment. *Higher Education*, 51(1), 27-44.
- Widodo, H. P. (2006). Designing a genre-gased lesson plan for an academic writing course. *English Teaching: Practice and Critique*, 5(3), 173-199.
- Wongchareunsuk, K. (2001). Analytical thinking. Bangkok: Success Media.
- Wongsothorn, A. (1993). Levels of English skills of Thai university students. Bangkok: Language Institute: Chulalongkorn University Press.
- Wongsothorn, A., Hiranburana, K., & Chinnawongs, S. (2002). English language teaching in Thailand today. *Asia Pacific Journal of Education*, 22(2), 107-116.
- Wood, D., & Kurzel, F. (2008). Engaging students in reflective practice through a process of formative peer review and peer assessment. *ATN Assessment Conference*.
- Xie, K., DeBaker, T. K., & Ferguson, C. (2006). Extending the traditional classroom through online discussion: The role of student motivation. *Journal of Educational Computing Research*, *34*(1), 67-89.
- Yang, R., & Allison, D. (2003). Research articles in applied linguistics: moving from results to conclusions. *English for Specific Purposes*, 22, 365-385.
- Yasuda, S. (2011). Genre-based tasks in foreign language writing: Developing writers' genre awareness, linguistic knowledge, and writing competence. *Language Writing*, 20, 111-133.
- Yunas, M., Salehi, H., Hui Sun, C., Yong Phei Yen, J., & Kwan Su Li, L. (2012). Using Facebook group in teaching EFL writing. *Recent Researches in Chemistry, Biology, Environment and Culture*, 75-80.
- Yusuda, S. (2011). Genre-based tasks in foreign language writing:Developing writers' genre awareness, linguistic knowledge,and writing competence. *Journal of Second Language Writing*, 20, 111-133.



#### **APPENDIX A: Course structure - Details of the genre-based writing**

#### instructional module in a blended learning environment (GWIMBLE) course

#### 1. Goals

Students will have the ability to write and think in various genres, namely description, narrative, procedure, and exposition, by using different kinds of technology as a tool.

#### 2. Course objectives

At the end of the course, the students should be able to:

- 1. Describe the process of how to cook in a paragraph form.
- 2. Tell an urban legend in a narrative paragraph.
- 3. Write a paragraph describing a place.
- 4. Express their opinion toward current issues in a paragraph.

#### 3. Course structure

The genre-based writing instructional module in a blended learning environment is developed for the undergraduate first-year English-majored students at Srinakharinwirot University. It is a fifteen-hour course that will be taught three hours per week. It is a part of the EN 131 Basic Writing course which is a compulsory course. The structure of the course is as follows:

**Course title**: EN 131 Basic Writing course Credit: 3(3-0-6)

#### **Course description**:

A study of English grammar and practice in writing sentences and paragraphs, including writing processes and organization

#### **Course objectives**:

- 1. The students will be able to recognize patterns, the organization and the process of writing.
- The students will be able to apply the correct use of sentence structures, grammar, mechanics, organizational patterns and the writing process in their expression of ideas.
- The students will be able to write well-organized, coherent and unified paragraphs or short compositions.

#### 4. Course contents of the study

The genre-based writing instructional module in a blended learning environment course contents are divided into 4 units, as follows:

Unit 1: Procedural writing

Unit 2: Descriptive writing

Unit 3: Narrative writing

Unit 4: Persuasive writing

There are three lesson plans in each unit plan. Each unit plan will be applied in the classroom for three weeks. The time allocation for each lesson is three hours. The structures of the unit plan are as follows:

#### Lesson 1: Modeling the text

This lesson is focused on analyzing the language features and the paragraph organization of the text. In the face-to-face learning, students will study the useful language and structure that are needed to construct the writing in a particular genre.

In the online learning part, the students will be asked to compose a text imitating the sample text through the technology in blended-learning tools.

#### Lesson 2: Writing process

This lesson is focused on teaching how to write a text in a particular genre, based on the language and structure of the model of the text. In the face-to-face learning, the students will be asked to construct the text through the stages of listing, outlining and first drafting, peer reviewing, editing, and final drafting. The students will be asked to work in pairs or in small groups.

In the online learning part, the students will individually repeat the stages of listing, outlining and first drafting, based on the prompts given, and share their work on the Facebook group. The peers will be allowed to comment on the published work.

#### Lesson 3: Writing the final draft

This lesson is focused on introducing the technological tool for each type of genre, such as Storybird, online forum etc. During the face-to-face lesson, the students will be asked to model the text using the specific technological tool. Then, the teacher will ask the students to peer review their classmates' online work from lesson 2. After that, each student revises and edits their work.

In the online session, the students will be asked to complete their final draft based on the technological tool mentioned in the face-to-face session. The students will be asked to share their works online. The other students can comment their peer's work.

#### 5. Audience

The audience of this course is the thirty-five students majoring in English from the Faculty of Humanities at Srinakharinwirot University, who are enrolled in the EN 131 Basic Writing course in the first semester of the 2016 academic year.

#### 6. Lesson plan

There are four unit plans that consist of 12 lesson plans in this study. Each lesson plan will be conducted according to the framework of a genre-based instructional module in a blended learning environment (GWIMBLE) in order to enhance the students writing ability and thinking skills. In every lesson, the instruction will be divided into two parts that are face-to-face instruction, and online instruction. The instructional methods will be followed the stages of genre-based teaching and learning cycle that is modeling the text, collaborative writing, and self-writing. The lesson scope and sequence is presented in Appendix B and the sample lesson plans are presented in Appendix C.



# **APPENDIX B:** Scope and sequence of the genre-based writing instructional module in a blended learning environment (GWIMBLE)

Unit	Content	Text types	Teaching activity	Teaching materials	Teaching procedure	Assignment	Evalua- tion
			U secret recipe)	<b>TT</b> 1 -	1 00 1	I	01
1(1)	Modeling the procedural text	Cooking recipe	Face-to-face: Modeling the text	Hand out: procedural paragraph 1	1. Teacher asks the students to analyze the characteristics and features of a procedural	-	Observa- tion
			llin -	11222	paragraph.		
			Face-to- face: Modeling the text	Hand out: procedural paragraph 2 Exercise Handout	2. Students identify the organization of a procedural paragraph.	Writing a topic sentences for procedural paragraph	Scoring rubric
					3. Students identify the transition signals of a procedural paragraph: time order and listing order.		
		จห	ม กาลงกรณ์	้มหาวิทย	4. Students identify the imperative sentences.		
		Сни	LALONGKO	irn Univ	5. Students create the topic and concluding sentence of a procedural paragraph.		
			Face-to-face: Collabora- tive writing	Handout: writing prompt	6. Students compose a procedural paragraph using the elements from the given examples.	Web blog writing on how to make a special dish	Procedu- ral writing rubric ( See Appen- dix G)
			Online: Self- writing	Facebook	7. Students construct the online procedural writing and post it on Facebook.	Web blog on how to cook your signature dish	Procedu- ral writing rubric (See Appen- dix G)

			-	1 .	I		
1(2)	1(2) Procedural writing processes	ng recipe	Face-to-face: Modeling the text	The students' Facebook post	1. Students tell the features and functions of a procedural paragraph.	Identify the organization and features of the text.	Observa- tion
					2. Students analyze the characteristics and features of a procedural paragraph.		
			Face-to-face: Collabora- tive writing	Online paragraph about how to cook food.	3. Students write an outline of a procedural writing.	Outline writing First drafting	Scoring rubric
				Exercise handout	4. Students construct the first draft of a procedural writing.	Revising and editing the draft	
					5. Students revise and edit the first draft of a procedural writing.		
		ลห	Online: Self- writing	Facebook	6. Construct the first draft of SWU secret recipes.	Write the first draft of the SWU secret recipes	Procedura l writing rubric (See Appen- dix G)
1(3)	Procedural writing: write a SWU secret recipes	Cooking recipes	Face-to-face: Modeling the text	orn Univ	1. Students tell the writing process of a procedural writing.	-	Observa- tion
			Face-to-face: Modeling the text	The presentation programs e.g. Emaze, Prezi, Storybird, and etc.	2. Students identify the features of the selected presentation program.	Identify the organization and features of the text	Observa- tion
					3. Students tell the process of how to construct the presentation using program selected.		
			Face-to-face: Collabora-	Students' first draft of	4. Students conduct the	Revising and editing the	Peer review

	[			4 033777	•	C . 1 C	
			tive learning	the SWU secret	peer review.	first draft	
				recipes	5. Students		
				recipes	revise and edit		
					the first draft		
					of a		
					procedural		
					writing.		
			Online: self-	Student's	6. Students	Creating a	Procedu-
			writing	presentation	construct the	presentation	ral
				on	online	of SWU	writing
				Facebook	procedural	secret recipe	rubric
					writing via	and publish it on Facebook.	(See
					presentation	on Facebook.	Appen-
					program and		dix G)
					share it on the Facebook.		
				120	Facebook.		
Unit	2 Descriptive	writing (The	e local attraction	n around SWU	)	I	
2(1)	Madaliaa	Brochure	Face-to-face:	Hand out: A	1 Students	Γ	Observe
2(1)	Modeling the	ыоспите	Face-to-face: Modeling the	descriptive	1. Students analyze the	-	Observa- tion
	descriptive		text	paragraph	characteristics		uon
	text			purugruph	and features		
					of a		
			1/1/12		descriptive		
			11/168		paragraph.		
			Face-to-face:	Hand out: A	2. Students	Identify the	Observa-
			Modeling the	descriptive	identify the	organization	tion
			text	paragraph	organization	and features	
					of a	of the text.	
			V Discourse	Gammat () - N	descriptive		
			27(0,0)	CONTROL OF	paragraph.		
		6	1110	Conner	3. Students		
		1	Ğ.		identify the		
			3		adjective that		
			00		describe a		
					place.		
		จห	าาลงกรณ์	มหาวิทย	มาลัย		
					4. Students		
		Сни	LALONGKO	IRN UNIN	identify the		
					sensory		
					words.		
					5. Students		
					create the		
					topic and		
					concluding		
					sentence of a		
					descriptive		
					paragraph.		
			Face-to-face:	Handout:	6. Students	Collaborative	Descrip-
			Collabora-	The writing	compose a	writing	tive
			tive writing	prompt	descriptive	describing	writing
				Prompt	paragraph	one of the	rubric
					using the	famous places	(See
					elements from	in Thailand.	Appen-
					the given		dix G)
	1		1	1	examples.		1
					examples.		

			Online: Self-	Facebook	7. Students	Describing a	Descrip-
			writing	Handout: The writing prompt	construct the online descriptive writing about their photograph on Facebook.	photograph about memorable place in one's life and post the paragraph on Facebook	tive writing rubric (See Appen- dix G)
2(2)	Descriptive writing processes	Mini site	Face-to-face: Modeling the text	The students' Facebook post	1. Students tell the features and functions of a descriptive writing.	Identify the organization and features of the text.	Observa- tion
					2. Students analyze the characteristics and features of a descriptive paragraph.		
					3. Students choose the best descriptive paragraph of the class.	0.1	<b>D</b>
		C	Face-to-face: Collabora- tive writing	The mini site on SWU attractions	4. Students write an outline of a descriptive writing.	Outline writing First drafting	Descrip- tive writing rubric (See
				Exercise handout Handout:	5. Students construct the first draft of	Revising and editing the draft	Appen- dix G)
		ຈູ ນ <b>C</b> HU	าลงกรณ LALONGK(	The writing prompt	<ul> <li>the descriptive writing.</li> <li>6. Students revise and edit the first draft of a descriptive writing.</li> </ul>	Describing the places in the University area in a form of descriptive paragraph	
					7. Students compare the draft with their classmate.		
			Online: Self- writing	Facebook Handout: The writing prompt	8. Students construct the first draft of SWU attractions brochure.	Surf on the internet to find the information about the places in SWU and choose on pace to	Descrip- tive writing rubric (See Appen- dix G)

					describe in a form of paragraph and post it on Facebook	
writing: Write a brochure about the local	Minisite or slide- show	Face-to-face: Modeling the text	-	1. Students tell the writing process of a descriptive writing.	-	Observa- tion
around SWU		Face-to-face: Modeling the text	The presentation programs e.g. Emaze, Prezi, Storybird, and etc.	<ul> <li>2. Students identify the features of the selected presentation program.</li> <li>3. Students tell the process of how to construct a presentation e.g. mini site or slideshow of their paragraph using the</li> </ul>	Identify the organization and features of the text.	Observa- tion
	а Сни	Face-to-face: Collaborative writing	Students' descriptive paragraph	digital program. 4. Students conduct the peer review. 5. Students revise and give feedback of their peers' work. 6. Students revise and edit the first draft of the descriptive writing.	Revising and editing the draft	Peer review
		Online: Self- writing	The presentation programs e.g. Emaze, Prezi, Storybird, and etc. Facebook	7. Students construct the presentation describing the places around SWU using a presentation program.	Describe the place in SWU that the students want to change and create mini site or the slideshow and post it on Facebook.	Descrip- tive writing rubric (See Appen- dix G)
	Write a brochure about the local attractions around	writing: or slide- Write a show brochure about the local attractions around	writing: Write a brochure about the local attractions around SWU SWU SWU SWU SWU SWU SWU SWU SWU SWU	writing: Write a brochure about the local attractions around SWU SWU WU WI SWU WU WI SWU WI SWU WI SWU WI SWU WI SWU WI SWU WI SWU SWU SWU SWU SWU SWU SWU SWU	writing: Write a brochure attractions attractions WUor slide- showModeling the texttell the writing process of a descriptive writing.Face-to-face: Modeling the textThe presentation programs e.g. Emaze, Prezi, Storybird, and etc.2. Students identify the features of the selected presentation program.SWUFace-to-face: Nodeling the textThe presentation program.2. Students identify the features of the selected presentation program.SWUFace-to-face: Collaborative writingStudents' descriptive writing3. Students ell the program.Face-to-face: Collaborative writingStudents' descriptive writing4. Students of their paragraph using the digital program.Face-to-face: Collaborative writingStudents' descriptive writing5. Students revise and give feedback of their peers' work.Online: Self- writingThe presentation e.g. Emaze, Prezi, Storybird, and etc.7. Students construct the presentation gresentation <br< td=""><td>Descriptive writing: brochure about the local attractions around SWU         Minisite oslow         Face-to-face: Modeling the text         -         1. Students tell the writing process of a descriptive writing.         Identify the organization and features selected presentation programs. aldentify the fracebook           SWU         Face-to-face: Modeling the text         The presentation programs. aldentify the fracebook         1. Students tell the writing.         Identify the organization and features of the text.           Face-to-face: SWU         Face-to-face: Storybird, and etc.         The presentation program.         2. Students identify the fracebook         Identify the organization and features of the text.           Face-to-face: Storybird, and etc.         Face-to-face: Students' conduct the program.         Students' construct a presentation program.         Revising and editing the digital program.           Face-to-face: Collaborative writing         Students' conduct the program.         Students' conduct the program.         Revising and editing the digital program.           Face-to-face: Collaborative ALONICK         The program.         5. Students revise and edit the first draft of the descriptive writing.         5. Students revise and edit the first draft of the descriptive writing.         Revising and etc.           Online: Self- Prez, is Storybird, and etc.         The program.         7. Students prostruct the prosentation program.         Describe the place in SWU or the students want to change and site or the students want post it on Facebook.</td></br<>	Descriptive writing: brochure about the local attractions around SWU         Minisite oslow         Face-to-face: Modeling the text         -         1. Students tell the writing process of a descriptive writing.         Identify the organization and features selected presentation programs. aldentify the fracebook           SWU         Face-to-face: Modeling the text         The presentation programs. aldentify the fracebook         1. Students tell the writing.         Identify the organization and features of the text.           Face-to-face: SWU         Face-to-face: Storybird, and etc.         The presentation program.         2. Students identify the fracebook         Identify the organization and features of the text.           Face-to-face: Storybird, and etc.         Face-to-face: Students' conduct the program.         Students' construct a presentation program.         Revising and editing the digital program.           Face-to-face: Collaborative writing         Students' conduct the program.         Students' conduct the program.         Revising and editing the digital program.           Face-to-face: Collaborative ALONICK         The program.         5. Students revise and edit the first draft of the descriptive writing.         5. Students revise and edit the first draft of the descriptive writing.         Revising and etc.           Online: Self- Prez, is Storybird, and etc.         The program.         7. Students prostruct the prosentation program.         Describe the place in SWU or the students want to change and site or the students want post it on Facebook.

1)	Modeling the narrative text	Urban legend	Face-to-face: modeling the text	Handout: Narrative paragraph	1. Students analyze the characteristics and features of a narrative paragraph.	-	Observat on
			Face-to-face: modeling the text	Handout: Narrative paragraph Exercise handout	2. Students identify the organization of a narrative paragraph.	Identify a sensory and emotional details	Scoring rubric
					3. Students identify the transition signals of a narrative paragraph.		
					4. Students identify the past tenses used in narrative writing.		
					5. Students create the topic and concluding sentence of a narrative paragraph.		
		ຈຸ ນ <b>C</b> HU	ไม่ เาลงกรณ์ LALONGKO	้มหาวิทย IRN UNIN	6. Students construct a sensory and emotional details		
			Face-to-face: collabora- tive learning	Handout: Writing prompt	sentence. 7. Students compose a short story using the elements form the given examples.	Collaborative story writing about the urban legend that they have heard when they were young.	Narrativ writing rubric (See Appen dix G)
			Online: Self- writing	Facebook group	8. Students construct the online narrative writing.	Writing a narrative paragraph by telling the urban legend based on the photograph on Facebook	Narrativ writing rubric (See Appendi G)

2(2)	NT	1 1 1			1.0.1.		
3(2)	Narrative	Urban	Face-to-face:	The	1. Students	Identify the	Observati
	writing	legend	Modeling the	students'	tell the	organization	on
	processes		text	Facebook	features and	and features	
				post	functions of a	of the text.	
					narrative		
					writing.		
					2. Students		
					analyze the		
					characteristics		
					and features		
					of a narrative		
					paragraph.		
			Face-to-face:	Online	3. Students	Outline	Scoring
			Collaborative	urban	write an	writing	rubric
			writing	legend	outline of a		
				Exercise	narrative	First drafting	
			a bu	handout	writing.	8	
			119a -	ATTAD		Revising and	
				33351JJ	4. Students	editing the	
			2000000		construct the	draft	
			RECEIPTION	$\forall$	first draft of		
			////		the narrative	Write a	
			_////		writing.	classroom	
			1/111.		e e	urban legend	
			1/1/2		5. Students	and post it on	
			1/1/23		revise and edit	Facebook	
			////32	9 14 11 11	the first draft		
				616	of a narrative		
					writing.		
			Online: Self-	Facebook	6. Construct	Write and	Narrative
			writing	A Chargester	the first draft	urban legend	writing
				· · · · · · · · · · · · · · · · · · ·	of the	of SWU and	rubric
			EN SP	1000 B	university's	share it on	(See
		(C	- 500	A delet -	urban legend.	Facebook	Appen-
		6			281		dix G)
3(3)	Narrative	Urban	Face-to-face:		1. Students	-	Observa-
	writing:	legend -	Modeling the		tell the		tion
	Write an	-	text		writing		
	urban	จา	าลงกรณ์	มหาวิทย	process of a		
	legend	9			narrative		
		Сни			writing.		
		9110	Face-to-face:	The picture	2. Students	-	Observa-
			modeling the	books made	identify the		tion
			text	by the story	features of the		
				bird	Story bird's		
					pictures book.		
					3. Students		
					tell the		
					process of		
					how to		
					construct the		
					photo book		
					using Story		
					bird.		

			Face-to-face: Collaborative writing	Students' urban legend about University	<ul> <li>4. Students conduct the peer review.</li> <li>5. Students revise and edit the first draft of the narrative writing.</li> </ul>	Revising and editing the draft	Peer review
			Online: Self- writing	The presentation programs e.g. Emaze, Prezi, Storybird, and etc. Facebook	6. Construct the online narrative writing via the presentation programs	Tell a SWU urban legend and share it on Facebook.	Narrative writing rubric (See Appen- dix G)
<b>Unit</b> 4(1)	4: Persuasive v Modeling	writing (Stud Online	ying in SWU) Face-to-face:	Handout:	1. Students	-	Observati
	the persuasive text	forum	Modeling the text	persuasive paragraph	analyze the characteristics and features of a persuasive paragraph.		on
			Face-to-face: Modeling the text	Handout: Persuasive paragraph	<ol> <li>Students identify the organization of a persuasive paragraph.</li> <li>Students identify the transition</li> </ol>	Identify the organization and features of the text.	Scoring rubric
		ຈູ <i>ນ</i> CHU	าาลงกรณ์ LALONGK(	้มหาวิทย IRN UNI	signals in a persuasive paragraph. 4. Students identify the adjective clauses.		
					5. Students create the topic and concluding sentence of a persuasive paragraph.		

			Face-to-face: Collaborative writing Online: Self- writing	Handout: Writing prompt Pantip	<ul> <li>6. Students compose a persuasive paragraph using the elements form the given examples.</li> <li>7. Students construct the</li> </ul>	Express your opinion about the hot issues that on the news at the moment. Write a persuasive	Persuas- ive writing rubric (See Appen- dix G) Persuas- ive
			(b)a_	Facebook Handout: Writing prompt	online persuasive writing about their photograph on Blog.	paragraph words giving your opinion on the selected issue on Pantip and post it in Web blog.	writing rubric (See Appen- dix G)
4(2)	Persuasive writing processes	Online forum	Face-to-face: Modeling the text	The students' Facebook post	1. Students tell the features and functions of a persuasive writing.	Identify the organization and features of the text.	Observa- tion
					2. Students analyze the characteristics and features of a persuasive paragraph.		
		2	Face-to-face:	The online	<ul> <li>3. Students choose the best persuasive paragraph of the class.</li> <li>4. Students</li> </ul>	Outline	Persuas-
		Сни	Collaborative writing	forum Youtube Exercise handout Handout: Writing prompt	<ul> <li>write an outline of an expository writing.</li> <li>5. Students construct the first draft of a persuasive</li> </ul>	writing First drafting Revising and editing the draft Write a	ive writing rubric (See Appendix G)
				prompt	<ul> <li>bersuasive</li> <li>writing.</li> <li>6. Students</li> <li>revise and edit</li> <li>the first draft</li> <li>of a</li> <li>persuasive</li> <li>writing.</li> <li>7. Students</li> <li>compare the</li> <li>draft with</li> <li>their</li> </ul>	persuasive paragraph of 200 words giving your opinion toward the advertisement that you have watched from YouTube or on Facebook.	

					classmate.		
			Online: Self- writing	Handout: Writing prompt Line Blog	8. Students construct the first draft of SWU hot issue online forum.	Write a persuasive paragraph giving your opinion toward the issues on the campus and post it in web blog.	Persuas- ive writing rubric (See Appen- dix G)
4(3)	Persuasive writing: Write a forum about SWU	g: forum a	Face-to-face: Modeling the text	M <i>11122</i> -	1. Students tell the writing process of a persuasive writing.	-	Observati on
			Face-to-face: Modeling the text	Online discussion forum (Pantip)	2. Students identify the features of the online forum.	Identify the organization and features of the text.	Observa- tion
		จ <i>า</i> <b>С</b> нบ	Face-to-face: Collabora- tive writing	Students' persuasive paragraph	<ol> <li>Students tell the process of how to construct an online forum.</li> <li>Students conduct the peer review.</li> <li>Students revise and give feedback of their peers' work.</li> <li>Students revise and edit the first draft of the persuasive writing.</li> </ol>	Peer review Revising and editing the draft	peer review
			Online: Self- writing	Pantip Facebook	7. Students compose an online discussion forum and post it on Facebook.	Write an persuasive paragraph giving your opinion toward the given issues and persuade them to study at SWU on the campus and post it in Pantip.com	Persua- sive writing rubric (See Appendix G)

#### **APPENDIX C: Sample Lesson Plans**

#### **Unit 3: Narrative writing**

**Lesson 1**: An Urban Legend (Modeling the Narrative Writing)

- **Overview:** Students will learn about narrative organization, and sensory and emotional details.
- **Duration**: 3 hours
- Topic: My Urban Legend

Participants: 35 first year English major students

**Objectives:** Terminal objective

Students will be able to write narrative paragraphs to describe the sensory and emotional situations in their lives.

#### **Enabling** objectives

Students will be able to:

- Recall and describe about the background for an event and the story of events in their lives.
- Brainstorm and outline the story of events in their lives.
- Identify the rhetorical focus of narrative organization: topic sentence, supporting sentences, and concluding sentences.
- Apply sensory and emotional detail to the story of events in their lives.
- Create the narrative paragraph using the simultaneous events (meanwhile, while, at the same time that) and use order of events (first, second, third, after that, eventually, afterwards, next, then, soon, later, and finally.)
- Apply the criteria to peer-edit their narrative paragraphs.
- Revise their narrative paragraphs.

Background	Present simple tense
knowledge :	Present perfect tense
	Present continuous tense
	Past continuous tense
Materials:	- Access to Facebook

	- Worksheet					
	- Online discussion board					
	- Passage: Elisa Day, The Choking Doberman					
	- Peer Editor's Questions					
<b>Evaluation</b> /	Scoring Rubrics					
Assessment:						
Role:	Teacher - Discussion leader					
	Students - Student and Summarizer					
Teaching Pro	cedure:					
* Students form	a group of five.					
	Face-to-face					
Modeling the s	pecific text					
Role: Teache	er – Discussion leader					
Studen	ts - Student and Summarizer					
1. Teacher le	eads the discussion about the					
haunting s	situation and asks the students					
using questions.						

- Powerpoint

Have you ever experienced the T: haunting situation before?

S: (Various answers) LONGKORN

- T: What had happened?
- S: (Various answers)

- T: Can you recall your story?
- S: (Various answer)
- T: Can you tell your story about that haunting situation?
- S: (Give some sample of their story)
- Teacher introduces the topic of the lesson. 2.
  - T: Our today's topic is about how to

Online

narrate the story.

Does anyone know what narrative writing is?

- S: It is a writing that tells a story. The writer tells a story that set the background, describes, and comments the event.
- T In this unit, you will write a narrative paragraph that tells an urban legend.Do you know what urban legend is?
- A ghost story. S1:
- A hunted story. S2:
- A mysterious story.
- T: An urban legend is a form of modern folklore with fictional stories often rooted in local popular culture.
- Teacher shows the students the sample narrative writing: Elisa Day

### หาลงกรณ์มหาวิ

There is a legend about the beautiful woman whose dead is mysterious. In medieval Europe, there apparently lived a young woman named Elisa Day, whose beauty was like that of the wild roses that grew down the river, all bloody and red. One day, a young man came into town and instantly fell in love with Elisa. They dated for three days. On the first day, he visited her at her house. On the second day, he brought her a single red rose and asked her to meet him where the wild roses grow. On the third day, he took her down to the river-where he killed her. The horrible man supposedly waited till her back was turned, then took a rock in his fist, whispering, "All

Teacher posts the sample narrative writing: Elisa Day on Facebook, and tell them to upload it for doing the activities. beauty must die<sup>••</sup>—and with one swift blow, he killed her instantly. He placed a rose between her teeth, and slid her body into the river. He has disappeared. Some people claim to have seen her ghost wandering the riverside, blood running down the side of her head, a single rose in her hand. Elisa was killed because of love and trust.

- Teacher asks the students read the text.
   Then teacher teach the students about the narrative paragraph organization.
  - T: A paragraph has three parts that are; the topic sentence that explains about the topic, the supporting sentence that explains and gives examples about the topic, and the concluding sentence that summarizes the main point.

Teacher asks the students to analyze the events from the story.

- T: Which sentence in the reading text is a topic sentence?
- S: The first sentence.
- T: What does it say?
- S: There is a legend about the beautiful woman whose dead is mysterious.
- T: What does this sentence tell you?
- S: It tells me that I am going to read the story of the dead woman.
- Teacher checks the students' understanding towards the text.
  - T: What words does the writer use to order the events in the story?
  - S: One day, On the first day, On the

second day, On the third day,

- T: What words does the writer use to describe Elisa?
- S: Beautiful.
- Teacher shows the PowerPoint on the screen and asks the students to number the order in which the events occurred.

a. The man killed Elisa.
b. The man took Elisa down to the
river.
c. The man came into the town and
fell in love with Elisa,
d. The man brought her a rose.
e. The man came into her house.

- T: Which situation occurred first?
- $S: \quad C \mathrel{E} D \mathrel{B} A$
- Teacher checks the students understanding by showing the answers on the PowerPoint.
  - T: In the concluding sentence, the writer explains what have happened after the death of Elisa. Which sentence best

describes the situation?

a.	All beauty must die.
b.	Elisa was killed because of love and
	trust.
C.	Some people claim to have seen her
	ghost wandering the riverside.
d.	Elisa's beauty was like that of the wild
	roses.
S:	Sentence B

253

- T: When did the story take place?
- S: In the past.
- T: What grammar the author used to narrate the story?
- S: Past tense.
- T: How do you use past tense?
- S: When we talk about the action that occurred in the past.
- T: Can you give me example of past tense form?
- S: Was, had, went, walked, etc.
- T: Teacher asks the students to work in a group of 4-6 students. Teacher give a set of topic cards to the students that the students need to take in turn pick up the card form the top of pile to talk about the story related to the topic on the card. The other students ask the questions to the speaker to get the person speak more. Then, the students take turn.
- 9. Teacher asks the students to analyze the transitional signals in the text.

Teacher posts the useful links for the students to learn about the transition signal on Facebook and Line application.

http://www.readingrockets.org/con tent/pdfs/transition%20words.pdf

http://grammar.yourdictionary.co m/style-and-usage/list-transition-

#### words.html

Teacher asks the students to study the transition signal and give comments on Facebook.

- T: Can you find the transitional signal in the paragraphs? What are they?
- S: (On the first day, Then, etc.)
- T: You may find the other transitional signals in the Edmodo.Can you tell me why we have to use the signal words?
- S: To tell the order of events in the story.
- 10 Teacher asks the students to stand in circle
  and make up a story of the day. Each
  student must make one sentence and start
  the sentence with the transition signal. For
  example:
  - S1: On the first day I come to SWU, I was very nervous.
  - S2: Then, I felt more relax when I met my new friends.

Last S. Finally, we become a friend in crime from then.

- Teacher randomly selected the students by
   to report to the class about the transition signals that were used in the story of the day.
- 12 Teacher asks the students to analyze therhetorical focus.
  - T: With your group, read the passage again and discuss what information is

included in each paragraph. Fill in the
given worksheet.
Narrative Organization
Topic sentence
Supporting sentence
Concluding sentence
S: (work with their group and analyze the
rhetorical structure of the narrative
organization. Then, they present and
compare to their classmates.)
Expected answer
Narrative Organization
Topic sentence
- The topic sentence tells the reader what
- The topic sentence tells the reader what the story will be about.
- The topic sentence tells the reader what the story will be about. - It may also tell when and where the story
- The topic sentence tells the reader what the story will be about.
- The topic sentence tells the reader what the story will be about. - It may also tell when and where the story
<ul> <li>The topic sentence tells the reader what the story will be about.</li> <li>It may also tell when and where the story took place.</li> </ul>
<ul> <li>The topic sentence tells the reader what the story will be about.</li> <li>It may also tell when and where the story took place.</li> <li>The topic sentence should capture the</li> </ul>
<ul> <li>The topic sentence tells the reader what the story will be about.</li> <li>It may also tell when and where the story took place.</li> <li>The topic sentence should capture the reader s interest.</li> </ul>
<ul> <li>The topic sentence tells the reader what the story will be about.</li> <li>It may also tell when and where the story took place.</li> <li>The topic sentence should capture the reader's interest.</li> <li>Supporting sentence</li> </ul>
<ul> <li>The topic sentence tells the reader what the story will be about.</li> <li>It may also tell when and where the story took place.</li> <li>The topic sentence should capture the reader's interest.</li> <li>Supporting sentence</li> <li>The supporting sentences tell what</li> </ul>
<ul> <li>The topic sentence tells the reader what the story will be about.</li> <li>It may also tell when and where the story took place.</li> <li>The topic sentence should capture the reader's interest.</li> <li>Supporting sentence</li> <li>The supporting sentences tell what happened.</li> </ul>

the writer saw, heard, smelled, or tasted.

- Supporting sentences also tell about the

writer's feeling during the events.

#### **Concluding** sentence

- The concluding sentence wrap up the story.

- The concluding sentence may include a comment about why the experience was important or what the writer learned from the experience.

13 Teacher asks students to use their
smartphones to look online to find more example of urban legend.

Teacher shared one example of the online urban legend beforehand.

Students surf the internet finding

- the example of the narrative
- writing. The suggested websites are:

http://listverse.com/2013/06/12/10-

creepy-urban-legends-from-

around-the-world/

Binahttp://www.cracked.com/article\_1

5628\_the-5-creepiest-urban-

legends-that-happen-to-be-

#### true.html

Sample narrative paragraphs

The Choking Doberman This urban legend comes from Sydney, Australia, and features a bizarre story regarding a choking Doberman dog. One night, a couple who had been out for a few too many drinks came

## จุฬาลงกรณ์มหาวิทย Chulalongkorn Univ

- 11 Teacher asks the students to report the
- finding and share their finding online.

Then, the teacher shows the examples on 12

home to find their dog choking in the living room. The man panicked and fainted, but the woman decided to call her old friend, a vet, and arranged to drop the dog off at the vet clinic. After dropping off the dog, she decides to go home and get her husband into bed. It takes her a while to do this, and in the meantime, the phone rings. The vet screams hysterically that they need to get out of the house immediately. So without any clue as to what's going on, the couple leave the house as quickly as possible.

As they come down the stairs, several policemen run up to meet them. When the woman asks what the problem is, a policeman gently tells her that the dog was choking on a man's finger. A burglar must still be present in their home. Soon enough, the former owner of the finger is found unconscious in the bedroom.

- T: "As you can see, a narrative is story writing. The writer tells the story that sets the background of an event, describe and comment the event. When you write a story, you write the events in the order using time signal."
- 13 Teacher asks students in small groups to summarize the concepts of the topic sentence of the narrative paragraph.
  - T: What is the topic sentence?
  - S: "The topic sentence of the narrative paragraph usually tells the reader what the story will be about, or it may tell where and when the story takes place. It should capture the reader's interest."
- 14 Teacher asks the students in the same group
  to identify the concepts of the supporting sentences of the narrative paragraph.
  - T: What are the supporting sentences?
  - S: "The supporting sentences of the narrative writing tell what happened. It explains the sequence events. It includes sensory details such as what the writer saw, heard, smelled, or tasted, also the writer's feeling.
- 15 Teacher asks the students in the same groupto explain the concepts of the concludingsentence of the narrative paragraph:
  - T: What is the concluding sentence?

S: "The concluding of the narrative

writing wraps up the story. It includes a comment why the story is important or what the writer or reader learned from it."

- 16 Teacher selects one urban legend, and
  - asked the students to do the activities together.

#### Example

A child who woke during the night would frequently hold her hand out to her dog to lick so she would go back to sleep. One night, she was awakened multiple times by what sound like a dripping faucet. Each time she awoke, she put her hand down for her dog to lick. When morning came, she went into the bathroom to find out what was causing the dripping. In the shower, she discovered her dog hanging from the curtain rod, with his blood dripping into the drain. When she returned to her room, she discovered a note which read, "Human can lick, too".

- T: Can you find the topic sentence in this story?
- $S{:}\ No.$
- T: What should be the best topic

sentence?

- S: There is a scary story of the girl with her beloved dog that died strangely.
- T: Can you find the concluding sentence in this story?
- $S:\quad No.$
- T: What should be the best concluding sentence?

261

- S: The dead of the girl's dog is mysterious, so as the things that licking her hand at night.
- 17 Teacher asks the students to work in pairs and look through the online example that they have shared online again, and figure out whether it has a topic sentence, the supporting sentences, and concluding sentence or not. Then, teacher tells the students to fill in the missing part of the paragraph.
- 18 Teacher tells the students that in order to write a narrative paragraph the writer should include the sensory details and the emotional details of the writing in order to give the reader the better picture of the writing.

Teacher explains and gives example of each detail.

- T: Look at the following example, and tell me what the sensory details are.
  - My teeth were chattering and my legs felt like jelly.
  - I could smell the aroma of the roses in the garden.
  - This soup taste so good like the food from heaven.
  - I could hear a loud noise of the crash at the back of the school.

Sensory details give information about S:

Students share their selected creepy urban legend with the additional of topic sentence and concluding sentence online. Other students give comments on the peers, works. how something looks, tastes, smells, feels, and sounds.

- T: Look at another set of example, and tell me what the emotional details are.
  - I feel so happy like I never ever happy before.
  - The movie gives me such a miserable feeling.
  - The sight filled me with excitement."
- S: Emotional details help readers understand the writer's feeling.
- 19 Teacher asks the students to practice analyzing the sensory and emotional details.
  - T: With your group, read the sentences below and discuss whether it is sensory or emotional details. Write S next to the sentences that have sensory detail. Write E next to the sentences that have emotional details.

-	
	1. The morning mist brought in the
	smell of the ocean.
	2. We were very nervous, so we called
	the police.
	3. I had never felt such happiness.
	4. The dates were sticky and sweet,
	and they were delicious with the hot,
	bitter tea.
	5. I felt a sharp pain in my ankle, and I

		recognized the sting of jellyfish.
	T:	Can you tell me what the answer for
		item 1 is?
	S:	It's sensory detail, so I put S in the
		space.
	T:	What makes you think that?
	S:	The words "smell of the ocean."
	T:	Very good.
		Answer:
		1. S 2. E 3. E 4. S 5. S
<u>Col</u>	laboı	rative writing
Rol	le: ′	Teacher – facilitator
		Students – group member and writer
20	Tea	cher asks the students to analyze and
	brai	instorm the ideas.
	T:	Work in small group and think about
		the time you face the hunted situation.
		Complete the chart with detail about
		what happened before, during and
		after the situation.
		Haunted situation Before During After
		o was there?
		at happened?
		w did you feel?
	T:	Tell your friends about your haunted

situation by using the data in the table?

S1: (Presentation)

- S2: (Presentation)
- 21 Teacher tells the students that they have to practice writing their own narrative

paragraph by using :

- •The narrative paragraph
- organization: topic sentence,
- supporting sentence, and concluding
- sentence
- $\boldsymbol{\cdot} \text{Past tenses}$
- Sequence words to tell the order of events
- The sensory and emotional details
- 22 Teacher gives the students the writing instruction. Students are asked to work in pair to write a short narrative paragraph of 150 – 200 words about their haunted situation that they have ever faced in their life.

#### Instruction

#### Directions:

Select one photo in your mobile phone, and arite a narrative paragraph of 150 – 200 words by telling the urban legend based on your selected photograph. Use sensory and emotional details to help the reader understand what your experience and how you feel. Also, tell what you learn from that experience.

In your paragraph you should include:

- The narrative paragraph organization: topic sentence, supporting sentence, and concluding sentence
- Past tenses
- Sequence words to tell the order of

events

- The sensory and emotional details
- 23 Students outline the order of events and information.
- <sup>24</sup> Students then work with other pairs and give the peers a comment using peer review's questions.

T: For this peer review, you will be working in a peer review in pair. The pairs will review the papers of the other pairs.Review the papers of your peers, by completing the peer review's form.

#### Peer Review's Questions

- Does the paragraph include the topic sentence?
   From the topic sentence, do you have a clear picture of where the paper is going?
- 2. Does the paragraph provide specific arguments, examples, or illustrations supporting the topic sentence?
- 3. Does the paragraph use the **RN OTIVERS** appropriate grammar structure for this type of writing?
- 4. Does the paragraph use the appropriate vocabulary for this type of writing?
- 5. Does the paragraph include the concluding sentence?
- 6. Does the paragraph include the topic?
- 7. Is it a good topic for this paragraph?

#### Self-writing

Teacher's role: facilitator Student's role: writer

1. Students visits Facebook in order to download the online task's direction that students are required tell a story about the urban legend that they have heard when they were young. Students work independently out of the class time to integrate the knowledge from the modeling the specific text stage lesson and the comments from peers to compose their individual paragraph. Then, the students write a narrative paragraph telling their classmate about their well-known urban legend. Teacher posts the instruction on 2. Facebook.

## จุฬาลงกรณมหาวทย HULALONGKORN Univ

## Instruction

Write a narrative paragraph of 150 – 200 words about urban legend that you have heard when they were young. Use sensory and emotional details to help the reader understand what your experience and how you feel. Also, tell what you learn from that experience.

In your paragraph you should

include: • The narrative paragraph organization: topic sentence, supporting sentence, and concluding sentence • Past tense • Sequence words to tell the order of events • The sensory and emotional details • The vocabulary from the given models 3. Teacher posts the peer feedback's questions on Facebook. Teacher asks the students to share 4. their work in the Facebook group (EN131 GWIMBLE). The students are allowed to give comments on the classmate's paragraph. Teacher gives the students 5. comments and allows the others students to give comments on their classmates' work. Teacher asks the students to look at 6.

Teacher asks the students to look at the post of their peers and ask the students to select the story that they like the most, and then give feedback or share their experience or feeling in the comment's box.

## Unit 2: Narrative writing

Lesson 2: The urban legends in the classroom

Overview:	Students will learn the narrative writing process.
Duration:	3 hours
Topic:	The urban legends in the classroom
Participants:	35 first year English major students
Objectives:	Terminal objective
	Students will be able to write narrative paragraphs to describe the
	sensory and emotional situations in their campus, urban legend.
	Enabling objectives
	- Students will recall and describe the rhetorical focus of narrative
	organization topic sentence, supporting sentences, and concluding
	sentences.
	- Students will analyze the characteristics and features of a narrative
	paragraph.
	- Students will write an outline of a narrative writing
	- Students will construct the first draft of the narrative writing
	- Students will be able to apply the criteria to peer-edit their narrative
	paragraphs.
	- Students will be able to revise their narrative paragraphs.
	- Students will be able to construct the first draft of the university's
	urban legend.
Background	Present simple tense
knowledge :	Present perfect tense
	Present continuous tense
	Past continuous tense
Materials:	- Access to Facebook
	- Powerpoint
	- Worksheet
	- Students' Facebook post

**Evaluation**/ Scoring Rubrics

#### Assessment:

**Role**: Teacher – Discussion leader

Students - Student and Summarizer

#### **Teaching Procedure:**

\* Students form a group of five.

Face-to-face

Collaborative writing

- Role: Teacher Discussion leader Students – Student and Summarizer
- Teacher randomly selects five posts of the original version of the students, urban legend on Facebook and shows them on the screen.
- 2. Teacher asks the students in class to look at their peers. Facebook post and asks the students to tell the characteristics and the language features of their peers. Facebook post.
  - T: What are the narrative writing **PN UNERSITY** organization?
  - S: A kind of writing that narrates or tells the story.
  - T: What are the words that the writers<sup>•</sup> use to order the sequence of the story?
  - S: The writer uses transition signals
  - T: Can anyone give me the examples of signal words?
  - S1: First,

Online

- S2: After that,
- S3: Eventually,
- S4: Finally,
- T: According to your peers<sup>,</sup> Facebook post, can you give the examples of the sensory details?
- S: (Give some sample of the sensory details based on the class<sup>,</sup> urban legend.)
- T: According to your peers Facebook post, can you give the examples of the emotional details?
- S: (Give some samples of the emotional details based on the class urban legend.)
- Teacher asks each student to vote for the best post of the day.
  - T: Which should be the urban legend Instagram post of the day?
  - S: (Vote for the best post)

. . . . .

- T: The urban legend post of the day is
- Teacher tells the students that they have to construct their urban legend related to the classroom.

#### Prewriting

Role: Teacher's role - discussion leader and

facilitator

Student's role - summarizer and writer

6. Teacher asks the students to surf the internet to find the example of the urban

Students log on to the Facebook to vote for the best post of the day.

legend related to the classroom context and then identify the characteristics and language features of it. Teacher asks the students to answer the questions about the sample models.

- T: What is the title of the story?
- S: (Various answers)
- T: Which sentence tells you the topic? What is it called?
- S: First sentence and it is called a topic sentence.
- T: Can you find the transitional signal in the paragraphs? What are they?
- S: (Various answers)
- T: How many tenses are there in the sample paragraphs?
- S: (Various answers)
- T: How does the writer end a story?
- S: By writing a concluding sentence that includes a comment why the story is important or what the writer or reader learned from it."

## Teacher tells the students that in order to compose the urban legend successfully; they need to work through the stages of prewriting, writing the first draft, editing, writing the final draft, and publishing.

- Teacher tells the students that in students can write the outline in order to brainstorm their idea. Teacher shows the example of the paragraphs outline on the screen.
  - T: To form an outline, you need to use a

#### **/ERSITY**

Teacher posts the information about the stages of prewriting, writing the first draft, editing, and writing the final draft on Facebook. (Handout) listing technique to get your ideas and then you have to edit your list to get rid of the unnecessary or the irrelevance ideas.

- 9. Teacher asks students to use their smartphone to find more example of the paragraph outline. Then, students tell the class about the example that they can find online.
- 10 Teacher tells the students to work in a small group of 3 – 4 students to make an outline of their classroom urban legend according to the following prompt.

Write a narrative paragraph of 200 words telling the urban legend about the classroom. It can be the story of the classroom objects, teacher and students, or the weird situation occurs in the classroom.

- In your paragraph you should include:
  - The narrative paragraph organization: topic sentence, supporting sentence, and ORN UNVERSIT concluding sentence
  - Past tense
  - Sequence words to tell the order of events
  - The sensory and emotional details

11 Teacher tells the students that they can download the writing instruction and outline template on Facebook.

Students surf the internet to find the examples of the paragraph outline.

Teacher uploads the writing instruction and outline template on Facebook.

1.

2.

Students download the writing instruction and outline template

- 12 After the students finish their outline,
  teacher asks them reread the outline to edit their list by crossing out their unimportant ideas.
- 13 Teacher tells the students to create an outline on the separate sheet of paper, and present it to the class for the teacher and peer's comment.

Writing the first draft

- Role: Teacher's role facilitator Student's role - writer
- 14 After the teacher's approval, teacher tells the students to write the first draft of their short tale (200 words) based on their outline.

#### Editing

- 15 When the students finish their first draft, exchange the paper with the other group and give each other feedback using the peer review.
- 16 Teacher tells the students to look at the students to consider their peer's feedback and revise their work.
- 17 Students share their revised first draft with the classmate. Teacher motivates the students to give their friends comments.
- 18 Teacher tells the students to vote for the best classroom's urban legend.
  - T: Which story should be the best classroom urban legend?
  - S: (Vote for the best urban legend)

2.

## จุฬาลงกรณ์มหาวิทย Chulalongkorn Univ

- 19. Teacher asks the students to publish the group's work paragraph on Facebook, and allowed other students to comment on the work online. <u>Self-writing</u>
- Students visit the Facebook in order to download the prompt, the tasks outline, and study the example of the tasks.
  - Students work independently out of the class time to write an urban legend of the university based on the prompt given.

Surf on the internet to find the information about the university for example: the university history, the university building, the university staff, places and etc. Then, select information of the university that you think it is interesting to write a narrative paragraph of 200 words telling the urban legend about the university.

In your paragraph you should include:

- The narrative paragraph organization: topic sentence, supporting sentence, and concluding sentence
  - Past tenses

Sequence words to tell • the order of events The sensory and emotional details 3. Students follow the stages of listing, outlining, and first drafting. When they finish their first draft teachers asks the students to share their first draft on their Facebook. Teacher allows the others 4. students to give comments on their classmates' work. .....END OF THE LESSON PLAN



## Unit 2: Narrative writing

Lesson 3: The u	iniversity urban legends			
<b>Overview</b> :	Students will learn the narrative writing process.			
Duration:	3 hours			
Торіс	The SWU urban legends			
<b>Participants</b> :	35 first year English major students			
Objectives:	Terminal objective			
	Students will be able to write narrative text. <i>Enabling objectives</i>			
	- Students will recall the writing process of a narrative writing.			
	- Students will identify the features of the Story bird's pictures book.			
	- Students will revise and give feedback of their peers' work.			
	- Students will revise and edit the first draft of the process writing.			
	- Students will construct the online narrative writing via story bird.			
Background	Present simple tense			
knowledge :	Present perfect tense			
	Present continuous tense			
	Past continuous tense			
Materials:	- Access to Facebook			
	- Powerpoint			
	- Worksheet			
	- Students' Facebook post			
	- Presentation program: e.g. Story bird, Emaze, and etc.			
	- Peer Editor's Questions			
<b>Evaluation</b> /	Scoring Rubrics			
Assessment:				
Role:	Teacher – Discussion leader			
	Students - Student and Summarizer			

### **Teaching Procedure**:

\* Students form a group of five.

#### Face-to-face

Collaborative writing

**Role**: Teacher – Discussion leader

Students - Student and Summarizer

- Teacher asks the students in class to describe the steps of narrative writing processes.
  - T: What are the steps of the narrative writing process?
  - S: Outlining, First drafting, Revising, Editing, and Final draft.
- Teacher asks 2 3 students to share their attitude towards the writing steps
  - T: What is your attitude toward the writing steps?
  - S1: (Various answers)
  - S2: (Various answers)
  - S3: (Various answers)

Modeling the text: The online story book

- Role: Teacher's role discussion leader Student's role - student and summarizer
- 3. Teacher tells the students that on the online instruction session the students will be asked to construct their urban legend using the presentation program. The example that is introduced in this is the Story bird.

Students go to <u>www.storybird.com</u>, then the teacher asks the students to join the classroom.

Online

277

Plan ahead for your spring fundraiser With every parent purchase of student work, you'll rec See how		an Hard La April 1
Classes Blog		
GWIMBLE *	Review Students	Assignments Fun
Add or inv	the students Watch a how-to video.	
Review Stories Moderate Comments		
You	have no items to review.	
storybird studio: creative tools for educators. Storybird	now-to videos and info About Storybird (vid	leo) Shareable res

Teacher shows the students the sample 4. work of the story bird and the characteristics of the story bird.

#### Peer-feedback

- Teacher's role facilitator Role: Student's role - writer
- Teacher shows the students a sample of the 6. students' first draft that the teacher has revised and gave feedback, and tells the students that they have to revise and give feedback to their peers' first draft of the University urban legend.
- Teacher shows one more example of the 7. students work and asks the students to give the peer feedback to their peers' work.
- The students will be working in a peer 8. review in pair. Each person in the pairs will review the papers of the other people in the pairs. Review the papers of your peers, completing this form for each paper.

#### Peer review's questions

- 1. Does the paragraph include the topic? Is it a good topic?
- 2. Does the paragraph include the topic sentence?

The teacher allows the students' to complete 2-3 slides shows using Story bird.

- Teacher uploads the peer 1. feedback form on Facebook. Students download the peer
  - feedback form on Facebook.

2.

- 3. From the topic sentence, do you have a clear picture of where the paper is going?
- 4. Does the paragraph provide specific arguments, examples, or illustrations supporting the topic sentence?
- 5. Does the paragraph use the appropriate grammar structure for this type of writing?
- 6. Does the paragraph use the appropriate vocabulary for this type of writing?
- 7. Does the paragraph include the concluding sentence? From the concluding sentence, do you have a clear picture of what the whole paragraph is about?

#### Editing

9. When the students finish their peer review, teacher tells the students to look at the students to consider their peer's feedback and revise their work.

## จุฬาลงกรณ์มหาวิท Chulalongkorn Un

#### Self-writing

- 1. ER Students visit the Facebook in order to download the prompt, the tasks outline, and study the example of the tasks.
- Students work independently and create their story book using the Story bird or other presentation program based on the their revised first draft based on the following situation:

Surf on the internet to find

the information about Srinakharinwirot University for example: University history, University building, University staff, University students, places and etc.

Then, select a piece of information of Srinakharinwirot University that you think it is interesting to write a narrative paragraph of 250 words telling the urban legend about the university.

In your paragraph you should include:

- The narrative paragraph organization: topic sentence, supporting sentence, and concluding sentence
- Past tense
- Sequence words to tell the order of events
- The sensory and emotional details



#### **APPENDIX D:** The students writing tasks

#### **GWIMBLE**

#### **Unit 1: Procedural writing**

#### Lesson 1: Modeling the procedural text

#### **Directions:**

Write a process paragraph of 150 - 200 words. Describe the steps for making your signature dish especially for your beloved one. Try to think of three or four steps that describe the process. Describe how to cook your signature dish, explain why you decide to cook that dish, what ingredients are needed, and who is it for.

In your paragraph you should include:

• The topic of your paragraph

Macine &

- The process paragraph organization: topic sentence, supporting sentence, and concluding sentence
- Imperative sentences
- CHULALONGKORN UNIVERSITY
- *Time-order transition signals or listing-order transition signals.*

Share your work on the Facebook group (EN131 GWIMBLE)

Due date: August 26, 2016.

#### **Unit 1: Procedural writing**

#### Lesson 2: Collaborative writing

#### **Directions:**

Form a group of 3-5 students and ask your friend on Facebook about their most favorite ingredient (one each) for cooking. Then, write a process paragraph of 150-200 words to describe the steps for cooking a dish from the ingredients that your friends mentioned. Try to think of four or five steps that describe the process. Describe how to cook your selected dish, explain why you decide to cook that dish.

In your paragraph you should include:

- The topic of your paragraph
- The process paragraph organization: topic sentence, supporting sentence, and concluding sentence
- Imperative sentences
- *Time-order transition signals or listing-order transition signals.*

Share your work on the Facebook group (EN131 GWIMBLE)

Due date: September 5, 2016.

#### **Unit 1: Procedural writing**

Lesson 3: Self-writing

#### **Directions:**

You are living alone at the SWU dormitory with 50 baths left in your pocket. Your mom is going to give you some money in the next five days. Your friends and roommates are all at their home. So, it is the time that you have to survive by your secret cooking for yourself for the next five days from only one menu.

Think about 3-5 special and cheap ingredients that you can find in SWU or in your dormitory for cooking this budget dish (It should not cost more than 50 baht). Then, write a process paragraph of 200-250 words to describe the steps for cooking a dish from the ingredients form your selected paragraph.

Try to think the steps that describe the process. Describe how to cook your selected dish, explain why you decide to cook that dish.

In your paragraph you should include:

- The topic of your paragraph
- The process paragraph organization: topic sentence, supporting sentence, and concluding sentence
- Imperative sentences
- *Time-order transition signals or listing-order transition signals.*

Share your final work on the Facebook group (EN131 GWIMBLE)

Due date: September 12, 2016.

#### **Unit 2: Descriptive writing**

#### Lesson 1: Modeling the descriptive text

#### **Directions:**

Choose the topic from the list on page 2 and write a descriptive paragraph of 150 - 200 words. Describe the place that is special for you as one of the memorable places in Thailand in details. Where is it? What do you like most about it? What feeling and memories associated with the place?

In your paragraph you should include:

- The topic of your paragraph
- The process paragraph organization: topic sentence, supporting sentence, and concluding sentence
- Sensory and Specific details
- The picture of the place you describe
- The outline and first draft of your work.

Share your work on the Facebook group (EN131 GWIMBLE)

Due date: September 16, 2016.

#### **Unit 2: Descriptive writing**

Lesson 2: Collaborative

#### **Directions:**

You are the winner of the Mr. and Mrs. District contest, and you are assigned by the district-chief officer to promote tourism in the district. Write a descriptive paragraph of 150 - 200 words. Describe the selected place that is worth visiting in the district except SWU. Where is it? Why do you think it is the best place to visit? What feeling associated with the place?

In your paragraph you should include:

- The topic of your paragraph
- The process paragraph organization: topic sentence, supporting sentence, and concluding sentence
- Sensory and Specific details
- The picture of the place you describe
- The outline and first draft of your work.

Share your work on the Facebook group (EN131 GWIMBLE)

Due date: September 23, 2016.

#### **Unit 2: Descriptive writing**

Lesson 3: Self-writing

#### **Directions:**

You are the president of the university. You have just finished developing the University landscape. Write a descriptive paragraph of 150 - 200 words describe how the university looks like. Why did you develop the campus atmosphere as you planned? How did you feel about the work you have done?

In your paragraph you should include:

- *The topic of your paragraph*
- The process paragraph organization: topic sentence, supporting sentence, and concluding sentence
- Sensory and Specific details
- Spatial order
- The photos of the place you describe
- The outline and first draft of your work

Share your work on the Facebook group (EN131 GWIMBLE)

Due date: October 3, 2016.

#### **Unit 3: Narrative writing**

#### Lesson 1: Modeling the narrative text

#### **Directions:**

Write a narrative paragraph of 150 - 200 words about the urban legend that you have heard when they were young. Use sensory and emotional details to help the reader understand what your experience and how you feel. Also, tell what you learn from that experience.

In your paragraph you should include:

- The topic of your paragraph
- The process paragraph organization: topic sentence, supporting sentence, and concluding sentence
- Sensory and Emotional details
- Your own photograph
- CHILLALONGKORN UNIVERSITY
- The outline and first draft of your work

Share your work on the Facebook group (EN131 GWIMBLE)

Due date: October 17, 2016.

#### **Unit 3: Narrative writing**

#### Lesson 2: Collaborative writing

#### **Directions:**

Write a narrative paragraph of 200 words telling the urban legend about the classroom. It can be the story of the classroom objects, teacher, and students, or the weird situation occurs in the classroom.

In your paragraph you should include:

- The topic of your paragraph
- The narrative paragraph organization: topic sentence, supporting sentence, and concluding sentence
- Sequence words to tell the order of events
- The sensory and emotional details
- Your own photograph
- The outline and first draft of your work

Share your work on the Facebook group (EN131 GWIMBLE)

Due date: October 24, 2016.

#### **Unit 3: Narrative writing**

#### Lesson 3: Writing a final draft

#### **Directions:**

Surf on the internet to find the information about the university for example: University history, University building, University staff, University students, and etc.

Then, select a piece of information about the university that you think it is interesting to write a narrative paragraph of 250 words telling the urban legend about the university.

In your paragraph you should include:

- The topic of your paragraph
- The narrative paragraph organization: topic sentence, supporting sentence, and concluding sentence
- Sequence words to tell the order of events
- The sensory and emotional details
- Your own photograph
- 6 Tour own photograp
- The outline and first draft of your work

Share your work on the Facebook group (EN131 GWIMBLE)

Due date: October 31, 2016.

#### Unit 4: Persuasive writing (SWU urban legend)

Lesson 1: Modeling the persuasive text

#### **Directions:**

Surf on the internet to find the discussion forum on Pantip that you are interested in.

Write a persuasive paragraph of 250 - 300 words giving your opinion on the selected issue on Pantip and post it on Facebook.

In your paragraph you should include:

- *The topic of your paragraph*
- The persuasive paragraph organization: topic sentence, supporting sentence, and concluding sentence
- Opinion transitions
- Your own photograph
- o url of the selected discussion forum (Pantip)
- The outline and first draft of your work

Share your work on the Facebook group (EN131 GWIMBLE)

Due date: November 7, 2016.

#### **Unit 4: Persuasive writing**

Lesson 2: Collaborative writing

#### **Directions:**

Surf on the internet to find the advertisement that you are interested in. Choose one advertisement (from YouTube or Facebook), then write a persuasive paragraph of 250-300 words giving your opinion toward the advertisement.

In your paragraph you should include:

- *The topic of your paragraph*
- The persuasive paragraph organization: topic sentence, supporting sentence, and concluding sentence
- Opinion transitions
- Modal verbs
- Opinion clauses (reason, contrast, result)
- CHULALONGKORN UNIVERSITY
- Your own photograph
- o url of the selected advertisement
- The outline and first draft of your work

Share your work on the Facebook group (EN131 GWIMBLE)

Due date: November 14, 2016.

#### Unit 4: Persuasive writing

Lesson 3: Self-writing

#### **Directions:**

Read about the problems of the Jones family which are explained on page 180 (in Unit 4 Persuasive writing 2 handout) Surf the internet to explore some information about the departments, the faculties, the course or the activities in your university. Write a persuading paragraph (250 – 300 words) to give advice or persuade

Mr. and Mrs. Jones to send Tom to study at your university.

In your paragraph you should include:

- The topic of your paragraph
- The persuasive paragraph organization: topic sentence, supporting sentence, and concluding sentence
- Opinion transitions
- Modal verbs
- Opinion clauses (reason, contrast, result)
- Your own photograph
- o *url of the selected website*
- The outline and first draft of your work

Share your work on the Facebook group (EN131 GWIMBLE)

Due date: November 21, 2016.

# **APPENDIX E:** The test specifications of the pre and post-test of English writing ability and thinking skill

In this study, the construct of the test will be set-based on the list of the students<sup>-</sup> writing knowledge and competence (Bachman and Palmer, 1996: Weigle, 2002). On the other hand, the test will be developed according to the revised Bloom's taxonomy, namely remembering, understanding, applying, analyzing, evaluating, and creating action verbs to evaluate the students<sup>-</sup> thinking skills (Anderson and Krathwohl, 2001). Therefore, the areas of language ability and knowledge, and revised Bloom's taxonomy action verbs are chosen as the constructs of the test.

The test will be developed based on the test specifications framework of Alderson, Clapham, and Wall (1995) as explained below.

#### **Test specification information**

#### **1.1** The purpose of the test

The test aims at examining the writing and thinking ability in English (grammatical knowledge, textual knowledge, functional knowledge, sociolinguistic knowledge, and strategic competence) in various genres (descriptive, narrative, procedural, and persuasive) of the undergraduate English-majored students who are enrolled in the Basic Writing course. The test is a low-stake, achievement, and summative test with the aim of evaluating the students accomplishment at the end of the course. The stakeholders of the test are the students and the instructors of the course. This test is the instrument for diagnosing the students ability to write a paragraph in four genres; specifically descriptive, narrative, procedural and persuasive.

The test will be designed to correlate with the course objectives indicated in the course specification of the EN 131 Basic Writing course. The objectives are as follows:

- 1. The students will be able to recognize patterns, the organization and the process of writing.
- 2. The students will be able to apply the correct use of sentence structures, grammar, mechanics, organizational patterns and the writing process in their expression of ideas.
- 3. The students will be able to write well-organized, coherent and unified paragraphs or short compositions.

#### **1.2 Characteristics of the test takers**

The target of this test is a group of students who are enrolled in the EN 131 Basic Writing course in the first semester of the Academic year 2016. They are thirty-five English-majored students from the Faculty of Humanities at Srinakharinwirot University. The Thirty-seven students are all Thai. They are both male and female first-year students. This course is offered as a compulsory course.

#### 1.3 Test level

This test will be a summative course, low-stake test. It will be a writing test that is assessed by using the criteria and rubrics designed according to the course and lesson objectives. Therefore, it will be a criterionreferenced test. It is aimed at university students with an intermediate language level.

#### **1.4 Definition of construct**

#### (1) Grammatical knowledge

It includes the knowledge of the vocabulary, grammatical structures, morphology, and syntax based on the rhetorical situations and the writing genres provided. The details are shown below:

- *Knowledge of syntax* The students are able to use the syntactic structure accurately, with the range of general and specific vocabulary needed in each genre.
- *Knowledge of genre* The students are able to analyze the task and write a paragraph by using the knowledge of genre – language used specifically for each genre.
- Knowledge of rhetorical organization The students are able to organize their writing into a paragraph using typical organization: topic sentence, supporting sentences (body), and concluding sentence in each genre, namely: descriptive, narrative, persuasive and explanatory.
- *Knowledge of cohesion* The students are able to include some connections among the information.
- *Knowledge of lexis* The students are able to use the general and specific terms needed in descriptive, narrative, persuasive, and procedural writing.
  - Descriptive: adjectives in descriptive writing
  - Narrative: order of events, the simple past, the past continuous
  - Procedural: linking words associated with reasoning, introducing facts, giving reasons
  - Persuasive: time order signal words, imperative sentences

#### (2) Strategic competence

The students are able to use writing strategies – generating ideas, organizing, revising and editing, and evaluating – to complete the task successfully.

#### (3) Sociolinguistic knowledge

It is the students knowledge of how to use the language appropriately in different situations.

#### (4) Thinking skills

The students are able to complete the task assigned by the action verbs of the revised Bloom's taxonomy.

- Remembering: describe, tell,
- Understanding: compare, explain,
- Applying: illustrate 🔾
- Analyze: explain, compare, criticize
- Evaluating: justify, evaluate
- Creating: design

#### **1.5 Content of the test**

#### (1) Organization of the test:

- a. Number of tasks: 3 tasks (3 items) 120 points (40 points each)
- *b. Types of tasks*: writing a short narrative of a past story, explaining the process of cooking some dish and writing an opinion paragraph on a controversial issue.
- *c.* **Response format**: writing a short paragraph of 200 words on a separate answer sheet
- (2) Time allocation: 3 hours
- (3) Length of input data: 3 pages

#### 1.6 Test task details

(1) Score: 60 points (20 points each) for writing ability assessment

60 points (20 points each) for thinking skills assessment

#### (2) Purposes:

- a. To evaluate the test takers' ability to write in four genres, namely: descriptive, narrative, procedural, and explanatory.
- b. To evaluate the test takers' ability to use the lower-order and higherorder thinking skills of the revised Bloom's taxonomy
- (3) Items: 3 items (no. 1 3)
- (4) Tasks:
  - a. Task I

This test requires the students to write in the procedural and descriptive genres. They will be required to write a short paragraph of 150 - 200 words by following the prompt given in the test.

b. Task II

This test requires the students to write a short explanatory paragraph of 150 – 200 words. They will be required to follow the prompt given in the test.

c. Task III

This test requires the students to write a short narrative paragraph of 150 – 200 words by following the prompt given in the test.

#### (5) Test tasks/ Response formats

This test is a responsive test task that requires the students to write in the written form. The test takers need to perform at a limited discourse level of genre, connecting sentences into paragraph (Brown, 2004).

a. Task I

The first task is to write a descriptive and procedural paragraph. The students will be asked to read a fact file of a celebrity and then also choose the dish that he/she should eat. Then, the students need to write a paragraph describing the food and the steps needed to cook

the dish, and explain why the dish is suitable for their favorite celebrity. The Bloom's taxonomy action verbs that are in this test are described, explain, and design. The lower-order thinking skills and higher-order thinking skills are under the classification of remembering, understanding, evaluating and creating. They have forty minutes to finish the task.

b. Task II

The second task is to write a persuasive paragraph giving an opinion on a controversial situation. The students will be given a short article about the debated issues in Thailand. Students will be asked to read the short article and give their opinion toward it. The Bloom's taxonomy action verbs that will apply in this task are described (understanding), compare (analyze), and state own opinion (evaluating).

c. Task III

The last task is to write a narrative paragraph. The students will be asked to tell a story about their recent trip. The students have to write the answer into the space provided, and also justify what they have learned from the trip. The Bloom's taxonomy action verbs that are used in this test are: tell, what, where, when, which, who, describe the situation (remembering), explain (understanding), tell how (applying), and tell why (evaluating). They have forty minutes to finish the task. Then, the task will be collected by the test proctors.

#### 1.7 Grading Criteria

The criteria used to grade the students<sup>,</sup> writing are the analytic scoring. The grading criteria are based on the test construct details:

grammatical knowledge, textual knowledge, functional knowledge, sociolinguistic knowledge, and strategic competence.

The criteria used for grading the students thinking skills are the analytic scoring. The grading criteria are based on the revised Bloom's taxonomy: remembering, understanding, applying, analyzing, evaluating, and creating.

#### 1.8 Rubric

The criteria used in the writing ability rubric are the written communication, critical thinking and creative thinking value rubrics (The Association of American Colleges and Universities, 2012) with the adaptation of the language function of the paragraph essay.

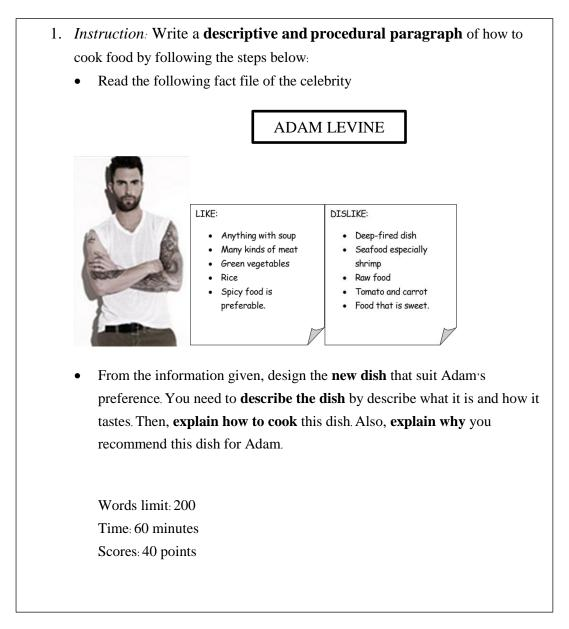
The criteria used in the thinking skills rubric are adapted from the revised Bloom's taxonomy by Anderson and Krathwohl (2001).



## APPENDIX F: The pre-test and post-test of English writing ability and thinking

skills

#### Test items 1 – 3



2. *Instruction:* Write **persuasive paragraph** according to the following comment posted on the online forum:



Posted by Patricia 11/10/2558 22:59

There's nothing wrong with kissing in the public. Everybody have their own right to do something. Many people do it and if it does not hurt anyone. I think it is OK.

Write a paragraph web post responding to the previous situation by answering the following questions:

• Do you agree or disagree with this statement? Why?

State your opinion toward kissing in public in Thailand.

Words limit: 200 Time: 60 minutes Scores: 40 points

3. *Instruction:* Write a **narrative paragraph** of your past learning experience.

One of the Chinese proverb in learning said that "Learning is a treasure that will follow its owner everywhere".

Write a narrative paragraph telling your own story of you learning a significant life lesson. **Describe your life experience and how it changes your life**.

Words limit: 200 Time: 60 minutes Scores: 40 points

## APPENDIX G: The rubric of GWIMBLE writing abilities

Criteria	Scores			
ontorna	4 3 2 1			
Introduction	The introduction	The introduction	The introduction	There is no clear
Introduction				introduction of the
	excellently states	clearly previews the structure of the	states the main topic, but does not	
	the main topic and			main topic or structure of the
	previews the structure of the	paragraph, but is	adequately preview the structure of the	
		not particularly		paragraph.
	paragraph that excellently inviting	inviting to the reader to	paragraph nor is it particularly	
	the reader to follow		1 2	
		follow the steps of	inviting the reader to	
	the steps of doing	doing something.	follow the steps of	
~	something.		doing something.	<b>D</b> 1 1 1
Content	Reader fully	Reader mostly	Reader partly	Reader hardly
	understands the	understands the	understands the	understands the
	steps of instruction	steps of instruction	steps of instruction	steps of instruction.
	and put them in a	and put them in a	and put them in a	
	form of a paragraph.	form of a	form of a paragraph,	
		paragraph, but	but there is confusion	
		there is confusion	in most steps.	
		in some steps.		
Language	Writer perfectly	Writer suitably	Writer barely uses	Writer poorly uses
features	uses the sequences	uses	the sequences order,	the sequences order,
	order, vocabulary,	the sequences	vocabulary, and the	vocabulary, and the
	and the imperative	order, vocabulary,	imperative sentences	imperative sentences
	sentences to	and the imperative	to describe the steps	to describe the steps
	describe the steps	sentences	of doing something	of doing something
	of doing	to describe the	that make the steps	that make the steps
	something that make	steps of doing	somewhat difficult	difficult to
	the steps	something	to understand.	understand.
	easy to understand.	that make the steps	0 161 0	
	Синало	somewhat easy to	VEDCITV	
	UNULALU	understand.	VERSIIY	
Conventions	Writer makes no	Writer makes a fev	Writer makes some	Writer makes more
	errors in grammar,	(1-3) errors in	(4-6) errors in	than 6 errors in
	punctuation, or	grammar,	grammar,	grammar or spelling
	spelling that distract	punctuation, or	punctuation, or	that distracts the
	the reader from	spelling that	spelling that	reader from the
	the content.	distract the reader	distract the reader	content.
		from the content.	from the content.	
Conclusion	The conclusion	The conclusion	The conclusion	There is no clear
	strongly restates the	suitably restates the	restates the topic	conclusion, the
	topic sentences in	topic sentences in	sentences in similar	paragraph just ends.
	different words and	different words and	words but does not	r Just ends
	includes the	may include the	include any	
	suggestions, or	suggestions, or	suggestions, or	
	warning to help the	warning to help the		
	reader to do the	reader to do the	reader to do the tasks	
	tasks successfully.	tasks successfully.	successfully.	
	insite successiumy.	millio successfully.		

## The rubric of GWIMBLE procedural writing

Criteria	Scores			
	4 3		2	1
Introduction	excellently introduces item, person, or place that the writer will describe; also include writer's general feeling.	The introduction clearly introduces item, person, or place that the writer will describe also include writer's general feeling.	topic but does not adequately preview the item, person, or place that the writer will describe; also include writer's general feeling.	There is no clear introduction of the topic or the description of item person, or place.
	The details are placed in a logical order and the presentation way are introduced effectively keeps the interest of the reade	interesting.	Some details are not in a logical or expected order, or some details are missing and this distracts the reader	Many details are not in a logical or expected order. There is little sense that the writing is organized.
Content	The details that the writer excellently gives the background information about the item, and also gives the details to describe what the item, person, and place like, and the feeling of the writers.	The details that the writer clearly gives the background information about the item, and also gives the details to describe what the item, person, and place like, and the feeling of the writers.	The details that the writer partly gives the background information about the item, and also gives the details to describe what the item, person, and place like, and the feeling of the writers.	The details that the writer hardly gives the background information about the item, and also gives the details to describe what the item, person, and place like, and the feeling of the writers.
Conventions	errors in grammar, punctuation, or spelling that distracts the reader from the content.	Writer makes a few (1-3) errors in grammar, punctuation, or spelling that distracts the reader from the content.	Writer makes some (4-6) errors in grammar, punctuation, or spelling that distracts the reader from the content.	Writer makes more than 6 errors in grammar or spelling that distracts the reader from the content.
Conclusion	The conclusion strongly restates the topic sentences in different words and includes the suggestions, prediction or warning.	The conclusion suitably restates the topic sentences in different words and may include the suggestions, prediction, or warning.	The conclusion restates the topic sentences in simila words but does not include any suggestions, prediction, or warning successfully.	There is no clear conclusion, the paragraph just ends

## The rubric of GWIMBLE descriptive writing

Criteria	Scores			
	4	3	2	1
Introduction	The introduction excellently states the main topic and previews the structure of the paragraph that excellently inviting the reader by setting out the situation and /or the character.	The introduction clearly previews the structure of the paragraph, but is not particularly inviting to the reader by setting out the situation and /or the character.	The introduction states the main topic, but does not adequately preview the structure of the paragraph nor is it particularly inviting the reader by setting out the situation and /or the character.	There is no clear introduction of the main topic or structure of the paragraph.
Language features	The story is excellently developed using the sequence of events, sensory details, and the writer's feeling about or during the events.	The story is clearly developed using the sequence of events, sensory details, and the writer's feeling about or during the events.	The story is partly developed using the sequence of events, sensory details, and the writer's feeling about or during the events.	The story is poorly developed using the sequence of events, sensory details, and the writer's feeling about or during the events.
Content	Topic is excellently supported by specific details and the story line is evident and connected to the topic.	Topic is clearly supported by specific details and the story line is evident and connected to the topic.	Topic is partly supported by specific details and the story line is evident and connected to the topic.	Topic is poorly supported by specific details and the story line is evident and connected to the topic.
Conventions	Writer makes no errors in grammar, punctuation, or spelling that distract the reade from the content.	Writer makes a few (1-3) errors in grammar, punctuation, or spelling that distract the reader from the content.	(4-6) errors in grammar, punctuation, or spelling that distract the reader from the content.	Writer makes more than 6 errors in grammar or spelling that distracts the reader from the content.
Conclusion	The conclusion strongly wraps up the story and includes the comment on why the story is important.	The conclusion suitably wraps up the story and includes the comment on why the story is important.	The conclusion somehow wraps up the story but does not includes any comment on why the story is important.	The conclusion does not reflect on what is experienced or told.

## The rubric of GWIMBLE narrative writing

Criteria	Scores			
	4	3	2	1
Introduction	The introduction excellently states the main topic and previews the structure of the paragraph that expresses opinion about the topic.	The introduction clearly states the main topic and previews the structure of the paragraph that expresses opinion about the topic.	The introduction partly states the main topic and previews the structure of the paragraph that expresses opinion about the topic.	The introduction poorly states the main topic and previews the structure of the paragraph that expresses opinion about the topic.
Supporting opinion and reasons	The text excellently contains sufficient supporting opinion and specific reasons to support opinions, and provide the thoughtful reasons and well-chosen examples.	The text suitably contains sufficient supporting opinion and specific reasons to support opinions, and provide the thoughtful reasons and well-chosen examples.	The text partly contains sufficient supporting opinion and specific reasons to support opinions, and provide the thoughtful reasons and well-chosen examples.	The text poorly contains sufficient supporting opinion and specific reasons to support opinions, and provide the thoughtful reasons and well-chosen examples.
Organization and support	The test is coherently organized and developed. Transitions are various and use effectively.	The test is coherently organized and developed. Transitions are various and use suitably.	The test is coherently organized and developed. Transitions are somewhat use.	The test is coherently organized and developed. Transitions are poorly use.
Conventions	Writer makes no errors in grammar, punctuation, or spelling that distracts the reader from the content.	Writer makes a few (1-3) errors in grammar, punctuation, or spelling that distract the reader from the content.	Writer makes some (4-6) errors in grammar, punctuation, or spelling that distracts the reader from the content.	Writer makes more than 6 errors in grammar or spelling that distracts the reader from the content.
Conclusion	The conclusion strongly restates the topic sentences in different words and comment on the opinion.	The conclusion suitably restates the topic sentences in different words and comment on the opinion.	The conclusion restates the topic sentences in similar words but does not include any comment on the opinion.	There is no clear conclusion, the paragraph just ends.

## The rubric of persuasive writing

Criteria	Scores						
	4	3	2	1			
REMEMBERING and UNDERSTANDING	The writing exhibits and shows memory of previously learned content, rhetoric, and paragraph organization of narrative, procedural, expository, and descriptive.	The writing exhibits and shows memory of previously learned content, and paragraph organization of narrative, procedural, expository, and descriptive.	The writing exhibits and shows memory of previously learned content of narrative, procedural, expository, and descriptive.	There were no observed memories of previously learned content. rhetoric, and paragraph organization of narrative, procedural, expository, and descriptive.			
APPLYING	The writing demonstrates the observed use of acquire knowledge, facts, writing techniques, and language mechanics in narrative, procedural, expository, and descriptive writing.	The writing demonstrates language mechanics and acquires knowledge and facts in narrative, procedural, expository, and descriptive writing.	The writing demonstrates acquired knowledge and facts in narrative, procedural, expository, and descriptive writing.	There were no observed use of acquired knowledge, facts, writing techniques, and language mechanics in narrative, procedural, expository, and descriptive writing			
ANALYZING	Students are able to examine and break information into parts by identifying motives, causes, relationship required in narrative, procedural, on the expository, and descriptive writing. They can make inferences and find evidence to support the narrative, procedural, expository, and descriptive.	Students are able to examine and break information into parts by identifying motives, causes, relationship required in narrative, procedural, expository, and descriptive writing. They can make inferences to support the narrative, procedural, expository, and descriptive.	Students are able to examine and break information into parts by identifying motives, causes, relationship required in narrative, procedural, expository, and descriptive writing.	They were no observed students' ability to examine and break information into parts by identifying motives, causes, relationship required in narrative, procedural, expository, and descriptive writing. There were no inference and evidence to support their narrative, procedural, expository, and descriptive.			
EVALUATING	Students are able to present and or defend opinion by	Students are able to present and/or defend opinion by	Students are able to present and/or defend opinion by	There were no observed students' ability			

**APPENDIX H:** The rubric of the GWIMBLE thinking skills

	making judgment about information, validity of ideas or quality of words based on set criteria. They can justify a decision or course of action.	making judgment about information, validity of idea, or quality of work based on a set of criteria.	making judgments about information, validity of idea, or quality of work.	to present and/or defend opinion by making judgments about information, validity of ideas, or quality of work based on a set of criteria. They cannot justify a decision or course of action.
CREATING	Students are able to compile, generate, or view information, ideas or products together in a different way by combining elements in new pattern or by proposing alternative solutions.	Students are able to compile, generate, or view information, ideas, or products together in different way and in new pattern.	Students are able to compile, generate, or view information, ideas, or products together in different way.	There were no observed student's ability to compile, generate, or view information, ideas, or products together in different way by combining elements in new pattern or by proposing alternative solutions.

Adapted from Revised Bloom's Taxonomy by Anderson and Krathwohl (2001)

จุฬาลงกรณ์มหาวิทยาลัย Chulalongkorn University

## **APPENDIX I:** The Genre-based Writing Instructional Module in a Blended

## Learning Environment (GWIMBLE) Coding Scheme

Торіс	Coding Scheme	Definition and description
Blended-learning model (Heinze & Proctor, 2004)		
Face-to-face instruction	BFT	Traditional learning - In-class activities Example: - มีกิจกรรมต่างๆในห้องเรียน เช่น กิจกรรม กลุ่ม - มีการนำเสนอผลงานหน้าชั้นเรียน
Online instruction	BFP	<ul> <li>Traditional learning         <ul> <li>Paper-based learning</li> </ul> </li> <li>Paper-based learning</li> <li>Example:         <ul> <li>ครูมีเอกสารประกอบการเรียนให้กับนักเรียน</li> <li>มีการฝึกเขียนโครงร่างของย่อหน้าในการ</li> <li>เขียนประเภทต่างๆในห้องเรียน</li> </ul> </li> <li>Technology-based learning         <ul> <li>Use websites and applications</li> </ul> </li> </ul>
CHUL	LONGKORN U	Example: - ใช้ website ต่างๆ ในการอ้างอิงงานเขียน - มีการใช้ website ต่างๆเช่น Emaze หรือ Storybird ในการสร้างสรรก์ผลงาน เพื่อนำไปส่งงานผ่านทาง social media
	BOS	<ul> <li>Technology-based learning         <ul> <li>Use social network</li> </ul> </li> <li>Example         <ul> <li>มีการใช้ social meida ด่างๆ เช่น</li> <li>facebookเป็นช่องทางในการส่งงาน</li> <li>ให้นักเรียนได้ comment งานของเพื่อน</li> <li>ผ่านทาง social media ที่ใช้เป็น</li> <li>สื่อกลางในการส่งงานนั้นๆ</li> </ul> </li> </ul>

Instructional Model of		
Genre Analysis (Hyland,		
2013; Martin & Rose,		
2005; Widodo, 2006)		
Modeling the specific	GM	Explore the purposes and the
text		language features of the text
		Example
		<ul> <li>เข้าใจวัตถุประสงค์ของการเขียนในแต่ละ</li> </ul>
		ประเภท
		<ul> <li>รู้ว่าต้องใช้คำสัพท์ใดในงานเขียนแต่ละ</li> </ul>
	shind it a	ประเภท
		- รู้ว่าต้องใช้หลักไวยากรณ์ใดในงานเขียนแต่
		ລະປรະເภท
		- รู้กระบวนการเขียนย่อหน้าแบบต่างๆ
		- รู้ว่าย่อหน้าที่ดีต้องมี topic sentence
		- รู้ว่าย่อหน้าที่ดีด้องมี supporting
	ADA	details
		- รู้ว่าย่อหน้าที่ดีต้องมี concluding
	An anda	sentence
Collaborative writing	GC	Co-construct the text by imitating
		and prepare the students for writing
		individually
ລາສາ	ลงกรณ์แหาวิ	Example
0		<ul> <li>มีการจัดกิจกรรมกลุ่มเพื่อให้นักเรียนได้</li> </ul>
GHULI	ALONGKORN UI	<b>SWERS</b> ฝึกฝนการเขียนย่อหน้า
		- ได้ฝึกเขียนร่วมกับเพื่อน
		- ได้ตรวจสอบแก้ไข และแนะวิธีการปรับปรุง
		งานเขียนย่อหน้าของเพื่อนร่วมชั้น
		- มีการตรวจงาน และเสนอแนะความกิดเห็น
		ต่างๆ ในงานของเพื่อน

Self-writing	GS	Compose and monitor the text
		individually
		Example
		<ul> <li>สามารถเขียนย่อหน้าได้ด้วยตนเอง</li> </ul>
		<ul> <li>สามารถสร้างสรรค์ผลงานของตนเอง</li> </ul>
		ผ่านสื่อต่างได้
		- มีการตรวจสอบและแก้ไขย่อหน้าที่เขียน
Components of attitude (Schau, 2003)		
Affective	AA	<ul> <li>Fun, not stressed, not threatened and not disappointed in taking the course</li> <li>รู้สึกว่าการเรียน GWIMBLE สนุก</li> <li>รู้สึกว่าการเรียน GWIMBLE ทำให้ไม่รู้สึก เกรียด</li> </ul>
Cognitive capability	AC	Knowledge and intellectual skills in learning - เข้าใจหลักการเขียนเพิ่มมากขึ้นกว่าเดิม - มีความสามารถในการเขียนย่อหน้ามากขึ้น - เขียนย่อหน้าต่างๆได้ถูกด้องตาม องก์ประกอบและหลักการเขียนย่อหน้า
Value	AV	Usefulness, relevance, and
		advantage of the course for
-0		individual and professional life
0.077		รู้สึกว่าการเรียนผ่าน GWIMBLE มี
ู่ พ	IMJ123891N.1.1	ອາຍາເລເຍ ຄວາມສຳຄັญ
CHUL	alongkorn Ui	WW - Sรู้สึกว่า GWIMBLE มีประโยชน์ต่อการ
		พัฒนาทักษะการเขียน
		- รู้สึกว่าการเรียนผ่าน GWIMBLE มีประโยชน์
		- ต่อการเรียนในอนากต
		- รู้สึกว่าการเรียนผ่าน GWIMBLE มีประ โยชน์
		์ ต่อการเขียนในระคับที่สูงขึ้นต่อไปในอนากต
Difficulty	AD	Difficulty in understanding the
		subject
		<ul> <li>การเรียนผ่าน GWIMBLE ทำให้เข้าใจว่าต้อง</li> </ul>
		ใช้ grammar ต่างๆอย่างไรในการเขียนได้ง่าย ขึ้น
		- GWIMBLR เข้าใจว่าต้องเขียนแต่ละ
		paragraph อย่างไรได้ง่ายขึ้น
	1	

Interest	AI	Students 'tendency in the course - รู้สึกว่าสื่อการสอนต่างๆใน GWIMBLE น่าสนใจ - รู้สึกสนใจในการเขียน essay ต่างๆมากขึ้น
Effort	AE	<ul> <li>Students intention in learning</li> <li>คั้งใจเรียนการเขียน essay เป็นภาษาอังกฤษ มากขึ้น</li> <li>คั้งใจทำงานที่อาจารย์สั่ง</li> <li>ทบทวนเนื้อหาที่เรียนอย่างสม่ำเสมอ</li> <li>ส่งการบ้านตรงตามเวลาอย่างสม่ำเสมอ</li> </ul>



**Chulalongkorn University** 

#### **APPENDIX J: Attitude toward the Genre-based Instruction Module in Blended**

Learning Environment (GWIMBLE) Questionnaire

Attitude toward the Genre-based Instruction Module in Blended

#### Learning Environment (GWIMBLE) Questionnaire

#### This questionnaire consists of two parts that are:

Part I: Attitude toward the genre based instruction module in blended learning environment (GWIMBLE)

Part II: Attitude and suggestions about the genre based instruction module in blended learning environment (GWIMBLE)

Your answer will be used for academic purpose only and will not affect your grade in anyway. The information you have provided will be confidential.

Direction: Please put a ✓	in the box to answer of you	ur choice or write in the space
provided.		
Sex	ແລະຄອດເຊັ່າເພລາວິນເມລາ	a el
Male	Female	
Age		
	years old	
Year of study		
First year	Second year	Third year
Fourth year	Other	
Years of learning	g English	

# Part I: Attitudes toward the genre based instruction module in blended learning environment (GWIMBLE)

**Direction**: Please read the following statements and put a  $\checkmark$  in the box that best

describes your opinion about each of it.

5	means	strongly agree
4	means	agree
3	means	neutral
2	means	disagree
1	means	strongly disagree
AUGULOUSE.		

	Statements	Level of atti		Level of attitue					
		5	4	3	2	1			
At	titude toward the learning stages in the genre-based								
ins	tructional module in blended learning environment								
(G	WIMBLE)								
Sta	age 1: Modeling the text								
1.	The GWIMBLE helped me realize the purpose of writing.								
2.	I realized how information had been structured in the online sample.								
3.	The GWIMBLE helped me analyze the language features.								
4.	The GWIMBLE helped me analyze the paragraph organization.								
5.	During the face-to-face session, I studied the useful language and								
	structure that were needed to construct the writing in a particular								
	genre.								
6.	During the online learning session, I was able to compose a								
	paragraph by imitating the sample text through the technology in								
	blended-learning tools.								
Sta	age 2: Writing Process								
7.	The GWIMBLE helped me focus on writing a paragraph based on								
	the language and structure from the model of the text.								
8.	The GWIMBLE helped me put the theories of each genre into								
	practice								
9.	The GWIMBLE helped me understand "what to write" in order to								
	accomplish the writing of each paragraph.								
10.	The GWIMBLE helped me understand "how to write" in order to								
	accomplish the writing of each paragraph.								
11.	During the face-to-face session, students were able to construct the								
	paragraph through the stages of listing.								
12.	During the face-to-face session, students were able to construct the								

13. During the face-to-face session, students were able to construct the paragraph through the stages of writing a first draft.       Image: the students were able to construct the paragraph through the stages of peer reviewing.         15. During the face-to-face session, students were able to construct the paragraph through the stages of revising.       Image: the students were able to construct the paragraph through the stages of revising.         16. During the face-to-face session, students were able to construct the paragraph through the stages of editing.       Image: the students were able to construct the paragraph through the stages of editing.         17. During the face-to-face session, students were able to construct the paragraph through the stages of writing a first draft.       Image: the students to work collaboratively to improve their writing.         19. During the online learning session, the GWIMBLE helped me repeat the stages of outlining based on the prompts given, and share my work online.       Image: the stages of writing the first draft based on the prompts given and share my work online.         20. During the online learning session, the GWIMBLE helped me repeat the stages of writing the first draft based on the prompts given and share my work online.       Image: the stage and the stage and story by the stage and the stage and story by the s			1	1	- 1	
paragraph through the stages of writing a first draft.       Image: Construct the paragraph through the stages of peer reviewing.         14. During the face-to-face session, students were able to construct the paragraph through the stages of revising.       Image: Construct the paragraph through the stages of revising.         15. During the face-to-face session, students were able to construct the paragraph through the stages of revising.       Image: Construct the paragraph through the stages of editing.         17. During the face-to-face session, students were able to construct the paragraph through the stages of writing a first draft.       Image: Construct the paragraph through the stages of writing a first draft.         18. During the face-to-face session, the GWIMBLE facilitated the students to work collaboratively to improve their writing.       Image: Construct the paragraph through the stages of on the prompts given, and share my work online.         20. During the online learning session, the GWIMBLE helped me repeat the stages of outlining based on the prompts given, and share my work online.       Image: Construct the paragraph through the first draft based on the prompts given and share my work online.         21. During the online learning session, the GWIMBLE helped me repeat the stages of writing the first draft based on the prompts given and share my work online.       Image: Construct the paragraph the stage of construct the paragraph through the stages of outlining based on the prompts given and share my work.       Image: Construct the paragraph the stage of construct the proper the stage of construct the paragraph the stage of construct the paragraph the stage of consthe paragraph the stage of construct the paragraph the stage of co	paragraph through the stages of outlining.	1				
14. During the face-to-face session, students were able to construct the paragraph through the stages of peer reviewing.       Image: Construct the paragraph through the stages of revising.         15. During the face-to-face session, students were able to construct the paragraph through the stages of revising.       Image: Construct the paragraph through the stages of revising.         16. During the face-to-face session, students were able to construct the paragraph through the stages of editing.       Image: Construct the paragraph through the stages of writing a first draft.         18. During the face-to-face session, the GWIMBLE facilitated the students to work collaboratively to improve their writing.       Image: Construct the paragraph through the stages of neuroparagraph through the stages of utiling based on the prompts given, and share my work online.         20. During the online learning session, the GWIMBLE helped me repeat the stages of outlining based on the prompts given and share my work online.       Image: Construct the paragraph through the first draft based on the prompts given and share my work online.         21. During the online learning session, the GWIMBLE helped me repeat the stages of writing the first draft based on the prompts given and share my work online.       Image: Construct the paragraph through the stage of construct the paragraph through the text using the specific technological tools.       Image: Construct the proper text was able to model the text using the specific technological tools.       Image: Construct the proper text was able to end the peer review task.         23. GWIMBLE introduced technological tools used in each lesson.       Image: Conseasion, I was able to revise the task based on the peer	13. During the face-to-face session, students were able to construct the					
paragraph through the stages of peer reviewing.       Image: Comparison of the stages of comparison of the stages of revising.         15. During the face-to-face session, students were able to construct the paragraph through the stages of editing.       Image: Comparison of the stages of editing.         16. During the face-to-face session, students were able to construct the paragraph through the stages of writing a first draft.       Image: Comparison of the stages of writing a first draft.         17. During the face-to-face session, the GWIMBLE facilitated the students to work collaboratively to improve their writing.       Image: Comparison of the stages of writing a first draft.         18. During the online learning session, the GWIMBLE helped me repeat the stages of listing based on the prompts given, and share my work online.       Image: Comparison of the stages of writing a first draft based on the prompts given, and share my work online.         20. During the online learning session, the GWIMBLE helped me repeat the stages of writing the first draft based on the prompts given and share my work online.       Image: Comparison of the stages of writing a first draft based on the prompts given and share my work work.       Image: Comparison of the stages of work work.         23. The GWIMBLE introduced technological tools such as Facebook to share my work.       Image: Comparison of the stage of work work.       Image: Comparison of the stage of work work.       Image: Comparison of the stage of work.       <	paragraph through the stages of writing a first draft.	1				
15. During the face-to-face session, students were able to construct the paragraph through the stages of revising.       Image: Construct the paragraph through the stages of revising.         16. During the face-to-face session, students were able to construct the paragraph through the stages of editing.       Image: Construct the paragraph through the stages of editing.         17. During the face-to-face session, students were able to construct the paragraph through the stages of writing a first draft.       Image: Construct the paragraph through the stages of writing a first draft.         18. During the face-to-face session, the GWIMBLE facilitated the students to work collaboratively to improve their writing.       Image: Construct the paragraph through the stages of using based on the prompts given, and share my work online.         20. During the online learning session, the GWIMBLE helped me repeat the stages of outlining based on the prompts given and share my work online.       Image: Construct the paragraph through the first draft based on the prompts given and share my work online.         21. During the final draft       Image: Construct the construct the construct the property given and share my work.       Image: Construct the construct the paragraph to create my work.         23. GWIMBLE introduced technological tools such as Emaze and Storybird to create my work.       Image: Construct the stage.       Image: Construct the stage.         24. I realized the benefits of the technological tools used in each lesson.       Image: Construct the stage.       Image: Construct the stage.         25. I was able to model the text using the specific technological tools.	14. During the face-to-face session, students were able to construct the					
paragraph through the stages of revising.       Image: stage of editing.         16. During the face-to-face session, students were able to construct the paragraph through the stages of editing.       Image: stage of editing.         17. During the face-to-face session, students were able to construct the paragraph through the stages of writing a first draft.       Image: stage of editing.         18. During the face-to-face session, the GWIMBLE facilitated the students to work collaboratively to improve their writing.       Image: stage of editing.         19. During the online learning session, the GWIMBLE helped me repeat the stages of listing based on the prompts given, and share my work online.       Image: stage of editing.         20. During the online learning session, the GWIMBLE helped me repeat the stages of writing the first draft based on the prompts given, and share my work online.       Image: stage of editing.         21. During the final draft       Image: stage of editing.       Image: stage of editing.         22. The GWIMBLE introduced technological tools such as Emaze and Storybird to create my work.       Image: stage of editing.       Image: stage of editing.         23. GWIMBLE introduced technological tools used in each lesson.       Image: stage of editing.       Image: stage of editing.       Image: stage of editing.         24. I realized the benefits of the technological tools used in each lesson.       Image: stage.	paragraph through the stages of peer reviewing.	1				
16. During the face-to-face session, students were able to construct the paragraph through the stages of editing.       Image: the stages of editing.         17. During the face-to-face session, students were able to construct the paragraph through the stages of writing a first draft.       Image: the stages of editing.         18. During the face-to-face session, the GWIMBLE facilitated the students to work collaboratively to improve their writing.       Image: the stages of editing.         19. During the online learning session, the GWIMBLE helped me repeat the stages of listing based on the prompts given, and share my work online.       Image: the stages of editing the first draft based on the prompts given and share my work online.         20. During the online learning session, the GWIMBLE helped me repeat the stages of writing the first draft based on the prompts given and share my work online.       Image: the stages of writing the first draft based on the prompts given and share my work online.         21. During the online learning session, the GWIMBLE helped me repeat the stages of writing the first draft based on the prompts given and share my work online.       Image: the stage of writing the first draft based on the prompts given and share my work.         22. The GWIMBLE introduced technological tools such as Emaze and Storybird to create my work.       Image: the stage stag	15. During the face-to-face session, students were able to construct the					
paragraph through the stages of editing.       Image: construct the paragraph through the stages of writing a first draft.         17. During the face-to-face session, the GWIMBLE facilitated the students to work collaboratively to improve their writing.       Image: construct the paragraph through the stages of writing a first draft.         18. During the online learning session, the GWIMBLE helped me repeat the stages of listing based on the prompts given, and share my work online.       Image: construct the paragraph through the stages of outlining based on the prompts given, and share my work online.         20. During the online learning session, the GWIMBLE helped me repeat the stages of outlining based on the prompts given, and share my work online.       Image: construct the paragraph through the first draft based on the prompts given and share my work online.         21. During the online learning session, the GWIMBLE helped me repeat the stages of writing the first draft based on the prompts given and share my work online.       Image: construct the paragraph through the stages of writing the first draft based on the prompts given and share my work.         23. The GWIMBLE introduced technological tools such as Emaze and Storybird to create my work.       Image: construct the paragraph the face-to-face session, I knew how to do the peer review task.       Image: construct the paragraph the face to the session, I was able to revise the task based on the peer review.         26. During the face-to-face session, I was able to complete the final draft using the technological tools mentioned in the face-to-face session.       Image: construct the paragraph the section face session.       Image: conthe genre based instruction module in blended	paragraph through the stages of revising.	1				
17. During the face-to-face session, students were able to construct the paragraph through the stages of writing a first draft.       Image: the stages of writing a first draft.         18. During the face-to-face session, the GWIMBLE facilitated the students to work collaboratively to improve their writing.       Image: the stages of writing a first draft.         19. During the online learning session, the GWIMBLE helped me repeat the stages of listing based on the prompts given, and share my work online.       Image: the stages of writing a first draft below the repeat the stages of outlining based on the prompts given, and share my work online.         20. During the online learning session, the GWIMBLE helped me repeat the stages of writing the first draft based on the prompts given and share my work online.       Image: the stages of writing the first draft based on the prompts given and share my work online.         21. During the final draft       Image: the stages of writing the first draft based on the prompts given and share my work.       Image: the stages of writing the first draft based on the prompts given and share my work.         23. The GWIMBLE introduced technological tools such as Facebook to share my work.       Image: the stages of the technological tools used in each lesson.       Image: the stage of the text using the specific technological tools.         24. I realized the benefits of the technological tools used in each lesson.       Image: the stage.       Image: the stage of the stage.       Image: the stage of the stage.       Image: the stage of the stage.       Image: the stage.       Image: the stage.       Image: the stage.       Image: the stage.	16. During the face-to-face session, students were able to construct the					
paragraph through the stages of writing a first draft.       Image: Context and the students to work collaboratively to improve their writing.         18. During the face-to-face session, the GWIMBLE facilitated the students to work collaboratively to improve their writing.       Image: Context and the stages of listing based on the prompts given, and share my work online.         20. During the online learning session, the GWIMBLE helped me repeat the stages of outlining based on the prompts given, and share my work online.       Image: Context and the stages of outlining based on the prompts given, and share my work online.         21. During the online learning session, the GWIMBLE helped me repeat the stages of writing the first draft based on the prompts given and share my work online.       Image: Context and the stages of writing the first draft based on the prompts given and share my work online.         22. The GWIMBLE introduced technological tools such as Emaze and Storybird to create my work.       Image: Context and the stage of the technological tools used in each lesson.         23. GWIMBLE introduced technological tools used in each lesson.       Image: Context and the stage.         24. I realized the benefits of the technological tools used in each lesson.       Image: Context and the stage.         25. I was able to model the text using the specific technological tools.       Image: Context and the stage.         27. During the face-to-face session, I was able to revise the task based on the peer review.       Image: Context and the stage.         28. During the face-to-face session, I was able to edit my work.       Image: Context and the stag	paragraph through the stages of editing.	1				
18. During the face-to-face session, the GWIMBLE facilitated the students to work collaboratively to improve their writing.       Image: Constraint of the students to work collaboratively to improve their writing.         19. During the online learning session, the GWIMBLE helped me repeat the stages of listing based on the prompts given, and share my work online.       Image: Constraint of the students of the stages of outlining based on the prompts given, and share my work online.         20. During the online learning session, the GWIMBLE helped me repeat the stages of outlining based on the prompts given, and share my work online.       Image: Constraint of the stages of the stages of the stages of the first draft based on the prompts given and share my work online.         21. During the online learning session, the GWIMBLE helped me repeat the stages of writing the first draft based on the prompts given and share my work online.       Image: Constraint of the stages of t	17. During the face-to-face session, students were able to construct the					
students to work collaboratively to improve their writing.       Image: Constraint of the stages of listing based on the prompts given, and share my work online.         19. During the online learning session, the GWIMBLE helped me repeat the stages of outlining based on the prompts given, and share my work online.       Image: Constraint of the stages of outlining based on the prompts given, and share my work online.         20. During the online learning session, the GWIMBLE helped me repeat the stages of writing the first draft based on the prompts given and share my work online.       Image: Constraint of the stages of writing the first draft based on the prompts given and share my work online.         21. During the online learning session, the GWIMBLE helped me repeat the stages of writing the first draft based on the prompts given and share my work online.       Image: Constraint of the stages of writing the first draft based on the prompts given and share my work.         22. The GWIMBLE introduced technological tools such as Emaze and Storybird to create my work.       Image: Constraint of the technological tools used in each lesson.         23. GWIMBLE introduced technological tools used in each lesson.       Image: Constraint of the technological tools used in each lesson.         24. I realized the benefits of the technological tools used in each lesson.       Image: Constraint of the technological tools used in each lesson.         25. I was able to model the text using the specific technological tools.       Image: Constraint of the technological tools used in each lesson.         26. During the face-to-face session, I was able to revise the task based on the peer review.       Image	paragraph through the stages of writing a first draft.	1				
19. During the online learning session, the GWIMBLE helped me       repeat the stages of listing based on the prompts given, and share         20. During the online learning session, the GWIMBLE helped me       repeat the stages of outlining based on the prompts given, and share         21. During the online learning session, the GWIMBLE helped me       repeat the stages of writing the first draft based on the prompts given         and share my work online.       21.         22. The GWIMBLE introduced technological tools such as Emaze and Storybird to create my work.       22.         23. GWIMBLE introduced technological tools such as Facebook to share my work.       23.         24. I realized the benefits of the technological tools used in each lesson.       24.         25. I was able to model the text using the specific technological tools.       26.         26. During the face-to-face session, I knew how to do the peer review task.       27.         27. During the face-to-face session, I was able to revise the task based on the peer review.       28.         28. During the face-to-face session, I was able to complete the final draft using the technological tools mentioned in the face-to-face session.       27.         29. During the online session, I was able to complete the final draft using the technological tools mentioned in the face-to-face session.       28.         20. The GWIMBLE helped me to complete the tasks conveniently.       31.       11.         30. The GWIMBLE helped me to complete t	18. During the face-to-face session, the GWIMBLE facilitated the					
repeat the stages of listing based on the prompts given, and share         my work online.         20. During the online learning session, the GWIMBLE helped me         repeat the stages of outlining based on the prompts given, and share         my work online.         21. During the online learning session, the GWIMBLE helped me         repeat the stages of writing the first draft based on the prompts given         and share my work online.         Stage 3: Writing the final draft         22. The GWIMBLE introduced technological tools such as Emaze and         Storybird to create my work.         23. GWIMBLE introduced technological tools such as Facebook to         share my work.         24. I realized the benefits of the technological tools used in each lesson.         25. I was able to model the text using the specific technological tools.         26. During the face-to-face session, I knew how to do the peer review         task.         27. During the face-to-face session, I was able to revise the task based         on the peer review.         28. During the face-to-face session, I was able to complete the final draft         using the technological tools mentioned in the face-to-face session.         Attitudes toward the genre based instruction module in         blended learning environment (GWIMBLE)         30. The GWIMBLE helped me to complete the tasks conveniently.	students to work collaboratively to improve their writing.	1				
my work online.       20.         20. During the online learning session, the GWIMBLE helped me repeat the stages of outlining based on the prompts given, and share my work online.       21.         21. During the online learning session, the GWIMBLE helped me repeat the stages of writing the first draft based on the prompts given and share my work online.       22.         Stage 3: Writing the final draft       22.         22. The GWIMBLE introduced technological tools such as Emaze and Storybird to create my work.       23.         23. GWIMBLE introduced technological tools such as Facebook to share my work.       24.         24. I realized the benefits of the technological tools used in each lesson.       24.         25. I was able to model the text using the specific technological tools.       26.         26. During the face-to-face session, I knew how to do the peer review task.       27.         27. During the face-to-face session, I was able to revise the task based on the peer review.       28.         28. During the face-to-face session, I was able to complete the final draft using the technological tools mentioned in the face-to-face session.       27.         29. During the online session, I was able to complete the final draft using the technological tools mentioned in the face-to-face session.       28.         29. During the online session, I was able to complete the final draft using the technological tools mentioned in the face-to-face session.       28.         30. The GWIMBLE helped me to complete the tasks convenien	19. During the online learning session, the GWIMBLE helped me					
20. During the online learning session, the GWIMBLE helped me repeat the stages of outlining based on the prompts given, and share my work online.       Image: Content of the text of	repeat the stages of listing based on the prompts given, and share	1				
repeat the stages of outlining based on the prompts given, and share	my work online.	1				
my work online.       Image: Constraint of the second	20. During the online learning session, the GWIMBLE helped me					
21. During the online learning session, the GWIMBLE helped me       repeat the stages of writing the first draft based on the prompts given and share my work online.       Image: Comparison of the stage	repeat the stages of outlining based on the prompts given, and share	I				
repeat the stages of writing the first draft based on the prompts given and share my work online.       Image: Constraint of the stage of the stage of the prompts given and share my work online.         Stage 3: Writing the final draft       Image: Constraint of the stage of the s	my work online.	I				
and share my work online.       Image: Control of the second	21. During the online learning session, the GWIMBLE helped me	1				
Stage 3: Writing the final draftImage: Stage 3: Writing the final draftImage: Stage 3: Writing the final draft22. The GWIMBLE introduced technological tools such as Emaze and Storybird to create my work.Image: Stage 3: Stage 3	repeat the stages of writing the first draft based on the prompts given	I				
22. The GWIMBLE introduced technological tools such as Emaze and Storybird to create my work.       Image: Constraint of the constrain	and share my work online.	I				
Storybird to create my work.Image: Control of the technological tools such as Facebook to share my work.Image: Control of the technological tools used in each lesson.24. I realized the benefits of the technological tools used in each lesson.Image: Control of the technological tools used in each lesson.Image: Control of the technological tools used in each lesson.25. I was able to model the text using the specific technological tools.Image: Control of the technological tools.Image: Control of the technological tools.26. During the face-to-face session, I knew how to do the peer review task.Image: Control of the technological tools.Image: Control of the technological tools.27. During the face-to-face session, I was able to revise the task based on the peer review.Image: Control of the technological tools.Image: Control of technological tools.28. During the face-to-face session, I was able to complete the final draft using the technological tools mentioned in the face-to-face session.Image: Control of technological tools.Image: Control of technological tools.29. During the online session, I was able to complete the final draft using the technological tools mentioned in the face-to-face session.Image: Control of technological tools.Image: Control of technological tools.30. The GWIMBLE helped me to complete the tasks conveniently.Image: Control of technological tools.Image: Control of technological tools.Image: Control of technological tools.31. The GWIMBLE was flexible for me in terms of learning writing.Image: Control of technological tools.Image: Control of technological tools.Image: Control of technological tools.32. The GWIMBLE was flexible for me in terms of	Stage 3: Writing the final draft					
23. GWIMBLE introduced technological tools such as Facebook to share my work.       Image: Constraint of the technological tools used in each lesson.       Image: Constraint of the technological tools used in each lesson.         24. I realized the benefits of the technological tools used in each lesson.       Image: Constraint of the technological tools used in each lesson.       Image: Constraint of the technological tools.         25. I was able to model the text using the specific technological tools.       Image: Constraint of the technological tools.       Image: Constraint of the technological tools.       Image: Constraint of the technological tools.         26. During the face-to-face session, I knew how to do the peer review task.       Image: Constraint of the technological tools.       Image: Constraint of technological tools.       Image: Constrainteconstrainto.       Image: Constrain	22. The GWIMBLE introduced technological tools such as Emaze and					
share my work.Image: Constraint of the technological tools used in each lesson.Image: Constraint of the technological tools used in each lesson.24. I realized the benefits of the technological tools used in each lesson.Image: Constraint of the technological tools.Image: Constraint of the technological tools.25. I was able to model the text using the specific technological tools.Image: Constraint of the technological tools.Image: Constraint of technological tools.26. During the face-to-face session, I knew how to do the peer review task.Image: Constraint of technological tools.Image: Constraint of technological tools.27. During the face-to-face session, I was able to revise the task based on the peer review.Image: Constraint of technological tools.Image: Constraint of technological tools.28. During the face-to-face session, I was able to complete the final draft using the technological tools mentioned in the face-to-face session.Image: Constraint of technological tools mentioned in the face-to-face session.4ttitudes toward the genre based instruction module in blended learning environment (GWIMBLE)Image: Constraint of technological tools mentioned in terms of learning.30. The GWIMBLE helped me to complete the tasks conveniently.Image: Constraint of technological tools mentioned.31. The GWIMBLE was flexible for me in terms of learning writing.Image: Constraint of technological tools writing.32. The GWIMBLE was flexible for me in terms of learning writing.Image: Constraint of technological tools writing.33. The GWIMBLE was flexible for me in terms of learning writing.Image: Constraint of technological tools writing.34. The GWIMBLE was flexible for me in terms of	Storybird to create my work.	I				
24. I realized the benefits of the technological tools used in each lesson.       Image: Control of the text using the specific technological tools.         25. I was able to model the text using the specific technological tools.       Image: Control of technological tools.         26. During the face-to-face session, I knew how to do the peer review task.       Image: Control of technological tools.         27. During the face-to-face session, I was able to revise the task based on the peer review.       Image: Control of technological tools.         28. During the face-to-face session, I was able to edit my work.       Image: Control of technological tools mentioned in the face-to-face session.         29. During the online session, I was able to complete the final draft using the technological tools mentioned in the face-to-face session.       Image: Control of technological tools mentioned in the face-to-face session.         Attitudes toward the genre based instruction module in blended learning environment (GWIMBLE)       Image: Control of technological me to complete the tasks conveniently.         30. The GWIMBLE helped me to complete the tasks conveniently.       Image: Control of technological me to learn about English writing.         32. The GWIMBLE was flexible for me in terms of learning writing time.       Image: Control of technological writing.	23. GWIMBLE introduced technological tools such as Facebook to					
25. I was able to model the text using the specific technological tools.       Image: Constraint of the specific technological tools.         26. During the face-to-face session, I knew how to do the peer review task.       Image: Constraint of the specific technological tools.         27. During the face-to-face session, I was able to revise the task based on the peer review.       Image: Constraint of the specific technological tools.         28. During the face-to-face session, I was able to edit my work.       Image: Constraint of the specific technological tools.         29. During the online session, I was able to complete the final draft using the technological tools mentioned in the face-to-face session.       Image: Constraint of the specific technological tools.         Attitudes toward the genre based instruction module in blended learning environment (GWIMBLE)       Image: Constraint of the specific technological tools.         30. The GWIMBLE helped me to complete the tasks conveniently.       Image: Constraint of the specific technological tools.         31. The GWIMBLE encouraged me to learn about English writing.       Image: Constraint of the specific technological tools.         32. The GWIMBLE was flexible for me in terms of learning writing time.       Image: Constraint of the specific technological tools.	share my work.	1				
26. During the face-to-face session, I knew how to do the peer review task.       Image: Constraint of the peer review task.         27. During the face-to-face session, I was able to revise the task based on the peer review.       Image: Constraint of the peer review.         28. During the face-to-face session, I was able to edit my work.       Image: Constraint of the peer review.         29. During the online session, I was able to complete the final draft using the technological tools mentioned in the face-to-face session.       Image: Constraint of the peer review.         Attitudes toward the genre based instruction module in blended learning environment (GWIMBLE)       Image: Constraint of the peer review.         30. The GWIMBLE helped me to complete the tasks conveniently.       Image: Constraint of the peer review.         31. The GWIMBLE encouraged me to learn about English writing.       Image: Constraint of the peer review.         32. The GWIMBLE was flexible for me in terms of learning writing time.       Image: Constraint of the peer review.	24. I realized the benefits of the technological tools used in each lesson.	1				
task.Image: Constraint of the sector of the sec	25. I was able to model the text using the specific technological tools.	1				
task.Image: Constraint of the sector of the sec	26. During the face-to-face session, I knew how to do the peer review					
on the peer review.Image: Construction of the peer review.28. During the face-to-face session, I was able to edit my work.Image: Construction of the peer review.29. During the online session, I was able to complete the final draft using the technological tools mentioned in the face-to-face session.Image: Construction of the peer review.Attitudes toward the genre based instruction module in blended learning environment (GWIMBLE)Image: Construction of the peer review.30. The GWIMBLE helped me to complete the tasks conveniently.Image: Construction of the peer review.31. The GWIMBLE encouraged me to learn about English writing.Image: Construction of the peer review.32. The GWIMBLE was flexible for me in terms of learning writing time.Image: Construction of the peer review.		1				
28. During the face-to-face session, I was able to edit my work.       Image: Construction of the session of the session.       Image: Construction of the session of t	27. During the face-to-face session, I was able to revise the task based					
29. During the online session, I was able to complete the final draft using the technological tools mentioned in the face-to-face session.       Image: Complete the final draft draft draft using the technological tools mentioned in the face-to-face session.         Attitudes toward the genre based instruction module in blended learning environment (GWIMBLE)       Image: Complete the final draft d	on the peer review.	1				
using the technological tools mentioned in the face-to-face session.Image: Construction of the session of the sessio	28. During the face-to-face session, I was able to edit my work.					
using the technological tools mentioned in the face-to-face session.Image: Construction of the session of the sessio	29. During the online session, I was able to complete the final draft					
Attitudes toward the genre based instruction module in       Image: Complete the second		1				
blended learning environment (GWIMBLE)       Image: Complete the tasks conveniently.         30. The GWIMBLE helped me to complete the tasks conveniently.       Image: Complete the tasks conveniently.         31. The GWIMBLE encouraged me to learn about English writing.       Image: Complete the tasks conveniently.         32. The GWIMBLE was flexible for me in terms of learning writing time.       Image: Complete the tasks conveniently.						
30. The GWIMBLE helped me to complete the tasks conveniently.       Image: Convenient of the tasks conveniently.         31. The GWIMBLE encouraged me to learn about English writing.       Image: Convenient of the tasks convenient of tasks convent of tasks convenient of tasks convenient of tasks convenient of						
31. The GWIMBLE encouraged me to learn about English writing.       32. The GWIMBLE was flexible for me in terms of learning writing time.	blended learning environment (GwilviBLE)					
32. The GWIMBLE was flexible for me in terms of learning writing time.						
time.	31. The GWIMBLE encouraged me to learn about English writing.					
	32. The GWIMBLE was flexible for me in terms of learning writing					
33. I am satisfied with the tasks that I completed in the GWIMBLE.		L				
*	33. I am satisfied with the tasks that I completed in the GWIMBLE.					

34. I am satisfied with the activities that I completed in the GWIMBLE.			
35. I am satisfied with the materials that I learned from in the			
GWIMBLE.			
36. I had chance to discuss things with my friends when learning			
through the GWIMBLE.			
37. I believe that the GWIMBLE is suitable for learning writing			
in various genres.			
38. I think that the GWIMBLE allowed me to show my identity.			
39. I enjoyed learning through the GWIMBLE.			
40. I would prefer blended learning to be used in other courses rather			
than only in writing class.			

# Part II: Attitude and suggestions about the genre based instruction module in blended learning environment (GWIMBLE)

**Direction**: Answer the following questions to express your attitude and give suggestions to the GWIMBLE course

1. Do you think the "Modeling the text" helps you to write a paragraph? How does it help?

	EX WORKS	RTS-		
	0	B		
•••••			••••••	•••••
				•••••

## จุฬาลงกรณ์มหาวิทยาลัย

2. Do you think the "writing process" stages facilitate you to learn what and how to write a paragraph? How?

.....

3. Do you think the "writing the final draft" stage helps you to write a paragraph? Why?

.....

## 4. Which activities do you like the most? Why?

.....

5. Which technological tools do you think benefit your learning the most? Why?

. Schiel 24
6. Do you think your writing is improved after learning through the GWIMBLE?

Why? END OF THE QUESTIONNAIRE

> จุฬาลงกรณมหาวทยาลย Chulalongkorn University

#### APPENDIX K: The Thai version of the GWIMBLE attitude questionnaire

## แบบสอบถามเรื่อง เจตคติที่ดีต่อการสอนการเขียนแบบอรรถลักษณะผ่านสภาพการ เรียนการสอนแบบผสมผสาน(GWIMBLE)

## แบบสอบถามนี้ประกอบไปด้วย 2 ส่วน ได้แก่

ส่วนที่ 1 : เจตคติต่อการสอนการเขียนแบบอรรถลักษณะผ่านสภาพการเรียนการสอนแบบ ผสมผสาน(GWIMBLE)

ส่วนที่ 2 : เจตกติและกำแนะนำต่อการสอนการเขียนแบบอรรถลักษณะผ่านสภาพการเรียนการ สอน

แบบผสมผสาน(GWIMBLE)

กำตอบในแบบสอบถามนี้มีวัตถุประสงค์เพื่อใช้ในเชิงวิชาการเท่านั้น และไม่มีผลกระทบ ใดต่อผลการเรียนของนิสิต ข้อมูลทุกอย่างจะถูกเก็บไว้เป็นความลับ

คำสั่ง: ทำเครื่องหมาย <b>&gt;</b>	์ ใน 🗌 เพื่อตอา	เคำถาม และเขียน	เคำตอบลงในช่อง	าว่าง
เพศ ชาย 🗌	จุฬาลงกระ หญิง 410 🗆 ส	น์มหาวิทย <sup>ะ</sup> corn Unive		
อายุ	1			
ชั้นปีที่กำลังศึกษา	_			<i>.</i> –
ปี1 □ ปี2 [		ปี 3 🗀	ปี 4 🗌	อื่นๆ 📙
ระยะเวลาที่เรียนภาษาอั	ังกฤษ	ป		

ส่วนที่ 1 : เจตคติต่อการสอนการเขียนแบบอรรถลักษณะผ่านสภาพการเรียนการสอนแบบ ผสมผสาน (GWIMBLE)

คำสั่ง: อ่านข้อความต่อไปนี้แล้วทำเครื่องหมาย ✔ ลงในช่องว่างที่อธิบายถึงความกิดเห็นของนิสิต โดยมีระดับความกิดเห็นดังนี้



		ระ	ดับเ	จตค	ติ
ข้อความ	5	4	3	2	1
เจตคติที่ดีต่อการสอนการเขียนแบบอรรถลักษณะผ่านสภาพการเรียนการ					
สอนแบบผสมผสาน(GWIMBLE)					
ขั้นที่ 1: การสร้างงานเขียน (Modeling the text)					
1. GWIMBLE ช่วยให้ฉันได้เข้าใจถึงวัตถุประสงค์ของการเขียน					
<ol> <li>ฉันจดจำได้ว่า ข้อมูลต่างๆนั้นได้ถูกนำมาเขียนในรูปแบบของย่อ</li> </ol>					
หน้าได้จากสื่อออนไลน์					
3. GWIMBLE ทำให้ฉันได้วิเคราะห์หลักสำคัญของภาษา (language					
features)					
4. GWIMBLE ทำให้ฉันได้วิเคราะห์องค์ประกอบของย่อหน้า					
(paragraph organization)					
<ol> <li>ในระหว่างการเรียนในห้องเรียน ฉันได้เรียนรู้เกี่ยวกับโครงสร้าง</li> </ol>					
ภาษาที่สำคัญสำหรับนำมาใช้ในงานเขียนตามอรรถลักษณะต่างๆ					
(genre)					
<ol> <li>ฉันสามารถเขียนย่อหน้าได้โดยการศึกษาเรียนรู้จากตัวอย่างต่างๆ</li> </ol>					
ผ่านสื่อเทคโนโลยีในการสอนแบบผสมผสาน					
ขั้นที่ 2: กระบวนการเขียน (Writing process)					

-		 	 	
7.	GWIMBLE ช่วยให้ฉันได้ฝึกฝนการเขียนย่อหน้าโดยใช้ภาษาและ			
	หลักภาษาจากการศึกษาจากตัวอย่างต่างๆ			
8.	GWIMBLE ช่วยให้ฉันได้ประยุกต์ใช้หลักทฤษฎีต่างๆในแต่ละ			
	อรรถลักษณะ (genres) ผ่านการฝึกฝนการเขียน			
9.	GWIMBLE ช่วยให้ฉันเรียนรู้และเข้าใจได้ว่าฉันต้องเขียนอะไรลง			
	ไปใน			
	ย่อหน้าในอรรถลักษณะ (genres) แบบต่างๆ			
10.	GWIMBLE ช่วยให้ฉันเรียนรู้และเข้าใจได้ว่าฉันต้องเขียนในย่อหน้			
	ในอรรถลักษณะ (genres) แบบต่างๆอย่างไร			
11.	ในระหว่างการเรียนในห้องเรียน ฉันสามารถวางแผนการเขียนของ			
	ฉันผ่านการรวบรวมข้อมูลความรู้ได้ (listing)			
12.	. ในระหว่างการเรียนในห้องเรียน ฉันสามารถวางแผนการเขียนของ			
	ฉันผ่านการเขียนโครงร่างได้ (outlining)			
13.	ในระหว่างการเรียนในห้องเรียน ฉันสามารถวางแผนการเขียนของ			
	ฉันผ่านการร่างงานเขียนได้ (first drafting)			
14.	ในระหว่างการเรียนในห้องเรียน ฉันสามารถวางแผนการเขียนของ			
	ฉันผ่านการทบทวนโดยผู้รู้เสมอกันได้ (peer reviewing)			
15.	ในระหว่างการเรียนในห้องเรียน ฉันสามารถวางแผนการเขียนของ			
	ฉันผ่านการปรับปรุงร่างงานเขียน (revising)			
16.	ในระหว่างการเรียนในห้องเรียน ฉันสามารถวางแผนการเขียนของ			
	ฉันผ่านการบรรณาธิกรได้ (editing)			
17.	ในระหว่างการเรียนในห้องเรียน ฉันสามารถวางแผนการเขียนของ			
	ฉันผ่านการเขียนร่างสุดท้ายได้ (final drafting)			
18.	. ในระหว่างการเรียนในห้องเรียน GWIMBLE ช่วยส่งเสริมให้			
	นักเรียน			
	เกิดการทำงานร่วมกันในการพัฒนาทักษะการเขียนของตนเอง			
19.	ในการระหว่างการเรียนออนไลน์ GWIMBLE ช่วยให้ฉันได้			
	ทบทวนการทำรวบรวมข้อมูลความรู้ได้ (listing) ผ่านโจทย์ และ			
	นำเสนอผลงานของตนเองผ่านสื่อออนไลน์			

20. ในการระหว่างการเรียนออนไลน์ GWIMBLE ช่วยให้ฉันได้		
ทบทวนการเขียนโครงร่าง (outlining) ผ่านโจทย์ และนำเสนอ		
ผลงานของตนเองผ่านสื่อออนไลน์		
21. ในการระหว่างการเรียนออนไลน์ GWIMBLE ช่วยให้ฉันได้		
ทบทวนการร่างงานเขียน (first drafting) ผ่านโจทย์ และนำเสนอ		
ผลงานของตนเองผ่านสื่อออนไลน์		
ขั้นที่ 3: การเขียนร่างสุดท้าย (Writing the final draft)		
22. GWIMBLE ช่วยแนะนำสื่อเทคโนโลยีทางการเรียนต่างๆ เช่น		
Storybird หรือ Emaze เพื่อสร้างผลงานของตนเอง		
23. GWIMBLE ช่วยแนะนำสื่อเทคโนโลยีทางการเรียนต่างๆ เช่น		
Facebook เพื่อนำเสนอผลงานของตนเอง		
24. ฉันตระหนักได้ถึงความสำคัญของสื่อเทคโนโลยีที่ใช้ในแต่ละ		
บทเรียน		
25. ฉันสามารถสร้างย่อหน้าของงานเขียนของตนเองผ่านสื่อเทคโนโลยี		
ต่างๆ		
26. ในระหว่างการเรียนในห้องเรียน ฉันเรียนรู้ถึงขั้นตอนของการ		
ทบทวนโดยผู้รู้เสมอกันได้ (peer reviewing)		
27. ในระหว่างการเรียนในห้องเรียน ฉันสามารถปรับปรุงงานเขียน		
ของฉันตามกำแนะนำในขั้นตอนของการทบทวนโดยผู้รู้เสมอกัน		
۱۵ (peer reviewing)		
28. ในระหว่างการเรียนในห้องเรียน ฉันสามารถแก้ไขงานของตัวเอง		
ได้		
29. ในระหว่างการเรียนในห้องเรียน ฉันสามารถเขียนการเขียนร่าง		
สุดท้าย (final drafting) ได้โดยการใช้สื่อเทคโนโลยีต่างๆ ได้		
เจตคติที่ดีต่อการสอนการเขียนแบบอรรถลักษณะผ่านสภาพการเรียนการ		
สอน แบบผสมผสาน (GWIMBLE)		
30. ฉันสามารถเขียนย่อหน้าตามโจทย์ได้อย่างสะควกและง่ายคายผ่าน		
การเรียน โดย GWIMBLE		
31. GWIMBLE ช่วยให้ฉันเรียนรู้ในเรื่องของการเขียนภาษาอังกฤษ		
32. GWIMBLE ช่วยให้เกิดความยืดหยุ่นในการเรียนรู้เรื่องของการ		

	T		
เขียนภาษาอังกฤษ			
33. ฉันมีความพึงพอใจในผลงานการเขียนย่อหน้าของตนเองผ่านการ			
เรียนรู้โดยใช้ GWIMBLE			
34. ฉันมีความพึงพอใจในกิจกรรมต่างๆที่ได้ทำจากการเรียนผ่านการ			
เรียนรู้โดยใช้ GWIMBLE			
35. ฉันมีความพึงพอใจในสื่อการเรียนรู้ต่างๆที่ได้ใช้ในการเรียนผ่าน			
การเรียนรู้ โดยใช้ GWIMBLE			
36. ฉันได้แถกเปลี่ยนความคิดเห็นต่างๆกับเพื่อนในชั้นเรียนผ่านการ			
เรียน โดยใช้ GWIMBLE			
37. ฉันเชื่อว่า GWIMBLE นั้นมีความเหมาะสมต่อการเรียนรู้การเขียน			
ในหลากหลายอรรถลักษณะ (genres)			
38. ฉันกิดว่า GWIMBLE ช่วยกระตุ้นให้ฉันได้แสดงกวามเป็นตัวตน			
ผ่านงานเขียนของฉันได้			
39. ฉันชอบการเรียนรู้ โดยใช้ GWIMBLE			
40. ฉันคิดว่าการเรียนแบบผสมผสาน (blended learning) สามารถ			
นำไปประยุกต์ใช้ในรายวิชาอื่นๆได้นอกเหนือจากวิชาการเขียน			
	- <b>I</b>		

ส่วนที่ 2 : เจตคติและคำแนะนำต่อการสอนการเขียนแบบอรรถลักษณะผ่านสภาพการเรียนการสอน แบบผสมผสาน(GWIMBLE)

คำสั่ง: จงตอบคำถามต่อไปนี้เพื่อแสดงความคิดเห็นหรือให้คำแนะนำต่างๆ

คุณกิดว่าขั้นตอนการสร้างงานเขียนจากการศึกษารูปแบบไวยากรณ์และคำศัพท์ที่ใช้ (Modeling the text) สามารถช่วยคุณให้เขียนย่อหน้าในภาษาอังกฤษได้หรือไม่ เพราะเหตุใด?

.....

 คุณกิดว่าขั้นตอนกระบวนการเขียน (Writing process) ช่วยให้กุณได้เรียนรู้ว่าต้องเขียนย่อหน้า ได้อย่างไรและในการเขียนย่อหน้านั้นกวรจะประกอบไปด้วยอะไรบ้างใช่หรือไม่ อย่างไร?

.....

 ลุณคิดว่าขั้นตอนการเขียนร่างสุดท้าย (Writing the final draft) ช่วยให้คุณเขียนย่อหน้าในภาษา อังกฤษได้หรือไม่?

4. คุณชอบกิจกรรมใคมากที่สุดจากการเรียนโดยใช้ GWIMBLE เพราะเหตุใด?

5. กุณกิคว่าสื่อการสอนที่เป็นเทคโนโลยีใดที่เป็นประโยชน์ต่อการเรียนมากที่สุด เพราะเหตุใด?

OnderLondkonn Onnehönn

6. คุณกิดว่าทักษะการเขียนของตนเองพัฒนาขึ้นหรือไม่หลังจากที่เรียนผ่าน GWIMBLE เพราะ เหตุใด?

#### **APPENDIX L: Focus Group Interview Questions**

## **Focus Group Interview Questions**

#### **Research Question**:

What is the students<sup>,</sup> attitude toward genre-based writing instructional module in a blended learning environment (GWIMBLE)?

Interview Schedule	Intended Duration: min.
Interviewee:	Interview began:
Date:	Interview finished:
Place:	Actual duration: mins
Topic: The students, attitude toward genre-based writing instructional module in a blended learning environment (GWIMBLE)	<ul> <li>Questions:</li> <li>1. Which activities in the class do you think influence your writing most?</li> <li>2. What online materials do you think influence your writing the most?</li> <li>3. Do you think GWIMBLE can enhance your writing ability? Can you give example?</li> <li>4. Do you think GWIMBLE can enhance your thinking skills? Can you give example?</li> <li>5. Do you think GWIMBLE are flexible in learning writing?</li> </ul>

## APPENDIX M: The Thai version of GWIMBLE focus group interview

คำถามสำหรับการสัมภาษณ์กลุ่มย่อย

## คำถามงานวิจัย:

อะไรคือเจตคติที่ดีต่อการสอนการเขียนแบบอรรถลักษณะผ่านสภาพการเรียนการสอนแบบ ผสมผสาน(GWIMBLE)?

ตารางการสัมภาษณ์	เวลาเริ่มการสัมภาษณ์
วันที่:	เวลาสิ้นสุดการสัมภาษณ์
สถานที่:	ระขะเวลาการสัมภาษณ์ นาที
หัวข้อ: เจตกติที่ดีต่อการสอนการเขียนแบบอรรถ ถักษณะผ่านสภาพการเรียนการสอนแบบ ผสมผสาน(GWIMBLE) จุฬาลงกรณ์มหา CHULALONGKORN ไ	<ul> <li>คำถาม:</li> <li>1. กิจกรรมใดที่นิสิตคิดว่ามีอิทธิพลต่อการ เขียนของนิสิตมากที่สุด?</li> <li>2. สื่อการสอนออนไลน์ประเภทใดที่นิสิต กิดว่ามีอิทธิพลต่อการเขียนของนิสิตมาก ที่สุด?</li> <li>3. นิสิตกิดว่า GWIMBLE สามารถพัฒนา ทักษะการเขียนของนิสิตได้หรือไม่? กรุณา ยกตัวอย่าง</li> <li>4.นิสิตกิดว่า GWIMBLE สามมารถพัฒนา ทักษะการกิดของนิสิตได้หรือไม่? กรุณา ยกตัวอย่าง</li> <li>5. นิสิตกิดว่า GWIMBLE นั้นยืดหยุ่นต่อ การเรียนทักษะการเขียนหรือไม่?</li> </ul>

#### **APPENDIX N: Letter of Consent**

#### TITLE OF STUDY

The Effects of the Genre-Based Writing Instructional Module in a Blended Learning Environment on English Writing Ability and Thinking Skills of Thai Undergraduate Students.

#### INVESTIGATOR

Patricia Visser Ph.D. Candidate English as an International Language, Chulalongkorn University Email: patriciavisser555@hotmail.com

#### PURPOSE OF STUDY

You are being asked to take part in a research study. Before you decide to participate in this study, it is important that you understand why the research is being done and what it will involve. Please read the following information carefully. Please ask the researcher if there is anything that is not clear or if you need more information.

The purpose of this study is to develop a technology-enhanced, genre-based writing instruction module to enhance the Thai students English thinking skills and writing ability.

#### **STUDY PROCEDURES**

This research is divided into two major phases, which are the development of the genre-based writing instruction module in a blended learning environment, and the experiment. In the experiment stage, the research instruments employed to collect the data is pre-test and post-test, stimulated recall, attitude questionnaire, and the focus group interview. The independent variable is the genre-based writing instruction module in a blended learning classroom. The dependent variables are students<sup>,</sup> writing ability in English, students<sup>,</sup> thinking skills, and students<sup>,</sup> attitude toward learning through the genre-based writing instruction module in a blended writing instruction module in a blended.

This study consists of two phases: the development of the module and the experiment. In phase 1, the development of the module, studying the theories and research relevant to teaching English writing, thinking skills, and genre-based writing and blended learning begins the procedure of this study. Then, the genre-based writing instructional module in a blended learning environment is constructed for the participants.

In phase 2, the experiment stage, the participants are asked to attend the instruction. The researcher first employs the pre-test of English writing ability and thinking skills. Then, the participants are asked to study in the twelve lessons of four units. At the end of each unit, the stimulated recall will be employed to investigate the students<sup>3</sup> thinking skills. At the end of the course, the participants are asked to complete the post-test of English writing ability and thinking skills. The researcher also investigates the students<sup>3</sup> attitude towards the course using the attitude questionnaire and the focus group interview.

#### CONFIDENTIALITY

Any information that is obtained in connection with this study and that can be identified with you will remain confidential.

#### CONSENT

I have read and I understand the provided information and have had the opportunity to ask questions. I understand that my participation is voluntary and that I am free to withdraw at any time, without giving a reason and without cost. I understand that I will be given a copy of this consent form. I voluntarily agree to take part in this study.

Participant's signature	_ Date
Investigator's signature	_ Date

#### **APPENDIX O: The validation of lesson plan**

The validation of the Genre-based Writing Instruction Module in Blended Learning Environment (GWIMBLE) lesson plan is shown in the table below:

Items	<b>E1</b>	E2	E3	IOC
1. Lesson Layout and Design:				
1.1 The layout and design of the lesson are appropriate	1	0	0	0.333
and clear.				
1.2 The layout and design of the lesson are effectively	1	0	0	0.333
organized.				
1.3 The language and layout of the lesson plan are	1	0	1	0.667
accurate.				
1.4 The instructional steps are clear and easy to follow.	1	1	1	1.000
2. Objectives:				
2.1 The terminal objective is appropriate, and achievable	1	1	1	1.000
for the lesson time allocation.				
2.2 The enabling objectives are related to the terminal	1	1	1	1.000
objective.				
2.3 The objectives are relevant and consistent with the	1	1	1	1.000
concept of the lesson.				
3. Stages and Activities:				
• Face-to-face instruction				
3.1 Modeling				
Genre analysis				
3.1.1 The activities are relevant to the "modeling the text"	1	1	1	1.000
stage which allows the students to explore the purpose				
and the language features of the text.				
Thinking skills	1	1	1	1.000
3.1.2 The activities help the students to retrieve,	1	1	1	1.000
recognize, and recall relevant knowledge (remembering)	1	1	1	1.000
3.1.3 The activities help the students to demonstrate the	1	I	1	1.000
understanding of ideas by organizing, comparing, and				
interpreting the text. (understanding)				
3.2 Collaborative writing				
<u>Genre analysis</u> 3.2.1 The activities are relevant to the "collaborative	1	1	1	1.000
	1	1	1	1.000
writing" stage which guides the students to co-construct				
the text by imitating the model text, and prepare the				

students for writing individually.				
Thinking skills				
3.2.2 The activities help the student to apply acquired	1	1	0	0.667
knowledge and implementing the samples in their text.				
(applying)				
3.2.3 The activities help the students to make inferences	1	1	0	0.667
and find evidence to support generalization. (analyzing)				
Online instruction				
3.3 Self-writing				
• <u>Genre analysis</u>				
3.3.1 The activities are relevant to the "self-writing" stage	0	1	1	0.667
which gives the students opportunity to compose and				
monitor the text independently.				
Thinking skill				
3.3.2 The activities help the students to make judgments	0	0	0	0.000
on information validity of ideas, (evaluating)				
3.3.3 The activities help the students to compile element	1	0	0	0.333
together to form a coherent or functional test. (creating)				
3.4. Online tools				
3.4.1 Online tools are appropriate for the lesson.	1	1	1	1.000
3.4.2 Online tools are suitable for students, language	1	1	1	1.000
level.				
3.4.3 Online tools are interesting, motivating, and	1	1	1	1.000
comprehensible.				
				0.78
				I

0.50-1.00 = reserved, 0-0.49 = modified

Chulalongkorn University

## **APPENDIX P: The validation of the pre-test and post-test**

The validation of the pre-test and post-test is shown in table below.

Items	<b>E1</b>	<b>E2</b>	<b>E3</b>	IOC
1. Procedural paragraph				
1.1 The task requires the test takers to write the procedural paragraph.	1	0	1	0.667
1.2 The task assesses the test takers' procedural writing.				
• It requires the students to list the steps on how to cook a dish.	1	0	1	0.667
• It requires the students to present factual information about the dish.	1	0	1	0.667
1.3 The task assess the students the lower thinking skills namely:				
• remembering	1	1	0	0.667
• understanding	1	1	1	1.000
1.4 The task assess the students the higher thinking skills namely:				
• evaluating	1	1	1	1.000
• creating	1	1	0	0.667
1.5 The following verbs applied in the prompt (describe, explain, design) are suitable.				
• describe	1	1	1	1.000
• explain	1	1	1	1.000
• design	1	1	1	1.000
1.6 The word limit (150 – 200 words) is appropriate for the test task.	1	1	0	0.667
1.7 The time allocation (40 minutes) is appropriate for the test takers to complete the tasks.	-1	1	0	0.000
2. Persuasive paragraph				
2.1 The task requires the test takers to write the persuasive paragraph.	0	1	0	0.333
2.2 The task assesses the test takers' persuasive writing.				
• It requires the students to make an argument on the online forum.	1	1	0	0.667
• It requires the students to present factual information about the issue.	0	1	0	0.667
2.3 The task assess the students the lower thinking skill namely:				
	1			

2.4 The task assess the students the higher thinking skills							
namely:							
• Analyze 1 1 0							
Evaluating	1	1	0	0.667			
2.5 The following verbs applied in the prompt are suitable.							
• Describe	-1	1	0	0.000			
Compare	-1	1	0	0.000			
• state opinion	1	1	1	1.000			
2.6 The word limit (150 – 200 words) is appropriate for the	-1	1	0	0.000			
test task.							
2.7 The time allocation (40 minutes) is appropriate for the	-1	1	0	0.000			
test takers to complete the tasks.							
3. Narrative paragraph							
3.1 The task requires the test takers to write the narrative	0	1	1	0.667			
paragraph.							
3.2 The task assesses the test takers' narrative writing.							
• It requires the students to tell their important story.	1	1	1	1.000			
• It requires the students to give the details in the story.	1	1	1	1.000			
3.3 The task assess the students the lower thinking skill							
namely:							
Remembering	1	1	0	0.667			
Understanding	1	1	0	0.667			
3.4 The task assess the students the higher thinking skills							
namely: จุฬาลงกรณ์มหาวิทยาลัย							
Applying	1	1	0	0.667			
• Evaluating	0	1	1	0.667			
3.5 The following verbs applied in the prompt are suitable.							
• describe the situation	0	1	1	0.667			
• Explain	-1	1	0	0.000			
• tell how	1	1	0.333				
• state the reason why -1 1 1							
3.6 The word limit (150 – 200 words) is appropriate for the	-1	1	1	0.333			
test task.							
3.7 The time allocation (40 minutes) is appropriate for the -1 1 1							
test takers to complete the tasks.							
				0.581			
0.50-1.00 = reserved, 0-0.49 = modified							

## **APPENDIX Q:** The validation of the GWIMBLE attitude questionnaire

The validation of the GWIMBLE attitude questionnaire is shown in table below:

	Evaluator				
		E1	E2	E3	IOC
instru	de toward the learning stages in the genre-based actional module in blended learning environment MBLE)				
Stage	1: Modeling the text				
1.	GWIMBLE helps the students realize the purpose of writing in each genre (descriptive, narrative, explanatory, and persuasive).	1	1	1	1.000
2.		0	1	1	0.667
3.		0	1	1	0.667
4.	GWIMBLE helps students to be able to analyze the paragraph organization of each genre (descriptive, narrative, explanatory, and persuasive).	1	1	1	1.000
5.	During the face-to-face session, students study the useful language and structure that are needed to construct the writing in a particular genre.	0	1	1	0.667
6.	During the online learning session, the students are able to compose a paragraph by imitating the sample text through the technology in blended learning tools.	0	1	1	0.667
Stage	2: Writing Process				
7.	GWIMBLE helps Student to focus on writing a paragraph in each genre (descriptive, narrative, explanatory, and persuasive) based on the language and structure from the model of the text.	1	1	1	1.000
8.	GWIMBLE helps students to apply the theories of each genre (descriptive, narrative, explanatory, and persuasive) into practice.	0	1	1	0.667

9. GWIMBLE helps the students to know "what to	1	0	1	0.667
write" in order to accomplish each paragraph				
(descriptive, narrative, explanatory, and persuasive).				
10. GWIMBLE helps the students to know "how to write	1	0	1	0.667
in order to accomplish each paragraph (descriptive,				
narrative, explanatory, and persuasive).				
11. During the face-to-face session, students be able to	0	0	1	0.333
construct the text through the stages of listing,				
outlining and first drafting, peer reviewing, editing,				
and final drafting.				
12. During the face-to-face session, GWIMBLE	0	1	1	0.667
facilitate the students to work collaboratively to				
improve their writing.				
13. During the online learning session, GWIMBLE	1	0	0	0.667
helps students to repeat the stages of listing, outlining				
and first drafting, based on the prompts given, and share their work on a web blog.				
Stage 3: Writing the final draft         14. GWIMBLE introduces the technological tool for	0	1	1	0.333
each type of genre, such as Storybird, Instagram,	0	1	1	0.555
Blog, online forum etc.				
15. Students realize the benefits of the technological tool	0	1	1	0.667
used in each lesson.	0	1	1	0.007
16. Students are able to model the text using the specific	0	1	1	0.667
technological tools.	_			
17. During the face-to-face session, the students know	1	1	1	1.000
how to do the peer review of the task.				
18. During the face-to-face session, the students are able	0	1	1	0.667
to revise the task based on the peer review.				
19. During the face-to-face session, the students are able	0	1	1	0.667
to edit their works.				
20. During the online session, the students are able to	1	1	1	1.000
complete the final draft using based on the				
technological tool mentioned in the face-to-face				
session.				
Attitudes toward the genre based instruction module in				
blended learning environment (GWIMBLE)				
21. Students in the GWIMBLE are convenience in	0	0	1	0.333

completing the tasks.				
22. The GWIMBLE encourages the students to learn English writing.	1	1	0	0.6
23. The GWIMBLE is flexible for the students in terms of learning writing time.	0	1	0	0.3
24. Students feel that learning through the GWIMBLE is easy to learn.	0	1	0	0.3
25. Students are satisfied with the tasks that they learn from the GWIMBLE.	1	1	0	0.6
26. Students are satisfied with the activities that they learn from the GWIMBLE.	1	1	0	0.6
27. Students are satisfied with the materials that they learn from the GWIMBLE.	1	1	0	0.6
28. Students have a chance to discuss with their friends when learning through the GWIMBLE.	1	1	1	1.0
29. The GWIMBLE can enhance writing in English.	0	1	0	0.3
30. Students believe that the GWIMBLE is suitable for learning writing in various genres.	1	1	1	1.0
31. Students think that the GWIMBLE allows them to shows their identity.	1	0	0	0.3
32. Students think that GWIMBLE is effective in terms of improving their writing in English.	0	0	0	0.0
33. GWIMBLE are not difficult to learn.	0	0	0	0.0
34. Students enjoy learning through the GWIMBLE.	1	0	1	0.6
35. The students prefer the blended learning in other courses.	0	0	1	0.3
· · · · · ·				0.6

<sup>0.50-1.00 =</sup> reserved, 0-0.49 = modified

## Part II: Attitude and suggestions about the genre based instructional module in

#### blended learning environment

Questions	Evaluator			IOC	
E1 E2					
1. Do you think the "Modeling the text" helps you to write	1	1	1	1.000	
a paragraph? Why?					
2. Do you think the "writing process" stage facilitate you	1	1	1	1.000	
to learn what and how to write a paragraph? Why?					
Do you think the "writing the final draft" stage helps you to 1 1 1					

write						
a paragraph? Why?						
4. Which activities that you like the most? Why?	1	1	1	1.000		
5. Which technological tools that you think it is benefit for	5. Which technological tools that you think it is benefit for 1 1					
your learning the most? Why?						
6. Do you think your writing is improved after learning 1 1 1						
through the GWIMBLE? Why?						
				1.000		
Part 1 + Part 2						
0.619 + 1.000= 1.619						

0.50-1.00 = reserved, 0-0.49 = modified



**Chulalongkorn University** 

#### **APPENDIX R:** The validation of the GWIMBLE of focus group interview

The validation of the GWIMBLE attitude questionnaire is shown in the table below.

Evaluator			IOC		
Questions	E1	E2	E3		
1. Which activities that you developed in the class do you think influence your writing most?	1	0	1	0.667	
2. What online materials do you think influence your 1 1 1 1 writing the most?					
3. Do you think GWIMBLE can enhance your writing ability? Why?	1	1	1	1.000	
4. Do you think GWIMBLE can enhance your thinking skills? Why?	1	1	1	1.000	
5. Do you think GWIMBLE are flexible in learning writing?	0	1	1	0.66	

0.50-1.00 = reserved, 0-0.49 = modified



**CHULALONGKORN UNIVERSITY** 

#### **APPENDIX S: The evaluation of the student's paragraph**

#### Spicy Stake with Corn Soup

Adam likes meat, vegetables and soup. In his case, I highly recommend my spicy stake with corn soup menu. The tender grilled meat spread with mild spicy sauce. It comes with smooth corn soup which you can feel the scent of diary. The menu is very easy to cook by just following these simple steps. *First*, prepare corn soup by boiling heavy cream in a pot and add corn as much as you like. *Next*, grill several kinds of meat until they are all cooked. *As the meat is cooked*, spice them with Sriraca sauce which you can buy in the supermarket. *Then*, put them in a dish and decorate with green vegetable salad. *Once the dish is ready*, serve it with corn soup that you have prepared in the first step. This menu is not hard to cook and it is also match Adam's likes. If you do not like corn, you can change it to mushroom.

Criteria	Scores	Explain
Introduction	4	The introduction excellently states the main topic and invites the reader to follow the steps of doing something.
Content	3	Reader mostly understands the steps of instruction.
Language features	4	Writer perfectly uses the sequence order, vocabulary, and imperative sentences to describe steps.
Conventions	3	Writer makes a few (1-3) grammatical errors.
Conclusion	4	The conclusion strongly restates the topic sentence and includes suggestion.

#### Writing evaluation

#### Thinking evaluation

Criteria	Scores	Explain
Remembering	<b>GHU4ALON</b>	The writer shows the memory of previously
and		learned content and paragraph organization of
Understanding		procedural writing.
Applying	3	The writing shows the use of language mechanics
		and facts in procedural writing.
Analyzing	3	The students are able to examine and break the
		information into parts. (They are required to
		underline the topic and concluding sentences, and
		circle the transition signals.)
Evaluating	4	Students are able to present the opinion or make
		judgment about information.
Creating	3	Students are able to compile the information and
		ideas.

#### VITA

Patricia Visser is an English Lecturer in the Language and Academic Service Center at the International College for Sustainability Studies, Srinakharinwirot University. She teaches the English fundamental courses that relating to the four skills of English language. Her main research interests include the blended learning, teaching English productive skills such as writing and speaking, curriculum design, and English for specific purposes.

