

CHAPTER II

REMOVAL OF VOLATILE AROMATIC CONTAMINANTS FROM WASTEWATER BY CLOUD POINT EXTRACTION

ABSTRACT

Removal of the aromatic contaminants benzene, toluene, and ethylbenzene from wastewater was investigated using cloud point extraction (CPE). A nonionic surfactant, t-octylphenolpolyethoxylate, was utilized as the separating agent. When the nonionic surfactant solution is heated above the cloud point temperature, phase separation is induced. The micellar-rich phase or coacervate phase and the micellardilute phase are formed. The aromatic contaminants tend to solubilize into the micelles and concentrate in the coacervate phase. The concentration of the solutes in the coacervate increases as temperature, added electrolyte concentration, and degree of alkylation of the aromatic solutes increase.

INTRODUCTION

A novel class of separation processes utilizing a surface active agent are known as surfactant-based separations (1, 2). These are increasingly used in process engineering (3). Processes such as froth flotation and micellar-enhanced ultrafiltration can be effective in environmental clean-up (1, 4). One surfactantbased separation of interest is cloud point extraction (CPE), which has been shown to be an effective technique to remove dissolved organic contaminants from water. This research focuses on cleaning up wastewater containing volatile aromatic pollutants benzene, toluene, and ethylbenzene, which can originate from gasoline tank leakage.

From an economic perspective, the surfactants, which serve as a solvent in the extraction process, have to be recovered. Since, these aromatic solutes have high enough volatility, they can be released from the surfactant solution by vacuum stripping, leaving a solute-free surfactant stream available for reuse (5-7). There have been literature studies of less volatile compounds using CPE such as phenolics (8-10). While these compounds can show excellent separation efficiency, there is no demonstrated efficient way to separate the solute from surfactant for surfactant reuse. Also, it is quite difficult experimentally to study the types of systems used here due to loss of solute by volatilization, so previous investigations have tended to avoid these contaminants despite their importance.

BACKGROUND

Cloud point extraction is a separation technology using the benign polyethoxylate nonionic surfactant as a separating agent (8-19). It has been shown to be an alternative to traditional liquid-liquid extraction because of efficiency, cost effectiveness and environmental friendliness without any usage of toxic and flammable organic solvents (11, 16). This CPE is a specific example of aqueous biphasic extractions (20). When the aqueous nonionic surfactant solution is at a temperature higher than a certain temperature known as cloud point, phase separation is induced, forming two isotropic aqueous phases (8-19, 21, 22). One is rich in surfactant micelles called a micellar-rich phase or coacervate phase. The other phase is lean in surfactant micelles, which has the concentration of surfactant approximately 2 to 20 times the critical micelle concentration (CMC), called a dilute phase. The phase separation is reversible so, both phases can merge together into a single phase upon cooling (11). Dissolved organic solutes will tend to solubilize in surfactant aggregates like micelles and thus concentrate in the coacervate phase, which contains surfactant in concentrated form. The cloud point temperature is sometimes defined at a surfactant concentration of 1 weight % (23), but is not highly concentration dependent (13, 22-24). The minimum cloud point occurs at the lower consolute temperature or lower critical temperature (LCT) at the critical surfactant concentration (22).

To accomplish the phase separation, the temperature of the nonionic surfactant solution must be above the cloud point. The total surfactant concentration must be above the surfactant concentration existing in the dilute phase above the cloud point. Either the solution can be heated or the cloud point of nonionic surfactant reduced below the operating temperature. The cloud point extraction can be a low energy separation process since a surfactant can be chosen with a cloud point below the wastewater operating temperature. Lowering the degree of polymerization of ethylene oxide or lengthening the hydrocarbon chain of the hydrophobic moiety of the nonionic surfactant can depress the cloud point (11, 25, 26). The addition of polar organic solutes, such as a fatty acid, an aliphatic alcohol and phenol generally lower the cloud point (27). Added electrolyte can affect the

cloud point with some anions, such as chloride, sulfate and carbonate depressing the cloud point due to the salting-out effect (24, 28). On the other hand, some ions, such as thiocyanate, iodides and nitrates raise the cloud point due to the salting-in effect (29). Adding anionic surfactant increases the cloud point (24, 30, 31). The effect of electrolytes on the cloud point of a pure nonionic surfactant and a mixed ionic-nonionic surfactant system has been discussed in the literature (24, 30, 32).

Studies of both the microstructure and macroscopic thermodynamic properties of the coacervate have given insight into its nature. Hoffmann et al. (33) studied the kinetics of aqueous nonionic surfactant solutions at the cloud point and found the formation of a new phase at the temperature higher than the cloud point. They stated that the existence of the new phase is controlled by nucleation phenomenon. Turro et al. (34) proved the presence of micelles in that phase by using three types of fluorescence probes as the indicator. Kato et al. (35, 36) studied the microstructure of nonionic surfactant in semidilute solutions of nonionic surfactant including a system at a temperature higher than the cloud point via various techniques. They proposed that below the cloud point, the micelles form entangled networks. When temperature increases, the extent of cross linking increases, forming the multiconnected network as determined by the self-diffusion technique (36). The comparison between the solubilization of organic solute into surfactant aggregates in the coacervate phase and the solubilization into surfactant micelles showed that the thermodynamic solubilization equilibrium constant for each of the aggregates is similar for similar surfactants and solutes (15). The nonideality of mixing of anionic and nonionic surfactants in the coacervate aggregates was shown to be similar to that in micelles existing below the cloud point (31). The last two studies support the hypothesis that the surfactant aggregates in the coacervate are micelle-like in structure in that they have a hydrophobic region and a hydrophilic region where head groups interact in a similar fashion as normal micelles.

Many researchers have studied the cloud point extraction of organic contaminants, but few works have dealt with the volatile organic compounds (VOCs) of great environmental concern (16). We believe that this is due to the experimental difficulty of making accurate measurements on these systems since leakage of these species is difficult to overcome. It is economically worthwhile to study removal of

these pollutants from water because these solutes have high vapor pressures, permitting them to be stripped off from the coacervate phase, leaving this phase solute-free for reuse.

EXPERIMENTAL

Materials

A polydisperse commercial t-octylphenolpolyethoxylate, OP(OE)₇, with an average of 7 moles of ethylene oxide per mole of octylphenol (trade name Igepal CA-620) contributed by Rhodia (Cranbury, USA) was used as the nonionic surfactant in this study. Reagent grade benzene from Labscan Asia Co, Ltd. (Bangkok, Thailand) with purity of 99.7 %, toluene from J. T. Baker (Phillipsburg, USA) with purity of 99.8 %, ethylbenzene from Fluka (Buchs, Switzerland) with purity of 98 % and NaCl from AJAX chemical (Auburn, Australia) with purity of 99.9 % were purchased. All chemicals were used as received. The water was distilled and deionized.

Methods

A solution, containing nonionic surfactant, aromatic solute, and water with and without added electrolyte, was transferred into several identical vials. To prevent headspace loss, the solution must occupy almost all of the vial volume (22mL) to neglect vapor volume. The rubber septa coated with polytetrafluoroethylene (PTFE) were used to seal these vials to make sure that no leakage was occurring. The vials were placed in an isothermal water bath and the phase separation immediately occurred because of the density difference between two phases. When equilibrium was reached, which is defined as the condition where no further change in coacervate volume is observed, the relative phase volumes of each phase were measured by the solution height. The concentrations of nonionic surfactant and aromatic solute in both coacervate phase and dilute phase were measured.

The concentrations of OP(EO)₇ and aromatic solutes were measured by using a CE 2000 series UV-spectrophotometer (Cecil Instrument Limited, Cambridge, England) at 224 nm. and a gas chromatograph with a flame ionization detector (Perkin Elmer, Inc., Shelton, USA), respectively. Because of the high volatility of aromatic solutes, static headspace sampling was used as the sample injection technique with no interference of the high molecular weight nonionic surfactant. The conditions used for determination of the aromatic solute concentrations were as follows; Column: Supelcowax 10; Carrier: Ultra-pure nitrogen with the flow rate of 20 mL/min; Oven temperature: 100 °C isothermal; Injector temperature: 150 °C; Detector temperature: 250 °C. The external standard quantitative calibrations were obtained for the analysis of surfactant and aromatic solutes in both phases. Closure of the material balance is taken as evidence that leakage of the volatile solute is negligible.

RESULTS AND DISCUSSION

In the reported data, surfactant concentrations are reported in mM, but solute concentrations are in ppm because wastewater pollutant concentrations are often designated in these weight-base units. There was no significant effect on the extraction due to changes in an initial concentration of organic solute (trichloroethylene) at low solute/surfactant molar ratio as shown by Kimchuwanit et al. (14). To illustrate the relative magnitude of these concentrations, for our base case of 70 mM surfactant and 100 ppm solute initial concentrations, the solute/surfactant molar ratio is 0.0183 for benzene, 0.0155 for toluene, and 0.0135 for ethylbenzene.

Effect of total surfactant concentration on cloud point extraction of benzene

Although the cloud point temperature is surfactant concentration dependent, under the conditions used here (30 to 110 mM), the cloud points of OP(EO)7 are fairly constant at 22 °C. The addition of 100 ppm benzene can lower the cloud point by 5 °C as shown in Table 1. Fig.1 indicates that as the total surfactant concentration increases, the surfactant concentration in the coacervate phase remains essentially unchanged. The fractional coacervate volume increases with total surfactant concentration, as required from material balance considerations, as shown in Fig.2. The ratio of surfactant concentration in the coacervate phase to that of in the dilute phase (surfactant partition ratio) also remains constant as illustrated in Fig.3. In addition, the benzene partition ratio, which is the ratio of benzene concentration in the coacervate phase to that of in the dilute phase, is not much affected by increasing total surfactant concentration as shown in Fig. 4. There is a higher concentration of micelles in the coacervate phase, leading to a higher micellar solubilization capacity for aromatic solutes. Hence, the percentage of benzene extracted increases. The cloud point extraction of polycyclic aromatic hydrocarbons (PAHs) studied by Sirimanne et al. follows the same trend (17). From Fig. 5, at the lowest temperature studied here (30 °C), at the total surfactant concentration of 110 mM, 86 % of the benzene is extracted into the coacervate phase in a single stage.

Effect of temperature on cloud point extraction of benzene

As temperature increases, the system is further away from the cloud point causing the nonionic surfactant micelles be less water soluble. The dehydration of the hydrophilic polyethoxylate groups in the surfactant increase the inter-surfactant attraction and hence, inter-micellar attraction which makes the coacervate more concentrated and with lower volume as temperature is increased above the cloud point. As the temperature increases, both surfactant and benzene partition ratio substantially increase as shown in Fig. 3 and Fig. 4, respectively. At 50 °C, a surfactant partition ratio exceeding 2000 and a benzene partition ratio exceeding 30 are observed. It is very beneficial to increase the temperature because it gives a very high surfactant partition ratio, which makes surfactant recovery more economical. Nevertheless, there are limitations on increasing temperature. The upper critical temperature can be reached above which the phase separation does not occur (22). Since raising operating temperature is energy intensive, the alternative of adjusting surfactant structure and other solution conditions so the cloud point is substantially below the operating temperature is desirable. However, an increase in temperature does not substantially affect the fraction of benzene extracted into the coacervate phase as shown in Fig. 5. Although the concentration of benzene in the coacervate phase substantially increases as the temperature is raised, the fractional coacervate volume decreases. Therefore these opposing effects results in the fraction of benzene extracted remaining nearly unchanged. However, higher temperature definitely has advantages in that it results in a lower solute concentration in the dilute phase and a higher solute concentration in the coacervate and a resulting lower coacervate phase volume with reduced processing costs downstream in treatment of the coacervate for surfactant recovery.

Effect of added electrolyte on cloud point extraction of benzene

The addition on NaCl to the micellar solution of OP(EO)₇ can depress the cloud point due to the salting-out effect (14, 24, 31). Therefore, it is analogous to an increase in operating temperature. It has been reported that the lowering of the cloud

point is directly related to an increase in added electrolyte concentration. The effect of electrolyte concentration on benzene partition ratio and fraction of benzene extracted at a total surfactant concentration of 70 mM and 30°C is shown in Fig. 6. The result demonstrates that the fractional coacervate volume decreases slightly with increasing salt concentration. The benzene partition ratio increases substantially with increasing NaCl concentration. This added electrolyte effect agrees with previous studies by several groups (12, 14). An increase in NaCl concentration up to 0.6 M at 30° C can increase the benzene partition ratio a few fold. This salinity effect is approximately equivalent to the effect of a 20 °C (from 30 to 50 °C) temperature increase in increasing the benzene partition ratio. Nevertheless, the fraction of benzene extracted is not much affected by increasing the NaCl concentration, which is similar to the result shown in Fig. 5 where an increase in operating temperature has little effect on fraction of benzene extracted into the coacervate phase.

Effect of degree of alkylation of aromatic solutes on cloud point extraction

A series of VOC aromatic solutes in which the degree of alkylation is varied (benzene, toluene, and ethylbenzene) was studied. A higher degree of alkylation of the solutes within a homologous series results in a greater partition ratio for ethylbenzene, toluene, and benzene as shown in Fig. 7. This is in agreement with the solubilization study of organic solutes in aqueous solutions of nonionic surfactant. Where the higher the degree of alkylation (or lower the water solubility) of a homologous series of solutes, the higher the solubilization constant generally is (37). A secondary effect is that the addition of ethylbenzene can depress the cloud point of the system more than the other two solutes as shown in Table 1. Thus, it gives the highest temperature difference between cloud point and operating temperature, which is analogous to increasing the temperature. The same trend with water solubility has been observed in systems where degree of chlorination was varied except at high degrees of chlorination where anomalies are sometimes seen (10, 15). In addition, the fraction of aromatic solutes extracted into the coacervate phase degree of alkylation of the solutes. At the highest operating

temperature studied here (50 $^{\circ}$ C) and the total surfactant concentration of 70 mM., up to 95 %, 89 % and 78 % of ethylbenzene, toluene and benzene are extracted within a single stage, respectively.

Scale-up of cloud point extraction

Essentially all reported cloud point extractions were carried out in batch experiment on a laboratory scale (4, 8-19). In order for this technology to become commercialized, scale-up to continuous, multi-stage units will be necessary. Also, recovery and reuse of the surfactant from the coacervate is crucial for economical operation; hence, the emphasis on volatile solutes here is because they can be stripped away. These two engineering problems are far from trivial; the viscous coacervate phase may cause plugging of extractors or strippers and efficient liquidliquid contact may be difficult to attain in an extractor due to the stickiness and viscous nature of the coacervate phase. Efficient thermodynamic extraction behavior (high partition ratio) is not a sufficient criteria for an efficient integrated separation scheme.

The principles of CPE are analogous to that of a conventional liquid-liquid extraction, except that the solvent can be completely miscible with the feed solution. Fig. 8 shows the integrated flow diagram of the multistage cloud point extraction process including a surfactant recovery unit. The contaminated feed water and a concentrated surfactant solution are fed to a temperature controlled extractor where two streams are mechanically mixed at the temperature above the cloud point. As a result, phase separation takes place. The heavy coacervate phase, which contains the majority of the solutes, settles down at the bottom of the extractor as an extract phase due to a density difference. The dilute phase, which is lighter, will rise up to the top of the extractor as a raffinate phase which will hopefully be clean enough to be returned to the environment. Moreover, a vacuum stripper can strip the aromatic solutes, which have high volatility, from the coacervate phase, so that this resulting surfactant-rich phase can be recycled for reuse. Current work includes design, construction, and operation of a continuous, steady state, multistage trayed liquid-

liquid extractor and a continuous, steady state, packed column vacuum stripper for scale-up of this process.

ACKNOWLEDGMENTS

Financial support for this work was provided by the Thailand Research Fund under The Royal Golden Jubilee Ph.D. Program and The Basic Research Grant. In addition, support was received from the industrial sponsors of the Institute for Applied Surfactant Research including Akzo Nobel Chemicals Inc, Albemarle Corporation, Amway Corporation, Clorox Company, Colgate-Palmolive, Dial Corporation, Dow Chemical Company, DowElanco, E. I. DuPont de Nemours & Co., Halliburton Services Corp., Henkel Corporation, Huntsman Corporation, ICI Americas Inc., Kerr-McGee Corporation, Lever Brothers, Lubrizol Corporation, Nikko Chemicals, Phillips Petroleum Company, Pilot Chemical Company, Procter & Gamble Company, Reckitt Benckiser North America, Schlumberger Technology Corp., Shell Chemical Company, Sun Chemical Corporation, Unilever Inc. and Witco Corporation. John Scamehorn holds the Asahi Glass Chair in Chemical Engineering at the University of Oklahoma. Surfactant was contributed by Rhodia (Cranbury, USA).



REFERENCES

- J. F. Scamehorn and J. H. Harwell (Eds.), Surfactant-Based Separation Processes, Marcel Dekker, New York, 1989.
- 2. J. F. Scamehorn and J. H. Harwell (Eds.), *Surfactant-Based Separations: Science and Technology*, American Chemical Society, Washington, D.C., 2000
- A. P. Kouloheris. Surfactants: Important Tools in Chemical Processing. Chem. Eng. 1989, 96, 130-136.
- E. Pramauro and E. Pelizzetti. The Effect of Surface Active Compounds on Chemical Processes Occurring in Aquatic Environments. Colloid Surf. 1990, 48, 193-208.
- B L. Roberts. The Use of Micellar Solutions for Novel Separation Techniques. Ph.D. Dissertation, University of Oklahoma, 1993.
- U. N. Choori, J. F. Scamehorn, J. H. O'Haver and J. H. Harwell. Removal of Volatile Organic Compounds from Surfactant Solutions by Flash Vacuum Stripping in a Packed Column. Ground Water Monit. Rem. 1998, 18, 157-165.
- M. A. Hasegawa, D. A. Sabatini and J. H. Harwell. Liquid-Liquid Extraction for Surfactant-Contaminant Separation and Surfactant Reuse. J. Envir. Engr. Div. ASCE. 1997, 123, 691-697.
- N. D. Gullickson, J. F. Scamehorn and J. H. Harwell, in *Surfactant-Based Separation Processes* (J. F. Scamehorn and J. H. Harwell, Eds.), Marcel Dekker, New York, 1989, chapter 6.
- S. Akita and H. Takeuchi. Cloud-Point Extraction of Organic Compounds from Aqueous Solutions with Nonionic Surfactant. Sep. Sci. Technol. 1995, 30, 833-846.
- R. P. Frankewish and W. L. Hinze. Evaluation and Optimization of the Factors Affecting Nonionic Surfactant-Mediated Phase Separations. *Anal. Chem.* 1994, 66, 944-954.
- W. L. Hinze and E. Pramauro. A Critical Review of Surfactant-Mediated Phase Separations (Cloud-Point Extraction): Theory and Applications. Crit. Rev. Anal. Chem. 1993, 24, 133-177.

- S. Akita and H. Takeuchi. Equilibrium Distribution of Aromatic Compounds between Aqueous Solution and Coacervate of Nonionic Surfactants. Sep. Sci. Technol. 1996, 31, 401-412.
- R. Ferrer, J. L. Beltran and J. Guiteras. Use of Cloud Point Extraction Methodology for the Determination of PAHs Priority Pollutants in Water Samples by High-Performance Liquid Chromatography with Fluorescence Detection and Wavelength Programming. Analytica Chimica Acta 1996, 330, 199-206.
- 14. W Kimchuwanit, J. F. Scamehorn, S. Osuwan, J. H. Harwell and K. J. Haller. Use of a Micellar-Rich Coacervate Phase to Extract Trichloroethylene from Water. Sep. Sci. Technol. 2000, 35, 1991-2002.
- 15. S. Sakulwongyai, P. Trakultamupatam, J. F. Scamehorn, S. Osuwan and S. D. Christian. Use of a Surfactant Coacervate Phase to Extract Chlorinated Aliphatic Compounds from Water: Extraction of Chlorinated Ethanes and Quantitative Comparison to Solubilization in Micelles. Langmuir 2000, 16, 8226-8230.
- F. H. Quina and W. L. Hinze. Surfactant-Meadiated Cloud Point Extractions: An Environmentally Benign Alternative Separation Approach. Ind. Eng. Chem. Res. 1999, 38, 4150-4168.
- S. R. Sirimanne, J. R. Barr, D.G. Patterson Jr. and L. Ma. Quantification of Polycyclic Aromatic Hydrocarbons and Polychlorinated Dibenzo-p-dioxins in Human Serum by Combined Micelle-Mediated Extraction (Cloud Point Extraction) and HPLC. Anal. Chem. 1996, 68, 1556-1560.
- J. G. Huddleston, H. D. Willauer, S. T. Griffin and R. D. Rogers. Aqueous Polymeric Solutions as Environmentally Benign Liquid/Liquid Extraction Media. Ind. Eng. Chem. Res. 1999, 38, 2523-2539.
- G. Komáromy-Hiller and R. V. Wandruszka. Decontamination of Oil-Polluted Soil by Cloud Point Extraction. Talanta 1995, 42, 83-88.
- C. -L. Liu, Y. J. Nikas, and D. Blankschtein, in Aqueous Biphasic Separation: Biomolecules to Metal Ions (R. D. Roger and M.A. Eiteman, Eds.), Plenum, New York, 1995, pp. 49.
- 21. M. J. Rosen, *Surfactants and Interfacial Phenomena*, 2nd ed., Wiley, New York, 1989, chapter 4.

- 22. J. H. Clint, Surfactant Aggregation, Blackie, Glasgow, 1992, chapter 7.
- 23. X. Domingo, A Guide to the Surfactants World, Edicions Proa, Barcelona, 1995, chapter 8.
- 24. T. Gu and P. A. Galera-Gómez. Clouding of Triton X-114: The Effect of Added Electrolytes on the Cloud Point of Triton X-114 in the Presence of Ionic Surfactants. Colloid Surf. 1995, 104, 307-312.
- T. Gu and J. Sjöblom. Surfactant Structure and Its Relation to the Krafft Point, Cloud Point and Micellization: Some Empirical Relationships. Colloid Surf. 1992, 64, 39-46.
- 26. B. R. Ganong and J. P. Delmore. Phase Separation Temperatures of Mixtures of Triton X-114 and Triton X-45: Application to Protein Separation. Anal. Biochem. 1991, 193, 35-37.
- 27. P. D. T. Huibers, D. O. Shah and A. R. Katritzky. Predicting Surfactant Cloud Point from Molecular Structure. J. Colloid Interface Sci. 1997, 193, 132-136.
- G. Komáromy-Hiller, N. Calkins and R. V. Wandruszka. Changes in Polarity and Aggregation Number upon Clouding of a Nonionic Detergent: Effect of Ionic Surfactants and Sodium Chloride. Langmuir 1996, 12, 916-920.
- 29. L. Marszall. Effect of Electrolytes on the Cloud Point of Ionic-Nonionic Surfactant Solutions. Colloid Surf. 1987, 25, 279-285.
- L. Marszall. Cloud Point of Mixed Ionic-Nonionic Surfactant Solutions in the Presence of Electrolytes. Langmuir 1988, 4, 90-93.
- O. E. Yoesting and J. F. Scamehorn. Phase Equilibrium in Aqueous Mixtures of Nonionic and Anionic Surfactants above the Cloud Point. Colloid Polym. Sci. 1986, 264, 148-158.
- L. Koshy, A. H. Saiyad and, A. K. Rakshit. The Effects of Various Foreign Substances on the Cloud Point of Triton X 100 and Triton X 114, Colloid Polym. Sci. 1996, 274, 582-587.
- H. Hoffmann, H.S. Kielman, D. Pavlovic, G. Platz and W. Ulbricht. Kinetic Investigations at the Cloud Point of Nonionic Surfactants. J. Colloid Interface Sci. 1981, 80, 237-254.
- N. J. Turro and P.-L. Kao. Fluorescence Probes for Aqueous Solutions of Nonionic Micelles. Langmuir 1985, 1, 170-172.

- 35. T. Kato, T. Terao, M. Tsukada and T. Seimiya. Self-Diffusion Processes in Semidilute Solutions of Nonionic Surfactant (C₁₆E₇) Studied by Light Scattering and Pulsed-Gradient Spin Echo Methods. J. Phys. Chem. 1993, 97, 3910-3917.
- 36. T. Kato, N. Taguchi, T. Terao and T. Seimiya. Structure of Networks Formed in Concentrated Solutions of Nonionic Surfactant Studied by the Pulsed-Gradient Spin-Echo Method. Langmuir 1995, 11, 4661-4664.
- 37. P. N. Hurter, P. Alexandridis and T. A. Hatton, in Solubilization in Surfactant Aggregates (S. D. Christian and J. F. Scamehorn, Eds.), Marcel Dekker, New York, 1995, chapter 6.

System \ Solute concentration	0 ppm	100 ppm
Benzene	22 ° C	17 ° C
Toluene	22 ° C	14 ° C
Ethylbenzene	22 ° C	11 ° C

Table 1. Cloud points of 70 mM OP(EO)₇ system.

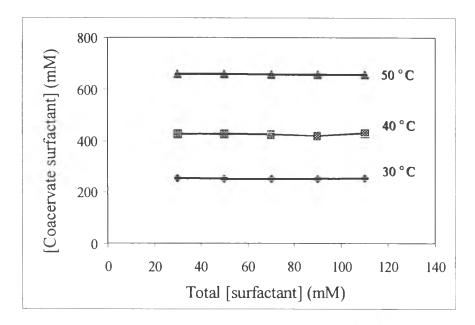


Figure 1. Surfactant concentration in coacervate phase as a function of total surfactant concentration and temperature (system: 100 ppm benzene without added electrolyte).

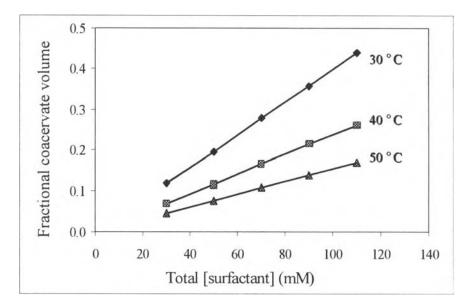


Figure 2. Fractional coacervate volume as a function of total surfactant concentration and temperature (system: 100 ppm benzene without added electrolyte).

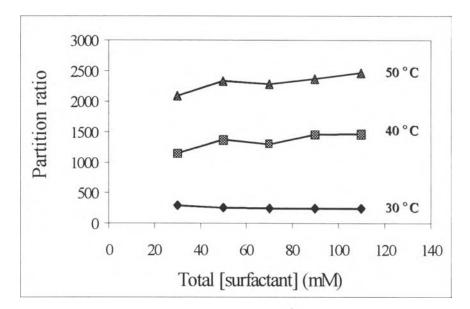


Figure 3. Surfactant partition ratio as a function of total surfactant concentration and temperature (system: 100 ppm benzene without added electrolyte).

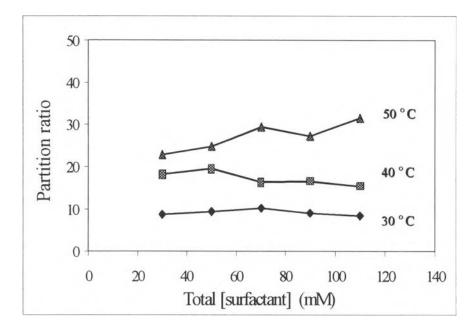


Figure 4. Benzene partition ratio as a function of total surfactant concentration and temperature (system: 100 ppm benzene without added electrolyte).

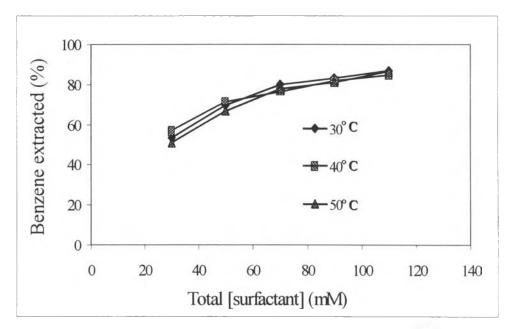


Figure 5. Percentage of benzene extracted in coacervate phase as a function of total surfactant concentration and temperature (system: 100 ppm benzene without added electrolyte).

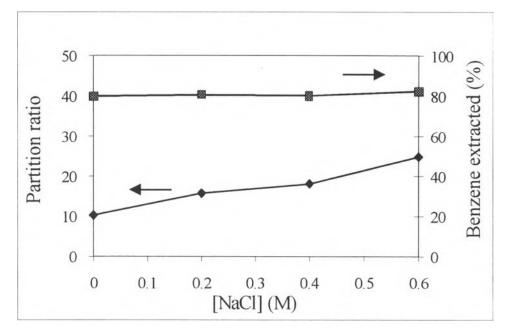


Figure 6. Benzene partition ratio and percentage of benzene extracted in coacervate phase as a function of NaCl concentration (system: 100 ppm benzene, 70 mM surfactant, and 30 °C).

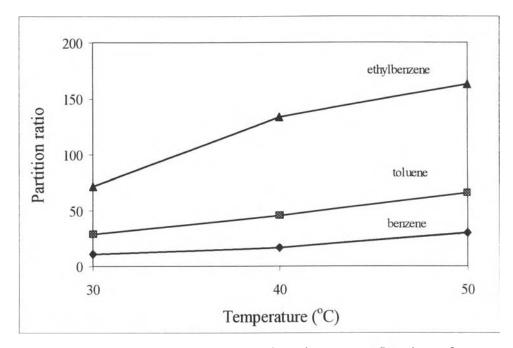


Figure 7. Partition ratio of several aromatic solutes as a function of temperature (system: 100 ppm aromatic solutes, 70 mM surfactant without added electrolyte).

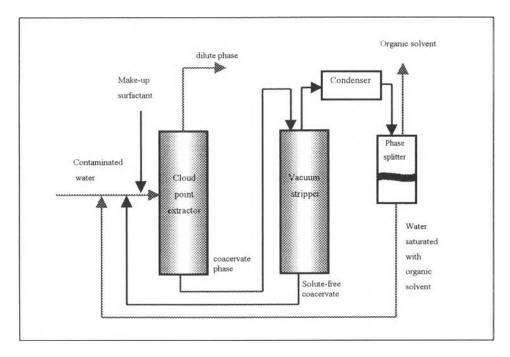


Figure 8. Schematic of integrated process including a multistage cloud point extractor and vacuum stripper.