EFFECT OF *CANNABIS SATIVA* BYPRODUCT SUPPLEMENTATION DURING TRANSITION PERIOD ON MATERNAL BEHAVIOR, FEED INTAKE, COLOSTRUM YIELD AND PIGLET SURVIVAL RATE IN HYPERPROLIFIC SOWS



A Thesis Submitted in Partial Fulfillment of the Requirements for the Degree of Master of Science in Theriogenology Department of Obstetrics Gynaecology and Reproduction Faculty Of Veterinary Science Chulalongkorn University Academic Year 2023 ผลของการเสริมกากกัญชาในช่วงก่อนและหลังคลอดต่อ พฤติกรรมของแม่ ปริมาณอาหารที่กินได้ ปริมาณน้ำนมเหลือง และ อัตราการรอดชีวิตของลูก ในแม่สุกรสายพันธุ์ลูกดก



วิทยานิพนธ์นี้เป็นส่วนหนึ่งของการศึกษาตามหลักสูตรปริญญาวิทยาศาสตรมหาบัณฑิต สาขาวิชาวิทยาการสืบพันธุ์สัตว์ ภาควิชาสูติศาสตร์-เธนุเวชวิทยาและวิทยาการสืบพันธุ์ คณะสัตวแพทยศาสตร์ จุฬาลงกรณ์มหาวิทยาลัย ปีการศึกษา 2566

Thesis Title	EFFECT OF CANNABIS SATIVA BYPRODUCT
	SUPPLEMENTATION DURING TRANSITION
	PERIOD ON MATERNAL BEHAVIOR, FEED
	INTAKE, COLOSTRUM YIELD AND PIGLET
	SURVIVAL RATE IN HYPERPROLIFIC SOWS
By	Mr. Rafa Boonprakob
Field of Study	Theriogenology
Thesis Advisor	Professor PADET TUMMARUK, D.V.M., M.Sc., Ph.D.
Thesis Co Advisor	Associate Professor SORNKANOK VIMOLMANGKANG,
	R.Ph., M.Sc.,Ph.D.

Accepted by the FACULTY OF VETERINARY SCIENCE, Chulalongkorn University in Partial Fulfillment of the Requirement for the Master of Science

Dean of the FACULTY OF
VETERINARY SCIENCE

(Professor SANIPA SURADHAT, D.V.M., Ph.D.)

THESIS COMMITTEE

Chairman

(Assistant Professor SUPPAWIWAT PONGLOWHAPAN,

D.V.M., M.Sc., Ph.D.)

\_\_\_\_\_ Thesis Advisor

(Professor PADET TUMMARUK, D.V.M., M.Sc., Ph.D.)

\_\_\_\_\_ Thesis Co-Advisor

(Associate Professor SORNKANOK VIMOLMANGKANG,

R.Ph., M.Sc., Ph.D.)

Examiner

(Associate Professor BOONRIT THONGSONG, D.V.M.,

M.Sc., Ph.D.)

External Examiner

(Professor Chaiyapoom Bunchasak, M.Sc., Ph.D.)

ระฟ้า บุญประกอบ : ผลของการเสริมกากกัญชาในช่วงก่อนและหลังคลอดต่อ พฤติกรรมของแม่ ปริมาณอาหาร ที่กินได้ ปริมาณน้ำนมเหลือง และ อัตราการรอดชีวิตของลูก ในแม่สุกรสายพันธุ์ลูกดก. ( EFFECT OF *CANNABIS SATIVA* BYPRODUCT SUPPLEMENTATION DURING TRANSITION PERIOD ON MATERNAL BEHAVIOR, FEED INTAKE,COLOSTRUM YIELD AND PIGLET SURVIVAL RATE IN HYPERPROLIFIC SOWS) อ.ที่ปรึกษาหลัก : ศ. น.สพ.ดร.เผด็จ ธรรมรักษ์, อ.ที่ปรึกษาร่วม : รศ. ภณู.ดร.สรกนก วิมลมั่งกั่ง

้อุตสาหกรรมการเลี้ยงสุกรในปัจจุบันกระบวนการอักเสบและปวดในแม่สุกรหลังคลอดมีความสำคัญอย่างมาก ้ต่อสวัสดิภาพสัตว์กัญชามีชื่อทางวิทยาศาสตร์ *Cannabis sativa* เป็นพืชสมุนไพรที่มีฤทธิ์ในการลดปวดลดอักเสบและลดไข้และ เป็นแหล่งที่อคมไปด้วยเยื่อใยวัตถประสงค์ในการศึกษาครั้งนี้เพื่อศึกษาผลที่ได้จากเสริมกากกัญชา(*Cannabis sativa* byproducts) ในแม่สุกรก่อนคลอดและหลังคลอด 7-10 วัน (transition period) ต่อพฤติกรรมการแสดงออกของแม่สุกรหลังคลอดปริมาณ ้อาหารที่กินได้ภาวะท้องผูก ระยะเวลาการคลอดปริมาณน้ำนมเหลืองและประสิทธิภาพทางการผลิตในลูกสุกรการทดลองครั้งนี้ ทำในแม่สูกรจำนวน 100 แม่สายพันธ์ผสมแลนด์เรซ x ยอร์คเซียร์แม่สุกรถูกจัดแบ่งตามลำคับท้องเป็น 2 กลุ่มได้แก่กลุ่มควบคุม 54 แม่และกลุ่มทุดลอง 46 แม่กลุ่มควบคมใด้รับอาหาร 3.0-3.5 กิโลกรับ/ตัว/วัน ในช่วง 7 วันก่อนและหลังคลอดในขณะที่ กลุ่มทุดลองได้รับอาหารเช่นเดียวกับกลุ่มควบคุมแต่เสริมกากกัญชาจำนวน 150 กรัม/ตัว/วันโดยมีความเข้มข้นของสารออกฤทธิ์ แคนนาบินอยค์ (CBD) หลังผ่านการวิเคราะห์อยู่ที่ 0.24 % (w/w) ดังนั้นแม่สุกรได้รับ CBD จำนวน 360 มิลลิกรัม/ตัว/วัน อาหาร แม่เลี้ยงลูกเดิมของฟาร์มมีเยื่อใย 4.3% ในขณะที่อาหารทดลองเสริมกากกัญชา จะมีสัดส่วนเยื่อใย 16.9 % กล้องวงจรปิดถูกติดตั้ง บนฝ้าเพคานของโรงเรือน เพื่อสังเกตและบันทึกพฤติกรรมการแสดงออกของสุกรภายใน 24 ชั่วโมงหลังกลอด ระยะเวลา ในการแสดงออกของแต่ละพฤติกรรมของแม่สุกรได้ถูกบันทึกอย่างละเอียดได้แก่ การนอน การนั่ง การขึ้น การกินอาหาร และ การเลี้ยงถูก นอกจากนี้ในแม่สุกรที่มีอุณหภูมิทางทวาร ≥39.5 องศาเซลเซียสจะถูกพิจารณาว่ามีใข้คะแนนมูลสุกรในแม่ที่ ≤2 ้จะถกพิจารณาว่าเป็นแม่ท้องผกในวันที่สามหลังคลอด แม่สกรกล่มทดลองมีสัดส่วนของแม่สกรที่เป็นไข้น้อยกว่ากล่มควบคม (20% และ 38.9% ตามลำคับ P=0.051) ในขณะที่แม่สุกรกลุ่มที่ได้รับกากกัญชา จะมีระยะเวลาในการยืนและการเข้ากินอาหาร ที่มากกว่ากลุ่มควบคุม (P<0.05) เป็นที่น่าสนใจว่าแม่ที่ไม่พบท้องผูกจะใช้ระยะเวลาในการเข้ากินอาหารมากกว่ากลุ่มแม่ที่ท้องผูก (P = 0.006) ความชุกของสัดส่วนแม่ที่ท้องผูกในกลุ่มทดลองน้อยกว่ากลุ่มควบคุมอย่างมีนัยยสำคัญ (17.4 และ 81.5% ตามลำคับ P<0.001 ) นอกจากนี้แล้วแม่กลุ่มเสริมกากกัญชากินอาหารได้มากกว่ากลุ่มควบคุม (P<0.05) ปริมาณน้ำนมเหลือง การกิน ้นมน้ำเหลืองได้ในถูกสุกรและอัตราการตายก่อนหย่านม ไม่แตกต่างกันในระหว่างกลุ่มควบคุมและทดลอง (P >0.05) สรุปได้ว่า การเสริมกากกัญชาในช่วงเปลี่ยนผ่านก่อนและหลังกลอด 7-10 วัน ในภมิอากาศร้อนชื้นส่งผลดีในเรื่องลดปัญหาแม่สกรท้องผก .เพิ่มพฤติกรรมที่ดีในการผลผลิต เช่น ระยะเวลาในการยืน และกินอาหารของแม่ในช่วงเวลา 24 ชั่วโมงหลังกลอด

วิทยาการสืบพันธุ์สัตว์

2566

ปีการศึกษา

ลายมือชื่อนิสิต ..... ลายมือชื่อ อ.ที่ปรึกษาหลัก ..... ลายมือชื่อ อ.ที่ปรึกษาร่วม .....

#### # # 6470012231 : MAJOR THERIOGENOLOGY

KEYWORD: constipation, farrowing, hemp, lactation, pig

Rafa Boonprakob : EFFECT OF *CANNABIS SATIVA* BYPRODUCT SUPPLEMENTATION DURING TRANSITION PERIOD ON MATERNAL BEHAVIOR, FEED INTAKE,COLOSTRUM YIELD AND PIGLET SURVIVAL RATE IN HYPERPROLIFIC SOWS. Advisor: Prof. PADET TUMMARUK, D.V.M., M.Sc., Ph.D. Co-advisor: Assoc. Prof. SORNKANOK VIMOLMANGKANG, R.Ph., M.Sc., Ph.D.

In the modern swine industry, addressing inflammation and pain in sows after farrowing is a crucial animal welfare concern. Cannabis sativa, a medicinal plant, possesses properties that serve as an analgesic, anti-inflammatory, and antipyretic, while also being abundant in fiber. The objective of this study is to examine the impact of supplementing sows with Cannabis sativa byproducts during transition periods on various aspects including postpartum behavior, feed intake, constipation, farrowing duration, colostrum yield, and piglet performance. The experiment involved a total of 100 Landrace × Yorkshire sows. The sows were distributed according to parity numbers into 2 groups, i.e., control (n = 54) and treatment (n = 46). The control group was provided with a lactation diet 3.0-3.5 kg per day for a period of seven days before and after farrowing. The treatment groups received the same quantity of the diet but with an additional supplementation of 150 g/d of Cannabis sativa byproduct. The byproduct was analyzed and found to contain 0.24% (w/w) concentration of cannabidiol (CBD), resulting in a daily intake of 360 mg of CBD per sow. The conventional lactational diet had a dietary fiber content of 4.3%, whereas the diet supplemented with Cannabis sativa byproduct had a higher content of 16.9% dietary fiber. Video cameras were employed to observe and document the behavior of sows within the initial 24 h after farrowing. The duration in which sows engaged in activities such as sleeping, sitting, standing, feeding, and nursing their piglets was quantified. Additionally, the rectal temperature of the sows was measured, and a temperature equal to or exceeding 39.5 °C was considered indicative of fever. The fecal score of the sows was assessed and a fecal score of  $\leq 2$  was classified as constipation. On the third day postpartum, the proportion of sows with fever in the treatment group was lower than that in the control group (20.0% and 38.9% respectively, P=0.051). Sows receiving supplementation with Cannabis sativa byproducts exhibited increased durations of standing and feeding compared to the control group (P < 0.05). Notably, sows without constipation issues spent more time consuming feed than those experiencing constipation (P=0.006). The prevalence of constipation was significantly lower in the treatment group compared to the control group (17.4% and 81.5%, respectively, P < 0.001). Furthermore, the postpartum sows demonstrated increased feed intake following the supplementation of *Cannabis sativa* byproducts (P<0.05). Sow colostrum yield, piglet colostrum intake, piglets mortality and other piglets traits did not differ between control and treatment groups (P>0.05). In conclusion, supplementing Cannabis sativa byproducts during the transition periods in peri-parturient sows under tropical conditions resulted in a reduction in constipation issues and improved sow activities, such as increased time spent standing and consuming feed within the first 24 h postpartum.

Field of Study:	Theriogenology	Student's Signature
Academic	2023	Advisor's Signature
Year:		 Co-advisor's Signature

# ACKNOWLEDGEMENTS

This study was carried out at the Department of Obstetrics, Gynaecology and Reproduction, Faculty of Veterinary Science, Chulalongkorn University, in co-operation with Centre of Excellence in Swine Reproduction, Chulalongkorn University, Bangkok, Thailand. This research was funded by The National Research Council of Thailand (NRCT) (N42A660892) and the Thailand Science Research and Innovation Fund, Chulalongkorn University (CU\_FRB65\_food (19)183\_31\_02). The research grant was supported by a Graduate School Thesis Grant, Chulalongkorn University. Research assistance scholarship was supported by the Centre of Excellence in Swine Reproduction, Chulalongkorn University. The authors are grateful to Livestock Production Betagro Group and their staff for providing animals and facilities used during experimental process of the master thesis.

I would like to state my sincere gratitude to the following persons:

Many thanks to Assist. Prof. Dr. Suppawiwat Ponglowhapan, head of the Department of Obstetrics and Gynaecology for accepting me as a member of the OGR family where the home feelings always overflow my heart. His kindness, warmth, and caring snacks encouraged and gave me a lot of positive energy during the period of earning my Master's degree.

I would like to thank my respectful scientific advisor, Prof. Dr. Padet Tummaruk, for believing, accepting, teaching, and allowing me to be his student and supported me in everything. He teaches how to perform statistical analysis on my research data, enabling the practical application of the statistical analysis in real work situations. More important than anything else, the teacher may be a teacher without any hidden agenda or ulterior motives. They praise what's good and critique what's not, which leaves a strong impression and earns great respect.

My co-advisor, Assoc.Prof. Dr. Sornkanok Vimolmangkang, my co-advisor specialist supervisor in Department of Pharmacognosy for provide knowledge about Cannabis Sativa byproduct, including its benefits and precautions, along with procuring samples for research work in my swine farm.

I want to express my gratitude to the executive team leadership at Betagro Group, including Mr. Khomsun Pintapakung, Dr. Orawan Fakkham, Dr. Susichol Sitthinan, and Dr. Sukasom Nakarattanakorn. Their generous permission to pursue my Master's degree and carry out research played a crucial role in successfully completing my research work. The support of both the faculty and management was indispensable, and without them, my graduation might not have been possible.

I would like to thank my colleague, Dr. Natchanon Dumneim, and the 6th-year student who assisted in collecting research data, monitoring pig births at night, conducting experiments, and diligently entering data into the forms until completion

Thanks to Dr. Chutikan Srisang and Dr. Preechaphon Taechamaeteekul, especially Dr. Chutikan who helped review and taught me how to put the thesis into the system. If it weren't for her guidance, I probably wouldn't have completed my degree

Many thanks to the veterinarian and staff on-farm for helping me collect samples. Thanks a lot to Scientist Junpen Suwimonteerabutr for industrious laboratory days and then getting back room when the Bangkok road was late to drive your car without traffic jams. Our lab work was successful because of all of you.

My special thanks to my best manager swine farm, Rachata Thongjun, Thank you for providing assistance, convenience, accommodation, food, and labor from the stockperson. Make the work easier and data collection more convenient, and pass through it smoothly.

Finally, I must express my heartfelt appreciation to my mother, Metta, whose unwavering and exceptional support throughout my time as a graduate student has been truly invaluable. It is undeniable that without her, I would not have achieved my current position and accomplishments.

# **TABLE OF CONTENTS**

Page
ABSTRACT (THAI) iii
ABSTRACT (ENGLISH)iv
ACKNOWLEDGEMENTSv
TABLE OF CONTENTS
List of Tables viii
List of Figuresix
CHAPTER I INTRODUCTION
Importance and rationale
Objectives of the study
Expected output
CHAPTER II LITERATURE REVIEW5
The use hyperprolific genetics in modern swine industry5
Feeding management during transition period6
Use of <i>Cannabis sativa</i> in animal diet7
CHAPTER III MATERIALS AND METHODS10
Animals10
General management, backfat measurement and farrowing supervision11

Data collections	14
Bodyweight measurement and colostrum intake	16
Statistical analyses	16
CHAPTER IV RESULTS	19
Descriptive data	19
Reproductive parameters, farrowing duration, and rectal temperature	22
Behaviour of sows during the first 24 h postpartum	24
Constipation and sow feed intake	26
Piglet colostrum intake and performances	
CHAPTER V Discussion	31
Fever and farrowing duration	31
Behavior of sows during the first 24 h postpartum	34
Constipation and feed intake	36
Piglet colostrum intake and performances	
Limitation of CBD treatment	
REFERENCES	41
VITA	49

# **List of Tables**

Table 1 Descriptive statistics on reproductive performance of Landrace $\times$ Yorkshire
sows and the characteristics of their piglets included in the experiment
Table 2 Reproductive data from sows in the control group, which received a
conventional lactation diet, compared with the reproductive data from sows that
received the conventional lactation diet supplemented with Cannabis sativa byproduct
(treatment group) at a rate of 150 g/sow/day for a period of 7 days both before and
after farrowing (least-square means ± SEM)
Table 3 The behavior of sows during the first 24 h postpartum in the control group,
which received a conventional lactation diet, compared with the behavior of sows that
received the conventional lactation diet supplemented with Cannabis sativa byproduct
(treatment group) at a rate of 150 g/sow/day for a period of 7 days both before and
after farrowing (least-square means ± SEM)25
Table 4 The colostrum intake and performance of piglets from sows that received
Cannabis sativa byproduct supplementation during the transition period (treatment)
compared with those from the control group (least-square means $\pm$ SEM)29

# **List of Figures**



# ABBREVIATIONS

°C	degree Celsius
μg	microgram
μl	microliter
cm	centimeter
CORR	correlation
CV	coefficient of variation
ELISA	enzyme-linked immunosorbent assay
g g	gram
GLIMMIX	generalized linear mixed model
GLM	generalized linear model
h	hour
IU	international unit
kg	kilogram
LH	luteinizing hormone
LSD	least significant difference
M จุฬาลงกรณ์มหา	molarาลัย
Mcal HULALONGKORN	megacalories
MF	number of mummified fetuses per litter
mg	milligram
min	minute

#### **CHAPTER I**

#### **INTRODUCTION**

#### **Importance and rationale**

Due to genetic improvement, the modern sows that had large litter size are now currently used in swine industry in major pig producing countries worldwide including Thailand. In tropical regions, there is a consistent upward trend in both the average litter size and the percentage of sows with litter sizes exceeding 16 piglets per litter (referred to as hyperprolific sows) among the new genetic sows (Taechamaeteekul et al., 2022; Vongsariyavanich et al., 2021). An earlier study has revealed that the duration of farrowing in the modern hyperprolific sows in a commercial swine herd in Thailand with a total number of piglets born per litter (TB) of 17.0 is as long as 5.6 h (Vongsariyavanich et al., 2021). The extended duration of farrowing can increase the proportion of sows that had fever during the first few days postpartum and causing a high incidence stillborn piglets (Tummaruk & Pearodwong, 2015). According to Langendijk et al. (2018), an extended duration of the foetus remaining in the uterus during the second stage of parturition (expulsion stage) increases the risk of stillbirth or neonatal mortality due to compromised blood oxygen saturation. In Europe, the average farrowing duration in modern hyperprolific sows with extremely large litters can be longer than 7 h (Oliviero et al., 2019) and the percentage of piglet with low birth weight is also increasing (Edwards et al., 2019). The piglet birth weight is the most important factor associated with survival rate and performance of pre-weaning piglets (Muns et al., 2016). In Thailand, the percentage of piglets that had birth weight below 1.0 kg in the litters with 17.5 TB accounts for 30.5% of the lived born piglets

(Juthamanee & Tummaruk, 2021). These challenges can result in diminished vitality among newborn piglets, increasing their vulnerability to factors such as starvation and hypothermia. Consequently, there is an elevated risk of a substantial proportion of piglets succumbing before reaching the weaning stage, particularly within the initial days following birth (Muns *et al.*, 2016). The use of modern hyperprolific sows in the swine industry has given rise to numerous challenges concerning neonatal piglets (Baxter *et al.*, 2008; Farmer & Edwards, 2022; Udomchanya *et al.*, 2019). As a result, it is imperative to explore further management and feeding strategies to mitigate neonatal piglet losses.

The time period from 105 days of gestation to farrowing is generally known as the transition period (Theil *et al.*, 2011). This period holds great complexity and significance as it involves hormonal changes, metabolic and nutritional adjustments, all of which greatly influence the performance of lactating sows (Feyera *et al.*, 2017). In this period, maternal nutrition can be transferred to the fetus, subsequently impacting the energy status and colostrum production of the sows during the time around parturition (Feyera *et al.*, 2017). During the last decade, a number of research has been conducted to evaluate optimal feeding strategies to reduce neonatal loss of piglets (Feyera *et al.*, 2017; Khamtawee *et al.*, 2021; Tucker *et al.*, 2022). For instance, 5providing a transition diet with high fiber feed can prolong energy uptake from hind gut fermentation and decrease the farrowing duration in sows (Feyera *et al.*, 2017). Moreover, feeding a high fiber diet in prepartum sows can also decrease the incidence of constipation (Oliviero *et al.*, 2009).

In the modern swine industry, addressing inflammation and pain in sows after farrowing is a crucial animal welfare concern (Martínez-Burnes *et al.*, 2021). For swine

veterinarians, it is crucial to employ suitable anti- inflammatory medications (Plush et al., 2021; Tummaruk & Sang-Gassanee, 2013) and implement effective pain management strategies for postpartum sows. Hence, there is a pressing need to thoroughly explore practical approaches that involve providing both high-fiber diets and anti-inflammatory agents to prepartum and postpartum sows. Cannabis sativa, a medicinal plant, possesses properties such as analgesic, anti- inflammatory and antipyretic effects (Cabrera et al., 2021; Fallahi et al., 2022). Additionally, Cannabis sativa is known to contain a significant amount of dietary fiber (Fallahi et al., 2022). During the pharmacological extraction process of *Cannabis sativa* for both human and animal medicine, more than 90% of the byproducts are generated. As a result, the pharmaceutical manufacturing of Cannabis sativa for medical and veterinary applications is projected to produce a significant volume of waste in the coming years. Consequently, it becomes imperative to investigate the potential utilization of these byproducts in order to achieve zero waste in the Cannabis sativa industry. In recent studies, it has been found that the inclusion of hemp seed in the diet of sows during late gestation and lactation can enhance the oxidative status in both the sows and their offspring (Palade et al., 2019). However, the potential advantages of dietary hemp supplementation on sow reproductive performance and piglet characteristics, including colostrum intake, have not yet been established. Additionally, to the best of our knowledge, there have been no investigations conducted on the utilization of *Cannabis* sativa byproducts in livestock animals.

## **Objectives of the study**

To examine the impacts of supplementing *Cannabis sativa* byproducts during transition periods in peri-parturient sows on various aspects, including postpartum behavior, feed intake, constipation, farrowing duration, sow rectal temperature, colostrum IgG levels, and piglet mortality within the first week of post-natal life.

#### **Expected output**

1. Supplementing *Cannabis sativa* byproducts during the transition periods in peri-parturient sows under tropical conditions can reduce constipation problem and improved sow farrowing performances.

2. Supplementing *Cannabis sativa* byproducts during the transition periods in peri-parturient sows under tropical conditions can improve the average daily feed intake of postpartum sows.

3. Supplementing *Cannabis sativa* byproducts during the transition periods in peri-parturient sows under tropical conditions can improve sow colostrum yield, IgG concentration and reproductive outcomes.

4. Supplementing *Cannabis sativa* byproducts during the transition periods in peri-parturient sows under tropical conditions can lead to improvements in piglet colostrum intake and reduce piglet mortality rate during the first week of life.

#### **CHAPTER II**

#### LITERATURE REVIEW

#### The use hyperprolific genetics in modern swine industry

Due to genetic improvement, the modern sows that had large litter size are now currently used in swine industry in major pig producing countries worldwide including Thailand. In tropical countries, the average litter size as well as the proportion of sows that have litter size above 16 piglets per litter (i.e., hyperprolific sows) of the new genetic sows are increasing continuously (Taechamaeteekul et al., 2022; Vongsariyavanich et al., 2021). An earlier study has revealed that the duration of farrowing in the modern hyperprolific sows in a commercial swine herd in Thailand with a total number of piglets born per litter (TB) of 17.0 is as long as 5.6 h (Vongsariyavanich et al., 2021). The extended duration of farrowing can increase the proportion of sows that had fever during few days postpartum and high stillbirth rate (Tummaruk & Pearodwong, 2015; Tummaruk & Sang-Gassanee, 2013). Langendiik et al. (2018) has been reported that the longer time the foetus remains in the uterus during the second stage of parturition (i.e., expulsion stage), the higher risk of either stillbirth or neonatal mortality due to poor blood oxygen saturation. In Europe, the average farrowing duration in modern hyperprolific sows with extremely large litters can be longer than 7 h (Oliviero et al., 2019) and the percentage of piglet with low birth weight is also increasing (Edwards et al., 2019). In Thailand, the percentage of piglets that had birth weight below 1.0 kg in the litters with 17.5 TB accounts for 30.5% of the lived born piglets (Juthamanee and Tummaruk ,2021). These problems can cause poor vitality in newborn piglets, predisposing factors for starvation and hypothermia and

ultimately lead to high proportion of piglets died before weaning particularly during the first few days postpartum (Muns et al., 2016). Nevertheless, other factors associated piglet characteristics, such as body shape and intra-uterine growth restriction (IUGR), are also important (Farmer & Edwards, 2022; Vallet et al., 2013). This morphological trait is associated with IUGR piglets, so call dolphin-like head shape (Vallet et al., 2013). The IUGR characteristics is associated with piglet vitality and their ability to consume colostrum (Baxter et al., 2020; Edwards et al., 2019). Neonatal piglet characteristics associated with vitality include IUGR, birth weight, body shape and colostrum intake (van Rens et al., 2005). The placenta size and efficiency are important biological marker for fetal development (Foxcroft et al., 2009). The percentage of IUGR in the neonatal piglets is associated with the quality of sows' placenta (Baxter et al., 2008). In large litter, intra-uterine crowding decreases the surface area available per fetus. The use of modern hyperprolific sows in swine industry has led to many problems in neonatal piglets (Udomchanya et al., 2019; Ward et al., 2020). Therefore, additional management strategies should be investigated to minimize the neonatal loss of piglets.

### Feeding management during transition period

The period of time during 105 days of gestation until the day of farrowing is generally known as transition period (Theil *et al.*, 2011). This period of time is very complex and importance due to the several hormonal, metabolic nutritional changes and corresponds to the lactating sows after parturition (Feyera *et al.*, 2017). During this period, nutrition can be transferred from dams to the fetus and subsequently influence the energy status as well as colostrum production of the sows around parturition. During the last decade, a number of research has been done to evaluate optimal feeding strategies reduce neonatal loss of piglets. For instance, providing a transition diet with high fiber feed can prolong energy uptake from hind gut fermentation and decrease the farrowing duration in sows (Feyera *et al.*, 2017). Moreover, feeding a high fiber diet in prepartum sows can also decrease the incidence of constipation (Oliviero *et al.*, 2010). Currently, treatment of inflammation and pain management in postpartum sows is an important issue for animal welfare in modern swine industry (Martínez-Burnes *et al.*, 2021). In practice, it is very important for swine veterinarian to utilize appropriate anti-inflammatory drug (Plush *et al.*, 2021) and perform efficient pain management for postpartum sows. Therefore, a practical solution to provide prepartum and postpartum sows with both high fiber diet and anti-inflammatory agent should be concentratedly investigated.

#### Use of Cannabis sativa in animal diet

Recently, the use of *Cannabis sativa*, generally known as hemp, has been intensively reviewed (Fallahi *et al.*, 2022). In recently publication, interest in cannabis plants use has grown owing to medical properties. Several compositions of this *Cannabis sativa* plant, for instance; seeds, leaves, flowers, and stems are used in human medicine and hemp industry. CBD abbreviation from Cannabidiol has several properties advantage; anti-inflammatory, antioxidative, analgesic or reduce pain and anti-depressant effects. CBD is a non-psychoactive that can stimulate both of central and peripheral nervous system in many different species. In veterinary medicine both of companion and livestock animals have several reports to adapt these beneficial properties to help improve health and productive performances. In companion animals: dogs and cats, CBD has been used to alleviate cancer pain, osteoarthritis, neuropathic pain, and mood disorders (Hartsel *et al.*, 2019; Kogan *et al.*, 2019). In goat, supplementation of CBD can increase milk yield and concentration of conjugated fatty acid and PUFAs in the milk (Cozma *et al.*, 2015). Moreover, in livestock animals, stress level will be drop dramatically after adding hemp to male Holstein diets (with a target dose of 5.5 mg/kg CBDA). Improve welfare issue by increasing the good behavior. Group of Holstein diet that receive the hemp shown lying behaviors more than control group and decrease in cortisol level and PGE2 level different significantly (Kleinhenz *et al.*, 2022).

In swine industry, many researchers demonstrated that CBD have many beneficial advantages on neurological system for instance; relieve pain and brain damage or Hypoxic- ischemic (HI) from lack of oxygen saturation or oxygen insufficient in brain tissue (Garberg *et al.*, 2017). Moreover, interesting report in pregnant sows, supplementation of CBD for 10 days before farrowing and 21 days after farrowing (lactating periods) can improve oxidative status during lactation (Palade *et al.*, 2019).

*Cannabis sativa* is a medical plant that have analgesic, anti-inflammatory and antipyretic properties (Cabrera *et al.*, 2021). Moreover, the *Cannabis sativa* also rich in fiber composition. During pharmacological preparation of *Cannabis sativa* for human/ animal medicine, over 90% of byproduct is archived from the extraction process. Thus, in the future, the pharmaceutical production of *Cannabis sativa* for medical and/or veterinary drug will obtain a lot of waste. Therefore, to obtain zero waste in the hemp industry, the use of the byproduct needs to be concerned. Recently, the supplement of dietary hemp seed in sows during late gestation and lactation can

significantly improve oxidative status in both sows and offspring (Palade *et al.*, 2019). However, the benefit of dietary hemp supplementation on sow reproductive performance and piglet characteristics, such as colostrum intake, has never been demonstrated. Moreover, to our knowledge, the use of *Cannabis sativa* byproduct in livestock animals has never been studied.



#### CHAPTER III

## MATERIALS AND METHODS

#### Animals

The present study adhered to the ethical principles and guidelines set forth by the National Research Council of Thailand (NRCT) for conducting scientific research involving animals. Furthermore, the study received approval from the Institutional Animal Care and Use Committee (IACUC) in compliance with the regulations and policies of the university and government concerning the care and use of experimental animals (protocol number 2331004). The study was conducted in a commercial swine herd in the Northern region of Thailand. A total of 100 Landrace × Yorkshire crossbred sows were included in the experiment. The sows had an average parity number of 1.9  $\pm 0.8$ , ranging from 1 to 3. Among the included sows, there were 36 sows with parity number 1, 40 sows with parity number 2, and 24 sows with parity number 3. Sows were distributed according to parity numbers into 2 groups, i.e., control (n = 54) and treatment (n = 46). Sows in the control group received a conventional lactation diet 3.0 - 3.5 kg daily during a 7-days period before and after farrowing, while sows in the treatment groups received the same volume of the diet and supplemented with *Cannabis* sativa byproduct 150 g per sow per day. The concentration of cannabidiol (CBD) in the examined byproduct was determined to be 0.24% (w/w). Consequently, every 100 g of the byproduct derived from Cannabis sativa contained 240 mg of CBD. This meant that each sow received a daily dose of 360 mg of CBD. On average, sows at 109 days of gestation had a body weight of  $234.2 \pm 29.8$  kg. Consequently, the CBD dosage administered to each sow averaged 1.5 mg per kilogram of body weight per day. Sow

parameters collected during the experiment included farrowing duration (the time interval from the first to the last piglet born), TB, number of piglets born alive per litter (BA), percentage of stillborn piglets per litter (SB) and percentage of mummified fetuses per litter (MF). Within the initial 24 h following parturition, sow behaviors were captured and saved using video cameras. The duration of various behaviors, such as sleeping, sitting, standing, consuming feed, and lactating, was recorded. The colostrum IgG of the sows was assessed using a brix refractometer (Hasan *et al.*, 2016). Rectal temperature was measured using a digital thermometer, and sows with a rectal temperature of 39.5 °C or higher were classified as having a fever. Furthermore, the fecal score of sows was assessed both 3 days prior to and after parturition. Sows with a fecal score of 2 or lower were categorized as experiencing constipation.

#### General management, backfat measurement and farrowing supervision

The sows and gilts were housed in a conventional evaporative cooling system. They were initially kept in a group-housing system from 3 days after insemination until  $109 \pm 2.0$  days of gestation. The sows were kept in groups of 260 - 280 with six electronic sow feeders. The gestation group-housing has measurements of 23.1 meters in width, 31.5 meters in length, and a height of 0.8 meters. This results in a total space allowance per sow is  $2.6 \text{ m}^2$ . After that sows were transferred to the farrowing unit. The farrowing pen was designed as a free-farrowing system and featured an adjustable swing hinge and plastic slatted floor. Each farrowing pen had dimensions of  $2.00 \times 2.35 \times 0.90$  m, providing a total space of  $4.7 \text{ m}^2$  per pen. During the day of farrowing and for the following 3 days, the metal swing hinge was closed, and the sows were confined to individual crates measuring  $1.80 \times 0.60 \times 0.90$  m, allowing for a space allowance of  $1.08 \text{ m}^2$  per sow. The swing hinge was fully opened starting from 4 days postpartum until the weaning period. Sows and their piglets were housed in separate individual farrowing pens during the lactation period. The creep area was equipped with a heating lamp, a rubber mattress, and a feeding bowl. Throughout the experimental period, the average daily temperature inside the barn ranged from 26.7  $\pm$  0.4 °C, with a minimum to maximum range of 24.7–29.2 °C. The average daily humidity levels inside the barn ranged from  $67.0 \pm 2.0\%$ , with a minimum to maximum range of 62.0-73.7%. During the different stages of gestation, the sows were provided with varying amounts of feed per sow per day. In the first, middle, and last periods of gestation, the sows received 3.0-3.5 kg of feed per day. Three days before farrowing, the feed quantity was reduced to 2.5-3.0 kg per sow per day. The gestation diet consisted of 12.7% crude protein, 2,700 kcal/kg of metabolizable energy, 5.7% fiber, and 0.7% lysine. Following farrowing, the sows were allowed to consume feed ad libitum. For lactating sows, an automatic feeding machine was used to provide feed, enabling the sows to consume it freely. This resulted in an average daily feed intake of 5.0-6.0 kg per sow during lactation. The lactation diet contained 17.2% crude protein, 3,300 kcal/kg of metabolizable energy, 4.3% fiber, and 1.1% lysine. The conventional lactational feed had a dietary fiber percentage of 4.3%, while the feed supplemented with Cannabis sativa byproduct had a dietary fiber percentage of 16.9%. Water was made available to the sows *ad libitum* through drinking nipples. The backfat thickness of the sows was measured using A-mode ultrasonography (Renco Lean-Meater<sup>®</sup>, Minneapolis, MN, USA) at  $109 \pm 2.0$  days of gestation and at weaning (20 days of lactation). The backfat measurements were taken at the level of the last rib, approximately 6-8 cm from the midline, on both sides. The average measurement from

the left and right sides was calculated and backfat losses during lactation were computed.

The researcher diligently monitored the farrowing process round the clock for 24 h. Key details, including the onset and conclusion of farrowing, birth weight of liveborn piglets, and the status of the piglets at birth (whether they were live-born, stillborn, or mummified fetuses), were recorded. Assistance during the farrowing process was provided exclusively in cases of dystocia. When dystocia was clearly identified, assistance was administered, which involved manual extraction of the piglets and the intramuscular administration of 20 IU of oxytocin (Phenix Pharmaceuticals N.V. co. ltd., Hoogstraten, Belgium) when the interval between expulsions exceeded 60 min. Furthermore, once the 10<sup>th</sup> piglet was born, all sows routinely received an intramuscular administration of 20 IU of oxytocin to initiate placental expulsion and milk letdown. Towards the end of the parturition process, all sows in the control group were treated with an antipyretic drug, ketoprofen (3.0 mg/kg intramuscularly using Ketaprofen<sup>®</sup>, KELA N.V., Hoogstraten, Belgium). In the treatment group, sows did not receive a standard ketoprofen treatment as a routine, but instead received it after the detection of fever. The health of the sows was regularly monitored by the herd veterinarian. Prior to farrowing, the gestating sows were vaccinated against foot and mouth disease (AFTOPOR<sup>®</sup>, Merial SAS, Lyon, France) and Aujeszky's disease virus (Porcilis<sup>®</sup> Ad Begonia, Merck Animal Health, Madison, USA). Following farrowing, the sows were vaccinated against classical swine fever (Ceva-Phylaxia Veterinary Biologicals co. ltd., Budapest, Hungary) and Porcine Parvovirus- Leptospira- Erysipelas (Eryseng<sup>®</sup>, Laboratorios Hipra, S.A., Amer (Girona), Spain). The piglets, on the other hand,

received vaccination against *Mycoplasma hyopneumoniae* (Hyogen<sup>®</sup>, Ceva Santé Animale S.A, Libourne, France) between 18 to 22 days of age.

### **Data collections**

The experiment collected various parameters related to the sows, including sow identities, gestation length, farrowing duration, parity number, backfat thickness, and measurements of TB, BA, SB, and MF. To observe the behaviors of the sows within the first 24 h after farrowing, a video camera (IMOU<sup>®</sup>, Ranger 2-D, Hangzhou, China) was positioned on the ceiling of the farrowing barn to capture the entire pen. The camera recorded the duration of time the sows spent on different activities such as sleeping, sitting, standing, consuming feed, and lactating. The researchers carefully measured the amount of feed consumed by sows in the 7 days leading up to and following farrowing. The feed intake of each sow was calculated for every meal by subtracting the remaining feed (after drying) collected 2-3 h after the meal from the initial feed allowance. Consequently, the total feed intake for each sow was recorded twice a day. The sows were fed four times daily at 6:30 AM, 10:00 AM, 1:00 PM, and 4:00 PM. The daily feed intake of the sows was determined by adding up the feed intake from all meals. The level of sow colostrum IgG was assessed using a brix refractometer (Hasan et al., 2016). The severity of constipation was evaluated based on the previous study (Olivero et al., 2010). Using a scoring system: 0 denoted very severe constipation, 1 indicated severe constipation, 2 represented moderate constipation, 3 indicated normal feces, 4 stood for fairly soft feces, and 5 denoted very soft feces. Moreover, sows were classified as constipated if their fecal score was equal to or less than 2. To measure rectal temperature, a digital thermometer (Omron MC-246<sup>®</sup>, Omron Healthcare co. ltd.,

Kunotsubo Terado-cho Muko, Japan) was used for three days after farrowing. Sows with a rectal temperature equal to or higher than 39.5 °C were considered to have a fever (yes or no).

The newborn piglets characteristics collected in the experiment consisted of the status at birth (i.e., live born, stillbirth or mummified foetuses), body weight of liveborn piglet at birth (g), birth interval (i.e., the time elapsed between each piglet born), and cumulative birth interval (i.e., the time elapsed from the first piglet born to the given piglet). The percentage of stillborn piglets and mummified fetuses per litter was used to express their occurrence. The body weight of the piglets that were born alive was measured immediately after farrowing using a digital balance (SDS® IDS701-CSERIES, SDS, Yangzhou, Digital Scale Co. Ltd., Yangzhou, China). Each piglet was individually identified at birth by writing a number on a neotape and placing it on their back. The body weight of each piglet was measured again between 17 to 24 h after birth to calculate their weight gain and colostrum intake. Colostrum intake (CI) for each piglet was determined using an equation developed by Theil et al. (2014) Colostrum intake (g) = -106 + 2.26 WG + 200 BWB + 0.111D - 1414 WG/D + 0.0182 WG/BWB, where WG represents piglet weight gain over 24 hours (in grams), BWB represents birth weight (in kg), and D represents the duration of colostrum sucking (i.e., the time interval from birth to weighing at 24 h, measured in min). The colostrum yield for sows was calculated as the sum of the colostrum intakes of each individual piglet (Tospitakkul et al., 2019). Additionally, the piglets were divided into two groups based on their colostrum consumption: < 300 g and  $\ge 300$  g. Piglets with colostrum intake below 300 g were categorized as having inadequate colostrum intake (Juthamanee & Tummaruk, 2021). The occurrence of piglet deaths at 3 and 7 days of lactation was also

recorded, and the pre-weaning mortality rate for piglets at 3 and 7 days of postnatal life was calculated.

#### Bodyweight measurement and colostrum intake

The piglet's weight will be measured immediately after farrowing by using a digital balance (SDS<sup>®</sup> IDS701-CSERIES, SDS (Yangzhou) Digital Scale Co. Ltd., Yangzhou, China). An ear tattoo will be performed at birth for identification. Colostrum intake (CI) of each piglet will be measured by this equation, from Theil (2014) study: Colostrum intake (g) = -106 + 2.26WG + 200BWB + 0.111D - 1414WG/D + 0.0182WG/BWB where WG is piglet weight gain over 24 h (g), BWB is birth weight (kg) and D is the duration of colostrum for sows will be assumed as the total of the colostrum intakes of the individual piglet (Tospitakkul *et al.*, 2019). Moreover, the piglets will be classified into two groups according to their colostrum consumption: < 300 g and  $\geq$  300 g.

# จุหาลงกรณ์มหาวิทยาลัย

# Statistical analyses HULALONGKORN UNIVERSITY

The statistical analyses were carried out using SAS version 9.4 (SAS Institute Inc., Cary, NC, USA). Descriptive statistics for continuous variables were obtained using the MEAN procedure. Frequency analyses were conducted for categorical variables using the FREQ procedure. Considering sows as the experimental unit, general linear model procedures were employed to analyze the continuous variables. The continuous traits of sows that were analyzed included gestation length (days), backfat thickness (mm), TB, BA, SB, MM, farrowing duration (min), daily feed intake

of sows (kg/sow/day), brix value (%), rectal temperature (°C), and colostrum yield (kg). The statistical models included the effect of *Cannabis sativa* by product supplementation (control and treatment), sow parity number (1, 2, and 3), and interaction between treatment group and sow parity number. Least-square means were obtained from each class of the factors and were compared by using the least significant difference test. The analysis of categorical traits, such as the proportion of sows with prolonged farrowing, fever, and constipation, was performed using logistic regression analyses with the generalized linear mixed model (GLIMMIX) procedure. Furthermore, the fecal scores of sows were compared between the control and treatment groups using the Wilcoxon rank sum test.

Using the piglets as the experimental unit, a comparison was made between the control and treatment groups for various continuous data variables, including piglet body weight at birth (g), body weight at 24 h after birth (g), body weight gain (g), colostrum intake (g), birth interval (min), and cumulative birth interval (min). The analysis was conducted using the general linear mixed model (MIXED) procedure. The statistical models incorporated the fixed effects of *Cannabis sativa* byproduct supplementation (control and treatment), sow parity number (1, 2, and 3), piglet birth weight classes (<1.0 kg, 1.0 - 1.29 kg, and  $\geq$ 1.3 kg), and the interaction between the treatment group and piglet birth weight classes. To account for repeated measurements within the litter, sow identity was included in the model as a random factor. Least-square means were calculated for each class of the factors, and a least significant difference test was employed to compare these means.

The categorical data regarding piglet traits, including stillbirth (yes/no), mortality rate during the first 3 days of life (yes/no), mortality rate during the first 7

days of life (yes/no), and the proportion of piglets with colostrum intake below 300 g (yes/no), were analyzed using logistic regression analyses with the GLIMMIX procedure. The statistical models incorporated the fixed effects of *Cannabis sativa* byproduct supplementation (control and treatment), sow parity number (1, 2, and 3), piglet birth weight classes (<1.0 kg, 1.0-1.29 kg, and  $\geq$ 1.3 kg), and the interaction between the treatment group and piglet birth weight classes. The data distribution was assigned as a binomial distribution. To account for repeated measurements within the litter, sow identity was included in the model as a random factor. Least-square means were calculated for each class of the factors, and a least significant difference test was used for pairwise comparisons. A *P* value of less than 0.05 was considered statistically significant.



## **CHAPTER IV**

## RESULTS

#### **Descriptive data**

Table 1 displays the descriptive statistics for the reproductive performance of all the sows included in the experiment. On average, the farrowing duration, TB, BA, and SB of the sows were  $205 \pm 169$  min,  $14.4 \pm 3.3$  piglets/litter,  $12.5 \pm 4.0$  piglets/litter, and 5.7%, respectively. The proportion of sows that had TB values above 16 was found to be 26.0%. Furthermore, the average backfat thickness at 109 days of gestation and at weaning was  $20.5 \pm 3.6$  mm and  $15.5 \pm 3.1$  mm, respectively. On average, sows experienced a 24.3% reduction in backfat during lactation. The colostrum yield of sows, across all groups, had an average value of  $5.4 \pm 1.3$  kg, with variation observed among sows ranging from 0.7 to 9.3 kg (Table 1).

In terms of piglets, the average body weight of liveborn piglets at birth and 24 h after birth was  $1315 \pm 327$  g and  $1441 \pm 357$  g, respectively. The average colostrum intake of piglets was  $447.6 \pm 157.3$  g. The cumulative birth interval, across all groups, was  $89.4 \pm 99.0$  min. The cumulative piglet mortality rates within the first 3 and 7 days of life were 10.1% and 12.4%, respectively (Table 1).

<b>X</b> 7 · 11		
Variables	Mean $\pm$ SD	Range
<i>Sow (n = 100)</i>		
Parity number	$1.9\pm0.8$	1 – 3
Gestation length (d)	$114.8 \pm 1.1$	113 – 117
Total number of piglets born per litter	14.4 ± 3.3	5-21
Number of piglets born alive per litter	$12.5 \pm 4.0$	0-19
Stillborn piglets per litter (%)	5.7	0-40
Mummified fetuses per litter (%)	4.6	0 – 50
Farrowing duration (min)	205 ± 169	24 - 963
Sows with prolonged (>300 min) farrowing (%)	16.2	-
Backfat thickness at 109 days of gestation (mm)	$20.5\pm3.6$	11.0 - 28.0
Backfat thickness at weaning (mm)	15.5 ± 3.1	9.0 - 22.5
Backfat loss (%)	24.3	-
Colostrum yield (kg)	5.37 ± 1.35	0.67 - 9.37
Brix value (%)	$25.8\pm2.8$	18.8 - 33.2
Average daily feed intake (kg/sow/day)	$3.5\pm0.4$	1.6 - 4.5

**Table 1** Descriptive statistics on reproductive performance of Landrace  $\times$  Yorkshiresows and the characteristics of their piglets included in the experiment

Variables	Mean $\pm$ SD	Range
<i>Piglets (n = 1449)</i>		
Body weight at birth (g)	$1315\pm327$	435 - 2325
Birth interval (min)	$14.3 \pm 37.1$	0-778
Cumulative birth interval (min)	$89.4 \pm 99.1$	0-963
Body weight at 24 h after birth (g)	$1441\pm357$	500 - 2525
Body weight gain during 0–24 h (g)	$115.2\pm116.1$	- 370 - 855
Colostrum intake (g)	$447.6\pm154.3$	0-929
Piglets that had colostrum intake < 300 g (%)	17.5	-
Piglet mortality rate during the first 3 day of life (%)	10.1	-
Piglet mortality rate during the first 7 day of life (%)	12.4	-

จุฬาลงกรณ์มหาวิทยาลัย Chulalongkorn University

## Reproductive parameters, farrowing duration, and rectal temperature

**Table 2** Reproductive data from sows in the control group, which received a conventional lactation diet, compared with the reproductive data from sows that received the conventional lactation diet supplemented with Cannabis sativa byproduct (treatment group) at a rate of 150 g/sow/day for a period of 7 days both before and after farrowing (least-square means  $\pm$  SEM).

Variables	Control	Treatment	P value
Number of sows	54	46	
Parity number	$1.8 \pm 0.1$	$2.0\pm0.1$	0.240
Gestation length (days)	$114.8\pm0.15$	$114.9\pm0.17$	0.772
Backfat thickness at 109 days of gestation (mm)	$20.0\pm0.5$	$21.1\pm0.6$	0.182
Total number of piglets born per litter	$13.9 \pm 0.5$	$14.7\pm0.5$	0.239
Number of piglets born alive per litter	$12.2 \pm 0.5$	$12.8\pm0.6$	0.346
Stillbirth (%)	5.3	6.0	0.649
Mummified fetuses (%)	4.7	6.4	0.348
Farrowing duration (min)	$199.9\pm24.0$	$202.2\pm26.5$	0.994
Sows with prolonged farrowing (%)	16.7	15.6	0.881
Feed intake (kg/sow/day)	$3.46\pm0.06$	$3.61\pm0.07$	0.098
- Before farrowing	$3.03\pm0.03$	$3.06\pm0.03$	0.393
- After farrowing	$4.15\pm0.11$	$4.50\pm0.12$	0.045

Variables	Control	Treatment	<i>P</i> value
Fecal score $(0-5)$	$2.03\pm0.06$	$3.04\pm0.07$	< 0.001
Sows with constipation (%)	81.5	17.4	< 0.001
- Before farrowing	81.5	15.2	< 0.001
- After farrowing	79.6	6.5	< 0.001
Brix value (%)	$25.5 \pm 0.4$	$26.3\pm0.4$	0.141
Rectal temperature (°C)			
- Day 1	$39.8\pm0.06$	$39.8\pm0.07$	0.858
- Day 2	$39.4 \pm 0.06$	$39.3\pm0.06$	0.128
- Day 3	$39.2\pm0.07$	$39.1\pm0.07$	0.194
Sows that had fever (%)	- 5		
- Day 1 จุฬาลงกรณ์มหา	ว72.2าลัย	68.9	0.991
- Day 2 CHULALONGKORN	U <sub>38.9</sub> PSTY	31.1	0.587
- Day 3	38.9	20.0	0.051
Colostrum yield (kg/day)	$5.34\pm0.21$	$5.42\pm0.21$	0.808

Table 2 presents the reproductive parameters, farrowing duration, and rectal temperature of sows in the control and treatment groups. The average gestation length, farrowing duration, litter traits, and backfat thickness of sows before farrowing did not show any significant differences between the control and treatment groups (Table 2).

The average rectal temperature and the proportion of sows with fever (defined as rectal temperature  $\geq$  39.5 °C) during the first 3 days postpartum were compared between the control and treatment groups, as shown in Table 2. No significant differences were observed in the proportion of sows with fever between the control and treatment groups on the first and second days postpartum (Table 2). However, on the third day postpartum, there was a tendency for a lower proportion of sows with fever in the treatment group compared to the control group (20.0% vs. 38.9%, respectively, P = 0.051, Table 2).

#### Behaviour of sows during the first 24 h postpartum


Behavioural data of 98 sows during the first 24 h postpartum were collected for analysis. Two sows were excluded from the analysis due to a high proportion of mummified fetuses and illness. The sow behavior during this period was compared between the control and treatment groups and is presented in Table 3. The average total duration of behavior observed by the video camera was  $1439 \pm 30.7$  min. The proportions of time that sows spent sleeping, sitting, standing, consuming feed and lactating during the first 24 h postpartum were 61.3%, 4.4%, 6.1%, 10.5%, and 17.7%, respectively. Notably, the time allocated for lactating varied significantly among individual sows, ranging from 3.3% to 27.4% and the duration of lactating during this period varied from 48 min to 394 min.

When compared to the control group, sows that received *Cannabis sativa* supplementation spent more time standing and consuming feed (Table 3). Conversely, the time spent sleeping and sitting during the first 24 h postpartum was significantly lower in the *Cannabis sativa* supplementation group compared to the control group

(Table 3). However, no significant difference was found in the time allocated for lactating between the control and treatment groups (Table 3). Interestingly, sows without constipation issues before farrowing spent more time eating compared to sows with constipation problems (11.9  $\pm$  0.7% vs. 9.2  $\pm$  0.7%, *P* = 0.006).

**Table 3** The behavior of sows during the first 24 h postpartum in the control group, which received a conventional lactation diet, compared with the behavior of sows that received the conventional lactation diet supplemented with Cannabis sativa byproduct (treatment group) at a rate of 150 g/sow/day for a period of 7 days both before and after farrowing (least-square means  $\pm$  SEM).

Variables	Control	Treatment	P value
Number of animals	53	45	
Sleeping (%)	63.8 ± 0.9	58.9 ± 1.0	<0.001
Sitting (%)	4.6 ± 0.3 ารณ์มหาวิทยา	3.6 ± 0.4	0.049
Standing (%) CHULALON	5.1 ± 0.5	$7.4 \pm 0.5$	0.002
Consuming feed (%)	$9.3\pm0.7$	$12.0\pm0.7$	0.009
Lactating (%)	$17.1 \pm 0.7$	$18.2 \pm 0.8$	0.339

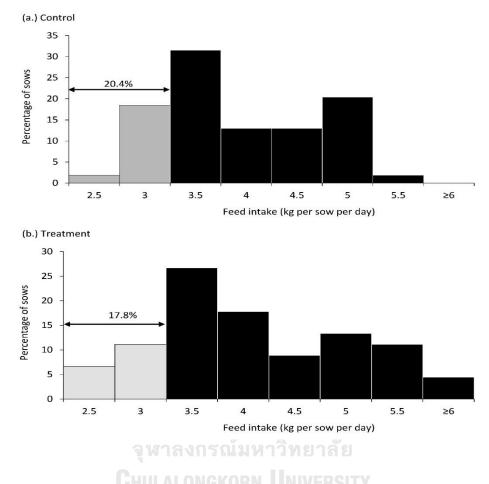


**Figure 1** The classification of sow behavior during the first 24 h postpartum includes: (a) sleeping, (b) sitting, (c) standing, (d) consuming feed and (e) lactating.

## Constipation and sow feed intake

There were significant differences in the fecal score and the prevalence of constipation before and after farrowing between the control and treatment groups (Table 2). The prevalence of constipation in the treatment group was notably lower compared to the control group (17.4% and 81.5%, respectively, P < 0.001). The average daily feed intake of sows in the control and treatment groups was  $3.46 \pm 0.06$  kg and  $3.61 \pm 0.07$  kg, respectively (P = 0.098). Although there was no significant difference in feed intake before farrowing between the control and treatment groups, the treatment group exhibited significantly higher feed intake compared to the control group after farrowing (Table 2). The frequency distribution of average daily feed intake in postpartum sows is shown in Figure 2, comparing control sows with those receiving *Cannabis sativa* byproduct supplementation. On average, the feed intake of postpartum

sows increased from 4.15  $\pm$  0.11 kg to 4.50  $\pm$  0.12 kg per sow per day after *Cannabis sativa* byproduct supplementation (*P* = 0.045).



**Figure 2** The frequency distribution presents the average daily feed intake of sows after parturition in both the control group (a) and the treatment group (b), where the sows received Cannabis sativa byproduct supplementation

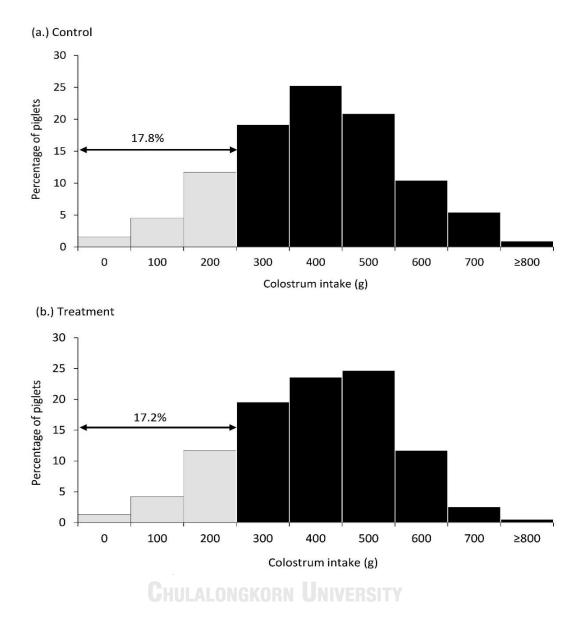
#### Piglet colostrum intake and performances

Table 4 displays the colostrum intake and performances of piglets from sows that received *Cannabis sativa* byproduct supplementation during the transition period, compared to the control group. On average, the colostrum intake of piglets in the control and treatment groups was  $456.6 \pm 11.9$  g and  $445.6 \pm 11.1$  g, respectively (P = 0.496). The proportion of piglets with inadequate colostrum intake was 17.8% in the control group and 17.2% in the treatment group, showing no significant difference between the two groups (P > 0.05). Figure 3 illustrates the frequency distribution of piglets' colostrum intake and the proportion of piglets with inadequate colostrum intake in both the control and treatment groups. Piglet mortality rates at 3 and 7 days postpartum did not differ significantly between the control and treatment groups (Table 4). Similarly, no significant differences were observed in other piglet traits between the control and treatment groups (Table 4).

Furthermore, piglets with a birthweight of  $\geq 1.3$  kg exhibited higher colostrum intake compared to piglets with birthweights of 1.0 - 1.29 kg and < 1.0 kg ( $512.2 \pm 7.8$ g vs.  $417.9 \pm 9.0$  g and  $306.8 \pm 11.1$  g, respectively, P < 0.001). Additionally, the proportion of piglets with inadequate colostrum intake was lower among those with a birthweight of  $\geq 1.3$  kg compared to piglets with birthweights of 1.0 - 1.29 kg and <1.0 kg (6.4% vs. 17.9% and 52.3%, respectively, P < 0.001). The piglet mortality rates during the first 3 days of life were 6.3%, 11.1% and 18.6% for those with birthweights of  $\geq 1.3$  kg, 1.0 - 1.29 kg, and < 1.0 kg, respectively (P < 0.001). Similarly, the piglet mortality rates during the first 7 days of life were 8.1%, 13.5% and 22.1% for those with birthweights of  $\geq 1.3$  kg, 1.0-1.29 kg and <1.0 kg, respectively (P < 0.001). No significant interaction was found between treatment and piglet birthweight regarding piglet colostrum intake and piglet mortality rates (P > 0.10).

**Table 4** The colostrum intake and performance of piglets from sows that received *Cannabis sativa* byproduct supplementation during the transition period (treatment) compared with those from the control group (least-square means  $\pm$  SEM).

Variables	Control	Treatment	P value
Number of piglets	764	685	-
Birth interval (min)	15.1 ± 1.7	$13.0\pm1.7$	0.379
Cumulative birth interval (min)	$90.5 \pm 8.3$	$75.7\pm7.2$	0.170
Stillbirth (%)	6.1	6.9	0.657
Birth weight (g)	$1318 \pm 289$	$1324\pm255$	0.881
Body weight at 24 h (g)	1451 ± 321	$1460\pm312$	0.845
	115.7 ± 7.7	$115.6\pm7.7$	0.987
<b>GHULALONGKOR</b> Colostrum intake (g)	$456.6 \pm 11.9$	$445.6 \pm 11.1$	0.496
Piglets that had inadequate colostrum	17.8	17.2	0.913
intake (%)			
Duration of colostrum suckling (min)	$1348\pm7.5$	$1351\pm7.2$	0.771
Piglets mortality at 3 days postpartum (%)	10.5	9.6	0.422
Piglets mortality at 7 days postpartum (%)	12.5	12.0	0.685



**Figure 3** The frequency distribution shows the colostrum intake of newborn piglets in both the control group (a) and the treatment group (b), where the sows received Cannabis sativa byproduct supplementation during the transition period.

#### **CHAPTER V**

#### Discussion

The present study highlights the potential utilization of *Cannabis sativa* byproduct supplementation during the transition period for pre- and postpartum sows under field conditions. It provides insights into the effects of *Cannabis sativa* byproduct supplementation during the transition periods on various aspects including postpartum behavior, feed intake, constipation score, farrowing duration, rectal temperature, and colostrum yield in sows. Additionally, it examines the characteristics and performance parameters of newborn piglets, such as colostrum intake and piglet mortality rate during the first week of postnatal life. Overall, the supplementation of *Cannabis sativa* byproduct brings about changes in sow behavior within the first 24 h after giving birth, improves feed intake, and reduces constipation issues. Moreover, there is a tendency for a reduced incidence of sows experiencing fever on day 3 postpartum in the group receiving *Cannabis sativa* byproduct supplementation. However, there were no significant differences observed between the control and treatment groups in terms of other reproductive parameters and piglet characteristics.

## Fever and farrowing duration

It is noteworthy that the percentage of sows experiencing fever was relatively elevated in both the control and treatment groups on the first day after giving birth, with rates of 72.2% and 68.9% respectively. This high incidence of sows with fever during the initial postpartum day is commonly observed in tropical regions and aligns with the findings of our previous studies (Tummaruk & Pearodwong, 2015; Tummaruk & Sang-

Gassanee, 2013). These observations suggest that the sows experienced significant inflammation and pain, likely attributed to either a lengthy farrowing process or moderate to severe heat stress. Consequently, the administration of anti-inflammatory and analgesic medication is strongly recommended for postpartum sows, particularly those encountering farrowing complications such as prolonged farrowing and dystocia. In the current study, ketoprofen at a dosage of 3.0 mg/kg intramuscularly was regularly employed in both groups to alleviate pain and reduce fever in postpartum sows. Jeeraphokhakul et al. (2023) illustrated that administering ketoprofen to postpartum sows for a period of two days effectively managed post-parturient disorders in sows, comparable to the use of tolfenamic acid. Interestingly, in the current study, there was a tendency for a lower proportion of sows experiencing fever on day 3 postpartum in the treatment group compared to the control group, which solely received ketoprofen (20.0% and 38.9%, respectively). These findings suggest that the use of a combination of ketoprofen and Cannabis sativa byproduct supplementation may contribute to reducing the occurrence of fever in sows during the initial days following parturition. Indeed, in the treatment group, ketoprofen was not administered routinely to all sows but was selectively used only for those sows exhibiting fever. Therefore, this protocol is rather practical and can be recommended to implement under field conditions. However, it is challenging to accurately identify the clinical signs indicative of pain in sows. Nonetheless, in the group supplemented with Cannabis sativa byproduct, the sows spent a greater proportion of time standing within the initial 24 h after giving birth compared to the control group. This extended duration of standing in sows during the early postpartum period could serve as an indirect indication of improved recovery among the sows after farrowing.

The average duration of farrowing for sows in this study was 205 min, with significant variation ranging from 24 to 963 min. Approximately 16.2% of the sows experienced a prolonged farrowing duration, exceeding 300 min. The extended farrowing duration observed in certain sows in this study may be attributed to the utilization of highly productive sow genetics in the swine industry over the past ten years (Adi et al., 2022; Kirkwood et al., 2021). Factors associated with the prolonged farrowing duration in sows included breed, age of sow, gestation length, number of piglet born, housing (i.e., pen versus crate), body condition of the sow and constipation score (Oliviero et al., 2010). On average, the farrowing duration of sows farrowed in the crate system was longer than that farrowed in the free-farrowing pen, i.e., 301 versus 212 min (Oliviero et al., 2010). In this study, all sows gave birth in a free-farrowing system, and the duration of farrowing was comparable to the findings reported in Finland (Oliviero et al., 2010). Pearodwong et al. (2016) revealed that the occurrence of fever in sows on the first day after farrowing was twice as high in sows experiencing constipation compared to those with normal bowel movements. Additionally, the severity of constipation in sows before farrowing showed a significant correlation with the duration of farrowing (Oliviero et al., 2010). Furthermore, sows with parity numbers 5-7 and 8-10 exhibited longer farrowing durations compared to sows with parity numbers 1 and 2-4 (Adi et al., 2022). In the present study, the inclusion of Cannabis sativa byproduct as a supplement for sows prior to farrowing demonstrated a significant decrease in constipation issues and potentially improved the farrowing duration, particularly in older and highly productive sows. However, there was no notable difference in the farrowing duration or the proportion of sows with prolonged farrowing duration between the control and treatment groups. This lack of significant

findings may be attributed to the relatively small number of animals in each group and the limited occurrence of prolonged farrowing in both the control and treatment groups, providing insufficient evidence for conclusive results.

#### Behavior of sows during the first 24 h postpartum

In the initial 24 h after farrowing, the sows dedicated the majority of their time to sleeping (61.3%) and nursing their piglets (17.7%). However, when sows were provided with a *Cannabis sativa* byproduct during the transitional period, their sleeping time decreased (-4.9%), while their time spent standing increased (+2.3%) and feeding increased (+2.7%) compared to the control group of sows. As a result, the group supplemented with Cannabis sativa byproduct showed a significant rise in postpartum feed consumption. The therapeutic qualities of cannabidiol (CBD), which is derived from *Cannabis sativa* or hemp, are widely acknowledged for their ability to alleviate pain and inflammation, as well as treat conditions such as anorexia, nausea, and anxiety disorders (Fallahi et al., 2022). Therefore, it is possible that the observed enhancements in sow activity within the initial 24 h after farrowing, along with the increased feed consumption among the sows in the study, could be attributed to the mild analgesic properties of CBD found in the Cannabis sativa byproduct. Numerous studies, involving various animal species and humans, have extensively investigated the painrelieving effects of hemp oil or CBD in a dose-dependent manner (Fallahi et al., 2022). In postpartum sows, pain and inflammation frequently coexist due to the prolonged duration of farrowing and intense uterine contractions (Mota-Rojas et al., 2022). Consequently, it is crucial to cautiously administer analgesic therapy that does not interfere with the natural process of labor. It is worth noting that cannabinoid receptors

are present in the central and peripheral nervous system as well as the brain of dogs and cats (Chiocchetti et al., 2019; Gebremedhin et al., 1999). Additionally, the endocannabinoid system, which is found in various body tissues, has been shown to effectively alleviate pain and improve appetite in numerous animal species (Della Rocca & Di Salvo, 2020). Cannabidiol has been used in dogs and cats to alleviate pain associated with conditions like osteoarthritis, neuropathic pain, cancer, and mood disorders (Chiocchetti et al., 2019; Kogan et al., 2019). In pigs, CBD has been investigated for its neuroprotective effects in hypoxic-ischemic brain injury in newborn pigs, where it has been shown to modulate excitotoxicity, oxidative stress, and inflammation (Pazos et al., 2013). Treatment with 1 mg/kg of CBD in pigs was able to prevent physiological alterations caused by hypoxic-ischemic brain injury (Pazos et al., 2013). These findings suggest that daily consumption of a small amount of CBD from Cannabis sativa byproduct may possess anti-inflammatory properties and provide pain relief in peri-partum sows. In the present study, the average daily CBD dose in the treatment group was 1.5 mg/kg. Consequently, the behavior of sows during the first 24 h postpartum was altered, particularly in terms of indicators of postpartum recovery such as increased standing and feed consumption. Conversely, sows in the control group exhibited more time spent sitting and sleeping, indicating a slower postpartum recovery rate. However, there were no significant differences observed in the duration of lactation between the control and treatment groups. Therefore, no distinction in colostrum consumption by the piglets could be observed.

#### **Constipation and feed intake**

Interestingly, the treatment groups showed an improvement in constipation scores. Our previous study has indicated that constipation in sows before farrowing can have negative effects on farrowing performance and postpartum complications (Pearodwong et al., 2016). Pearodwong et al. (2016) found that sows experiencing moderate to very severe constipation had a farrowing duration that was 28 min longer than sows without constipation problem. Moreover, constipation in sows on the day of farrowing led to reduced appetite on the first day after farrowing (Pearodwong et al., 2016). The incidence of sows with fever on the first day after farrowing was found to be twice as high in sows with constipation compared to sows with normal bowel movements (36.2% and 16.7% respectively). Likewise, the occurrence of fever in sows on the third day after farrowing was lower in the treatment group compared to the control group. The improvement in constipation scores among sows treated with the Cannabis sativa byproduct may be attributed to the higher fiber content in the prefarrowing diet, which increased from 4.3% in the control diet to 16.9% in the diet supplemented with the Cannabis sativa byproduct. Therefore, augmenting the fiber percentage in the sow's diet prior to farrowing through the addition of the Cannabis sativa byproduct supplementation may assist in reducing constipation issues and enhancing the postpartum feed intake of sows. Recent studies have provided evidence that incorporating fiber-rich supplements into the diets of sows during transition periods can improve the composition of colostrum, but not its yield (Feyera et al., 2021; Jiang et al., 2019; Loisel et al., 2013). For instance, Loisel et al. (2013) conducted a study where they increased the fiber content in the gestation diet of nulliparous sows from 13.3% to 23.4% using soybean hulls, wheat bran, sunflower meal, and sugar beet pulp.

Although this dietary change resulted in an increase in the lipid composition of sow colostrum, it did not impact colostrum yield or alter the peripartum concentrations of key hormones involved in lactogenesis, such as progesterone, prolactin, estradiol- $17\beta$ , and cortisol (Loisel et al., 2013). Similarly, in the current study, the addition of Cannabis sativa byproduct supplementation did not lead to an improvement in the colostrum yield of sows. While the specific composition of colostrum was not assessed, the estimated concentration of IgG in sow colostrum, measured using a brix refractometer, did not show any significant differences between the control and treatment groups. Furthermore, Feyera et al. (2021) found that the choice of fiber-rich supplement had an impact on nutrient digestibility and colostrum composition, cautioning against the use of palm kernel expellers as a fiber source for late gestating sows. In the current study, nutrient digestibility was not specifically assessed. However, no adverse effects were observed on piglet colostrum intake or piglet mortality rate in the first few days after birth when Cannabis sativa byproduct was used as a fiber source during the transition periods. Additionally, the use of Cannabis sativa byproduct as a fiber source was found to reduce constipation and improve feed intake in postpartum FRS sows. In Meishan sows, a study showed that increasing the crude fiber content in the diet from 2.5% to 7.5% throughout the entire farrowing interval had several positive effects. This dietary adjustment regulated the secretion of steroid hormones, such as progesterone and estradiol. Additionally, it influenced the gut by enhancing the presence of cellulose-degrading bacteria and probiotic bacteria like *Lactobacillus*, Ruminococcus, and Fibrobacter. Simultaneously, it reduced the abundance of opportunistic pathogens like Clostridium, Streptococcus, and Escherichia-Shigella. These changes are believed to contribute to the improvement of reproductive

performance and welfare in sows. In terms of reproduction, gilts that were provided with a high-fiber diet, specifically consisting of 50% unmolassed sugar beet pulp, for a duration of 19 days before insemination demonstrated several positive outcomes. These included an increase in LH pulse frequency, improved oocyte maturity, and enhanced embryo survival (Ferguson *et al.*, 2007). Therefore, the reduction in constipation incidence and the improvement in feed intake observed in postpartum sows after the supplementation of *Cannabis sativa* could potentially be attributed to the increased crude fiber content in the diet during the transition period (from 4.3% to 16.9%). These findings highlight the efficacy of *Cannabis sativa* byproduct supplementation as a reliable source of fiber for pigs.

# Piglet colostrum intake and performances

In the current study, the supplementation of *Cannabis sativa* byproduct in sows during the transition period for a duration of 7 to 10 days did not lead to improvements in piglet colostrum intake or a reduction in mortality rates during the first week after birth. Interestingly, the percentage of piglets that had inadequate colostrum intake (less than 300 g) was relatively low in both the control and treatment groups (ranging from 17.2% to 17.8%) compared to a previous study where the percentage was 26.0% (Juthamanee & Tummaruk, 2021). This difference could be attributed to the fact that all newborn piglets in both groups received close supervision by the research team for 24 h. Additionally, the number of live-born piglets in the present study (ranging from 12.2 to 12.8 piglets per litter) was lower than the number reported in the previous study (15.4 piglets per litter) (Juthamanee & Tummaruk, 2021). Consequently, all the piglets in the current study were able to receive sufficient attention and care from the

caretakers. However, it is worth noting that the mortality rates of piglets at 3 and 7 days postpartum remained relatively high in both the control and treatment groups, standing at 10.1% and 12.4% respectively. This may be attributed to the recent implementation of a free-farrowing system in the herd, where sows are allowed to move freely during the postpartum period. The utilization of a free-farrowing system in sows experiencing moderate to severe heat stress can result in a higher occurrence of piglet crushing (Dumniem *et al.*, 2023). Dumniem *et al.* (2023) conducted a study that demonstrated that sows kept in a free-farrowing system produced a greater amount of colostrum compared to sows kept in crates. However, the preweaning mortality rate of piglets and the proportion of piglet loss due to crushing were higher in the free-farrowing system than in the crated sows. Further understanding is necessary to mitigate the prevalence of piglet crushing incidents by sows in free-farrowing systems, particularly under tropical conditions.

#### Limitation of CBD treatment

Extensive research has been conducted on the hepatotoxicity of CBD in humans and several animal species, including dogs, cats, and poultry (Fallahi *et al.*, 2022; Gamble *et al.*, 2018). However, there is a scarcity of information regarding the potential impact of CBD on liver function in pigs. In dogs, the administration of CBD oil at a dosage of 2-8 mg/kg every 12 h for a duration of 4 weeks has been shown to cause a significant increase in serum alkaline phosphatase levels, without any observed clinical side effects (Gamble *et al.*, 2018). In pigs, pregnant sows that were provided with a diet containing 2.0% hemp seed for 10 days prior to farrowing, followed by 5.0% hemp seed for 21 days during lactation, experienced notable improvements in certain oxidative enzymes. These improvements included enhanced activity of antioxidant enzymes such as catalase and superoxide dismutase, as well as increased production of glutathione and nitric oxide (Palade *et al.*, 2019). However, the previous study Palade *et al.* (2019). did not specify the exact amount of CBD utilized. In the current study, we have analyzed the concentration of CBD present in the *Cannabis sativa* byproduct. The analysis revealed a CBD concentration of 0.24% (w/w) in the byproduct, resulting in an average daily CBD intake of 360 mg per sow. Therefore, the average dosage of CBD administered to the sows in this study was 1.5 mg/kg/day, and the treatment duration was less than 10 days. These doses and treatment duration are below the thresholds known to cause liver function side effects in dogs. However, it is important to note that alkaline phosphatase and other liver enzymes were not assessed in the current study. Based on clinical evaluation, the supplementation of *Cannabis sativa* byproduct in sows with a CBD dose of 1.5 mg/kg/day did not result in any harmful

effects on the sows.

จุฬาลงกรณ์มหาวิทยาลัย Chulalongkorn University

## REFERENCES

- Adi, Y. K., Boonprakob, R., Kirkwood, R. N., & Tummaruk, P. (2022). Factors Associated with Farrowing Duration in Hyperprolific Sows in a Free Farrowing System under Tropical Conditions. *Animals (Basel)*, 12(21). https://doi.org/ 10.3390/ani12212943
- Baxter, E., Jarvis, S., D'eath, R., Ross, D., Robson, S., Farish, M., Nevison, I., Lawrence,
  A., & Edwards, S. (2008). Investigating the behavioural and physiological indicators of neonatal survival in pigs. *Theriogenology*, 69(6), 773-783.
- Baxter, E., Schmitt, O., & Pedersen, L. (2020). Managing the litter from hyperprolific sows. In *The suckling and weaned piglet* (pp. 347-356). Wageningen Academic Publishers.
- Cabrera, C. L. R., Keir-Rudman, S., Horniman, N., Clarkson, N., & Page, C. (2021). The anti-inflammatory effects of cannabidiol and cannabigerol alone, and in combination. *Pulmonary Pharmacology & Therapeutics*, 69, 102047.
- Chiocchetti, R., Galiazzo, G., Tagliavia, C., Stanzani, A., Giancola, F., Menchetti, M., Militerno, G., Bernardini, C., Forni, M., & Mandrioli, L. (2019). Cellular Distribution of Canonical and Putative Cannabinoid Receptors in Canine Cervical Dorsal Root Ganglia. *Front Vet Sci, 6*, 313. https://doi.org/10.3389/fvets.2019.00313
- Della Rocca, G., & Di Salvo, A. (2020). Hemp in Veterinary Medicine: From Feed to Drug. *Front Vet Sci*, 7, 387. https://doi.org/10.3389/fvets.2020.00387

- Dumniem, N., Boonprakob, R., Parsons, T. D., & Tummaruk, P. (2023). Pen Versus Crate: A Comparative Study on the Effects of Different Farrowing Systems on Farrowing Performance, Colostrum Yield and Piglet Preweaning Mortality in Sows under Tropical Conditions. *Animals (Basel)*, 13(2). https:// doi.org/10.3390/ani13020233
- Edwards, S. A., Matheson, S., & Baxter, E. (2019). Genetic influences on intra-uterine growth retardation of piglet and management interventions for low birth weight piglets. In *Nutrition of hyperprolific sows* (pp. 141-166). Libro Novus.
- Fallahi, S., Bobak, L., & Opalinski, S. (2022). Hemp in Animal Diets-Cannabidiol. Animals (Basel), 12(19). https://doi.org/10.3390/ani12192541
- Farmer, C., & Edwards, S. A. (2022). Review: Improving the performance of neonatal piglets. *Animal*, *16 Suppl* 2, 100350. https://doi.org/10.1016/ j.animal.2021.100350
- Feyera, T., Højgaard, C., Vinther, J., Bruun, T., & Theil, P. (2017). Dietary supplement rich in fiber fed to late gestating sows during transition reduces rate of stillborn piglets. *Journal of Animal Science*, 95(12), 5430-5438.
- Feyera, T., Hu, L., Eskildsen, M., Bruun, T. S., & Theil, P. K. (2021). Impact of four fiber-rich supplements on nutrient digestibility, colostrum production, and farrowing performance in sows. J Anim Sci, 99(9). https://doi.org/ 10.1093/jas/skab247
- Foxcroft, G., Dixon, W., Dyck, M., Novak, S., Harding, J., & Almeida, F. (2009). Prenatal programming of postnatal development in the pig. *Control of pig reproduction VIII*, 213-231.

- Gamble, L. J., Boesch, J. M., Frye, C. W., Schwark, W. S., Mann, S., Wolfe, L., Brown,
  H., Berthelsen, E. S., & Wakshlag, J. J. (2018). Pharmacokinetics, Safety, and
  Clinical Efficacy of Cannabidiol Treatment in Osteoarthritic Dogs. *Front Vet Sci*,
  5, 165. https://doi.org/10.3389/fvets.2018.00165
- Gebremedhin, D., Lange, A. R., Campbell, W. B., Hillard, C. J., & Harder, D. R. (1999).
  Cannabinoid CB1 receptor of cat cerebral arterial muscle functions to inhibit Ltype Ca2+ channel current. *American Journal of Physiology-Heart and Circulatory Physiology*, 276(6), H2085-H2093.
- Hartsel, J. A., Boyar, K., Pham, A., Silver, R. J., & Makriyannis, A. (2019). Cannabis in veterinary medicine: cannabinoid therapies for animals. *Nutraceuticals in veterinary medicine*, 121-155.
- Jeeraphokhakul, S., Theerakulpisut, T., Khampoomee, P., Chaiwangna, J., Taechamaeteekul, P., Dumniem, N., Suwimonteerabutr, J., & Tummaruk, P. (2023). Administration of ketoprofen in postpartum sows to control the incidence of post-parturient disorders and improve piglet survival rate. *Anim Biosci, 36*(8), 1293-1303. https://doi.org/10.5713/ab.22.0392
- Jiang, X., Lu, N., Xue, Y., Liu, S., Lei, H., Tu, W., Lu, Y., & Xia, D. (2019). Crude fiber modulates the fecal microbiome and steroid hormones in pregnant Meishan sows. *Gen Comp Endocrinol*, 277, 141-147. https://doi.org/10.1016/ j.ygcen.2019.04.006
- Juthamanee, P., & Tummaruk, P. (2021). Factors associated with colostrum consumption in neonatal piglets. *Livestock Science*, 251, 104630.

- Khamtawee, I., Singdamrong, K., Tatanan, P., Chongpaisarn, P., Dumniem, N., Pearodwong, P., Suwimonteerabutr, J., Nuntapaitoon, M., & Tummaruk, P. (2021). Cinnamon oil supplementation of the lactation diet improves feed intake of multiparous sows and reduces pre-weaning piglet mortality in a tropical environment. *Livestock Science*, 251, 104657.
- Kirkwood, R., Langendijk, P., & Carr, J. (2021). Management strategies for improving survival of piglets from hyperprolific sows. *The Thai Journal of Veterinary Medicine*, 51(4), 629-636.
- Kleinhenz, M. D., Weeder, M., Montgomery, S., Martin, M., Curtis, A., Magnin, G., Lin,
  Z., Griffin, J., & Coetzee, J. F. (2022). Short term feeding of industrial hemp with
  a high cannabidiolic acid (CBDA) content increases lying behavior and reduces
  biomarkers of stress and inflammation in Holstein steers. *Scientific reports*, *12*(1),
  3683.
- Kogan, L., Schoenfeld-Tacher, R., Hellyer, P., & Rishniw, M. (2019). US veterinarians' knowledge, experience, and perception regarding the use of cannabidiol for canine medical conditions. *Frontiers in Veterinary Science*, *5*, 338.
- Langendijk, P., Fleuren, M., Van Hees, H., & Van Kempen, T. (2018). The course of parturition affects piglet condition at birth and survival and growth through the nursery phase. *Animals*, 8(5), 60.
- Loisel, F., Farmer, C., Ramaekers, P., & Quesnel, H. (2013). Effects of high fiber intake during late pregnancy on sow physiology, colostrum production, and piglet performance. J Anim Sci, 91(11), 5269-5279. https://doi.org/ 10.2527/jas.2013-6526

- Martínez-Burnes, J., Muns, R., Barrios-García, H., Villanueva-García, D., Domínguez-Oliva, A., & Mota-Rojas, D. (2021). Parturition in mammals: Animal models, pain and distress. *Animals*, 11(10), 2960.
- Mota-Rojas, D., Velarde, A., Marcet-Rius, M., Orihuela, A., Bragaglio, A., Hernandez-Avalos, I., Casas-Alvarado, A., Dominguez-Oliva, A., & Whittaker, A. L. (2022).
  Analgesia during Parturition in Domestic Animals: Perspectives and Controversies on Its Use. *Animals (Basel), 12*(19). https://doi.org/10.3390/ani12192686
- Muns, R., Nuntapaitoon, M., & Tummaruk, P. (2016). Non-infectious causes of preweaning mortality in piglets. *Livestock Science*, 184, 46-57.
- Oliviero, C., Heinonen, M., Valros, A., & Peltoniemi, O. (2010). Environmental and sowrelated factors affecting the duration of farrowing. *Animal reproduction science*, *119*(1-2), 85-91.
- Oliviero, C., Junnikkala, S., & Peltoniemi, O. (2019). The challenge of large litters on the immune system of the sow and the piglets. *Reprod Domest Anim, 54 Suppl 3*, 12-21. https://doi.org/10.1111/rda.13463
- Oliviero, C., Kokkonen, T., Heinonen, M., Sankari, S., & Peltoniemi, O. (2009). Feeding sows with high fibre diet around farrowing and early lactation: impact on intestinal activity, energy balance related parameters and litter performance. *Research in Veterinary Science*, 86(2), 314-319.

- Palade, L. M., Habeanu, M., Marin, D. E., Chedea, V. S., Pistol, G. C., Grosu, I. A., Gheorghe, A., Ropota, M., & Taranu, I. (2019). Effect of dietary hemp seed on oxidative status in sows during late gestation and lactation and their offspring. *Animals*, 9(4), 194.
- Pazos, M. R., Mohammed, N., Lafuente, H., Santos, M., Martínez-Pinilla, E., Moreno, E., Valdizan, E., Romero, J., Pazos, A., & Franco, R. (2013). Mechanisms of cannabidiol neuroprotection in hypoxic–ischemic newborn pigs: Role of 5HT1A and CB2 receptors. *Neuropharmacology*, 71, 282-291.
- Pearodwong, P., Muns, R., & Tummaruk, P. (2016). Prevalence of constipation and its influence on post-parturient disorders in tropical sows. *Trop Anim Health Prod*, 48(3), 525-531. https://doi.org/10.1007/s11250-015-0984-3
- Plush, K. J., Pluske, J. R., Lines, D. S., Ralph, C. R., & Kirkwood, R. N. (2021). Meloxicam and dexamethasone administration as anti-Inflammatory compounds to sows prior to farrowing does not improve lactation performance. *Animals*, *11*(8), 2414.
- Taechamaeteekul, P., Dumniem, N., Pramul, A., Suwimonteerabutr, J., Sang-Gassanee, K., & Tummaruk, P. (2022). Effect of a combination of altrenogest and double
  PGF2alpha administrations on farrowing variation, piglet performance and colostrum IgG. *Theriogenology*, 191, 122-131. https://doi.org/10.1016/j.theriogenology.2022.08.011

- Theil, P. K., Cordero, G., Henckel, P., Puggaard, L., Oksbjerg, N., & Sorensen, M. T. (2011). Effects of gestation and transition diets, piglet birth weight, and fasting time on depletion of glycogen pools in liver and 3 muscles of newborn piglets. J Anim Sci, 89(6), 1805-1816. https://doi.org/10.2527/jas.2010-2856
- Tucker, B. S., Petrovski, K. R., Craig, J. R., Morrison, R. S., Smits, R. J., & Kirkwood,R. N. (2022). Increased feeding frequency prior to farrowing: effects on sow performance. *Translational Animal Science*, 6(2), txac062.
- Tummaruk, P., & Pearodwong, P. (2015). Postparturient disorders and backfat loss in tropical sows associated with parity, farrowing duration and type of antibiotic. *Trop Anim Health Prod*, 47(8), 1457-1464. https://doi.org/10.1007/ s11250-015-0883-7
- Tummaruk, P., & Sang-Gassanee, K. (2013). Effect of farrowing duration, parity number and the type of anti-inflammatory drug on postparturient disorders in sows: a clinical study. *Trop Anim Health Prod*, 45(4), 1071-1077. https:// doi.org/10.1007/s11250-012-0315-x
- Udomchanya, J., Suwannutsiri, A., Sripantabut, K., Pruchayakul, P., Juthamanee, P., Nuntapaitoon, M., & Tummaruk, P. (2019). Association between the incidence of stillbirths and expulsion interval, piglet birth weight, litter size and carbetocin administration in hyper-prolific sows. *Livestock Science*, 227, 128-134.
- Vallet, J., McNeel, A., Johnson, G., & Bazer, F. (2013). Triennial reproduction symposium: limitations in uterine and conceptus physiology that lead to fetal losses. *Journal of Animal Science*, 91(7), 3030-3040.

- van Rens, B. T., de Koning, G., Bergsma, R., & van der Lende, T. (2005). Preweaning piglet mortality in relation to placental efficiency. *J Anim Sci*, 83(1), 144-151. https://doi.org/10.2527/2005.831144x
- Vongsariyavanich, S., Sundaraketu, P., Sakulsirajit, R., Suriyapornchaikul, C., Therarachatamongkol, S., Boonraungrod, N., Pearodwong, P., & Tummaruk, P. (2021). Effect of carbetocin administration during the mid-period of parturition on farrowing duration, newborn piglet characteristics, colostrum yield and milk yield in hyperprolific sows. *Theriogenology*, *172*, 150-159. https://doi.org/10.1016/j.theriogenology.2021.06.012
- Ward, S. A., Kirkwood, R. N., & Plush, K. J. (2020). Are larger litters a concern for piglet survival or an effectively manageable trait? *Animals*, 10(2), 309.



# VITA

NAME	Rafa Boonprakob	
INSTITUTIONS	Bachelor's Degree (2009-2014): Faculty of Veterinary	
ATTENDED	Science, Chulalongkorn University, Bankok, Thailand	
	Master's Degree (2021-Present) student at Department of Obstetric, Gynaecology and Reproduction, Faculty of Veterinary Science, Chulalongkorn University, Bangkok, Thailand.	
PUBLICATION	<ol> <li>Boonprakob R and Tummaruk P 2022. Estimation of immunoglobulin G in sow colostrum at 3 and 6 h after the onset of parturition by using Brix refractometer. Thai J Vet Med. 52(Suppl.):189-190.</li> <li>Boonprakob R and Tummaruk P 2023. The oxygen concentrator: An innovation for newborn piglet therapy in modern hyperprolific sows. Thai J Vet Med. 53(Suppl.):187-189.</li> <li>Boonprakob R, Suwimonteerabutr J, Pimpitak U, Komolpis K and Tummaruk P 2023. Pregnancy detection in sows by using serum progesterone strip test. Thai J Vet Med. 53(Suppl.):191-192.</li> <li>Boonprakob R, Vimolmangkang S and Tummaruk P 2022. Cannabis residue supplementation during transition period in pre and postpartum sows a preliminary study. Thai J Vet Med. 52(Suppl.):167-169.</li> </ol>	

5. Adi YK, Boonprakob R, Kirkwood RN and Tummaruk P 2022. Factors associated with farrowing duration in hyperprolific sows in a free farrowing system under tropical conditions. Animals 12, 2943.

https://doi.org/10.3390/ani12212943

6. Adi YK, Boonprakob R, Kirkwood RN and TummarukP 2022. Influences of birth order and litter size on pigletbirth weight and incidence of stillbirths in hyperprolificsows. Thai J Vet Med. 52(Suppl.):203-204.

7. Dumniem N, Boonprakob R, Parsons TD and Tummaruk P 2023. Increasing of feed levels during early pregnancy did not interfere pregnancy establishment in sows kept in group-housing system. Thai J Vet Med. 53(Suppl.):177–179.

 Dumniem N, Boonprakob R, Parsons TD and Tummaruk P 2023. Pen versus crate: A comparative study on the effects of different farrowing systems on farrowing performance, colostrum yield and piglet preweaning mortality in sows under tropical conditions. Animals 13, 233. https://doi.org/10.3390/ani13020233.

9. Dumniem N, Suwimonteerabutr J, Boonprakob R and Tummaruk P 2020. Estimation of immunoglobulin G in sow colostrum by using Brix refractometer. Thai J Vet Med. 50(Suppl.):290-292.

10. Dumniem N, Taechamaeteekul P, Boonprakob R and Tummaruk P 2023. Effects of supplementation of a carbohydrate-rich pre-ovulation diet on metabolic hormones, follicle development and subsequent reproductive performances of sows. Proc. 11<sup>th</sup> International Conference on Pig Reproduction (ICPR), June 4–7<sup>th</sup> 2023, Ghent, Belgium. P. 38. 11. Ngo CB, Boonprakob R and Tummaruk P 2023. High stillbirth rate in young sows is associated with a routine oxytocin administration and cumulative birth interval of piglets. Thai J Vet Med. 53(Suppl.):167–169.
12. Tummaruk P, Boonprakob R, Tantilertcharoen R and

Wattanaphansak S 2022. The vaginal microbiome from vulva discharge in postpartum sows. Proc. 26<sup>th</sup> IPVS Congress, Rio De Janeiro, Brazil, 21<sup>st</sup> - 24<sup>th</sup> June 2022. P. 361.



จุฬาสงกรณมหาวทยาลย Chulalongkorn University