ประสิทธิผลของการให้ความรู้ด้านโภชนาการผ่านเว็บไซต์สำหรับผู้ป่วยโรคไตเรื้อรัง

นางสาวจิตประสงค์ หลำสะอาด

# จุฬาลงกรณ์มหาวิทยาลัย Chill ALONGKORN IINIVERSITY

บทคัดย่อและแฟ้มข้อมูลฉบับเต็มของวิทยานิพนธ์ตั้งแต่ปีการศึกษา 2554 ที่ให้บริการในคลังปัญญาจุฬาฯ (CUIR) เป็นแฟ้มข้อมูลของนิสิตเจ้าของวิทยานิพนธ์ ที่ส่งผ่านทางบัณฑิตวิทยาลัย

The abstract and full text of theses from the academic year 2011 in Chulalongkorn University Intellectual Repository (CUIR) are the thesis authors' files submitted through the University Graduate School.

วิทยานิพนธ์นี้เป็นส่วนหนึ่งของการศึกษาตามหลักสูตรปริญญาเภสัชศาสตรมหาบัณฑิต สาขาวิชาอาหารเคมีและโภชนศาสตร์ทางการแพทย์ ภาควิชาอาหารและเภสัชเคมี คณะเภสัชศาสตร์ จุฬาลงกรณ์มหาวิทยาลัย ปีการศึกษา 2558 ลิขสิทธิ์ของจุฬาลงกรณ์มหาวิทยาลัย EFFECTIVENESS OF WEB-BASED NUTRITION EDUCATION FOR CHRONIC KIDNEY DISEASE PATIENTS

Miss Jitprasong Lamsaard

A Thesis Submitted in Partial Fulfillment of the Requirements for the Degree of Master of Science in Pharmacy Program in Food Chemistry and Medical Nutrition Department of Food and Pharmaceutical Chemistry Faculty of Pharmaceutical Sciences Chulalongkorn University Academic Year 2015 Copyright of Chulalongkorn University

Thesis Title	EFFECTIVENESS OF WEB-BASED NUTRITION
	EDUCATION FOR CHRONIC KIDNEY DISEASE
	PATIENTS
Ву	Miss Jitprasong Lamsaard
Field of Study	Food Chemistry and Medical Nutrition
Thesis Advisor	Assistant Professor Suyanee Pongthananikorn,
	Dr.P.H.
Thesis Co-Advisor	Assistant Professor Anuchai Theeraroungchaisri,
	Ph.D.

Accepted by the Faculty of Pharmaceutical Sciences, Chulalongkorn University in Partial Fulfillment of the Requirements for the Master's Degree

\_\_\_\_\_Dean of the Faculty of Pharmaceutical Sciences

(Assistant Professor Rungpetch Sakulbumrungsil, Ph.D.)

THESIS COMMITTEE

Chairman	
(Assistant Professor Linna Tongyonk, D.Sc.)	
(Assistant Professor Suyanee Pongthananikorn, Dr.P.H.)	
(Assistant Professor Anuchai Theeraroungchaisri, Ph.D.)	
Examiner	
(Tippawan Siritientong, Ph.D.)	
External Examiner	
(Assistant Professor Rewadee Chongsuwat, Ph.D.)	

จิตประสงค์ หลำสะอาด : ประสิทธิผลของการให้ความรู้ด้านโภชนาการผ่านเว็บไซต์สำหรับผู้ป่วยโรคไตเรื้อรัง (EFFECTIVENESS OF WEB-BASED NUTRITION EDUCATION FOR CHRONIC KIDNEY DISEASE PATIENTS) อ.ที่ปรึกษาวิทยานิพนธ์หลัก: ผศ. ภญ. ดร.สุญาณี พงษ์ธนานิกร, อ.ที่ปรึกษาวิทยานิพนธ์ร่วม: ผศ. ภก. ดร.อนุชัย ธีระเรืองไชยศรี, 115 หน้า.

วัตถุประสงค์ของศึกษานี้เพื่อพัฒนาเว็บไซต์ให้ความรู้ด้านโภชนาการสำหรับผู้ป่วยโรคไตเรื้อรัง และประเมินผล ของการให้ความรู้ด้านโภชนาการผ่านเว็บไซต์ ในช่วงแรกจะเป็นการออกแบบเนื้อหาและเว็บไซต์ตามรูปแบบ ADDIE (การ วิเคราะห์ การออกแบบ การพัฒนา การนำไปใช้ และการประเมินผล) โดยนำไปประเมินกับผู้ใช้จำนวน 10 ราย แสดงให้เห็น ว่าเว็บไซต์ใช้งานได้ง่าย และมีประสิทธิผล จากการประเมินเว็บไซต์โดยใช้แบบสอบถาม พบว่าคะแนนเฉลี่ยในหัวข้อของการ ใช้ประโยชน์ ความง่ายในการใช้งาน ความง่ายในการเรียนรู้ และความพึงพอใจ อยู่ในระดับค่อนข้างพอใจถึงพอใจ หลังจากที่ ได้ปรับปรุงเว็บไซต์เรียบร้อยแล้ว จึงนำไปใช้กับผู้ป่วยในช่วงการศึกษาต่อไป

ในช่วงถัดมาเป็นการศึกษาแบบกึ่งทดลอง โดยนำเว็บไซต์ที่พัฒนาขึ้นมาให้ความรู้แก่ผู้ป่วยโรคไตเรื้อรัง ผู้เข้าร่วม การศึกษาเป็นผู้ป่วยโรคไตเรื้อรังระยะก่อนการบำบัดทดแทนไตทั้งสิ้นจำนวน 44 ราย เข้ามาศึกษาในเว็บไซต์ให้ความรู้ www.banraktai.com ก่อนเริ่มต้นการศึกษาผู้เข้าร่วมการศึกษาบันทึกข้อมูลส่วนตัว ทำแบบสอบถามเกี่ยวกับความถี่ในการ บริโภคอาหารและพฤติกรรมการบริโภคอาหาร บันทึกการบริโภคอาหารในหนึ่งวัน และแบบทดสอบความรู้ ผู้เข้าร่วม การศึกษาสามารถเข้ามาในเว็บไซต์ได้ตลอดระยะเวลา 8 สัปดาห์ โดยในสัปดาห์ที่ 4 ผู้เข้าร่วมการศึกษาจะเข้ามาบันทึกการ บริโภคอาหารในหนึ่งวัน เมื่อสิ้นสุดการศึกษาผู้เข้าร่วมการศึกษาทำแบบสอบถามเกี่ยวกับความถี่ในการบริโภคอาหารและ พฤติกรรมการบริโภคอาหาร บันทึกการบริโภคอาหารในหนึ่งวัน รวมไปถึงแบบทดสอบความรู้อีกครั้ง และประเมินความพึง พอใจต่อเว็บไซต์

ผลการศึกษาพบว่าหลังจากที่ผู้เข้าร่วมการศึกษาได้รับความรู้ผ่านเว็บไซต์ คะแนนความรู้และคะแนนพฤติกรรม การบริโภคอาหารเพิ่มขึ้นอย่างมีนัยสำคัญทางสถิติเมื่อเปรียบเทียบกับก่อนการศึกษา (*p*=< 0.001 และ *p*=0.041 ตามลำดับ) อย่างไรก็ตาม ไม่พบความสัมพันธ์ระหว่างคะแนนความรู้ด้านโภชนาการกับคะแนนพฤติกรรมการบริโภค เมื่อพิจารณา ปริมาณพลังงานและสารอาหารที่ผู้เข้าร่วมการศึกษาได้รับ พบว่าไม่มีการเปลี่ยนแปลงตลอดการศึกษา ยกเว้นปริมาณของ การบริโภคโซเดียมที่ลดลงอย่างมีนัยสำคัญทางสถิติ (*p*=0.005) ในส่วนของการประเมินความพึงพอใจต่อเว็บไซต์พบว่า ผู้เข้าร่วมการศึกษาส่วนใหญ่ให้คะแนนอยู่ในระดับพึงพอใจ (คะแนนเฉลี่ย=3.98 ± 0.85) และพบว่าเนื้อหาด้านโภชนาการ สำหรับผู้ป่วยโรคไตเรื้อรังเป็นหัวข้อที่ผู้ร่วมการศึกษามีจำนวนครั้งของการเข้ามาศึกษามากที่สุด

จากการศึกษานี้แสดงให้เห็นว่า การมีความรู้ด้านโภชนาการที่เพิ่มขึ้นไม่ได้แสดงให้เห็นว่าผู้ป่วยจะมีพฤติกรรม การบริโภคที่ดีขึ้น ซึ่งการให้ความรู้ด้านโภชนาการผ่านเว็บไซต์อาจยังไม่เพียงพอที่จะส่งเสริมและกระตุ้นให้ผู้ป่วยโรคไตเรื้อรัง เปลี่ยนแปลงพฤติกรรมการบริโภคได้ แต่อย่างไรก็ตาม การให้ความรู้ด้านการดูแลสุขภาพผ่านทางเว็บไซต์อาจเป็นอีกหนึ่ง ทางเลือกของแหล่งข้อมูล และมีประโยชน์สำหรับผู้ป่วยเพื่อการเรียนรู้และการปรับเปลี่ยนพฤติกรรมด้านการบริโภคอาหาร อย่างเหมาะสม

ภาควิชา	อาหารและเภสัชเคมี	ลายมือชื่อนิสิต
สาขาวิชา	อาหารเคมีและโภชนศาสตร์ทางการแพทย์	
ปีการศึกษา	2558	ลายมือชื่อ อ.ที่ปรึกษาร่วม

#### # # 5576203533 : MAJOR FOOD CHEMISTRY AND MEDICAL NUTRITION

#### KEYWORDS: CHRONIC KIDNEY DISEASE / WEB-BASED / NUTRITION EDUCATION / PATIENT EDUCATION

JITPRASONG LAMSAARD: EFFECTIVENESS OF WEB-BASED NUTRITION EDUCATION FOR CHRONIC KIDNEY DISEASE PATIENTS. ADVISOR: ASST. PROF. SUYANEE PONGTHANANIKORN, Dr.P.H., CO-ADVISOR: ASST. PROF. ANUCHAI THEERAROUNGCHAISRI, Ph.D., 115 pp.

The aim of the study was to develop nutrition education website for chronic kidney disease (CKD) patients and to determine the effectiveness of this nutrition education tool. The first phase, a CKD knowledge and nutrition website was developed based on ADDIE model (analysis, design, development, implementation, and evaluation) and usability guidelines. To evaluate the website, 10 users were purposively selected to accomplish the specific tasks. The evaluation of website usability was conducted by questionnaire. The average scores of usefulness, ease of use, ease of learning, and satisfaction were somewhat agree - agree. After the website was improved, it was launched to the next phase.

In the quasi-experimental phase, the developed website was implemented with CKD patients. The participants were CKD patients in the pre-dialysis stage (n = 44) who were enrolled on the educational website www.banraktai.com. Before the intervention, the participants had to complete personal information, food frequency questionnaire and eating behavior questionnaire, one-day dietary records, and a knowledge test. The participants accessed this website for 8 weeks. At week 4, they repeated doing one-day dietary records. At the end of the study, the participants completed eating behavior questionnaires and knowledge test again, as well as a website satisfaction form.

After the intervention, the results showed that the participants had significant improvement both in knowledge scores and consumption behavior scores (p < 0.001 and p = 0.041 respectively). However, there was no correlation between nutrition knowledge scores and eating behavior scores. When considering the energy and nutrient intakes of the participants, there were no changes throughout the study, besides a significantly lower intake of sodium (p=0.005). Most participants were satisfied with the educational website (mean score =  $3.98 \pm 0.85$ ), and the topic that the participants accessed most frequently was nutrition for CKD.

This study indicates that the improvement of nutrition knowledge scores did not correlate with improvement of eating behavior. Web-based nutrition education may not be enough to encourage and motivate the CKD patients to make eating behavior change. However, the health educational website is a feasible alternative information source and may be beneficial for patients in learning and proper eating behavior modification.

Department:	Food and Pharmaceutical ChemistryStudent's Signature	
Field of Study:	: Food Chemistry and Medical Advisor's Signature	
	Nutrition	Co-Advisor's Signature
Academic Year:	2015	

#### ACKNOWLEDGEMENTS

Firstly, I would like to express my sincere appreciation to my advisor, Assistant Professor Dr. Suyanee Pongthananikorn for helping me to accomplish this endeavor. Without her help, this study cannot be successful. I would also like to sincerely thank my co-advisor, Assistant Professor Dr. Anuchai Triraroungchaisri for always finding time to giving me suggestions and ideas that helped me achieve my research website.

I am would like to thank the rest of my thesis committee, Assistant Professor Dr. Linna Tongyonk, Dr. Tippawan Siritientong, and Assistant Professor Dr. Rewadee Chongsuwat for their direction, dedication, and invaluable advice along this thesis.

I really grateful to the nephrologist experts, Dr. Surasak Issarapanichkit (nephrologist), Amarin Aranyakanon (dialysis nurse), Assistant Professor Dr. Kulwara Meksawan, and Associate Professor Dr. Somratai Vadcharavivad for suggestions in contents and research tools and other record forms on the website.

I am duly thankful to all participants in this study for their participation and collaboration.

I would like to express my appreciation to the Graduate School, Chulalongkorn University for providing the fund for this research.

Lastly, I would like to thank my lovely friends for their continued support and encouragement, and thanks to my parents for all the moral support and the chances they are given me over the years.

## CONTENTS

	Page
THAI ABSTRACT	iv
ENGLISH ABSTRACT	V
ACKNOWLEDGEMENTS	vi
CONTENTS	vii
LIST OF TABLES	X
LIST OF FIGURES	xi
ABBREVIATIONS	xii
CHAPTER I	1
INTRODUCTION	1
1.1 Background and rationale	1
1.2 Objectives of the study	
1.3 Benefits of the study	4
CHAPTER II	5
LITERATURE REVIEW	5
2.1 Kidney and chronic kidney disease	5
2.1.1 Structure and function of kidney	5
2.1.2 Chronic kidney disease	5
2.1.3 Treatment	7
2.1.4 Nutritional therapy	8
2.1.5 Exercise	13
2.1.6 Medication	14
2.2 Relevant research	16

	Page
2.2.1 Information technology for nutrition education	16
2.2.2 Information technology for patients with CKD	19
2.2.3 Instructional design method for develop website (ADDIE model;	
<u>A</u> nalysis, <u>D</u> esign, <u>D</u> evelopment, <u>I</u> mplementation, and <u>E</u> valuation)	21
2.2.4 Usability test of website	23
CHAPTER III	25
RESEARCH METHODOLOGY	25
3.1 Research design	25
3.2 Population and samples	
3.2.1 Population	25
3.2.2 Sample size	26
3.3 Research instruments	
3.3.1 Experimental instruments	
3.3.2 Data collection instruments	29
3.4.1 Tool validity	
3.4.2 Tool reliability	
3.5 Research Procedure	
3.5.1 Preparing phase	
3.5.2 Implementation phase	
3.5.3 Data collection	
3.6 Data analysis	
CHAPTER IV	
RESULTS	

	Page
4.1 Website development: results of usability test	
4.2 Characteristics of participants	
4.3 Knowledge scores	
4.4 Dietary behavior	
4.5 Website satisfaction	
CHAPTER V	
DISCUSSION	
5.1 Characteristics of participants	
5.2 Knowledge score	53
5.3 Dietary behavior	54
5.4 Nutrient and energy intake	
5.5 Website satisfaction	
CHAPTER VI	61
CONCLUSION	61
REFERENCES	
APPENDICES	73
VITA	

# LIST OF TABLES

Table 1 Stages of CKD (KDOQI guideline; 2012)	6
Table 2 MDRD equation for specified race, sex, age, and serum creatinine level	7
Table 3 CKD-EPI equation for specified race, sex, age, and serum creatinine level	7
Table 4 The meaning and score of rating scale levels	30
Table 5 Characteristics of participants	10
Table 6 Mean scores of knowledge test (n = 44)	12
Table 7 Score of dietary behaviors (n = 44)	13
Table 8 Correlation between nutrition knowledge score and dietary behavior	
score before and after the intervention (n = 44)	13
Table 9 Calorie and macronutrient intakes of the participants at baseline, week 4,	
and week 8 of the study (n = 44)	15
Table 10 Number of participants classified by daily energy and macronutrient	
intakes compared with the recommended amount (n = 44)	16
Table 11 Mineral intake of participants at baseline, week 4, and week 8 (n = 44)4	17
Table 12 Number of participants classified by amount of micronutrient intakes	
compared with the recommended amount (n = 44)	18

# LIST OF FIGURES

	topic	50
Figure 5	Percentage of the most frequently viewed in basic nutrition for CKD	
Figure 4	Percentage of the most frequently viewed topics in the website	19
Figure 3	Flow diagram for participants throughout the study	39
Figure 2	Average scores from USE questionnaire (7-point Likert scale)	37
Figure 1	Percentages of complete, partially complete and failure with all tasks	36



จุฬาลงกรณมหาวิทยาลัย Chulalongkorn University

# ABBREVIATIONS

ADDIE	analysis, design, development, implementation, and evaluation
BMI	body mass index
CAI	computer-assisted instruction
CKD	chronic kidney disease
CD-ROM	compact disc read only memory
CKD-EPI	chronic kidney disease epidemiology collaboration
CS	creative suite
CVD	cardiovascular disease
DASH	dietary approaches to stop hypertension
dl	deciliter
eGFR	estimated glomerular filtration rate
ePHR	electronic personal health record
E-book	electronic book
E-learning	electronic learning
FFQ	food frequency questionnaire
g	gram
GFR	glomerular filtration rate
HbA <sub>1C</sub>	glycosylated hemoglobin
HTML	hyper text markup language
IBW	ideal body weight

IOC	item-objective congruence	
ISO	international organization for standardization	
IVD	interactive videodisc	
kcal	kilocalorie	
KDOQI	kidney disease outcomes quality initiative	
kg	kilogram	
MDRD	modification of diet in renal disease	
mg	milligram	
min	minute	
mmHg	millimeter of mercury	
NKDEP	national kidney disease education program	
NKF	national kidney foundation	
PTH	parathyroid hormone	
RDI	recommended daily intakes	
RRT	renal replacement therapy	
Scr	serum creatinine	
SD	standard deviation	
SKC	safe kidney care	
V <sub>O2peak</sub>	peak oxygen consumption	
WBI	web-based instruction	

# CHAPTER I

#### 1.1 Background and rationale

Chronic kidney disease (CKD) is an important public health problem, which the prevalence and number of incidences in the past few years have been increasing in Thailand. Most CKD patients are unlikely to fully recover and need to receive ongoing treatment with significant cost, especially with end stage kidney disease (ESKD) patients (1). At the early stage of CKD, encouraging good health behavior can help prevent the progression of kidney disease leading to eventual kidney failure. Promoting positive behavior, such as proper nutrition, physical activity, and maintaining an appropriate lipid profile and blood sugar level, is important for patients needing to slow down the loss of kidney function. Therefore, CKD patients should also have a general knowledge of CKD and be aware of their individual risks (2).

However, according to several studies only a small group of people can appropriately answer questions regarding the basic etiology prognosis and treatment of CKD. Some patients and families are unable to remember medical information regarding how to prevent kidney failure. Most CKD patients neither know the stage of their kidney disease nor know how to slow the progression of the disease (2-6). Consequently, poor nutrition and health care in CKD patients misleads them towards bad practice, and also creates several negative health effects. Nutrition and health education are important ways to encourage patients. There are different methods of nutrition and health education, such as interpersonal counseling, health pockets and brochures, group activities, and television and radio channels. The use of computer technology has changed the way patients are educated about health and nutrition, such as using compact disc read only memory (CD-ROM disc), computer-assisted instruction (CAI), interactive videodiscs (IVD), web-based instruction (WBI), electronic learning (E-learning), electronic books (E-books), and distance learning (7-9).

There are many nutrition and health education studies for patients using computer technology. According to Wedman's study (10), an interactive videodisc (IVD) on dietary restrictions for hemodialysis patients was developed. This study showed that most participants improved their health behavior, including compliance with sodium restriction, fluid modification, and protein serving size reduction. In addition, Mcmahon et al. (11) has shown that diabetic participants who received web-based care management had a significantly lower glycosylated hemoglobin (HbA<sub>1c</sub>) when compared to the baseline. One internet-based intervention study for maintenance of weight loss was conducted with participants who had lost a mean of 19.3 kg of body weight in the previous two years. The study found that the proportion of participants who regained 2.3 kg or more over the 18-month period was significantly higher in the control group than in the internet group. In addition, the study showed improvements

in knowledge scores, eating habits and physical exercise when compared to the control group (12). Later, development of a CAI program on dietary control was applied to prevent ischemic heart disease among people with high-risk. It was found that this intervention could significantly improve the participant's post-test knowledge scores (13). As for educational program for CKD patients, there is a program that was developed and designed by PHP software for helping CKD patients with knowledge available from a cookbook for CKD patients. The users have to fill in the details of age, gender, and weight to calculate daily calories, protein restriction, as well as sodium and potassium intakes. The program can create a three-meal plan for patients and the users are quite satisfied with this program (14).

In Thailand, the study of health education for patients, including nutrition education (15-19), using computer technology has been greatly developed. However, there are few developed tools that are really applied to patients to find out the effectiveness. The researchers were interested in developing an educational website for CKD patients, especially those in the pre-dialysis stage. These patients should receive proper knowledge on disease and nutrition for behavior modification, which may help delay the progression of their disease. This study aimed to develop and design a website as a guide to help CKD patients, and to preliminarily evaluate the effectiveness and efficiency of the website.

# 1.2 Objectives of the study

- 1) To develop a nutrition and health education website for CKD patients.
- 2) To assess the improvement of knowledge and eating behavior of the CKD patients after the intervention.

## 1.3 Benefits of the study

The developed website about nutrition and health education for CKD patients may be beneficial for patients and caregivers as a tool for improving health and slowing down the disease's progression.

จุฬาลงกรณ์มหาวิทยาลัย Chulalongkorn University

# CHAPTER II

#### LITERATURE REVIEW

#### 2.1 Kidney and chronic kidney disease

#### 2.1.1 Structure and function of kidney

The kidneys are important organs that locate in the upper abdominal area against the back muscles on both the left and right sides of the body. Each kidney is 11-12 centimeters long, 5-7.5 centimeters wide, and 2.5-3 centimeters thick. Kidney plays major role in organ system; capillary network in the kidney regulates metabolic functions (20). The functions of the kidneys are removing excess water, maintaining the chemical balances of body, and eliminating waste products from metabolism. Kidney function is to filter waste, contaminant, toxin from the body. In addition, the kidneys secrete vasoactive factors, such as renin, that lead to formation of vasoactive products, and secrete erythropoietin, which stimulates the production of red blood cells. Moreover, the kidneys produce the active form of vitamin D, 1,25-dihydroxy vitamin D3 (calcitriol), which plays an important role in calcium and phosphate regulation (21).

#### 2.1.2 Chronic kidney disease

Chronic kidney disease (CKD) is defined as abnormalities of kidney structure and/or function presenting for more than three months. Kidney functions will remain stable or progress at a very slow rate. The body shows no sign of renal failure until 50% to 70% of renal function is affected. Renal function is measured by the glomerular filtration rate (GFR), which is reflected in clearance tests that measure the rate of substances are cleared from the plasma by the kidneys (20, 22, 23). National Kidney Foundation's *Kidney Disease Outcomes Quality Initiative* (NKF/KDOQI) clinical practice guidelines for chronic kidney disease classifies the severity of CKD into five stages, based on the estimated glomerular filtration rate (eGFR) (Table 1).

The estimated GFR or eGFR is calculated from an equation that represents level of kidney function and determines stage of kidney disease. The most widely used equation for estimating GFR (ml/min/1.73m<sup>2</sup>) in adult patients are the modification of diet in renal disease (MDRD) (Table 2), and the chronic kidney disease epidemiology collaboration (CKD-EPI) (Table 3). The variables in both equations include serum creatinine (Scr) level, gender, age and race of the patients.

Stage	Description	eGFR (ml/min/1.73m <sup>2</sup> )
1	Normal or high	≥ 90
2	Mildly decreased	60 – 89
3a	Mildly to moderately decreased	45 – 59
3b	Moderately to severely decreased	30 – 44
4	Severely decreased	15 – 29
5	Kidney failure	< 15

 Table 1 Stages of CKD (KDOQI guideline; 2012) (24)

Table 2 MDRD equation for specified race, sex, age, and serum creatinine level

Race	Sex	Equation <sup>1</sup>
White or other	Female	$eGFR = 175 \times (Scr)^{-1.154} \times (Age)^{-0.203} \times 0.742$
	Male	$eGFR = 175 \times (Scr)^{-1.154} \times (Age)^{-0.203}$
Black	Female	$eGFR = 175 \times (Scr)^{-1.154} \times (Age)^{-0.203} \times 0.742 \times 1.212$
	Male	$eGFR = 175 \times (Scr)^{-1.154} \times (Age)^{-0.203} \times 1.212$

<sup>1</sup> for age  $\geq$  18 years

Table 3 CKD-EPI	equation fo	r specified	race, s	sex, age,	and serum	creatinine l	level

Race	Sex	Serum creatinine, Scr (mg/dl)	Equation <sup>1</sup>
White	Female	≤ 0.7	$eGFR = 144 \times (Scr/0.7)^{-0.329} \times (0.993)^{age}$
or other		> 0.7	eGFR =144 x (Scr/0.7) <sup>-1.209</sup> x (0.993) <sup>age</sup>
	Male	≤ 0.9	$eGFR = 141 \times (Scr/0.9)^{-0.411} \times (0.993)^{age}$
		> 0.9	$eGFR = 141 \times (Scr/0.9)^{-1.209} \times (0.993)^{age}$
Black	Female	≤ 0.7	eGFR =166 x (Scr/0.7) <sup>-0.329</sup> x (0.993) <sup>age</sup>
		> 0.7	eGFR =166 x (Scr/0.7) <sup>-1.209</sup> x (0.993) <sup>age</sup>
	Male	≤ 0.9	eGFR =163 x (Scr/0.9) <sup>-0.411</sup> x (0.993) <sup>age</sup>
		> 0.9	eGFR =163 x (Scr/0.9) <sup>-1.209</sup> x (0.993) <sup>age</sup>

<sup>1</sup> for age  $\geq$  18 years

#### 2.1.3 Treatment

The goal of treatment for CKD is to treat the underlying disease and renal pathophysiology in order to prevent or retard the progression of the disease. Medication and nutritional therapy correlate with the level of kidney dysfunction (20). When CKD progresses to stage 5, renal replacement therapy (RRT) including dialysis and kidney transplantation becomes necessary to sustain life (23).

#### 2.1.4 Nutritional therapy

The proper diet in pre-dialysis patient with CKD can control the wastes that occur in the body, and it can even help slow down the loss of kidney function, prolong RRT and improve the quality of life (25).

#### (1) Protein

Dietary protein restriction for CKD patients is a common practice and generally slows progressive deterioration of kidney function. The metabolism of the amino acids in dietary protein produces nitrogenous waste products, and major nitrogenous wastes excreted in urine. When loss of kidney function is mild or moderate to severe, the urea and other nitrogenous wastes generated from normal diet cannot be properly excreted in urine and accumulated in the body (26, 27). The recommendation of dietary protein intake in pre-dialysis patients is 0.6–1.0 g/kg IBW/day (28). However, Thai clinical practice guideline (2009) suggests 0.6 g/kg IBW/day for pre-dialysis patients in stages 4 and 5 (eGFR < 30 mL/min/1.73m<sup>2</sup>) and 0.6–0.8 g/kg IBW/day for patients in stages 1–3 (eGFR > 30 mL/min/1.73m<sup>2</sup>). It is recommended that at least 60% of protein intake should be high biological value in order to provide enough essential amino acids (29). High biological value proteins come from animal sources, eggs white and dairy products (milk, yogurt, ice cream, fresh cream, butter

and cheese). However, inadequate intake of dietary protein may contribute to nutritional deficiencies in pre-dialysis patients. An increase in carbohydrates and/or fats is needed for adequate caloric intake.

#### (2) Energy

Energy requirement of patients with CKD is important to provide a sufficient amount of energy to maintain adequate nutritional status of patients. Sufficient consumption of carbohydrate and fat may help in preventing muscle loss and preserving visceral protein stores (20). Thai clinical practice guideline of CKD in adults recommends that patient with CKD who is younger than 60 years old requires 35 kcal/kg IBW/day and patients with CKD who is 60 years or older requires 30–35 kcal/kg IBW/day (29).

#### (3) Carbohydrate

#### hulalongkorn University

Carbohydrates are the primary energy sources for most activities. They are burnt more efficiently than protein or fat. Carbohydrate intake should be 55% to 60% of total daily calories in a pre-dialysis patient (30). Calories from complex and simple carbohydrates should be included. However, carbohydrates from whole grain cereals, nuts, seeds, and legumes contain high amount of phosphate that should be concerned in patients with hyperphosphatemia (31). Carbohydrate containing protein (such as rice, sticky rice, egg noodle, breads, cracker, and rice vermicelli) is a good source of energy. However, CKD patients who restrict their protein intake should increase carbohydrate intake without protein (vermicelli, tapioca balls, and shanghai noodle) instead of carbohydrate containing protein for adequate calorie intake.

#### (4) Fat and cholesterol

Diet high in cholesterol and saturated fatty acid can increase serum blood cholesterol level and is associated with increased incidence of cardiovascular events (32). Fat consumption should be 30-35% of total daily calories in a pre-dialysis patient (30), and the recommended cholesterol intake for a pre-dialysis patient is less than 200 mg/day (33).

#### (5) Minerals: calcium, phosphorus, sodium, and potassium

Calcium is the most abundant mineral in the human body. Almost all of calcium is stored in the skeleton and teeth. Normally, the parathyroid gland maintains proper levels of both calcium and phosphorus by secreting and inhibiting parathyroid hormone (PTH). When calcium level in blood decreases, calcium is released from the bone to balance and raise calcium absorption from intestine; this reaction will, as well, elevate PTH. When calcium level in blood is too high, which in turn decreases PTH level. Impaired renal function results in reduced vitamin D production (decrease calcium absorption from intestine), and hyperphosphatemia occurs when the kidneys' phosphate excretion is impaired. Both processes tend to lower blood calcium level and stimulate PTH secretion. Consequently, it causes calcium depletion and bone loss. One study on pre-dialysis patients in stage 3 and stage 4 showed slightly negative to neutral calcium balance on the 800 mg of calcium diet, whereas positive calcium balance on the 2,000 mg of calcium diet (34). However, a diet of 2,000 mg/day of calcium might result in a positive calcium balance with the calcium deposited in tissue leading to calcification. Therefore, the calcium intake recommendation for pre-dialysis patients should less than or equal to 1,500 mg/day from diet and medication (35).

Phosphorus is a mineral in the body that is commonly in the form of phosphate. The primary function of phosphate is the formation of bones and teeth. Urinary excretion of phosphorus decreases and blood level of phosphorus begins to increase when GFR declines around 40-45 ml/min/1.73m<sup>2</sup> (36). Excessive of blood phosphate levels can cause generalized skin itching and may result in losing calcium from bones. The recommended phosphorus intake in CKD stage 3 and stage 4 is similar to dialysis patients, that is 800 – 1,000 mg/day (37). Patients with high level of phosphate in blood should limit intake of foods high in phosphorus in daily life. Most of the phosphorus-rich roods come from important protein foods such as meat, fish, poultry, and dairy products. Foods that high in calcium are often high in phosphorus, too. Moreover, phosphorus-rich foods are found in whole grain products, beans, nuts and seeds, colas, cocoa and other chocolate, and beer (25).

Sodium's function in maintaining acid-base balance is vital to muscle and nerve function. It also balances body fluid; sodium ion maintains volume of fluid outside cells. Moreover, it plays a role in regulation of blood pressure. In the presence of impaired renal function, the kidneys excrete less water and sodium resulting in edema and high blood pressure. Sodium restriction is important for patients with CKD. High blood pressure (hypertension) is the main leading cause of CKD in Thailand (38). Daily dietary sodium intake should be restricted between 2 – 3 g/day (28). However, CKD patients with hypertension are recommended a dietary sodium intake of no more than 2,300 mg/day based on dietary approaches to stop hypertension (DASH diet) (39).

Potassium is essential for cardiovascular function, muscle contraction, fluid and electrolyte balance. Normally most potassium in the body is excreted by the kidney; however, in patient with impaired renal function is unable to excrete potassium, resulting in renal retention of potassium (40). The elevated potassium levels (hyperkalemia) may cause nausea and muscle weakness including irregular heart rhythm. Restriction of high potassium food is the way to reduce potassium in blood. Patients with hyperkalemia should be restricting dietary potassium 39 mg/kg IBW/day (26). However, in pre-dialysis patient, the need for potassium restriction is variable and limits the validity of general recommendations. For instance, potassium supplementation is seldom justified in those on diuretics, whereas potassium restriction is needed in those with hyperkalemia receiving some medicines. Hence, serum potassium levels should be monitored in these patients (37).

#### 2.1.5 Exercise

Cardiovascular disease (CVD) is the leading cause of morbidity and mortality in patients with CKD, especially at the early stages (41). Lack of physical activity is a significant risk factor for CVD itself. Physical exercise is associated with a reduced progression of kidney damage and quality of life in CKD (42). Pre-dialysis patients with aerobic exercise have been shown a significantly increase V<sub>O2 peak</sub>, (43, 44), which means that the body can take more oxygen, deliver oxygen to the muscles, and exercise tolerance (45). Baria et al. (46) reported that the aerobic exercise program three times per week showed significant decreases in visceral fat, waist circumference, and blood pressure. These factors may increase risk of kidney damage in overweight male patients with CKD stages 3 and 4. Furthermore, Headley et al. (47) showed a significant reduction in blood pressure for 60 minutes after immediately 40 minutes walking at 50-60% V<sub>O2peak</sub>. However, Kosmadakis et al. (45) studied the benefits of regular walking exercise in 40 non-dialysis patients with CKD stages 4 and 5. The regular walking was performed at a minimum of 30 minutes duration and five times per week. The study showed that blood pressure did not change in the participants receiving the exercise intervention, but a significant decrease in the amount of medication to maintain normal blood pressure was reported. Moreover, the study on a combination of aerobic and resistance exercises in moderate renal insufficiency patients showed a greater significant improvement in muscle strength. Type I and II muscle-fiber increased in the subjects who performed resistance exercise when compared with those who did not (48). Similarly, a combination of aerobic, resistance, and balance exercises in CKD stages 3 and 4 reported a significant improvement exercise capacity and functional ability (49).

The National Kidney Foundation (NKF) recommended that the workout for the beginner should consult with a physician before short exercise. The four things that beginner should know before workout including types of exercise, exercise duration, exercise frequency, and exercise intensity (50).

#### 2.1.6 Medication

Medicines may be used to treat symptoms and complications of CKD through resolving the following symptoms;

#### (1) Fluid and sodium retention

Sodium retention always entails retention of a certain amount of water and results in edema. Restriction of salt intake is necessary and administration of diuretic medications is considered. Diuretic drugs are used for reducing salt and water retention, and also lowering blood pressure. The recommendation of sodium intake for CKD patients with edema is not more than 2,300 mg/day (29).

#### (2) High blood pressure

High blood pressure can damage to kidney function. Lowering blood pressure helps to slow the progression of kidney disease. High blood pressure can be treated, either by lifestyle changes such as diet, exercise, smoking cessation, or, if necessary by anti-hypertensive drugs. The recommended target blood pressure to retard progression of kidney damage is less than 130/80 mmHg (29).

#### (3) Serum glucose level

Diabetes is a major risk factor for chronic kidney disease. The goal of treatment in diabetes with CKD is to keep the  $HbA_{1C}$  less than 7% and pre-prandial plasma glucose between 90 – 130 mg/dl (29).

#### (4) High cholesterol level

There are some evidences that high levels of blood cholesterol increase the rate of loss of kidney function. Low-density lipoprotein cholesterol less than or equal to 100 mg/dl is recommended for patient with CKD (29).

#### (5) Acidosis

Acidosis is an increased acidity in blood and intercellular fluid. This condition occurs when the kidneys fail to retain alkaline bicarbonate and the resulting acidosis tends to cause protein wasting. Oral sodium bicarbonate tablets are used as an additional aid in controlling acidosis (51).

#### (6) Hyperkalemia

Potassium levels in the blood may increase because the kidney are still able to remove insufficient amounts of potassium, a condition called hyperkalemia. As a practical recommendation to patients, limit potassium-rich foods intake including leaching or boiling vegetables in water can reduce their mineral content (37).

#### (7) Hyperphosphatemia

Hyperphosphatemia may be described as high levels of phosphate in the blood. The main features of treatment are to oral calcium intake (phosphate binders) and to limit phosphorus-rich foods consumption. The rationale for phosphorus restriction in pre-dialysis patient can prevent secondary hyperparathyroidism and renal bone disease (37, 51).

#### 2.2 Relevant research

#### 2.2.1 Information technology for nutrition education

Computer technology is one of the available channels for patients to learn about nutrition and health care. In Wedman's study (10), an interactive videodisc (IVD) was developed to instruct hemodialysis patients. Most participants improved their knowledge scores according to pre-test and post-test comparison. Moreover, the participants showed more compliance for sodium restriction, fluid modification, and protein serving size reduction after learning from an interactive videodisc.

Another study, Steven et al. (52) conducted a study in healthy women with intervention in lowering fat consumption and adding more vegetables and fruits to their diet. The participants were advised by counselor through touch screen computerassisted assessment along with diet plan. After 12-month follow up, the computerassisted group represented a positive result in all dietary outcome variables when compared to the control group. The intervention group had a statistically significant decrease in fat consumption and an increase in vegetable and fruit intake. However, the result showed no difference in total cholesterol level between both groups. Similarly, the result from short-term efficacy study; after 3-week monitoring, found that computer-tailored group showed significantly less fat and more fruits and vegetables consumptions than the control group (53).

There was a study on web-based care management efficiency on  $HbA_{1C}$ , blood pressure, and lipid profile in the patients who were unable to control blood glucose levels. The web-based group was introduced as the same as the usual group in primary care setting, and also provided with a notebook computer which connected to diabetes education program. The result from 1-year follow-up reported that  $HbA_{1C}$  and triglyceride level among website users reduced and high-density lipoprotein cholesterol increased when compared to the baselines. Moreover, there was also a statistically significant decrease in systolic blood pressure among the web-based group when compared to the control group (11).

In addition, the study of interpersonal counseling, internet-based program and newsletter control for preventing weight gain in the participants who had average weight loss of 19.3 kg in the previous two years. After 18-month follow-up, the proportion of participants who regained 2.3 kg or more was significantly higher in the control group than the internet group. It was also found that the internet-based group was likely to gain better knowledge score, eating habits, and physical exercise when compared to the control group (12).

Computer technology has been increasing opportunity for nutrition education. Currently, numerous patient-assisted programs and websites have been developed in Thai version to facilitate more accessible information; for an example, website for carbohydrate counting to assist type 1 diabetic patients in meal planning and blood sugar level control. The website provides nutrition and health care information, personal health record, and lab test result to facilitate self-service function of blood sugar level monitoring (19).

Several developments of nutrition education websites and software applications have been used to assist patients with high-risk in ischemic heart disease (13), patients with CKD (14), patients with hypertension (15), people with obesity and overweight problem (16). The multimedia education for healthy eating is also developed for healthy adults (18). The similarity of these media has been developed with educational purpose of nutrition. In addition, the developments of educational game have been increased, as they are more interesting and entertaining to provide knowledge of diseases and nutrition (17). In a recent year, meal planning applications on mobile phone have been developed to individually calculate sugar proportion for diabetics. However, there is still fluctuation in calculation and incomplete medical inputs, where there's room for improvement by developers (54).

#### 2.2.2 Information technology for patients with CKD

There were 43.5% of CKD patients used the internet as a channel to access health care information (24.7% were patients and 18.8% were others or proxy users) (55). The internet plays an important role in health care education for patients, especially their medical condition and self-care (56). CKD patients may access their health care information through various media. One of them is comprehensive information website where users may individually access links according to their medical condition. The most well-known website for CKD patient education is National Kidney Disease Education Program (NKDEP) (57), which provides accessible information with links connecting users to related subjects. Moreover, Facebook and Twitter are currently additional channels of information for patients or anyone (58).

Safe Kidney Care (SKC) is the website developed by University of Maryland for pre-dialysis CKD patients (59). The SKC website provides the web-based platform, and there are three most frequently visited pages including "renal function calculator", "pill to avoid", and "foods to avoid" (60). According to usability test of SKC website with twelve pre-dialysis participants, it was found that web-based educational materials should target a wide range of computer literacy level (61). An electronic personal health record (ePHR) is another material for health monitoring and management to improve patient's heath outcome (62). A recent study showed that CKD patients would use an ePHR if available (63). Another study regarding a design of personal health diary (record including trend graphs, laboratory results, information search for diet and health care in each stage, and communication) on mobile application for CKD patients also reported a positive attitude towards the system (64).

In recent year, there are several applications designed to run on mobile devices such as smartphones and tablet computers. One of them is drug and therapy plan application "Medikamentenplan", providing information access to maintain and alter personal drug therapy plans and vital signs on the personal devices. The application has been developed to input user's personal medical record including drugs and supplements (e.g. dosage of medicine, when to take the medication, whether to take on an empty stomach, and how often to take). The memory function and alert notification would remind the users to take their medications. This application is able to operate offline. One study reported that the regular use was decreased considerably within four weeks and lasted for more than one year in only a few cases. There were many patients with chronic disease joined the study such as patients with cardiovascular disease, cancer, impaired renal function, and diabetes mellitus (65).

#### 2.2.3 Instructional design method for develop website (ADDIE model;

#### <u>Analysis</u>, <u>Design</u>, <u>Development</u>, <u>Implementation</u>, and <u>Evaluation</u>)

The ADDIE model is the generic process traditionally used for instructional design consisting of five phases: analysis, design, development, implementation, and evaluation (66).

#### (1) Analysis phase

This phase involves learner and content analysis. Learner analysis is aimed to understand the target learners and understanding in advance what they can and will do, as well as the target population's learning environment. Content analysis provides information about the content to be presented in a course. Brain storm chart creation is the first step in this phase to find a specific topic by gathering a list of ideas. The second step, data were sorted into categories by concept chart creation or concept map (67).

#### (2) Design phase

This phase deals with learning objectives, assessment instruments, exercise, lesson plan, and media selection. A document is provided to the production team which represents the eventual form to the storyboard. Storyboards are graphic organizers in the front of illustrations or images that are displayed in sequence for the purpose of pre-visualizing a filmed video, animation, motion graphic, or other interactive media sequence.

#### (3) Development phase

The researcher team has to decide about the media and other equipment. The methods are appropriately considered and selected to use in the learning website and to be feasible within the available budget. The website is developed with a proper program along with the storyboard.

#### (4) Implementation phase

When the training and assessment material are prepared, the implementation phases commence; as a test based on the impact on actual situation.

#### (5) Evaluation phase

The main goal of this phase is to determine if the goals have been met and to know what will be required moving forward in order to evaluate the efficacy and success rate of the project. Usability testing is the technique to provide direct information of actual usage of the system. It is designed to assess product according to user's interaction (68).

#### 2.2.4 Usability test of website

Usability testing is a method to evaluate website by using user interface to seek for the best way to present information on the website and to determine how a website is easily usable. It is helpful to improve the website and reduce or prevent errors which may occur during the filling of details or searching information in the website. There are suggestions to improve the website from direct observation and questions. The goal of usability test is to identify usability problems, collect qualitative and quantitative data and determine the participants satisfaction with the website (69, 70). Think-aloud method is one of the techniques used for understanding user's thought as the users interact with a website. The mission of interface is to carry out a specific or general task. The users read out loud the task and accomplish the task. Task-time are recorded in each task until the users finish all tasks. The researcher observes how users react to the website (performance data) as well as asks questions about what they liked and disliked, what was easy or difficult, and what could be improved (preference data). The users should think-aloud so as to voice out what he/she is thinking or wondering about the website (69, 71).

The ISO 9241-11 standard specifies three aspects for evaluation including effectiveness, efficiency, and satisfaction (72). The effectiveness can be measured by percentage of number of tasks completed successfully. The efficiency is measured in

terms of task-time, the time using to successfully complete a task. The user satisfaction is measured through questionnaires after the usability test session.



จุฬาลงกรณ์มหาวิทยาลัย Chulalongkorn University

# CHAPTER III

# RESEARCH METHODOLOGY

# 3.1 Research design

The design of this quasi-experimental research was a one group pre-test/posttest design that aimed to determine the effectiveness of web-based nutrition and health education for CKD patients.

# 3.2 Population and samples

# 3.2.1 Population

The study population was CKD patients in pre-dialysis stage. The inclusion and exclusion criteria are listed below:

# Inclusion criteria


- Participants were 18 years old or over, who were diagnosed as being predialysis by a nephrologist for at least three months.
- Participants had to be able to use a computer and the internet to entrance the website.

# Exclusion criteria

- 1. Participants who had liver disease and/or cancers.
- 2. Participants who were pregnant and lactating women.
- 3. Participants had not complete all the directions on the forms.

### 3.2.2 Sample size

All the participants had to be willing to access the website to sign online consent forms. The total sample was forty-one participants calculated by the following equation (73). Effect size for knowledge and health behavior for CKD patients was 0.5, based on study of Kittirakpanya, et al. (74).



### 3.3 Research instruments

### 3.3.1 Experimental instruments

A nutrition and health educational website was developed using an ADDIE (<u>Analysis, Design, Development, Implementation, and Evaluation</u>) model (75). The stepwise procedure consisted of five principles steps:

### Step 1 Content and learner analysis

The researchers conducted a needs analysis of the target users using a semi-structured interview. Three pre-dialysis patients who had previously searched for CKD information on the internet were selected by purposive sampling. Content was created from literature review about CKD nursing care in the journals, as well as suggestions from a nephrologist and a dialysis nurse. The content analysis identified the topics and ordered the contents with a content network chart, which showed the relationship between the contents.

### Step 2 Content network chart and objective design

The researcher authored the introduction to the lesson, the contents in each topic, and the activities to enhance understanding. CKD knowledge for CKD patients was categorized into four essential topics: (1) Basic kidney etiology and CKD, it is necessary to know the basic knowledge of kidney such as its location, structure, and function, how kidneys develop to CKD and complications, as well as how to slow and treat the disease; (2) Basic nutrition content provided nutrient content of foods for CKD, including calories, macronutrients (protein, carbohydrate, and fat), micronutrients (calcium, phosphorus, potassium, and sodium), vegetables, fruits, fluid, purine in foods, easy meal plan, and how important to change food habits in CKD patients; (3) Exercise content provided how important of physical fitness in CKD, what should patient know before working out (types of exercise, exercise duration including warm-up and cool-down, exercise frequency, and exercise intensity); (4) Medication content, it is necessary to know about some medicines may prevent complications and treat comorbid disorders, including the avoidance of some medicines and herbal supplements that may be harmful to patient with CKD. The content experts then reviewed the scripts. In addition, the website structure and user management system were designed at this stage.

#### Step 3 Scripts and storyboards development

The content was written in scripts and storyboards before website production. The first scripts were checked by four experienced medical professionals (one nephrologist, one dialysis nurse, and two pharmacists). The finished scripts were then developed into the storyboards. The storyboards were written down on papers to create the website, and the contents in the storyboard were checked again by the experts.

### Step 4 Graphic design and website implementation

Graphic design was created with Adobe Photoshop CS6 and Adobe Illustrator version CS5.1, and the website was developed by HTML code using Sublime Text 2 software. There were two sections in this website, the first section was for data collection and information, and the second section was web content management for the webmaster.

### Step 5 Website evaluation

A usability test was conducted in two steps by ten users. First, a oneon-one with ten specific think-aloud tasks was performed (Appendix A). The efficiency was measured by task-time (task-time = end time – start time), and the effectiveness was measured using three rates. A rate of "complete" or "correct" meant a "good and adequate answer", "partially complete" meant a "reasonable but incomplete answer", and "failure" meant "stop or completely wrong answer" (69). The researcher observed how users reacted to the website (performance data) as well as asked whether they liked and disliked it, what was easy or difficult, and how it could be improved (preference data). Second, a USE (Usefulness, Satisfaction, and Ease of use) questionnaire, developed by Lund (76), was applied to measure usability. The seven-point Likert scale questionnaires (7 = strongly agree and 1 = strongly disagree) with 30 items were comprised of four topics: usefulness, ease of use, ease of learning, and satisfaction.

### 3.3.2 Data collection instruments

(1) The demographic data record was comprised of gender, age, weight, height, educational level, occupation, duration of illness, other diseases or comorbidity, receiving nutritional and health care information, and stage of CKD (Appendix B).

(2) One-day dietary records consisted of date, list of times, foods, ingredients and portion sizes, as well as some food models (Appendix B).

(3) Questionnaires was comprised of food frequency questionnaires (FFQ) and eating behavior questionnaires (Appendix B). The FFQ consisting of 19 food items was categorized into 9 protein and phosphorus items, 3 fat items, and 7 items of potassium and sodium intake. The eating behavior questionnaire contained 9 items of eating habits and self-care management of nutrition problems with a 4-point scale, which the meaning and scores are shown in Table 4.

Frequency of	Meaning	Score	
practice		Positive	Negative
Regularly	every time or everyday	4	1
Often	almost every time or almost	3	2
	every day or 3 – 4 times per		
	week		
Sometimes	about 1 time per week or about	2	3
	1 – 4 times per month		
Never	never practice or never happen	1	4

 Table 4 The meaning and score of rating scale levels.

(4) The knowledge test was developed four topics; basic etiology of the kidneys and CKD, nutrition, exercise, and medication. There were twenty items in the test; three items of exercise and medication, four items of the kidney and CKD, and ten items of nutrition in the patients with CKD (Appendix B).

(5) The website satisfaction survey used a 5-point rating scale according to the Likert scale. This form was divided into three parts: 1) content and information, 2) design and graphics, and 3) application and use. There were five rating scales in each item (highly satisfied, satisfied, partially satisfied, not satisfied and not at all satisfied) (Appendix B).

### 3.4 Validity and reliability

### 3.4.1 Tool validity

All the research instruments were initially tested for content validity by the experts, who consisted of one nephrologist, one nurse who cared for the CKD patients, and two pharmacists.

The tests in each topic were corrected for content validity using an index with an item-objective congruence (IOC) measure. Using this method, content specialists assigned a value of +1, 0, or -1 for each item, depending upon the item's congruence with the measure's objective. Whenever an item was judged to be a definite measure of the objective, a value of +1 was assigned. A rating of 0 indicated that the judge was undecided about whether the item was a measure of the objective. The assignment of a -1 rating reflected a definite judgment that the item was not a measure of the objective (77).

# 3.4.2 Tool reliability

The eating behavior questionnaire was tested with twenty CKD patients who had the same characteristics as the subjects. They were recruited from Muangsamut Poochao Hospital by purposive sampling. The reliability was assessed using Cronbach's alpha-coefficient and was 0.745 (Appendix C). A value of 0.70 or higher is considered acceptable level (78).

#### 3.5 Research Procedure

### 3.5.1 Preparing phase

The instruments for data collection, including the questionnaire of eating behavior and the knowledge test, were tried out with 20 CKD patients for reliability testing. Similarly, the instrument for intervention (website; www.banraktai.com) was developed and tried out for a usability test with 10 CKD patients. The instruments were tried out and revised repeatedly to produce scales that were internally consistent and repeatable before implementation. The website details were prepared in brochures using Microsoft Publisher 2013.

The study was approved by the Ethics Review Committee for Research Involving Human Research Subjects, Health Sciences Group, Chulalongkorn University (ECCU) in June 23th, 2016 (COA No. 132/2558) (Appendix B). The ECCU involved certificate for thesis proposal, informed consent form, patient/participant information sheet, and demographic data form.

### 3.5.2 Implementation phase

Implementation of the nutrition and health care website for CKD patients, www.banraktai.com, was divided into three phases. The website was released first as a Thai language version on September 26, 2015 and was collected data between September 26, 2015 - May 8, 2016.

### Baseline

The participants completed an electronic informed consent form on the website before registration. Personal information, one-day dietary records, FFQ and eating behavior questionnaires and knowledge tests were completed before the intervention. The above-mentioned forms were sent by e-mail to the participants who entered the website but did not complete these forms. **The second time (1<sup>st</sup> – 8<sup>th</sup> week)** 

The participants were followed-up on for eight weeks after they completed all forms. During those 8 weeks, the participants accessed the education website and studied. A conversation about general lifestyle and health between the researcher and participants was conducted via e-mail. A one-day diet record was completed again at the 4<sup>th</sup> and 8<sup>th</sup> weeks. The participants were followed-up by e-mail or LINE (application) at the 3<sup>rd</sup> and 7<sup>th</sup> weeks during the study.

# The third time (8<sup>th</sup> week)

The participants completed one-day dietary record, FFQ and eating behavior questionnaires, a knowledge test and the website satisfaction form.

## 3.5.3 Data collection

The general information, one-day dietary record, FFQ and eating behavior questionnaire, knowledge test (pre-test and post-test), and website satisfaction survey of each participant were collected and shown in web content management.

# 3.6 Data analysis

The data were analyzed with a statistic program. Demographic data and website feedback were analyzed using descriptive statistics, frequencies and percentages. Knowledge scores and eating behavior scores were compared between the baseline and after the intervention with a paired t-test. Correlation of knowledge score and behavior score before and after intervention was calculated using Spearman's correlation coefficient. Nutrient and calorie intakes from the one-day dietary records were calculated and analyzed using INMUCAL version 3 (79). The difference in average values between baseline, the 4<sup>th</sup> week and the 8<sup>th</sup> week was analyzed by repeated measures analysis of variance.

# CHAPTER IV

# RESULTS

### 4.1 Website development: results of usability test

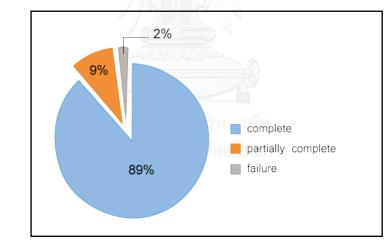
### (1) Efficiency of the website

The average task-time of all tasks averaged at 32 minutes, compared to 30 minutes by experienced users. The results showed that there was one user who took nearly 51 minutes to complete all tasks (Appendix A). However, most of the users completed the tasks within 30 to 40 minutes, indicating the efficiency of this website.

### (2) Effectiveness and error rate

Effectiveness was determined by the accuracy and completeness of the test. The results showed that 89% of all attempts were completed, 9% were partially completed and 2% failed (Figure 1). The most of partial completion arose mainly from incomplete input of the ingredients in the recorded one-day diet session. Two percent failed occurred when user was unfinished one-day dietary record and incorrect in nutrition part. The results from the direct observation of a specific task in the think-aloud sessions indicated that the users recognized the unattractive button. In some sessions, the participants were required to spend a significant amount of time clicking until the task was complete. Several technical terms and words appearing in the laboratory testing record made users feel

annoyed, and some parts in the website also had poor navigation. Therefore, proper explanation should be performed in the layout, which can enable users to easily understand the guidelines. There were suggestions to improve the website from direct observation, questions and follow-up interviews. These suggestions included designing more attractive buttons, site autofill forms on the web for reducing the number of clicks, a process to finish the session, create clear forms and samples, design a consistent approach to platforms and navigation to adapt quickly to use the website, automatically hide words or technical terms, reappear when moving a cursor to the button area and using less colors in the website layout.





### (3) Satisfaction of the website

Measuring usability with the USE questionnaire (7-point Likert scale) showed that the average score for usefulness was 5.03 (somewhat agree), ease of use was 5.25 (somewhat agree), ease of learning was 5.63 (mostly agree), and satisfaction was 5.24 (somewhat agree) (Figure 2). The users rated "somewhat agree" for the usefulness of the website. This was mainly due to the fact that the internet was not a primary source of information. Most of these users generally obtain knowledge directly from physicians and may find additional information on the internet later. The users came up with a rating of "somewhat agree" in ease of use, and "mostly agree" in ease of learning, indicating that the website was not difficult to use and learn. It was probable that this website contained consistency of platform and layout. However, the users came up with a rating of "somewhat agree" for satisfaction.

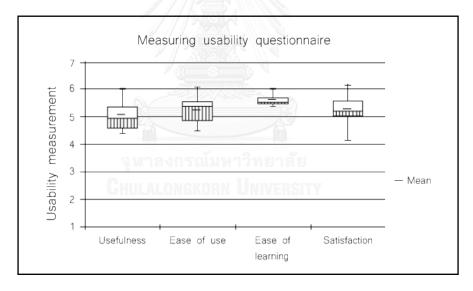


Figure 2 Average scores from USE questionnaire. (7-point Likert scale)

# 4.2 Characteristics of participants

There were 376 CKD patients who signed up for this study via electronic consent on the author's website. However, a total of 44 patients (11.7%) met the criteria and could be included in the study. At the beginning of the study, 376

participants had completed the electronic consent form, excluding any form with incomplete fill. There were 246 participants with incomplete record forms and were then not included in the study; which were mostly dialysis CKD patients, patients who underwent kidney transplantation and patients whose CKD stage had not been diagnosed. During the study, website access was granted to participants to study any interested subjects. However, 86 participants were excluded from the study, according to unavailability and failure to complete one-day dietary record. At the end of the study, only 44 participants were remained.

The demographic data is shown in Table 4. Most of the participants were female and aged over 40 years old, and majority of them were pre-dialysis CKD patients with stage 3 and 4 over a 1 year period. Their average age was  $41.7 \pm 9.1$  years old. Nearly half of the participants (43.2%) had comorbid hypertension, and 27.3% had comorbid diabetes. The average body mass index (BMI) was  $23.69 \pm 3.0$  kg/m<sup>2</sup>. This study showed that 34.1% of the participants were in the normal level by BMI, 18.2% were overweight, 43.2% were obese, and 4.5% were underweight. All participants had searched for information on the internet, and almost all (93.2%) have been counseled in face-to-face meeting with medical staff.

The additional survey suggested that during this study, 20 participants (45.5%) did not use other source for further information and 24 participants (54.5%) used other CKD information sources. The group who used additional sources claimed that the main source was the internet (70.8%), medical personnel (41.5%), family and/or friends (20.8%), handouts/brochures (12.5%), and books (4.2%). For other internet sources, it was found that 47.1% of the information was looked up through social networks, 35.3% from regular websites, and 17.6% from the official websites.

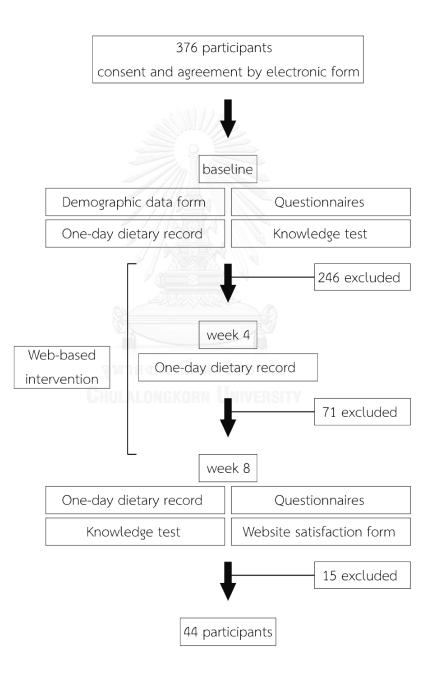


Figure 3 Flow diagram for participants throughout the study

Characteristics	Number (%)
Gender	
Male	13 (29.5)
Female	31 (70.5)
Age distribution (years)	
20 – 29	6 (13.6)
30 – 39	12 (27.3)
40 – 49	16 (36.4)
50 – 59	10 (22.7)
Mean ± SD	41.7 ± 9.1
Education	
Secondary	6 (13.6)
Diploma	11 (25.0)
Bachelor or higher education	27 (61.4)
Occupation	
Self-employed business	13 (29.6)
Government and state enterprise officer	10 (22.7)
Private employee	9 (20.5)
Employee	6 (13.6)
Unemployment	6 (13.6)
CKD stages	
Stage 3	29 (65.9)
Stage 4	15 (34.1)
Duration of CKD (months)	
6 – 12	8 (18.2)
> 12	36 (81.8)

 Table 5 Characteristics of participants

Characteristics		Number (%)
Presence of comorbid condition	ons	
Hypertension		19 (43.2)
Diabetes mellitus		12 (27.3)
Glomerulonephritis		4 (9.1)
Hyperlipidemia		4 (9.1)
Heart disease		2 (4.5)
Others		5 (11.4)
Nutritional status categorized	by BMI	
BMI (kg/m <sup>2</sup> )	Nutritional status	
< 18.5	Underweight	2 (4.5)
18.5 – 22.9	Normal	15 (34.1)
23.0 – 24.9	Overweight	8 (18.2)
≥ 25.0	Obesity	19 (43.2)
Mean ± SD		23.69 ± 3.0
Patient education		
Internet		44 (100.00)
Medical interpersonal	counseling	41 (93.2)
Family and friends		33 (75.0)
Handout/brochure		28 (63.6)
Book		6 (13.6)
Other CKD information source	s during this study	
No information search		20 (45.5)
Other information sear	ch	24 (54.5)
Internet		17 (70.8)
Medical interperso	nal counseling	10 (41.5)
Family and friends		5 (20.8)
Handout/brochure		3 (12.5)
Book		1 (4.2)

 Table 5 Characteristics of participants (continued)

## 4.3 Knowledge scores

Pretest and posttest consisted of knowledge regarding nutrition (10 items), kidneys and CKD (4 items), exercise (3 items), and medicine (3 items). The total knowledge scores were significantly improved in the post-test when compared to the baselines. Focusing on the knowledge scores in each topic, the average score showed a significant increase in both nutrition and kidney/CKD topics. However, the average score in exercise and medicine sections showed no significant change when compared to the baselines, as shown in Table 6. Considering the 20 participants who did not learn from other sources during the study, the study found the similar results. The significant changes were found in the total score and nutrition topic, but no change in the topics of kidney/CKD, exercise, and medication. Data are shown in Appendix D.

 Table 6 Mean scores of knowledge test (n = 44)

Topic	Full marks	Knowledge score <sup>1</sup>		<i>p</i> -value <sup>2</sup>	
		Pretest	Posttest	-	
Nutrition	10	6.41 ± 1.93	7.41 ± 1.80	< 0.001	
Kidney and CKD	4	2.43 ± 0.66	2.80 ± 0.76	0.004	
Exercise	3	2.70 ± 0.51	$2.80 \pm 0.41$	0.317	
Medication	3	2.36 ± 0.94	2.45 ± 0.55	0.317	
Total	20	13.90 ± 2.46	15.46 ± 2.57	< 0.001	

<sup>1</sup>Data are expressed as mean  $\pm$  SD

 $^2p$ -value by Wilcoxon signed-ranks test with significant level at  $\,lpha$  =0.05

## 4.4 Dietary behavior

Eating behavior measures included the FFQ, eating behavior questionnaire and a one-day dietary record. In comparison to baselines, the food habit score showed significant improvement. However, there were no significant differences in frequency of food consumption by FFQ, as shown in Table 7.

Table 7 Score of dietary behaviors (n = 44)

Indicators <sup>1</sup>	Pretest	Posttest	<i>p</i> -value <sup>2</sup>
Frequency of food consumption	49.23 ± 4.55	50.10 ± 3.40	0.066
Food habit	18.77 ± 4.37	19.86 ± 2.45	0.047
Total	68.00 ± 8.04	69.95 ± 5.49	0.022

<sup>1</sup>Data are expressed as mean  $\pm$  SD

 $^{2}$ p-value by paired t-test with significant level at  $\alpha$  =0.05

This study showed low correlation (r=0.369) between nutrition knowledge score

and total dietary behaviors whilst the score after intervention showed no correlation

between nutrition knowledge score and dietary behaviors (Table 8).

**Table 8** Correlation between nutrition knowledge score and dietary behavior score before and after the intervention (n = 44)

	FFQ	Dietary habits	Total
	r	r	r
Pretest:			
Nutrition score	0.369*	0.213	0.361*
Posttest:			
Nutrition score	0.060	0.131	0.115

\* Correlation is significant at the 0.05 level

r Spearman's rho

Comparison of the mean values from one-day dietary record performed at the beginning of the study, during and after the intervention were carried out. There was no significance in energy and macronutrient intakes as well as fiber intake (Table 8). When compared to the recommended amount of daily intakes, most participants consumed lower energy, carbohydrate, and fat than the recommended amounts, whereas the intake of protein appeared to be higher than the recommended amount. However, there was no difference in macronutrient intake between before, during, and the end of the study (Table 9). At baseline, during and after the intervention, more than 50% of participants had below the suggested amount of total energy intake. Considering the number of participants with energy intake under the recommended level all three time periods, it conformed to the number of participants who had carbohydrate and fat intakes under the recommended levels as well.

When considering the number of participants in each group classified by the **Characteristic** amount of energy intake, it showed that the number of participants with energy intake under the recommended amount tended to be lower, whereas the number of participants whose energy intake was within the recommended amount was likely to rise, similarly to the number of participants with carbohydrate intake. However, there was no significant distinction. In terms of fat intake, the participants tended to have lower consumption than the recommended amount. However, at the end of the study, the number of participants with fat intake over the recommendation seemed to be increased. Considering the 20 participants who did not learn from other sources during the study, the study found that the results were similar to the above. However, the average amount of protein intake increased compared with the baseline. Data are shown in Appendix D.

**Table 9** Calorie and macronutrient intakes of the participants at baseline, week 4,and week 8 of the study (n = 44)

Energy and	Baseline	Week 4	Week 8	<i>p</i> -value <sup>2</sup>
macronutrients <sup>1</sup>				
Total energy	Z			
kcal/day	1366.60±256.23	1410.97±201.07	1505.39±333.25	0.051
Protein				
g/day	52.91 ± 18.09	53.33 ± 14.54	53.76 ± 15.06	0.971
kcal/day	211.64 ± 72.36	213.32 ± 58.16	215.04 ± 60.24	
Carbohydrate				
g/day	182.92 ± 46.50	199.31 ± 46.80	203.84 ± 50.95	0.098
kcal/day	731.68 ± 186.00	797.24 ± 187.20	815.36±203.80	
Fat				
g/day	47.55 ± 16.38	45.82 ± 13.95	52.25 ± 20.24	0.218
kcal/day	427.95 ± 147.42	412.38 ± 125.55	470.25±182.16	
Fiber				
g/day	7.38 ± 5.48	6.54 ± 3.96	5.59 ± 3.58	0.228

 $^{1}$  Values are expressed as mean  $\pm$  SD

 $^2p$ -value by repeated measures analysis of variance with significant level at ~lpha =0.05

Energy and	Num	Number of participants (%)			
 Macronutrients	Baseline	Week 4	Week 8		
Energy					
Below recommended	37 (84.1)	33 (75.0)	29 (65.9)		
On recommended	6 (13.6)	9 (20.5)	12 (27.3)		
Above recommeded	1 (2.3)	2 (4.5)	3 (6.8)		
$\chi$ <sup>2</sup> = 3.970, df = 4, <i>p</i> -value	= 0.410				
Protein					
Below recommended	5 (11.4)	4 (9.1)	3 (6.8)		
On recommended	8 (18.2)	14 (31.8)	14 (31.8)		
Above recommeded	31 (70.4)	26 (59.1)	27 (61.4)		
$\chi$ <sup>2</sup> = 3.000, df = 4, <i>p</i> -value	= 0.558				
Carbohydrate					
Below recommended	32 (72.7)	33 (75.0)	32 (72.7)		
On recommended	11 (25.0)	9 (20.5)	12 (27.3)		
Above recommeded	1 (2.3)	าลัย 2 (4.5)	0 (0.0)		
$\chi$ <sup>2</sup> = 2.458, df = 4, <i>p</i> -value	= 0.652				
Fat					
Below recommended	30 (68.2)	30 (68.2)	24 (54.5)		
On recommended	6 (13.6)	8 (18.2)	8 (18.2)		
Above recommeded	8 (18.2)	6 (13.6)	12 (27.3)		
$\chi$ <sup>2</sup> = 3.375, df = 4, <i>p</i> -value	= 0.497				

**Table 10** Number of participants classified by daily energy and macronutrient intakescompared with the recommended amount (n = 44)

Total energy intake recommendation for patient with CKD: 30-35 kcal/kg IBW/day (35) Dietary protein intake for patient with CKD in pre-dialysis: 0.6 – 0.8 g/kg IBW/day (37) Caloric intake from carbohydrate: 50 – 60% of total calorie intake (26) Caloric intake from fat: 30 – 35% of total calorie intake (26) Comparison of the mean values from one-day dietary record performed at the beginning, during and the end of the study, there were no significances in phosphorus, calcium, and potassium intakes. However, the intake of sodium was significantly lowered, as shown in Table 10. When compared to the recommended amount of daily intakes, more than 50% of the participants consumed lower phosphorus and calcium than the recommended amounts, and the majority of participants consumed lower potassium than the recommended amount (80). The three time periods showed no difference in results, as shown in Table 11. The number of participants with sodium intake over 2,300 mg/day decreased by the end of the study, whereas the number of participants with sodium intake under 2,300 mg/day increased at the same time, with significant difference (p=0.036). Considering the 20 participants who did not learn more from other sources during the study, the study found that the results were similar to the above. Data are shown in Appendix D.

#### Chulalongkorn University

Minerals	Amounts of mineral intake (mg/day) <sup>1</sup>			<i>p</i> -value <sup>2</sup>
	Baseline	Week 4	Week 8	
Sodium	2876.95±1067.01	2384.93 ± 890.53	2318.83 ± 670.03	0.005
Phosphorus	617.32 ± 199.18	616.17 ± 123.49	604.03 ± 180.18	0.923
Calcium	458.38 ± 269.12	471.70 ± 281.80	478.46 ± 380.56	0.959
Potassium	1060.37 ± 400.77	935.11 ± 296.55	884.72 ± 324.28	0.069

Table 11 Mineral intake of participants at baseline, week 4, and week 8 (n = 44)

<sup>1</sup> Values are expressed as mean  $\pm$  SD

 $^2p$ -value by repeated measures analysis of variance with significant level at lpha =0.05

Micronutrient	Number of participants (%)			
-	Baseline	Week 4	Week 8	
Sodium				
≤ 2,300 mg/day	14 (31.8)	21 (47.7)	26 (59.1)	
> 2,300 mg/day	30 (68.2)	23 (52.3)	18 (40.9)	
$\chi$ <sup>2</sup> = 6.644, df = 2, <i>p</i> -value	= 0.036 <sup>1</sup>			
Phosphorus				
Below recommended	41 (93.18)	41 (93.18)	39 (88.63)	
On recommended	1 (2.27)	3 (6.82)	3 (6.82)	
Above recommended	2 (4.55)	0 (0.00)	2 (4.55)	
$\chi$ <sup>2</sup> = 3.209, df = 4, <i>p</i> -value	= 0.523			
Calcium				
Below recommended	37 (84.1)	38 (86.4)	36 (81.8)	
On recommended	7 (15.9)	6 (13.6)	8 (18.2)	
$\chi^{2}$ = 0.340, df = 2, <i>p</i> -value	= 0.844			
Potassium				
≤ 3,500 mg/day	44 (100.0)	43 (97.7)	44 (100.0)	
> 3,500 mg/day	0 (0.00)	1 (2.3)	0 (0.00)	
χ <sup>2</sup> = 2.015, df = 2, <i>p</i> -value	= 0.365			

Table 12 Number of participants classified by amount of micronutrient intakescompared with the recommended amount (n = 44)

<sup>1</sup>*p*-value by Pearson's chi-square test with significant level at  $\alpha$  =0.05 Sodium intake recommendation for pre-dialysis CKD patient  $\leq$  2,300 mg/day (39) Phosphorus intake recommendation for pre-dialysis CKD 800 – 1,000 mg/day (37) Calcium intake for pre-dialysis CKD 800 mg/day, not exceed 1,500 mg/day (34, 37) Potassium intake recommendation from Thai RDIs not more than 3,500 mg/day (80)

### 4.5 Website satisfaction

Statistics on participant website users were collected during the study. The most frequent topic that the participants accessed was basic nutrition for CKD (61%), followed by kidney and CKD (16%), exercise (12%), and medicine (11%), as shown in Figure 4. Focusing on basic nutrition for CKD, there were 682 click-counts to view this subject. The most visited topic in food and nutrient was micronutrients (potassium, phosphorus, sodium, and calcium), as shown in Figure 5.

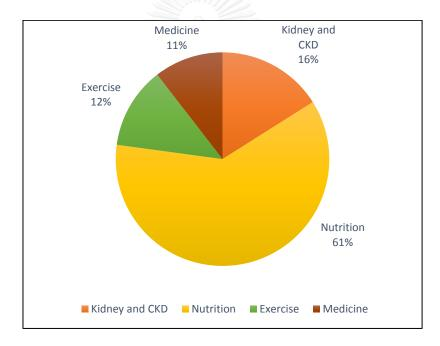


Figure 4 Percentage of the most frequently viewed topics in the website

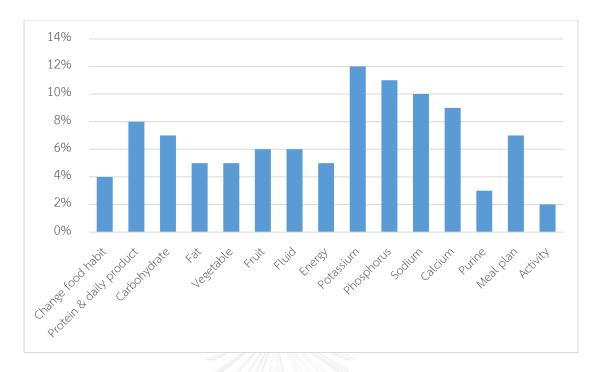
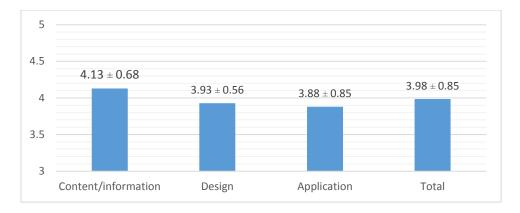


Figure 5 Percentage of the most frequently viewed in basic nutrition for CKD topic

Website satisfaction was divided into three subtopics. The first was content/information (6 items) involving content size, accuracy, creditability, including sequence of content, search function, appropriate language use and picture relation to its content. The second was design (8 items) related to the consistency of layout as user-friendly website, current, attractive, fitting background to font color and size, speed performance, and link accuracy. The third was application (4 items). The information provided in the website answered user's need and was practical to daily life. In this study, most participants rated their satisfaction as "agree" in the subject of content/information, design, and application at scores of 4.13  $\pm$  0.68, 3.93  $\pm$  0.56, and 3.88  $\pm$  0.85 respectively. The mean score of overall satisfaction was 3.98  $\pm$  0.85, as shown in Figure 6.



\*5 Likert scale (5 = mostly agree, 1 = mostly disagree)

Figure 6 The average score in each subtopic of website satisfaction survey



# CHAPTER V DISCUSSION

### 5.1 Characteristics of participants

According to this study, the largest patient group (36.4%) was between 40 - 49 years old, the second largest was between 30 - 39 years old (27.3%), and the average age was  $41.7 \pm 9.1$  years old. The generation associated with internet behavior might be a factor in this study (81), so average age of the participants appeared to be in the range of 30 - 49 years old.

There were 29 of stage 3 CKD patients (65.9%) and 15 stage 4 CKD patients (34.1%) enrolled on this study. Generally, the symptoms are not clearly observable in CKD patient stage 1 and 2; hence the patients did not have awareness of health care needs. On the other hand, the study among Thais found that only 3% of the patients were well aware of their condition (82), and this supported the reason there was no early CKD patients in this study.

With regard to comorbid conditions of CKD, this study showed 43.2% of the participants had hypertension. Another complication found was diabetes (27.3%). This figure corresponded with the study on CKD prevalence in Thailand, which suggested that 45.8% of pre-dialysis CKD were hypertension and 8.2% were diabetic (83). Domrongkitchaiporn et al. (84) suggested that hypertension was the most important

risk factor for the development of chronic kidney disease in the Thai population, as well as that diabetes may cause damage in kidney function.

Regarding BMI, most participants appeared to be overweight and obese. This finding is consistent with the Wlodarek et al. study (33) that overweight and obese conditions were found in pre-dialysis patients. Moreover, several studies found that obesity was a risk factor among Asian CKD patients and CKD incidence was likely to increase associated with higher BMI, particularly in men (85, 86). Whereas, one study among Japanese patients suggested that the risk factor of high BMI to prevalence of obesity tented to be higher in CKD patients than in people without CKD, in both genders (87).

## 5.2 Knowledge score

Several studies found that CKD patients had gained a higher knowledge score after the intervention (88, 89) by both individual counseling and/or group counseling. Likewise, it was the same result with computer-based or web-based education (10, 13, 90). The outcome indicates a significant increase in knowledge scores after having studied the website. This indicates that the efficiency of content in the website improved and facilitated self-learning for CKD patients with user-friendly characters and accessible graphics. However, as most patients had been diagnosed with CKD for over a year, the website also facilitated their continuity in learning. Considering the outcome by each topic, scores on nutrition and kidney/CKD showed significant improvement, whereas exercise and medicine topics showed no difference in scores between before and after the intervention. It is possible that the participants mainly focused on the topics of nutrition and CKD than exercise and medicine. Statistics of the website's visitors showed only 12% and 11% in exercise and medicine topics, respectively. Furthermore, some visitors have never clicked on these topics at all.

### 5.3 Dietary behavior

After having reviewed dietary behavior, concerning food frequency, this study found no difference in average scores compared with the baseline. However, the average score on eating behavior showed a significant improvement after the intervention. However, this study showed no correlation between knowledge score and eating behavior, which means participant's higher nutrition knowledge score did not correlate with higher behavior score. Conclusively, content in the website may not have sufficient motivation to influence the change in dietary behavior as much as faceto-face intervention where social support and encouragement can be given directly (91). Knowledge is essential to CKD patients but knowledge alone may not influence improvement (58).

### 5.4 Nutrient and energy intake

Some data in one-day dietary record were collected from participant's photos, which were sent by phone or e-mail. These data were recorded in the website by researcher instead of completing form by participants themselves. Ease of technology has made food photography a convenient option, especially when telephone with camera function is affordable to most people (92). The data from one-day dietary records at baseline, during, and the end of the study suggests that the participants had a daily total energy intake under the recommended amount. Likewise, carbohydrate and fat intake were also below the recommended level, whereas the protein intake appeared to be over that recommended. This result conformed to several other studies in terms of participant's having energy intake under the recommended level (33, 93, 94). The results from this study may be because the study was conducted on patients who had not undergone dialysis and obvious symptoms had not yet appeared, hence the patients did not have controlled protein intake.

In this study, the result showed low energy intake in combination with high protein, which may affect creatinine elevation, blood urea nitrogen, and GFR and aggravated kidney functionality (6). Adequate energy intake prevents muscle wasting and boosts a positive nitrogen balance, which supports CKD, especially for the patients on a low-protein diet. However, inadequate energy intake will result in protein-energy malnutrition, whist over intake of protein may cause nitrogen waste products, meaning the patient is unable to excrete, resulting in nauseousness or dizziness (33).

Considering the intake of sodium, it is recommended that no more than 2,300 mg/day be ingested, based on the DASH diet. This study showed that sodium intake among participants had decreased. It was possible that the participants may be

recommended a diet with low sodium or avoiding foods that are high in sodium contained in the website. For examples, controlled consumption of seasoning (fish sauce, soy sauce, salt, including non-salty flavor seasoning, such as ketchup and chili sauce) when dining out, consuming fresh meat and avoiding canned, processed or preserved food, pastries, baked goods such as bread, cake, cookies, and food using baking soda as leavening agent. McMahon's study (95) revealed that sodium restriction resulted in lower blood pressure, proteinuria, and albuminuria around 40 – 50%, and the excessive sodium intake is associated to GFR decrease in the population.

For phosphorus, the majority of participants had low intake of this mineral, contrary to protein intake which appeared greater than the recommendations. People with higher protein consumption may have higher phosphorus intake because high-protein foods also contain phosphorus. One gram of protein contains 13–15 mg of phosphorus, 30% to 70% of phosphorus is absorbed through the intestine, depending on the type of food (96). In the present study, when calculating mean dietary protein consumption, the phosphorus intake was between 206 – 555 mg, 208 – 560 mg, and 210 – 564 mg at the beginning, during, and the end of the study, respectively. This study, regarding phosphorus ingestion, intake tends to be lower in the participants. It was possible that the participants avoided some foods rich in phosphorus such as beverages or snacks with chocolate, cola, beer, and pulses.

This study did not collect detailed information about the use of medications, dietary supplements and herbs during the intervention. For calcium intake, most participants' intake was below the recommended level. Low calcium intake is associated with increased risk of osteoporosis (97). One study found that moderate CKD was a significant independent predictor of fracture occurrence in women (98). The risk of bone fracture in CKD may be associated with blood phosphorus levels. In CKD patients, the body is still able to excrete phosphorus, unless they have advanced CKD. Constantly high phosphorus levels in blood may lead to calcium release from the bones into the blood stream and eventually develop into osteoporosis (99). In term of calcium intake among Thai females, 97.2% had average calcium intake of 265 mg/day (100), which is under the recommended level at 800 mg/day (Thai RDIs) (80). Additionally, most Thai foods are likely to contain a low calcium content and the average diet does not include the consumption of much milk and dairy products, which is rich in calcium bioavailability (101). Some participants may have to limit phosphorus and protein intake from dairy products, this probably results in lower calcium ingestion than the recommended amount.

Considering potassium intake, the study found that every participant had a potassium intake of under 3,500 mg/day, which is below the recommended level of Thai RDIs, and even tended to decrease. Since potassium is found in plant-based foods, it is possible that the participants ate less than optimum amounts of fruits and

vegetables. According to calculation results of mean fiber consumption at the beginning, during, and at the end of this study were under the recommended amount (20 - 30 g/day) (33). Presumably, the participants were missing out on fiber due to restriction in high-potassium foodstuffs such as plant-based foods. Furthermore, most participants tended to consume incomplete meals (composed of protein, carbohydrate, fruits, and vegetables) which may lead to under recommended amounts of fiber and potassium intakes.

This study showed that online information benefited learning in patients and influenced consumption behavioral improvement. However, there was no effect on nutrient and caloric intake. CKD varies from individual to individual and it is recommended patients get regular advice from health professionals. According to CKD interpersonal counseling intervention, patients had improvement of nutrient intake when compared with the control group (88). Likewise, the other studies with face-to-face intervention resulted in the same outcome when compared to the internet-based group and the control group (11, 12). Certainly, face-to-face intervention has proved to be the most effective when compared to the other two groups. Interpersonal counseling intervention has most effective results in improvement of consumption and variable outcomes. Medical personnel or staff were able to specifically focus on nutritional issues with direct social support from verbal encouragement, which could not be provided through computer-based intervention. In addition, the survey suggests

that CKD patients are likely to consult their health professional and to verify the information online. The internet is patients' alternative source for health care information (56, 102).

### 5.5 Website satisfaction

According to the study, the nutrition topic had the highest click-counts from website visitors (64%), the second highest was the topic of kidney and CKD, exercise, and medicine, respectively. Further investigation into the nutrition topic shows the top three most visited were micronutrients, macronutrients, and fruits and vegetables. In this result, most participants focused more on nutrition. It is likely this was due to the main content of the website was about nutrition, which was likely to draw attention from the participants. However, the study has only collected information based on click-counts and this method was not able to indicate the time duration visitors spent on each webpage. The number of clicks per pages may not represent a true data in the website.

However, twenty-four participants received information from other sources, and 17 out of 24 used a mobile application along with searching information through internet. In 17 internet users, a social network was most frequently used source (47.1%), and the other source was information from the websites. Aside from searching information, the users also shared and exchanged contents, giving and receiving social support from peers (58). The internet has become an alternative channel to share health care information and experiences.



จุฬาลงกรณ์มหาวิทยาลัย Chulalongkorn University

# CHAPTER VI

According to this study on counseling effectiveness in pre-dialysis CKD, based on a knowledge score before and after website usage, consumption behavior score, there was significant improvement both in the knowledge and consumption behavior scores. However, the study found no correlation between knowledge score and consumption behavior. Moreover, when considering nutrient intake from one-day dietary records at the beginning, during, and at the end of this study, there was no difference in energy and nutrient intakes beside a significantly lower intake of sodium.

Similarly, the results from 20 participants who did not use other sources for further information, the outcome was in the same direction. Most participants were satisfied with educational website (www.banraktai.com). The most popular topic that the participants accessed was nutrition for CKD. Beside the intervention, over 50% of the participants used alternative source to learn more about CKD. The internet was the most frequently used information source to study, to share information and experiences, and seek social support from other people.

Web-based nutrition education may not be enough to encourage and motivate the CKD patients to make eating behavior change. However, the health educational website is a feasible alternative information source and may be beneficial for patients in learning and proper eating behavior modification because website can be used as education material for CKD patients as convenient material in term of time, location, and accessibility. This web-based nutrition education for CKD can be beneficial for patients, caregivers, and health professionals as a tool for improving health and slowing down the progression of CKD.



จุฬาลงกรณ์มหาวิทยาลัย Chulalongkorn University

### REFERENCES

- The nephrology society of Thailand. Thailand renal replacement therapy year 2012 2012 [cited 2016 May 7]. Available from: <u>http://www.nephrothai.org/images/trt/thailand\_renalreplacement\_therapy\_2012</u>. <u>.pdf</u>.
- Direksri S, Chanthapasa K. Explanatory model of chronic kidney disease in perspective of patient. The 4th annual northeast pharmacy research conference of 2012 "Pharmacy Profession in Harmony" February 11-12; Faculty of Pharmaceutical Sciences, Khon Kaen University, Thailand 2012. p. 72-6.
- 3. Jaipear A. Self-care of the patient with end stage chronic renal failure [thesis]. Chiangmai: Chiangmai University; 2000.
- 4. Ongsuriyanondh S. Self-care behavior development among chronic renal disease patients, Chaoprayayomraj Hospital, Suphanburi Province. Journal of Public Health and Development. 2008;6(1):32-8.
- 5. Wongjak C. Food consumption habit of patients with chronic renal failure undergoing hemodialysis [thesis]. Chiangmai: Chiangmai University; 2001.
- 6. Huang M-C, Chen M-E, Hung H-C, Chen H-C, Chang W-T, Lee C-H, et al. Inadequate energy and excess protein intakes may be associated with worsening renal function in chronic kidney disease. Journal of Renal Nutrition. 2008;18(2):187-94.
- 7. Kolasa KM, Guy Miller M. New developments in nutrition education using computer technology. Journal of Nutrition Education. 1996;28(1):7-14.
- 8. Nelson EA. E-learning: A practical solution for training and tracking in patient-care settings. Nursing Administration Quarterly. 2003;27(1):29-32.
- 9. Boonsawasdgulchai P, Nuntaboot K, Sangchart B. Data utilization through community participation in care of persons with DM. Thai Journal of Nursing Council. 2011;26(1):29-40.
- 10. Wedman B. Learning technology for renal dialysis patients. Journal of Medical Education Technology. 1990;1:29-30.

- 11. McMahon GT, Gomes HE, Hohne SH, Hu TM-J, Levine BA, Conlin PR. Web-based care management in patients with poorly controlled diabetes. Diabetes care. 2005;28(7):1624-9.
- Wing RR, Tate DF, Gorin AA, Raynor HA, Fava JL. A self-regulation program for maintenance of weight loss. New England Journal of Medicine. 2006;355(15):1563-71.
- 13. Aree P, Amaritakomol A, Urharmnuay M. Development of computer assisted instruction program on dietary control regarding ischemic heart disease prevention for high risk patients. Nursing Journal. 2013;40:45-56.
- 14. Mameesuk P, Chantrapornchai C. Food advice system for patient with kidney disease. Veridian E-Journal Silpakorn University. 2013;6(1):894-903.
- 15. ไตรภพ มีชัย, บรรณาธิการ. สื่อการสอนทางโภชนาการผ่านทางเว็บไซต์สำหรับผู้ที่มีความดัน โลหิตสูง. นวัตกรรมอาหารบำบัดโรคสู่การปฏิบัติ; 20-22 เมษายน 2554; กรุงเทพฯ: สมาคมนัก กำหนดอาหารแห่งประเทศไทย.
- 16. ธิษณา จรรยาชัยเลิศ, บรรณาธิการ. สื่อการสอนทางโภชนาการผ่านทางเว็บไซต์สำหรับผู้ที่มี ภาวะน้ำหนักเกินและโรคอ้วน. นวัตกรรมอาหารบำบัดโรคสู่การปฏิบัติ; 20-22 เมษายน 2554; กรุงเทพฯ: สมาคมนักกำหนดอาหารแห่งประเทศไทย.
- 17. สรินทร พัฒอำพันธ์, พจวรรณ ต่างพันธุ์, จันทร์ดาณี การะโภชน์, กาญจนา พรหมมา, ชิดชนก เมฆทรงฤทธิ์, บรรณาธิการ. เปิดโลกทัศน์กับสื่อให้ความรู้: พิชิตเกม พิชิตโรค. นวัตกรรมอาหาร บำบัดโรคสู่การปฏิบัติ; 20-22 เมษายน 2554; กรุงเทพฯ: สมาคมนักกำหนดอาหารแห่งประเทศ ไทย.
- สุนทรินทร์ สัจจะวัชรพงศ์. สื่อการสอนผ่านระบบมัลติมีเดียโปรแกรมสำหรับการเรียนรู้การ รับประทานอาหารเพื่อสุขภาพ. ใน: สุนาฏ เตชางาม, ชนิดา ปโชติการ, บรรณาธิการ. นวัตกรรม อาหารบำบัดโรคสู่การปฏิบัติ; 20-22 เมษายน 2554; กรุงเทพฯ: สมาคมนักกำหนดอาหารแห่ง ประเทศไทย. หน้า. 91-103.
- 19. อุรารักษ์ จันทิมา. สื่อการเรียนรู้ผ่านระบบเว็บไซต์เพื่อวางแผนการบริโภคอาหารด้วยตนเอง จากเทคนิคการนับหน่วยคาร์โบไฮเดรตในเด็กวัยรุ่นเบาหวานชนิดที่ 1. ใน: สุนาฏ เตชางาม, ชนิ ดา ปโชติการ, บรรณาธิการ. นวัตกรรมอาหารบำบัดโรคสู่การปฏิบัติ; 20-22 เมษายน 2554; กรุงเทพฯ: สมาคมนักกำหนดอาหารแห่งประเทศไทย. หน้า. 45-58.

- Karalis M, Pavlinac JM, Goldstein-fuchs J. Disease of the renal system. In: Nelms M, editor. Nutrition Therapy and Pathophysiology. Belmont: Brooks Cole; 2007. p. 609-30.
- 21. Guyton AC, Hall JE. Medical Physiology. 10th ed. Philadelphia: Saunders Company; 2000.
- 22. Bochud M. On the rationale of population screening for chronic kidney disease: a public health perspective. Public Health Reviews. 2015;36(1):1-11.
- 23. The Nephrology Society of Thailand. Clinical practice recommendation for the evaluation and management of chronic kidney disease in adults 2015 [cited 2016 May 27]. Available from: https://drive.google.com/file/d/0B10pPESWcBj5ZzBSZzRiX29TWkk/view?usp=sha

ring.

- 24. Inker LA, Astor BC, Fox CH, Isakova T, Lash JP, Peralta CA, et al. KDOQI US Commentary on the 2012 KDIGO Clinical Practice Guideline for the Evaluation and Management of CKD. American Journal of Kidney Diseases.63(5):713-35.
- 25. วลัย อินทรัมพรรย์, อุปถัมภ์ ศุภสินธุ์. อาหารสำหรับผู้ป่วยโรคไตเรื้อรังก่อนล้างไต. มูลนิธิโรคไต แห่งประเทศไทย. 2548;19(38):1-19.
- 26. Supasyndh O. Food, nutrition and chronic kidney disease. Srinagarind Medical Journal. 2007;22:90-8.
- 27. Katz DL. Diet and renal disease. In: Katz DL, editor. Nutrition in Clinical Practice.2 nd ed. Philadelpphia: Lippincott Williams & Wilkins; 2008. p. 219-29.
- Wilkens KG, Juneja V, Shanaman E. Medical nutrition therapy for renal disorders.
   In: Alexopoulos Y, editor. Krause's Food and the Nutrition Care Process. 13th ed.
   Missouri: Elsevier Saunders; 2012. p. 813-31.
- อนุตตร จิตตินันทน์, ธนันดา ตระการวนิช, ประไพพิมพ์ ธีรคุปต์, ชัยยศ วรัญญูวงศ์, ฉัตรชัย กรี พละ, อุปถัมภ์ ศุภสินธุ์, และคณะ. แนวทางเวชปฏิบัติสำหรับโรคไตเรื้อรังก่อนการบำบัด ทดแทนไต. กรุงเทพฯ 2552.
- 30. Toigo G, Aparicio M, Attman PO, Cano N, Cianciaruso B, Engel B, et al. Expert Working Group report on nutrition in adult patients with renal insufficiency (part 1 of 2). Clinical Nutrition. 2000;19(3):197-207.

- ชนิดา ปโชติการ, สุนาฏ เตชางาม. อาหารสำหรับผู้เป็นโรคไตที่ล้างไตทางช่องท้องด้วยน้ำยา. มูลนิธิโรคไตแห่งประเทศไทย. 2549;20(39):17-24.
- 32. The National Kidney Foundation. K/DOQI clinical practice guidelines for cardiovascular disease in dialysis patients. American Journal of Kidney Diseases. 2005;45(4).
- 33. Wlodarek D, Glabska D, Rojek-Trebicka J. Assessment of diet in chronic kidney disease female predialysis patients. Annals of Agricultural and Environmental Medicine. 2014;21(4):829-34.
- 34. Spiegel DM, Brady K. Calcium balance in normal individuals and in patients with chronic kidney disease on low- and high-calcium diets. Kidney International. 2012;81(11):1116-22.
- 35. Filipowicz R, Beddhu S. Optimal nutrition for predialysis chronic kidney disease. Advances in Chronic Kidney Disease. 2013;20(2):175-80.
- 36. Levin A, Bakris GL, Molitch M, Smulders M, Tian J, Williams LA, et al. Prevalence of abnormal serum vitamin D, PTH, calcium, and phosphorus in patients with chronic kidney disease: Results of the study to evaluate early kidney disease. Kidney International. 2007;71(1):31-8.
- Carrero JJ, Xu H, Lindholm B. Diet and the progression of chronic kidney disease.
   In: Turner N, editor. Oxford Textbook of Clinical Nephrology. 4th ed. New York:
   Bell & Bain; 2015. p. 793-9.
- Ingsathit A, Thakkinstian A, Chaiprasert A, Sangthawan P, Gojaseni P, Kiattisunthorn K, et al. Prevalence and risk factors of chronic kidney disease in the Thai adult population: Thai SEEK study. Nephrology Dialysis Transplantation. 2009;25(5):1567-75.
- 39. National kidney foundation. Clinical practice guidelines and clinical practice recommendations for diabetes and chronic kidney disease. American Journal of Kidney Diseases. 2007;49(2, Suppl 2):S105.
- 40. Falvo DR. Medical and psychosocial aspects of chronic illness and disability. 5th ed. Burlington: Jones & Bartlett Learning; 2014.

- 41. Ardhanari S, Alpert MA, Aggarwal K. Cardiovascular disease in chronic kidney disease: risk factors, pathogenesis, and prevention. Advances in peritoneal dialysis. 2014;30:40-53.
- 42. Gerogianni SK, Babatsikou FP. Psychological aspects in chronic renal failure. Health Science Journal. 2014;8(2):205-14.
- 43. Mustata S, Groeneveld S, Davidson W, Ford G, Kiland K, Manns B. Effects of exercise training on physical impairment, arterial stiffness and health-related quality of life in patients with chronic kidney disease: a pilot study. International Urology and Nephrology. 2010;43(4):1133-41.
- 44. Gregory SM, Headley SA, Germain M, Flyvbjerg A, Frystyk J, Coughlin MA, et al. Lack of circulating bioactive and immunoreactive IGF-I changes despite improved fitness in chronic kidney disease patients following 48 weeks of physical training. Growth Hormone & IGF Research. 2011;21(1):51-6.
- 45. Kosmadakis GC, John SG, Clapp EL, Viana JL, Smith AC, Bishop NC, et al. Benefits of regular walking exercise in advanced pre-dialysis chronic kidney disease. Nephrology Dialysis Transplantation. 2012;27(3):997-1004.
- 46. Baria F, Kamimura MA, Aoike DT, Ammirati A, Rocha ML, Mello MT, et al. Randomized controlled trial to evaluate the impact of aerobic exercise on visceral fat in overweight chronic kidney disease patients. Nephrology Dialysis Transplantation. 2014;29(4):857-64.
- Headley SA, Germain MJ, Milch CM, Buchholz MP, Coughlin MA, Pescatello LS. Immediate blood pressure-lowering effects of aerobic exercise among patients with chronic kidney disease. Nephrology. 2008;13(7):601-6.
- 48. Castaneda C, Gordon PL, Uhlin KL, Levey AS, Kehayias JJ, Dwyer JT, et al. Resistance training to counteract the catabolism of a low-protein diet in patients with chronic renal insufficiencya randomized, controlled trial. Annals of Internal Medicine. 2001;135(11):965-76.
- 49. Greenwood SA, Lindup H, Taylor K, Koufaki P, Rush R, Macdougall IC, et al. Evaluation of a pragmatic exercise rehabilitation programme in chronic kidney disease. Nephrology Dialysis Transplantation. 2012;27(suppl 3):iii126-iii34.

- 50. The national kidney foundation. Staying fit with kidney disease 2010 [cited 2016 April 26]. Available from: https://www.kidney.org/sites/default/files/docs/stayfit.pdf.
- 51. Walser M, Thorpe B. A 12-step treatment program to help you avoid dialysis. New Jersey: John Wiley & Sons Inc; 2004.
- 52. Stevens VJ, Glasgow RE, Toobert DJ, Karanja N, Smith KS. One-year results from a brief, computer-assisted intervention to decrease consumption of fat and increase consumption of fruits and vegetables. Preventive Medicine. 2003;36(5):594-600.
- Oenema A, Tan F, Brug J. Short-term efficacy of a web-based computer-tailored nutrition intervention: main effects and mediators. Annals of Behavioral Medicine. 2005;29(1):54-63.
- 54. Chaisiripan P, Tongjan T. Application with a dining plan for diabetics. The 6th Hatyai National Conference; June 26th; Hatyai University 2015. p. 1620-9.
- 55. Schatell D, Wise M, Klicko K, Becker BN. In-center hemodialysis patients' use of the internet in the united states: A national survey. American Journal of Kidney Diseases. 2006;48(2):285-91.
- 56. McMullan M. Patients using the Internet to obtain health information: How this affects the patient-health professional relationship. Patient Education and Counseling. 2006;63(1–2):24-8.
- 57. National institute of diabetes and digestive and kidney diseases. National kidney disease education program (NKDEP) [cited 2016 May 2]. Available from: http://www.niddk.nih.gov/health-information/health-communicationprograms/nkdep/Pages/default.aspx.
- 58. Dori S. Web-based kidney education: supporting patient self-management. Seminars in Dialysis. 2013;26(2):154-8.
- 59. University of Maryland. Safe kidney care 2011 [cited 2016 April 30]. Available from: <u>http://www.safekidneycare.org/index2.html</u>.
- 60. Diamantidis CJ, Fink W, Yang S, Zuckerman MR, Ginsberg J, Hu P, et al. Directed use of the internet for health information by patients with chronic kidney disease: prospective cohort Study. Journal of Medical Internet Research. 2013;15(11):e251.

- 61. Diamantidis CJ, Zuckerman M, Fink W, Hu P, Yang S, Fink JC. Usability of a CKD educational website targeted to patients and their family members. Clinical Journal of the American Society of Nephrology. 2012;7(10):1553-60.
- Pagliari C, Detmer D, Singleton P. Potential of electronic personal health records.
   BMJ : British Medical Journal. 2007;335(7615):330-3.
- Harrison T, Wick J, Ahmed S, Jun M, Manns B, Quinn R, et al. Patients with chronic kidney disease and their intent to use electronic personal health records. Canadian Journal of Kidney Health and Disease. 2015;2(1):23.
- 64. Lin HW, Wang YJ, Jing LF, Chang P. Mockup design of personal health diary app for patients with chronic kidney disease. Nursing informatics. 2014;201:124-32.
- 65. Becker S, Kribben A, Meister S, Diamantidis CJ, Unger N, Mitchell A. User profiles of a smartphone application to support drug adherence experiences from the iNephro Project. PLoS ONE. 2013;8(10):e78547.
- 66. Welty G. The 'design'phase of the ADDIE model. Journal of GXP Compliance. 2007;11(4):40-52.
- 67. ไพโรจน์ ตีรณธนากุล, ไพบูลย์ เกียรติโกมล, เสกสรร แย้มพินิจ. เทคนิคการผลิตบทเรียนเรียนรู้ ด้วยตนเองเพื่อการศึกษาทางไกลบนอินเตอร์เน็ท. กรุงเทพฯ: ศูนย์สื่อเสริมกรุงเทพ; 2554.
- 68. Garcia-Ruiz MA. Cases on usability engineering: design and development of digital products. Hershey: IGI Global; 2013.
- 69. Frokjaer E, Hertzum M, Hornbaek K. Measuring usability: are effectiveness, efficiency, and satisfaction really correlated? Proceedings of the SIGCHI conference on Human Factors in Computing Systems; The Hague, The Netherlands. 332455: ACM; 2000. p. 345-52.
- 70. Rubin J, Chisnell D. Handbook of usability testing: how to plan, design, and conduct effective tests. 2 ed. Canada: Wiley Publishing; 2008.
- 71. Sawetrattanasatian O. Think aloud technique and information system research. Songklanakarin Journal of Social Sciences and Humanities. 2013;19(4):161-87.
- 72. Bevan N. International standards for HCI and usability. International Journal of Human Computer Studies. 2002;55(4):533-52.
- Cohen J. Statistical power analysis for the behavioral sciences. 2nd ed. Hilladale: Lawrence Erlbaum Associates; 1988.

- 74. Kittirakpanya W, Samartkit N, Masingboon K. Impacts of the co-application of selfmanagement and clinical management programme on management behaviour, increased weight and intradialytic hypotension in chronic kidney disease patients treated with haemodialysis. Thai Journal of Nursing Council. 2013;28(2):109-22.
- 75. Branch RM. Instructional Design: The ADDIE approach. United State: Springer Science and Business Media; 2009.
- 76. Lund AM. Measuring usability with the use questionnaire. STC Usability SIG Newsletter. 2001;8(2).
- 77. Waltz CF, Strickland OL, Lenz ER. Measurement in Nursing and Health Research.4th ed. New York: Springer Publishing Company; 2010.
- สุชาดา บวรกิติวงศ์. สถิติประยุกต์ทางพฤติกรรมศาสตร์. กรุงเทพฯ: สำนักพิมพ์แห่งจุฬาลงกรณ์ มหาวิทยาลัย; 2548.
- 79. Institute of Nutrition, inventorNutrient calculation computer software INMUCAL-Nutrients V3 database version 3. Thailand2013.
- 80.
   กระทรวงสาธารณสุข. ฉลากโภชนาการ 2541 [เข้าถึงเมือ 28 เมษายน 2559]. เข้าถึงได้จาก:

   <a href="http://www.centrallabthai.com/web/uploadfiles/pdf/MOPH">http://www.centrallabthai.com/web/uploadfiles/pdf/MOPH</a> 182 27032012.pdf.
- 81. Rattanawarang W. Elderly's internet usage for health information in Bangkok region. Journal of Behavioral Science for Development. 2015;7(1):169-85.
- Ingsathit A, Thakkinstian A, Chaiprasert A, Sangthawan P, Gojaseni P, Kiattisunthorn K, et al. Prevalence and risk factors of chronic kidney disease in the Thai adult population: Thai SEEK study. Nephrology Dialysis Transplantation. 2010;25(5):1567-75.
- 83. Chittinandana A., Chailimpamontree W., Chaloeiphap P. Prevalence of chronic kidney disease in Thai adult population. Journal of the Medical Association of Thailand. 2006;89(2):112-20.
- 84. Domrongkitchaiporn S, Sritara P, Kitiyakara C, Stitchantrakul W, Krittaphol V, Lolekha P. Risk factors for development of decreased kidney function in a Southeast Asian population: A 12-year cohort study. Journal of the American Society of Nephrology. 2005;16(3):791-9.
- Iseki K. Body mass index and the risk of chronic renal failure: the Asian experience.
   Contributions to Nephrology. 2006;151:42-56.

- 86. Shankar A, Leng C, Chia KS, Koh D, Tai S, Saw SM, et al. Association between body mass index and chronic kidney disease in men and women: population-based study of Malay adults in Singapore. Nephrology Dialysis Transplantation. 2008;23(6):1919-8.
- 87. Nomura I, Kato J, Kitamura K. Association between body mass index and chronic kidney disease: A population-based, cross-sectional study of a Japanese community. Vascular Health and Risk Management. 2009;5:315-20.
- Campbell KL, Ash S, Davies PSW, Bauer JD. Randomized controlled trial of nutritional counseling on body composition and dietary intake in severe CKD. American Journal of Kidney Diseases. 2008;51(5):748-58.
- 89. Rattanaruang R, Prapaipanich W, Janepanish P, Lekhyananda S. Effects of a food intake focused on protein promoting program in end-stage renal diseasepatients undergoing hemodialysis. Ramathibodi Nursing Journal. 2014;20(3):341-55.
- 90. Nebel I-T, Blüher M, Starcke U, Müller UA, Haak T, Paschke R. Evaluation of a computer based interactive diabetes education program designed to train the estimation of the energy or carbohydrate contents of foods. Patient Education and Counseling. 2002;46(1):55-9.
- 91. Chuwong J, Soponsuksatid J. Effects of health education on self care behaviors of chronic renal failure with hemodialysis patients. Journal of Health Science Research. 2011;5(2):41-50.
- 92. มญชุ์วรัชญ์ จารุวงศ์วาที, พีรยุทธ โอรพันธ์. พฤติกรรมการใช้ ความคาดหวังและความพึงพอใจ ของประชากรในเขตกรุงเทพมหานครที่มีต่ออินสตราแกรม คณะวารสารศาสตร์และ สื่อสารมวลชน 2558 [เข้าถึงเมื่อ 5 กรกฎาคม 2558]. เข้าถึงได้จาก: http://203.131.210.100/ejournal/wp-content/uploads/2015/07/JCIS57042.pdf.
- 93. Chan MC, Kelly J, Batterham M, Tapsell L. A high prevalence of abnormal nutrition parameters found in predialysis end-stage kidney disease: is it a result of uremia or poor eating habits? Journal of Renal Nutrition. 2014;24(5):292-302.
- 94. Kopple JD, Greene T, Chumlea WC, Hollinger D, Maroni BJ, Merrill D, et al. Relationship between nutritional status and the glomerular filtration rate: results from the MDRD study. Kidney International. 2000;57(4):1688-703.

- 95. McMahon E, Bauer J, Hawley C, Isbel N, Stowasser M, Johnson D, et al. A randomized trial of dietary sodium restriction in CKD. Journal of the American Society of Nephrology. 2013;24(12):2096-103.
- 96. González-Parra E, Gracia-Iguacel C, Egido J, Ortiz A. Phosphorus and nutrition in chronic kidney disease. International Journal of Nephrology. 2012;2012:597605.
- 97. Nordin BEC. Calcium and osteoporosis. Nutrition. 1997;13(7-8):664-86.
- 98. Kinsella S, Chavrimootoo S, Molloy MG, Eustace JA. Moderate chronic kidney disease in women is associated with fracture occurrence independently of osteoporosis. Nephron Clinical Practice. 2010;116(3):c256-c62.
- 99. Sutheechai S, Sudchada P. Mineral and bone disorder in chronic kidney disease. Srinagarind Medical Journal. 2012;27(4):415-23.
- 100. Pongchaiyakul C, Kosulwat V, Charoenkiatkul S, Chailurkit O, Rojroongwasinkul N, Rajatanavin R. The association of dietary calcium, bone mineral density and biochemical bone turnover markers in rural Thai women. Journal of the Medical Association of Thailand. 2008;91(3):295-302.
- Pongchaiyakul C, Charoenkiatkul S, Kosulwat V, Rojroongwasinkul N, Rajatanavin J. Dietary calcium intake among rural Thais in northeastern Thailand. Journal of the Medical Association of Thailand. 2008;91(2):153-8.
- 102. Fox S, Purcell K. Chronic disease and the internet Washington D.C.: Pew internet & American life project; 2010 [updated March 24; cited 2016 April 28]. Available from: <u>http://www.pewinternet.org/files/old-</u> media (Files (Departs (2010 (DID, Chronic Disease, with tenline pdf))

media/Files/Reports/2010/PIP\_Chronic\_Disease\_with\_topline.pdf.

## APPENDICES

- A. Website Development
- B. Research Documents and Instrument
- C. Cronbach's Alpha-Coefficient
- D. Twenty Participants Without Other Source of

Knowledge

จุฬาลงกรณ์มหาวิทยาลัย Chulalongkorn University



Website Development

จุฬาลงกรณ์มหาวิทยาลัย Chulalongkorn University




Figure A Think-aloud usability test was conducted during the ten specific tasks with one-on-one between patient and researcher

TJPS Vol.40 (Supplement Issue) 2016



### Thai Journal of Pharmaceutical Sciences (TJPS)



Journal homepage: http://www.tjps.pharm.chula.ac.th

### Development of a chronic kidney disease knowledge website with electronic personal health records for patients

### Lamsaard J<sup>1</sup>, Pongthananikorn S<sup>1</sup>', Theeraroungchaisri A<sup>2</sup>

<sup>1</sup> Department of Food and Pharmaceutical Chemistry, Faculty of Pharmaceutical Sciences, Chulalongkorn University, Bangkok 10330, Thailand <sup>2</sup> Department of Social and Administrative Pharmacy, Faculty of Pharmaceutical Sciences, Chulalongkorn University, Bangkok 10330, Thailand

#### Keywords: chronic kidney disease, electronic personal health record, website

Objectives: To develop and evaluate a chronic kidney disease (CKD) knowledge website containing electronic personal health records (ePHR) for CKD patients.

Methods: A CKD knowledge website was developed based on the ADDIE model (Analysis, Design, Development, Implementation, and Evaluation) and usability guidelines. The user's needs were assessed by semi-structured interview with three pre-dialysis patients and the contents about CKD, nutrition, exercise, and medication were developed and validated by four experienced nephrologists. An F-shaped pattern and horizontal attention leans left with users' eye movements were applied. The ePHR was added to the website according to the literature review and was confirmed by using the CKD patient's needs analysis. The website was implemented on www.banraktai.com. To evaluate the website, 10 users were purposively selected. Data were gathered and analyzed using description statistics.

**Results:** Three main sections contained knowledge, ePHR, and community and communication. The CKD knowledge was categorized into four essential topics containing CKD, nutrition, exercise, and medication. An ePHR consisted of electronic forms for recording personal information, medication, laboratory test, dietary pattern, and exercise activity. The website usability evaluation was conducted by using the USE (Usefulness, Satisfaction, and Ease of use) questionnaire (7-point Likert scale ranged from 1= mostly disagree to 7=mostly agree). The average scores of usefulness, ease of learning, and satisfaction were 5.03, 5.25, 5.63, and 5.24, respectively. Usability problems were identified by usability test. The average time used for all tasks was 32 minutes compared to 30 minutes by experience users, indicating the efficiency of this website. The effectiveness was determined by accuracy and completeness of the test. The results showed that 89% of all attempts were completed, 9% were partially completed and 2% failed. In addition, the results from direct observation and question were helpful for the improvement of the website.

**Conclusion:** This study was the preliminary development of a patient education website focusing on CKD knowledge, nutrition and ePHR. This website will be implemented for CKD patients to determine the effectiveness.

\*Corresponding author: Department of Food and Pharmaceutical Chemistry, Faculty of Pharmaceutical Sciences, Chulalongkorn University 10330, Thailand; Tel. +66(0)22188295 E-mail address: Suyanee.P@chula.ac.th

#### **Background and Rationale**

Chronic kidney disease (CKD) is an important public health problem. The incidence and prevalence of this disease has increased in the past few years in Thailand. Most of CKD patients are unlikely to recover fully and need to receive ongoing treatment incurring significant cost, especially end stage kidney disease (ESKD) patients.<sup>1</sup> At the early stage of CKD, encouraging good health behaviors can help to prevent the progression of kidney disease due to eventual kidney failure. Promoting positive behaviors such as a proper nutrition, physical activities and lipid profile and sugar level management are important for patients to slow down the loss of kidney functions.<sup>2</sup> However, according to several studies, only a small group of people can appropriately answer questions about basic kidney etiology, cause and severity of CKD, treatment, and medication. Some patients and families were unable to remember medical information to prevent kidney failure. Most CKD patients neither know the stage of their kidney disease nor know how to slow the progression of the disease.<sup>2-5</sup> Consequently, bad nutrition and self-care can result in negative health effects. Therefore, CKD patients should also have essential knowledge of CKD including nutrition and self-care and be aware of their individual risks.

There are many ways to reach health care and medical information. The internet is convenient and widely available. Health information is one of the most important topics to be found online, especially specific health condition issues. Online searches of specific illnesses can provide knowledge and improve patients' understanding of their medical condition.<sup>6</sup> Moreover, a personal health record (PHR) can promote better health by helping patients have awareness and manage their health condition.<sup>7</sup> Previous studies found that a personal health record booklet (PHRB) has the potential to improve self-efficacy and self-regulation in patients with diseases.<sup>8</sup>, <sup>9</sup> Generally hospital staff usually provide small booklets for recording information, but it is possible that there is not enough space for disease information or note-

TJPS 2016, 40 (Special Issue): 159-162

taking. Online recording is a method for reducing the constraints of a paper based booklet. A recent study showed that CKD patients would use an electronic personal health record (ePHR) if available.<sup>10</sup> Another study regarding a design of personal health diary on mobile application for CKD patients also reported a positive attitude towards the system.<sup>11</sup> The purpose of this research was to develop and evaluate a CKD knowledge website containing electronic

personal health record (ePHR) for CKD patients.

#### Methods

#### Website Development

A CKD knowledge and nutrition website was developed based on ADDIE model (<u>Analysis</u>, <u>Design</u>, <u>Development</u>, Implementation, and Evaluation).<sup>12</sup> Researchers conducted a needs analysis of the target users by semi-structured interview. Three pre-dialysis patients who had previously searched for CKD information on the internet were selected by purposive sampling. Contents were developed and validated with four experienced nephrologists. F-shaped pattern and horizontal attention leans left with users' eye movements were applied in the design phase.<sup>13, 14</sup> Storyboards were drawn in shot and sequence on paper before website production. The website comprised of three sections, section I: CKD knowledge and nutrition, providing details of CKD knowledge with a good looking graphic, section II: ePHR (by user input), based on a PHRB for CKD.<sup>15</sup> and section III: community and communication for user-to-user and userto-webmaster. The graphic design was created by Adobe Photoshop CS6 and Adobe Illustrator CS5.1, and then the website was developed with Sublime Text 2 in HTML code and implemented on www.banraktai.com.

#### Evaluation: Usability testing

Usability testing is a method to evaluate website users using interface to seek for the best way to present information on the website and to determine how a website is easily usable. Usability testing was tested in two steps with ten users. First, a USE (Usefulness, Satisfaction, and Ease of use) questionnaire, developed by Lund,<sup>16</sup> was applied to measure usability. The seven-point Likert scale questionnaires with 30 items focused on four topics: usefulness, ease of use, ease of learning, and satisfaction. Second step was a one-on-one with think-aloud method, ten specific tasks. Efficiency was measured by task-time (task-time = end time – start time). Effectiveness was measured by three rates. A rate of "completed" or "correct" meant "good and adequate answer", "partially completed" meant "reasonable but recomplete to the website (performance data) as well as asking questions about what they liked and disliked, what was easy or difficult, and what could be improved (preference data).<sup>17</sup>

#### Results and discussion

#### Content titles and recording forms

CKD knowledge for CKD patients was categorized into four essential topics: basic kidney etiology and chronic kidney disease, nutrition, exercise, and medication. An ePHR form consisted of personal information, medicine information, laboratory test, dietary pattern, and exercise activity. The record forms are addable, recallable and editable and considered for individual and private use. The titles and subtitles were re-arranged by content network chart and the website was developed by HTML code (Figure 1-2).

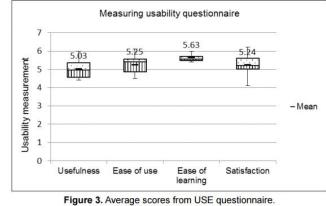


#### USE questionnaire

The demographic data showed that the female to male percentage was 70% and 30%, the percentages of age ranges were 20-29 (20%), 30-39 (70%), and 40-49 (10%) and the educational level of the sample group was mostly bachelor's graduates. CKD stages were distributed in stage 2 (10%), stage 3 (60%), and stage 4 (30%). All samples were computer and language literate. The measuring usability by the USE questionnaire (7-point Likert scale) showed the average scores of usefulness was 5.03 (somewhat agree), ease of use was 5.25 (somewhat agree), ease of learning was 5.63 (mostly agree), and satisfaction was 5.24 (somewhat agree) (Figure 3). The users rated "somewhat agree" in the usefulness of the website mainly due to the fact that the internet was not a primary source of information. Most of

www.tjps.pharm.chula.ac.th

these users generally obtain knowledge directly from physicians and may find additional information on the internet later. The users rated "somewhat agree" in ease of use and "mostly agree" in ease of learning, indicating that the website was not difficult to use and learn. It was probable that this website contained consistency of platform and layout. However, the users rated "somewhat agree" for satisfaction.



(7-point Likert scale)

Usability Testing

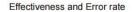
This test was employed to identify usability problems from the result of the USE questionnaire. In this part, the average task-time with all tasks was averaged to 32 minutes compared to 30 minutes by experience users. The result also showed that there was one user who took nearly 51 minutes to complete. However, most of the users completed the tasks within 30 to 40 minutes, indicating the efficiency of this website. Effectiveness was determined by accuracy and completeness of the test. The results showed that 89% of all attempts were completed, 9% were partially completed and 2% failed (Figure 4). Partial completion arose on ePHR part mainly from incomplete input of the ingredients in the dietary record session. The failed attempts were caused by a lack of input of laboratory results.

The results from direct observation of a specific task in the think-aloud sessions explained the users recognized

the unattractive button. In some sessions participants were required to spend a significant time clicking until the task was complete. Several technical terms and words in the laboratory testing record appearing in the test also made users feel annoyed and some parts in the website also had poor navigation. Therefore, proper explanation should be performed in the layout, which can make users easily understand the guidelines.

This study found 42 usability problems. The results showed that a single test user could generate the problems of approximately one-third of the total (35.7%), while three users triggered the problems of approximately 73.8%. It was noted that adding more users meant researchers learnt less and less problems because we were seeking the same thing again and again.<sup>18</sup> Therefore, 10 users in this usability test are enough to find all usability problems.

This part of the study is helpful for researchers to improve the website and reduce or prevent errors which may occur during the completion of details or searching for on the



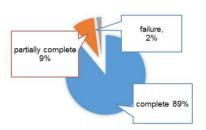


Figure 4. Percentages of complete or correct, partially complete and failure with all specific tasks.

website. There were suggestions to improve the website from direct observation, questions and follow-up interviews. These suggestions included designing more attractive buttons, site autofill forms on the web for reducing the number of clicks, a process to finish the session, create clear forms and samples, design a consistent approach to platforms and navigation to adapt quickly to use the website, automatically hide words or technical terms, reappear when moving a cursor to the button area and using less colors in the website layout.

#### Conclusion

This study was the preliminary development of a patient education website focusing on CKD knowledge, nutrition and ePHR. This educational website will be implemented for CKD patients to determine the effectiveness. In future a mobile application may be developed in order to increase access to the website.

#### Acknowledgments

#### TJPS 2016, 40 (Supplement Issue): 159-162

We would like to express my sincere thanks to Dr. Surasak Issarapanichkit (nephrologist), Amarin Aranyakanon (dialysis nurse), Asst. Prof. Dr.Kulwara Meksawan (pharmacist), and Asso. Prof. Dr.Somratai Vadcharavivad (pharmacist) for suggestions in contents and record forms. This study was supported by Graduate School, Chulalongkorn University.

#### References

- The nephrology society of Thailand. Clinical practice recommendation for the evaluation and management of chronic kidney disease in adults 2009. 1<sup>st</sup> ed. Bangkok 2009.
- Direksri S, Chanthapasa K. Explanatory model of chronic kidney disease in perspective of patient. The 4<sup>th</sup> annual northeast pharmacy research conference of 2012 "Pharmacy Profession in Harmony" February 11-12; Faculty of Pharmaceutical Sciences, Khon Kaen University, Thailand, 2012: 72-6.
- Jaipear A. Self-care of the patient with end stage chronic renal failure undergoing hemodialysis [thesis]. Chiangmai: Chiangmai university; 2000.
- Ongsuriyanondh S. Self-care behavior development among chronic renal disease patients, Chaoprayayomraj hospital, Suphanburi province. J Pub Health Dev. 2008; 6(1): 32-8.
- Wongjak C. Food consumption habit of patients with chronic renal failure undergoing hemodialysis [thesis]. Chiangmai: Chiangmai University; 2001.
- McMullan M. Patients using the internet to obtain health information: How this affects the patient-health professional relationship. Patient Educ Couns. 2006; 63(1-2): 24-8
- HealthIT.gov. What are the benefits of personal health records?. [updated 2015 Nov 2; cited 2015 Dec 27]. Available from: https://www.healthit.gov/providers-professionals/faqs/what-are-benefits-personal-health-records.
- Pichayapinyo P, Kaewpan W, Taechaboonsermsak P. Effect of personal health record booklet (PHRB) to knowledge, self-efficacy and healthy behaviors among Thai population at risk of cardiovascular disease (CVD). J Med Assoc Thai. 2012; 95: 48-55.
- Ekajit A, Moongtui W, Boonchieng W. Comparison of effects of self-regulation with education and education on practices in prevention of infection transmission among pulmonary tuberculosis patients. Nurs J. 2013; 40: 1-11.
- Harrison T, Wick J, Ahmed S, Jun M, Manns B, Quinn R, et al. Patients with chronic kidney disease and their intent to use electronic personal health records. Can J Kidney Health Dis. 2015; 2(1): 23.
- Lin HW, Wang YJ, Jing LF, Chang P. Mockup design of personal health diary app for patients with chronic kidney disease. Nurs inform. 2014; 201: 124-32.
- 12. Welty G. The 'design' phase of the ADDIE model. J GXP Compliance. 2007; 11(4): 40-52
- Nielsen J. F-shaped pattern for reading web content. [update 2006 Apr 17; cited 2015 Nov 20]. Available from: https://www.nngroup.com/articles/f-shaped-pattern-reading-web-content.
- Nielsen J. Horizontal attention leans left. [update 2010 Apr 6; cited 2015 Nov 20]. Available from: https://www. nngroup.com/articles/horizontal-attention-leans-left.
- raktai.org. Personal health record booklet (in Thai language). [cited 2015 Nov 22]. Available from: http://www. raktai.org/files/aw%20สมุลบันทึกสุขภาพรวมเล่ม\_20140704055925.pdf.
- 16. Lund AM. Measuring usability with the use questionnaire. STC Usability SIG Newsletter. 2001; 8(2).
- Frokjaer E, Hertzum M, Hornbaek K. Measuring usability: are effectiveness, efficiency, and satisfaction really correlated?. Proceedings of the SIGCHI conference on human factors in computing system; 2000 Apr 1-6; Amsterdam, Netherland. New York. ACM; 2000.
- Nielsen J. Why you only need to test with 5 users. [update 2000 Mar 19; cited 2015 Dec 13]. Available from: https://www.nngroup.com/articles/why-you-only-need-to-test-with-5-users.

www.tjps.pharm.chula.ac.th

## APPENDIX B

Research Documents and Instrument

Ethic Consideration and Consent Form

One-day Dietary Records

Examples of Food Portion

FFQ and Eating Behavior Questionnaire

Examples of Knowledge test

Website Satisfaction Form

Examples of Web Page in The Website



### Ethic Consideration

18-



(1)

บันทึกข้อความ

ส่วนงาน คณะกรรมการพิจารณาจริยธรรมการวิจัยในคน กลุ่มสหสดาบัน ชุดที่1 โทร.0-2218-8147 ที่ จว 498./58 วันที่ 30 มิถุนายน 2558 เรื่อง แจ้งผลผ่านการพิจารณาจริยธรรมการวิจัย

เรียน คณบคืดณะเภสัชศาสตร์

สิ่งที่ส่งมาด้วย เอกสารแจ้งผ่านการรับรองผลการพิจารณา

ตามที่นิสิด/บุคลากรในสังกัดของท่านได้เสนอโครงการวิจัยเพื่อขอรับการพิจารณาจริยธรรม การวิจัย กลุ่มสหสถาบัน ชุดที่ 1 จุฬาลงกรณ์มหาวิทยาลัย นั้น ในการนี้ กรรมการผู้ทบทวนหลักได้เห็นสมควร ให้ผ่านการพิจารณาจริยธรรมการวิจัยได้ คังนี้

โครงการวิจัยที่ 017.1/58 เรื่อง ประสิทธิผลของการให้ความรู้ด้านโกชนาการผ่านเว็บไซด์แก่ ผู้ป่วยโรคไดเรื้อรัง (EFFECTIVENESS OF WEB-BASED NUTRITION EDUCATION FOR CHRONIC KIDNEY DISEASE PATIENTS) ของ นางสาวจิตประสงค์ หล่าสะอาด

จึงเรียนมาเพื่อไปรดทราบ

หา รังครรรมการข้างระบบการข้างการข้างการข้างการข้างการขึ้น เป็นการขึ้นขึ้น เป็นการขึ้น เป็นกา การขึ้น เป็นการขึ้น เป็นการขึ

เรียน ผศ.ภญ.ดร.สุญาณี พงษ์ธนานิกร เพื่อโปรดทราบ

for the hard me

(รศ.ภก.ดร.พรชัย โรจน์สิทธิศักดิ์) รองคณบดีฝ่ายวิจัย 15 ก.ศ.58

1320 MANUMADU

12 Non Worm A i DW fit by

lad Babs

81053

De Amsdudicas

rosation

82

### Ethic Consideration



กณะกรรมการพิจารณาจริยธรรมการวิจัยในคน กลุ่มสหสถาบัน ชุดที่ 1. จุฬาองกรณ์มหาวิทยาลัย 254 อาการจามดูรี่ 1 ชั้น 2 สนนพญาไท เขตปทุมวัน กรุงเทพฯ 10330 ใทรศัพท์/โทรสาร: 0-2218-3202 E-mail: eccutlichula.ac.th

### COA No. 132/2558

AF 01-12

## ใบรับรองโครงการวิจัย

โครงการวิจัยที่ 017.1/58		ประสิทชิผลของการให้ความรู้ด้านไทขนาการผ่านเว็บไซด์แก่ผู้ป่วยไรคไต เรื้อรัง
ผู้วิจัยหลัก	ŧ	นางสาวจิตประสงค์ หล้าสะอาด
หน่วยงาน	£	คณะเภสัขศาสตร์ จุฬาลงกรณ์มหาวิทยาลัย

คณะกรรมการพึงารณาจรียธรรมการวิจัยในคน กลุ่มสหสถาบัน ชุดที่ 1 จุฬากงกรณ์มหาวิทยาลัย ได้พิจารณา โดยใช้หลัก ของ The International Conference on Harmonization - Good Clinical Practice (ICH-GCP) อนูมัติให้ดำเนินการศึกษาวิจัยเรื่องดังกล่าวได้

annu in Brown ลงมาน 250 สวยเลยเลี้น (รองศาสตราจารย์ นายแพทย์ปรีดา ทัศนประดิษฐ) (ผู้ช่วยศาสตราจารย์ ดร.นันทรี ชัยขนะวงศาไรจน์) ประธาน กรรมการและเลขานการ วันที่รับรอง วันหมดอายุ : 23 มิถุนาชน 2559

: 24 มิถุนายน 2558

เขกสารที่คณะกรรมการรับรอง

- 1) โครงการวิจัย
- ข้อมูลสำหรับกลุ่มประชากรหรือผู้มีส่วนร่วมในการวิจัยและใบชินขอมของกลุ่มประชากรหรือผู้มีส่วนร่วมในการวิจัย
- 017-1158 3) หัวจัย

Tumine 13\_

2 4 10.01 2558 4) แบบสุดบอร์แ miniuros.

เมือนใจ

- 1. จ้าหล้ารับกรามว่าเห็นกา ลื่อสื้อรรรม หากส่านในการเก็บข้ออูกการวิจังก่อน ให้รับการอนุมัติจากคณะกรรมการที่จารนางริตรรรมการวิจังฯ
- 2. หากใบรับรองโตรงการวิจัยหนดอายุ การดำเนินการวิจัยล้องคูลิ เมื่อล้องการต่ออายุส์องขออนูเมิลิไหม่ส่วงหน้าใน่ส่ำกว่า 2 เลือน หรือแข่งรายงาน ความก้ารหน้าการวิจัย

Z 3 II.E. 2559

- 3. ด้องดำเนินการวิจัยดามที่ระบุไว้ในโครงการวิจัยอย่างครั้งครัด
- ใช้เอกสารข้อมูลสำหรับกลุ่มประชากรปรือผู้มีส่วนร่วยในการวิจัย ใบดินออมของกลุ่มประชากรปรือผู้มีส่วนร่วยในการวิจัย และเอกสารเชื่อเข้า ร้านวิจัย (ถึงมี) เฉพาะที่ประพับตราคณะกรรมการเท่านั้น
- หากภัณหลุการณ์ไม่พึงประสงก็ร้างกระไนสถานที่เก็บข้อมูลที่ขออนูมัสิหากคนอกรรมการ ต้องราชรายคนอกรรมการภาคใน 5 วันสำการ
- หากมีการเปลี่ยนแปลงการสำเนินการวิจัย ให้ส่งคณะกรรมสารพิจารณารับรองก่อนสำเนินการ
- โดรงการให้หไม่เกิน / ปี สังแบบรายงานสิ้นสุดโครงการให้ข (LF 03-12) และบทคัดอัสเอสการให้แสาย ใน เมื่อ โครงการให้แสรี่ไหสั้น สำหรับ ใกรงการวิจัยที่เป็นวิทยานิพนษ์ให้ส่วยหกัดย่อผลการวิจัย กายใน 30 วัน เมื่อโครงการวิจัยเสร็จสิ้น

### **Consent Form**

### ตัวอย่าง

## การแสดงความยินยอมเข้าร่วมการวิจัยกระทำผ่านทางเว็บไซต์

วันที่จะถกบันทึกอัด โนมัติ

เลขที่ ประชากรตัวอย่างหรือผู้มีส่วนร่วมในการวิจัยจะถูกบันทึกอัดโนมัติ

ข้าพเจ้าขอแสดงกวามยินขอม โดยการร่วมมือตามกวามสมัครใจเข้าร่วม โครงการวิจัย ชื่อโครงการวิจัย ...ประสิทธิผลของการให้ความรู้ด้านโภชนาการผ่านเว็บไซด์แก่ผู้ป่วยโรคไตเรื้อรัง... ชื่อผู้วิจัย ...นางสาวจิตประสงค์ หล่าสะอาค...

ที่อยู่ที่ดิดต่อ ...ภาควิชาอาหารและเภสัชเคมี คณะเภสัชศาสตร์ จุฬาลงกรณ์มหาวิทยาลัย เลขที่ 254 ถนนพญาไท แขวงวังใหม่ เขตปทุมวัน กรุงเทพฯ 10330...

โทรศัพท์ ...089-724-4500...

ข้าพเจ้า ได้รับทราบรายละเอียดเกี่ยวกับที่มาและวัตถุประสงค์ในการทำวิจัย รายละเอียดขั้นตอน ต่างๆ ที่จะต้องปฏิบัติ และประโยชน์ซึ่งจะเกิดขึ้นจากการวิจัยเรื่องนี้ โดยได้อ่านรายละเอียดในเอกสารแผ่น พับประชาสัมพันธ์เว็บไซค์ โดยละเอียดแล้ว

ข้าพเจ้าจึงสมักรใจเข้าร่วมในโครงการวิจัยนี้ ตามที่ระบุไว้ในเอกสารแผ่นพับประชาสัมพันธ์ เว็บไซต์ โดยข้าพเจ้ายินขอมตอบแบบสอบถามข้อมูลส่วนบุคคล บันทึกการบริโภคอาหารลงในแบบ บันทึกการบริโภคอาหารในหนึ่งวันในสัปดาห์ที่ 1, 4, 8 และ 12 ทำแบบประเมินพฤติกรรมด้าน โภชนาการ และแบบทดสอบความรู้ก่อนการใช้เว็บไซด์ โดยจะทำการวิจัยเป็นระยะเวลา 12 สัปดาห์ และ ในระหว่างนี้ข้าพเจ้าสามารถเข้าสู่เว็บไซด์เพื่อศึกษาหาความรู้ในหัวข้อการเรียนรู้แต่ละหัวข้อได้ตาม ต้องการ และเมื่อสิ้นสุดการสึกษาที่สัปดาห์ที่ 12 ' ข้าพเจ้ายินยอมทำแบบประเมินพฤติกรรมด้าน โภชนาการ และแบบทคสอบความรู้หลังการใช้เว็บไซค์ รวมถึงคอบแบบประเมินความพึงพอใจของการ ใช้เว็บไซต์ ซึ่งการดอบแบบบันทึกรวมถึงแบบประเมินทั้งหมดจะใช้เวลาทั้งสิ้นประมาณ 30 นาที

ข้าพเจ้ามีสิทธิถอนด้วยอกจากการวิจัยเมื่อใดก็ได้ตามความประสงค์ โดยไม่ต้องแจ้งเหตุผล ซึ่ง การถอนด้วออกจากการวิจัยนั้น จะไม่มีผลกระทบต่อการดูแลรักษาใดๆ ต่อข้าพเจ้าทั้งสิ้น

ข้าพเจ้าได้รับคำรับรองว่า ผู้วิจัยจะปฏิบัติค่อข้าพเจ้าตามข้อมูลที่ระบุไว้ในเอกสารขึ้แจงผู้เข้าร่วม การวิจัย และข้อมูลใดๆ ที่เกี่ยวข้องกับข้าพเจ้า ผู้วิจัยจะเก็บรักษาเป็นกวามลับ โดยจะนำเสนอข้อมูลการ วิจัยเป็นภาพรวมเท่านั้น ไม่มีข้อมูลใดในการรายงานที่จะนำไปสู่การระบุตัวข้าพเจ้า

หากข้าพเจ้าไม่ได้รับการปฏิบัติตรงตามที่ได้ระบุไว้ในเอกสารชี้แจงผู้เข้าร่วมการวิจัย ข้าพเจ้า สามารถร้องเรียนได้ที่คณะกรรมการพิจารณาจริยธรรมการวิจัยในคน กลุ่มสหสถาบัน ชุดที่ 1 จุฬาลงกรณ์ มหาวิทยาลัย ชั้น 4 อาคารสถาบัน 2 ซอยจุฬาลงกรณ์ 62 ถนนพญาไท เขตปทุมวัน กรุงเทพฯ 10330 โทรศัพท์ 0-2218-8147, 0-2218-8141 โทรสาร 0-2218-8147 E-mail: eccu@chula.ac.th

อื่นขั้น

1/2

เมื่อข้าพเจ้าได้ทำเครื่องหมายถูก ( 🗸 ) ที่กล่องสี่เหลี่ยม ( 🗖 ) จะถือว่าข้าพเจ้าขอแสดงความขินขอม โดย การร่วมมือตามความสมัครใจในการเข้าร่วมโครงการวิจัยนี้ 017.1 เลขาใโลรงการวิจัย.

🔲 ข้าพเจ้ายินยอมเข้าร่วมโครงการวิจัย

\* ตัวเอียง หมายถึง คำอริบาย ไม่ต้องระบุในเอกสาร

ปรับปรุงเมื่อ 23 พฤษภาคม 2554

2 3 11.11.2559

2 4 5.8. 2558

2 4 5.11. 2558

2 3 51 81 2559

วันที่รับรอง...

วันหมดอายู....

. .

\* ตัวเอียง หมายถึง คำอธิบาย ไม่ต้องระบุในเอกสาร

ปรับปรุงเมื่อ 23 พฤษภาคม 2554

÷.

2/2



) บ้านรักไล ยินดีต้อนรับ 🛛 🗙 🚺			and the second se	And Address of the Owner, where the owne	
	com/form-data Formula 1 Photograp - 🕪 CameraSim simulates -	A Nikon   Imagin	a Proci P FotoFile Bags	😽 เข่าเอนส์ แฟลช กล้อง D5	Q 🕸 🔗
		-			
ม้าหลัก / <del>ชื่อมูลส่วนบุคคล</del>				jairm4662@hotm	ail.com ออกจาก
	ข้อมูลส่วนบุคคล				
หารัจกรรดโลเรียวัฒน	904888 780 UTITE				
มารู้จักโรคโลเรีย รงมาย การสุดกลู้ประกับออะ	เพศ: ๏ชาย ๏ห	អល្ចិរ			
	วันเดือนปีเกิด: เลือก				
C C C C C C C C C C C C C C C C C C C	น้ำหนัก: เลือก •	<ul> <li>ກິໂລກรัม</li> </ul>			
~	ส่วนสูง: เลือก •	• เช่นดิเมตร			
¥ หน้าหลัก	ระดับการศึกษาสูงสุด:				
3 แบบบันทึก	<ul> <li>ไม่ได้เรียนหนังสือ</li> </ul>				
ข้อมูลส่วนบุคคล	ประถมศึกษา				
ยาที่ผู้ป่วยใช้	<ul> <li>มัธยมศึกษา</li> <li>อมปริมาณ หรือประกอสสัญบัตร (โป</li> </ul>	loogues slag /	lost )		
ผลตรวจทางห้องปฏิบัติการ	<ul> <li>อนุปริญญา หรือประกาศนียบัตร (โป</li> <li>ปริญญาตรี หรือสูงกว่า (โปรดระบุ)</li> </ul>	มรดระบุ บวล./1	1.9.6.)		
	25.25	3			
การบริโภคอาหารในหนึ่งวัน	อาชีพปัจจุบัน:				
การออกกำลังกาย	ไม่ได้ทำงาน		๑ รับจ้าง (โปรด เป็นจ้าง (โปรด เป็นจ้าง)	*	
แบบประเมินคะแนนพฤติกรรม ่านโภชนาการ	รับราชการ หรือรัฐวิสาหกิจ		อี่นๆ (โปรดระ	ະນຸ)	
แบบทดสอบความรู้ก่อนและ	นอกจากโรคไตเรื้อรังท่านมีโรคประจำตัวอื่นๆ ห	หรือไม่:			
ส้งเรียน	ไม่มี a มี (โปรดระบุ)				
anna ta cha fa tea	💷 โรคเบาหวาน		💷 โรคความดันโ	ลหิตสูง	
	💷 โรคตับ		🔲 โรคไขมันในเส็	อดสูง	
	💷 โรคลูปัส (SLE)		🗉 โรคหัวใจ		
. ความรู้เปื้องต้น	💷 โรคเก็าท่		🗉 ตั้งครรถ์ หรือ	ให้นมบุตร	
ไดแอะโรคไดเรื้อรัง	🔲 โรคอื่นๆ โปรดระบุ				
โกชนาการ	ท่านได้รับการวินิจฉัยโรคว่าเป็นโรคไตเรื้อรังมา	เ <b>นานแค่ไหน</b> :			
การออกกำลังกาย	💿 น้อยกว่า 3 เคือน		มากกว่าหรือเ	ท่ากับ 3 เดือน	
ฮา	มากกว่าหรือเท่ากับ 6 เดือน		มากกว่าหรือเ	ท่ากับ 1 ปี	
	ท่านเคยได้รับความรู้เกี่ยวกับการดูแลสุขภาพ แ	และโกชนาการสำ	หรับโรคไตเรื้อรังมาก่อนห	เรือไม่:	
= แผนผังเว็บไซต์	๏ เลย ๏ ไม่เลย				
	แหล่งความรู้เกี่ยวกับโรคไตเรื้อรังท่านได้รับจาก	0'			
กระดามข่าว					
	🗉 รายการโทรทัศน์		💷 อินเตอร์เน็ต	2002010-01-01	
ดิดต่อผู้วิจัย	🖻 นิตยสาร		💷 เอกสารสงพ่ง	เพ่/คู่มือ/แฝนพับ	
d CUDh	<ul> <li>ญาติ/บุคคลไกลัชิด</li> <li>เฟื่อน/คนรู้จัก</li> </ul>				
	<ul> <li>เจ้าหน้าที่บุคลากรทางการแพทย์</li> </ul>				
ปรับปรุงส่าสุด	🗉 อื่นๆ (โปรดระบุ)				
26 กันยายน 2558	ท่านได้รับการฟอกเลือดหรือไม่:				
	<ul> <li>ยังไม่ได้รับการฟอกเลือด</li> </ul>				
	ยังเมเครบการพอกเลอค			•	
	<ul> <li>ระยะที่ 1</li> <li>ระยะที่ 2</li> </ul>	ระยะที่ 3 ๑	ระยะที่ 4 • ระย	ะที่5 ⊚ ไปทราบว่า	อยู่ในระยะใด
	<ul> <li>ได้รับการฟอกเลือด</li> </ul>				102
	เปลี่ยนไตแล้ว				
		Ũ	ນຍັນ ຍຸດເລີດ		

Copyright © 2015 banraktal.com. All Rights Reserved.

## One-day Dietary Record

## Examples of Food Portion

จุฬาลงกรณ์มหาวิทยาลัย Chulalongkorn University

## One-day Dietary Record

## แบบบันทึกการบริโภคอาหาร

			บบบันทึกการบริโภคอาหาร		
	24 Hour Record				
ใส่เวลาเป็น	เวลา	รายการ	ส่วนประกอบ	ปริมาณ	

## แบบฟอร์มที่เคยบันทึกไว้แล้ว วันที่: 27/10/2015 🍳

เบ้นทึกการบริโภคอา ันที่:	หาร		ตัวอย่างปริมาณอาหาร
	ແບ	บบันทึกการบริโภคอาหาร	
4 Hour Record			
มื้อ	รายการ	ส่วนประกอบ	ปริมาณ
T			•

UHULALUNGKUKN UNIVERSIIY

## Examples of Food Portion ภาพถ่ายตัวอย่างปริมาณอาหาร

หมวดเนื้อสัตว์: 1 ส่วน = 2 ช้อนโต๊ะ = ประมาณ 30 กรัม (ให้โปรตีนประมาณ 7 กรัม)





## หมวดเนื้อสัตว์: 1 ส่วน = 2 ช้อนโต๊ะ = ประมาณ 30 กรัม (ให้โปรตีนประมาณ 7 กรัม) (ต่อ)



## หมวดข้าวแป้ง: 1 ส่วน = 1 ทัพพี = 4 ช้อนโต๊ะ (ให้โปรตีนประมาณ 2 กรัม)



## หมวดข้าวแป้ง: 1 ส่วน = 1 ทัพพี = 4 ช้อนโต๊ะ (ให้โปรตีนประมาณ 2 กรัม) (ต่อ)

วุ้นเส้น (สุก)

ที่มา : หนังสือกินอย่างไรเมื่อไตเริ่มเสื่อม



## หมวดผลไม้: 1 ส่วน = 1 ทัพพี = 4 ช้อนโต๊ะ ปริมาณโพแทสเซียมขึ้นกับชนิดและขนาดของผลไม้

94



## หมวดผลไม้: 1 ส่วน = 1 ทัพพี = 4 ช้อนโต๊ะ ปริมาณโพแทสเซียมขึ้นกับชนิดและขนาดของผลไม้

ที่มา : หนังสือกินอย่างไรเมื่อไตเริ่มเสื่อม



#### หมวดผัก: 1 ส่วน = 1 ทัพพี = 4 ช้อนโต๊ะ ปริมาณโพแทสเซียมขึ้นกับชนิดและขนาดของผัก



### หมวดผัก: 1 ส่วน = 1 ทัพพี = 4 ช้อนโต๊ะ ปริมาณโพแทสเซียมขึ้นกับชนิดและขนาดของผัก

ที่มา : หนังสือกินอย่างไรเมื่อไตเริ่มเสื่อม



แบบประเมินคะแนนพฤติกรรมด้านโกชนาเ ค่าชี้แจง ให้ผู้เข้าว่ามงานวิจัยเลือกในช่องข้อความที่ตรง/ เดียวในแล่ละชื่อ โดยมีเกณฑ์ในการเลือกตอบ ชื่อ 1 – 3 • ปฏิบัติม่อยหรื้ง หมายถึง เมื่อเห็นว่าชื่อนั้นเกิดขึ้น • ปฏิบัติม่อบทร์ง หมายถึง เมื่อเห็นว่าชื่อนั้นเกิดขึ้น • ปฏิบัติม่อบทรครั้ง หมายถึง เมื่อเห็นว่าชื่อนั้นเกิดขึ้น 1 – 4 ครั้ง/เดือน	ໂບຄວາມເປັນຈຈີงที่ท่า D ມີດັຈນີ້ I ກ່ານປฏิบัติກຸດຄຈັ້ນ ກ່ານປฏิบัติเกือบทุกค ົ้ນ ກ່ານປฏิบัติเพียงบ	นได้ปฏิบัติ หรือตรงก้	201	
<ul> <li>เมปฏบดเลย หมายถง เมอเหนวาขอนนเกดขน ทาง</li> <li>ข้อความ</li> </ul>	นใมเคยปฏบตเลย ปฏิบัติเป็นประจำ	ปฏิบัติบ่อยครั้ง	ปฏิบัติเป็นบา <sub>ง</sub>	ໃມ່ປฏิบัติเส
ขอดวาม การเลือกอาหารและน้ำสิ่มให้เหมาะสม 1. รับประทานเนื้อสัตว์ เช่น เนื้อโก้ ปลา มื้อละประมาณ 2 ข้อนโค้ะ หรือตามที่แพทย์หรือนักโกขนากรแนะนำ	0	្	ครั้ง	ເມບ <u>ິ</u> ງປອເຜ 0
<ol> <li>เลือกรับประทานไข่ขาวแทนไข่แดง</li> </ol>	0	0	0	0
<ol> <li>ควบคุมการรับประทานอาหารประเภทเนื้อสัตร์ อย่างเคร่งครัด ตามคำแนะนำของแพทย์หรือนัก โกชนากร</li> </ol>	٥	0	0	٥
4. รับประทานเมล็ดพีซ หรือถั่วชนิดด่างๆ	0	0	0	0
<ol> <li>รับประทานอาหารประเภทวุ้นเส็น เส้นเชี่ยงไฮ้ แทนเส็นบะหมี่ที่ทำมาจากไข่</li> </ol>	0	0	0	0
<ol> <li>รับประทานขนมที่ทำจากไข่แดง เช่น ทองหยิบ ทองหยอด ฝอยทอง เป็นตัน</li> </ol>	o	٥	0	0
<ol> <li>รับประทานขนมที่ทำจากนม เนย เช่น ขนมเด็ก ดูกกิ้ ขนมอบต่างๆ เป็นดิน</li> </ol>	٥	٥	0	0
<ol> <li>ท่านเลือกรับประทานขนมที่ทำมาจากแป้ง เช่น ขนมชั้น ขนมหยกมณี มากกว่าขนมที่ทำจากไข่แดง นม เนย</li> </ol>	0	0	0	0
9. หลักเลี่ยง ผักผลไม้ดอง หรือแช่อื่ม	0	0	0	0
10. รับประทานน้ำพริก กะปี ปลาร้า	0	0	0	0
11. ดื่มน้ำผลไม้ที่เดิมเกลือ	0	Ø	0	0
12. รับประทานอาหารที่ไส่เครื่องปรุงสำเร็จ รวมถึง ผงซูรส เช่น บะหมี่กึ่งสำเร็จรูป โจ๊กสำเร็จรูป เป็นตัน	0	0	0	0
<ol> <li>รับประทานอาหารที่ถนอมด้วยเกลือ เช่น เนื้อ แตดเดียว ปลาแชลมอนรมควัน ปลาสลิดเค็ม เป็นต้น</li> </ol>	0	0	0	0
14. ควบคุมอาหารจีดอย่างเคร่งครัด	0	Q	٥	0
15. รับประทานผัก ผลไม้เมื่อไม่มีชื่อพ้ามทางการ รักษา หรือตามคำแนะนำของแพทย์หรือนัก โภชนากร	0	Q	0	0
<ol> <li>รับประทานอาหารประเภทผัด ทอด ที่ทำจาก น้ำมันพืช</li> </ol>	0	0	0	0
17. เลือกไข้น้ำมันสัตว์ในการประกอบอาหาร	0	Ø	0	0
18. ท่านหลีกเลี่ยงอาหารที่ทำจากกะทิ เช่น แกง เขียวหวาน แกงเทโพ รวมถึงขนมหวานที่ท้าจากกะทิ เช่น ขนมถีวย วุันกะทิ ลอดช่อง บัวลอย ขนมสอดไส้ เป็นดิน	o	0	0	0
19. ดิ่มเครื่องดื่มที่มีฟอสฟอรัสสูง เช่น นม น้ำเด้าซู้ น้ำอัดลม ชา กาแฟ เครื่องดื่มประเภทช็อกโกแลต เป็นดัน	0	0	0	0
การเอาไจใส่ในการรับประทานอาหาร 1. ติดตามผลเลือดทุกครั้งที่ตรวจ ถ้าผิดปกติ ท่านจะ ควบคุมอาหารมากขึ้น	0	0	0	0
<ol> <li>แม้ต้องไปงานเลี้ยง หรืองานสังสรรค์ด่างๆ ท่านก็ ควบคุมอาหาร</li> </ol>	0	Ø	0	G
<ol> <li>ติดตามผลความดันโลหิต ปรับการบริโภคเครื่อง ดื่ม รวมถึงอาหารที่มีรสเต็ม</li> </ol>	٥	0	0	0
<ol> <li>ปรักษาแพทย์ พยาบาล หรือนักโกชนากร เมื่อมั ปัญหาเกี่ยวกับการรับประทานอาหาร</li> </ol>	0	0	0	0
5. เมื่อได้รับคำแนะนำเรื่องอาหาร ท่านจะแจ้งไห้ผู้ ดูแล หรือครอบครัวทราบ	0	Ø	0	0
<ol> <li>เลือกซื้ออาหารสำเร็จรูปมารับประทาน เช่น อาหารตามสั่ง อาหารฟาสต์ผู้ด อาหารกระป๋อง บะหมี่กึ่งสำเร็จรูป เป็นต้น</li> </ol>	0	0	0	0
<ol> <li>อ่านฉลากข้างกล่องหรือของอาหารสำเร็จรูปก่อน ชื้อ</li> </ol>	0	o	0	0
<ol> <li>เมื่อท่านไปรับประทานอาหารที่ร้าน จะบอกให้ทำ อาหารรสจิต ไม่ใส่ผงชูรส</li> </ol>	0	0	ø	0
9. ເມື່ອກຳວາหารรับประทานเอง ຈະควบคุมปริมาณ ໃชເດີຍມໃນວາหาร ເຮັນ การเดิมน้ำปลา เกลือ ซໍລິ້ວ ผงชรส ซอสมะเชือเทศ เป็นกัน	0	0	0	0



# Examples of Knowledge Test





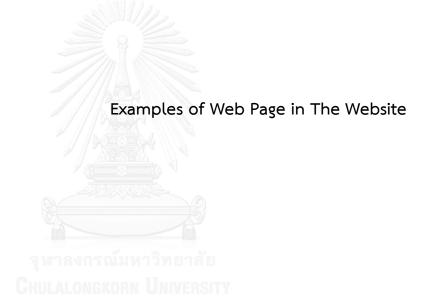







หลัก / แบบประเมินเว็บไซค่				jairm	4662@hotmail.	com <u>aanann</u>
มารู้จักโรลโตร์อยังและ การสูแลลู้ป่ายกันแอระ	ท่านมีความพึงพอใจต่อเว็บไซต์บ้านรักษ์ได ระศับความคิดเทิน	นากน้อยเพีย	เงโด			
No.	5 = มากที่สุด 4 = มาก	3 = ปานกล	na 2	= น้อย	1 = น้อยที่สุด	
U.S.	ชื่อความ	มากที่สุด	มาก	ปานกลาง	น้อย	น้อยที่สุด
หม้าหลัก	ด้านเนื้อหา 1. มีความข้ดเจน ถูกต้อง น่าเชื่อถือ และข้อมูลมีการ ปรับปรุงอยู่เสมอ		0		0	0
แบบบันทึก	<ol> <li>ปริมาณเนื้อหามีเพียงพอต่อความสื่องการ</li> </ol>	200		2.02		R.
อมูลส่วนบุคคด าที่ผู้ป่วยได้	<ol> <li>การจัดผ้าดับเนื้อหาเป็นขึ้นตอน มีความต่อเนื่อง อ่านแด้วเข้าใจ</li> </ol>		0			
อดรวจทางพ้องปฏิบัติการ	4. จัดหมวดหมู่ให้ง่ายต่อการ ค้นหาและทำความเข้าใจ		0			
ารบริโภคอาหารในหนึ่งวัน	5. ເພື່ອหากับภาพมีความสอดคล้องกัน	0	0			
ารออกกำลังกาย บบประเมินคะแหล	.6. เนื้อหาและข้อมูลภายในเว็บไซต์ถูกต้องตามหลัก ภาษา และไวยากรณ์		0		*	÷
ฤดิกรรมด้านโกษมาการ บบทคสถบความวู้ก่อนและ	ต้านรูปแบบและการจัดรูปแบบเว็บไซต์ 1. รูปแบบในเว็บไซต์ง่ายต่อการอ่านและใช้งาน		0	(a)		
แร้ขน บบประเมินเว็บไซต์	<ol> <li>หน้าหลักหรือหน้าโขมเพจเว็บไซด์มีความสวยงาม มีความพันสมัย น่าสนใจ</li> </ol>					
	<ol> <li>สีสันในการออกแบบเว็บไซต์มีความเหมาะสม</li> </ol>		10	242		
ความรู้เบื้องดัน สและไรคไดเรื่อรัง	4. สีพื้นหลังกับสีตัวอักษรมีความเหมาะสมต่อการอ่าน		0			0
RILLA: ISB LRISD:54	5. มีความเร็วในการแสดงภาพ ดัวอีกษร และข้อมูล					
ารออกกำลังกาย	6. ภาพประกอบสามารถสื่อความหมายได้				0	
n	7. ความถูกต้องในการเชื่อมโยงภายในเว็บไซต์					
แผนผังเว็บไซต์	<ol> <li>ชนาดตัวอีกษร และรูปแบบตัวอีกษร มีความ สวยงาม และอ่านได้ง่าย</li> </ol>		0			
กระดามข่าว	ທ້ານປຈະໂຍຮນ໌ແລະກາງນຳໄປໃຫ້ 1. ສາມາรถเປັນແหล่งความรู้ได้		0			÷
aniagi) a	2. เป็นสื่อในการเผยแพร่ข่าวประชาสัมพันธ์		0			0
	<ol> <li>ເພື້ອຫາມີປรະໂຍชน์ค่อผู้ใช้งาน ແລະສາມາรถน่าไป ประชุกต์ใช้ได้</li> </ol>		0			
ปรับปรุงสำสุด 26 กันยายน 2558	<ol> <li>เป็นแหล่งข้อมูลที่ตรงกับความต้องการของผู้ใช้งาน</li> </ol>					

หน้าหลัก / แบบประเมินเว็บไซต์	jaim4682@hotmail.com <u>ooneensevu</u>
rifelalafatuar	มาถึงส่วนสุดท้ายแล้ว ซอบคุณท่านที่ให้ความรู้มือในการศึกษานี้เป็นอย่างดี
<ul> <li>№ หนังหลัก</li> <li>๕บอนบับหลัก</li> <li>รับอุลส่วนบุคคล</li> <li>งาที่สู้ป่วยใช้</li> <li>แลดรวงสางหรืองปฏิบัติการ</li> <li>การบรับโดดอาหารปนหนึ่งใน</li> <li>การบรับโดดอาหารปนหนึ่งใน</li> <li>การบอดกับสิ่งกาย</li> <li>แบบประเป็นสว้าประดับ</li> <li>แบบประเป็นสว้าประดับ</li> </ul>	ระหว่าที่ทำการศึกษานี้ ท่านได้หาความรู้เพิ่มติมเกี่ยวกับปรดไดเรื่อรังจากแหล่งอั้นหรือไม่
	<ul> <li>อันๆ&lt; ข้อเสนอแนะอันๆ เกี่ยวกับเว็บไซท์นี้ เพื่อการพัฒนาในโอกาสต่อไป</li> <li></li> <li>&lt;</li></ul>
ปรับปรุงสำสุด 26 กันยายน 2558	











## South Property







# Cronbach's Alpha-Coefficient

		Item-Total St	atistics	
Item	Scale Mean if Item	Scale Variance if Item	Corrected Item-	Cronbach's Alpha if
	Deleted	Deleted	Total Correlation	Item Deleted
1	82.4000	28.463	.714	.695
2	82.3000	33.063	.497	.725
3	82.2000	29.326	.692	.700
4	80.9500	34.997	.278	.738
5	82.1000	35.042	.128	.749
6	81.6500	35.713	.244	.741
7	81.8000	35.221	.137	.747
8	82.1000	34.726	.235	.740
9	80.9500	34.997	.278	.738
10	81.5500	35.208	.191	.743
11	80.8000	37.116	108	.753
12	81.2000	34.800	.224	.741
13	80.9500	35.839	.088	.748
14	81.6000	34.884	.371	.735
15	81.4000	37.305	125	.759
16	82.0000	32.842	.315	.736
17	80.9500	36.261	.050	.749
18	81.7500	33.145	.435	.727
19	82.1000	35.568	.115	.747
20	81.5000	37.421	149	.758
21	81.7000	35.379	.142	.746
22	81.6000	34.779	.227	.741
23	81.3000	34.326	.304	.736
24	81.3000	33.063	.497	.725
25	81.6500	34.661	.351	.735
26	81.9000	34.095	.303	.736
27	81.8000	34.905	.218	.741
28	82.0500	33.103	.480	.725
	Cronbach's Alpha	0.745		
	N of items	28		

Cronbach's Alpha of eating behavior questionnaire<sup>1</sup>

<sup>1</sup> calculated by SPSS statistic version 23

APPENDIX D

# Twenty Participants Without Other Source of Knowledge

Topic	Full marks	Knowledge score p-v		<i>p</i> -value <sup>2</sup>
		Pretest	Posttest	-
Nutrition	10	6.10 ± 2.29	7.30 ± 1.69	0.014
Kidney and CKD	4	2.45 ± 0.83	2.70 ± 0.80	0.166
Exercise	3	2.65 ± 0.49	2.75 ± 0.44	0.414
Medicine	3	2.40 ± 0.59	2.35 ± 0.49	0.705
Total	20	13.60 ± 2.85	15.10 ± 2.24	0.009

**Table D1** Mean scores of knowledge test<sup>1</sup> (n = 20)

<sup>1</sup>Data are expressed as mean ± SD

 $^2p$ -value by Wilcoxon signed-ranks test with significant level at  $\,lpha$  =0.05

**Table D2** Score of dietary behaviors<sup>1</sup> (n = 20)

Indicators	Pretest	Posttest	<i>p</i> -value <sup>2</sup>
Frequency of food consumption	48.90 ± 3.19	49.75 ± 3.27	0.145
Food habit	18.45 ± 3.62	20.20 ± 2.50	0.030
Total	67.35 ± 3.59	69.95 ± 4.63	0.005

<sup>1</sup>Data are expressed as mean  $\pm$  SD

 $^2p$ -value by paired t-test with significant level at  $\,lpha$  =0.05

**Table D3** Correlation between nutrition knowledge score and dietary behavior score before and after the intervention (n = 20)

	FI	ĘQ	Dietary	habits	Тс	otal
	Sig.	r	Sig.	r	Sig.	r
Pretest:						
Nutrition	0.087	- 0.392	0.282	0.253	0.757	- 0.074
score						
Posttest:						
Nutrition	0.305	0.242	0.390	0.203	0.293	0.248
score						

r Spearman's rho

**Table D4** Calorie and macronutrient intakes of the participants at baseline, week 4,and week 8 of the study $^1$  (n = 20)

Energy and	Baseline	Week 4	Week 8	<i>p</i> -value <sup>2</sup>
macronutrients				
Total energy	9 w 1811131		,	
kcal/day	1343.06± 286.14	1413.23± 213.26	1518.78± 384.36	0.197
Protein				
g/day	52.32 ± 15.01	50.83 ± 13.41	56.94 ± 16.43	0.453
kcal/day	209.28 ± 60.04	203.32 ± 53.64	227.76 ± 65.72	
Carbohydrate				
g/day	175.25 ± 48.72	206.65 ± 49.85	200.67 ± 48.44	0.104
kcal/day	701.00 ± 194.88	826.60 ± 199.40	802.68 ± 193.76	
Fat				
g/day	45.96 ± 16.67	42.44 ± 12.67	54.63 ± 22.31	0.064
kcal/day	413.64 ± 150.03	381.96 ± 114.03	491.67 ± 200.79	

 $^{1}$  Values are expressed as mean  $\pm$  SD of grams per day and kilocalorie per day

 $^2p$ -value by repeated measures analysis of variance with significant level at ~lpha =0.05

Energy and	Num	Number of participants (%)				
Macronutrients	Baseline	Week 4	Week 8			
Energy						
Below recommended	17 (85.0)	15 (75.0)	14 (70.0)			
On recommended	3 (15.0)	4 (20.0)	4 (20.0)			
Above recommeded	0 (0)	1 (5.0)	2 (10.0)			
$\chi^2$ = 2.486, df = 4, <i>p</i> -value =	= 0.647					
Protein						
Below recommended	1 (5.0)	2 (10.0)	1 (5.0)			
On recommended	6 (30.0)	7 (35.0)	4 (20.0)			
Above recommeded	13 (65.0)	11 (55.0)	15 (75.0)			
$\chi^2$ = 1.939, df = 4, <i>p</i> -value =	= 0.747					
Carbohydrate						
Below recommended	16 (80.0)	13 (65.0)	15 (75.0)			
On recommended	4 (20.0)	6 (30.0)	5 (25.0)			
Above recommeded	0 (0)	1 (5.0)	0 (0)			
$\chi^2$ = 2.718, df = 4, <i>p</i> -value =	= 0.606					
Fat						
Below recommended	13 (65.0)	16 (80.0)	10 (50.0)			
On recommended	4 (20.0)	1 (5.0)	5 (25.0)			
Above recommeded	3 (15.0)	3 (15.0)	5 (25.0)			
χ <sup>2</sup> = 4.712, df = 4, <i>p</i> -value =	= 0.318					

Table D5 Number of participants classified by daily energy and macronutrient intakescompared with the recommended amount (n = 20)

Total energy recommendation for patient with CKD: 30 - 35 kcal/kg IBW/day Dietary protein intake for patient with CKD in pre-dialysis: 0.6 – 0.8 g/kg IBW/day Total calories intake from carbohydrate: 50 – 60% of total calorie intake Total calories intake from fat: 30 – 35% of total calorie intake

Minerals	Amounts of min	<i>p</i> -value <sup>2</sup>		
	Baseline	Week 4	Week 8	
Sodium	3095.29±1001.47	2274.69 ± 791.07	2551.22 ± 737.13	0.010
Phosphorus	654.29 ± 260.90	657.45 ± 149.98	648.10 ± 211.34	0.988
Calcium	465.57 ± 301.42	454.58 ± 286.49	435.15 ± 344.78	0.956
Potassium	1119.65 ± 386.85	944.48 ± 320.22	980.19 ± 286.16	0.227

**Table D6** Mineral intake of participants at baseline, week 4, and week  $8^1$  (n = 20)

 $^1\,\text{Values}$  are expressed as mean  $\pm$  SD

 $^2p$ -value by repeated measures analysis of variance with significant level at  $\,lpha$  =0.05



Micronutrient	Numbe	Number of participants (%)				
-	Baseline	Week 4	Week 8			
Sodium						
≤ 2300 mg/day	4 (20.0)	10 (50.0)	10 (50.0)			
> 2300 mg/day	16 (80.0)	10 (50.0)	10 (50.0)			
$\chi^2$ = 5.000, df = 2, <i>p</i> -value =	= 0.082					
Phosphorus						
Below recommended	42 (95.45)	41 (93.18)	41 (93.18)			
On recommended	0 (0.00)	3 (6.82)	1 (2.27)			
Above recommended	2 (4.55)	0 (0.00)	2 (4.55)			
$\chi^2$ = 5.516, df = 4, <i>p</i> -value =	= 0.238					
Calcium						
Below recommended	17 (85.0)	17 (85.0)	16 (80.0)			
On recommended	3 (15.0)	3 (15.0)	4 (20.0)			
$\chi^2$ = 0.240, df = 2, <i>p</i> -value =	= 0.887					
Potassium						
≤ 3500 mg/day	20 (100.0)	19 (95.0)	20 (100.0)			
> 3500 mg/day	0 (0.00)	1 (5.0)	0 (0.00)			
χ <sup>2</sup> = 2.034, df = 2, <i>p</i> -value =	= 0.362					

**Table D7** Number of participants classified by micronutrient intakes compared with the recommended amount (n = 20)

 $^1p$ -value by Pearson's chi-square test with significant level at  $\,lpha$  =0.05

Sodium intake recommendation for pre-dialysis CKD patient  $\leq$  2,300 mg/day (39)

Phosphorus intake recommendation for pre-dialysis CKD 800 – 1,000 mg/day

Calcium intake recommendation for pre-dialysis CKD 800 mg/day, not exceed 1,500 mg/day

Potassium intake recommendation from Thai RDIs not more than 3,500 mg/day (80)

#### VITA

Miss Jitprasong Lamsaard was born on July 18, 1987 in Suratthani Province, Thailand. She received her Bachelor of Science in Pharmacy from the Faculty of Pharmaceutical Sciences, Huachiew Chalermprakiet University in 2011. After graduation, she started working as a pharmacist at Muang Samut Paknam Hospital in 2012 – 2016 and a part-time pharmacist at the dispensary in 2013 – 2015. She graduated with a master's degree from Chulalongkorn University, Faculty of Pharmaceutical Sciences majoring in Food Chemistry and Medical Nutrition in 2016.