
# FACTORS INFLUENCING THE UTILIZATION OF INTERMITTENT PREVENTIVE TREATMENT FOR MALARIA CONTROL DURING PREGNANCY AMONG MOTHERS OF UNDER ONE CHILDREN IN RURAL LILONGWE, MALAWI



# จุฬาลงกรณ์มหาวิทยาลัย

บทคัดย่อและแฟ้มข้อมูลฉบับเต็มของวิทยานิพนธ์ตั้งแต่ปีการศึกษา 2554 ที่ให้บริการในคลังปัญญาจุฬาฯ (CUIR) เป็นแฟ้มข้อมูลของนิสิตเจ้าของวิทยานิพนธ์ ที่ส่งผ่านทางบัณฑิตวิทยาลัย

The abstract and full text of theses from the academic year 2011 in Chulalongkorn University Intellectual Repository (CUIR)

are the thesis authors' files submitted through the University Graduate School.

A Thesis Submitted in Partial Fulfillment of the Requirements for the Degree of Master of Public Health Program in Public Health College of Public Health Sciences Chulalongkorn University Academic Year 2017 Copyright of Chulalongkorn University ปัจจัยที่มีผลต่อการใช้ยาป้องกันเป็นระยะ เพื่อควบคุมโรคมาลาเรียระหว่างตั้งกรรภ์ของมารดาที่มี บุตรอายุต่ำกว่า 1 ปี ในเขตชนบทของเมืองลิลองเว ประเทศมาลาวี



วิทยานิพนธ์นี้เป็นส่วนหนึ่งของการศึกษาตามหลักสูตรปริญญาสาธารณสุขศาสตรมหาบัณฑิต สาขาวิชาสาธารณสุขศาสตร์ วิทยาลัยวิทยาศาสตร์สาธารณสุข จุฬาลงกรณ์มหาวิทยาลัย ปีการศึกษา 2560 ลิขสิทธิ์ของจุฬาลงกรณ์มหาวิทยาลัย

Thesis Title	FOR MALARI PREGNANCY	INFLUENCING THE OF PREVENTIVE TREATMENT IA CONTROL DURING AMONG MOTHERS OF CHILDREN IN RURAL LAWI
By	Mr. Taonga Maful	leka
Field of Study	Public Health	
Thesis Advisor	Montakarn Chuem	nchit, Ph.D.

Accepted by the College of Public Health Sciences, Chulalongkorn University in Partial Fulfillment of the Requirements for the Master's Degree

> Dean of the College of Public Health Sciences (Professor Sathirakorn Pongpanich, Ph.D.)

THESIS COMMITTEE

COMMITTEE Chairman (Associate Professor Ratana Somrongthong, Ph.D.) \_\_\_\_\_\_Thesis Advisor (Montakarn Chuemchit, Ph.D.) Examiner (Tepanata Pumpaibool, Ph.D.) External Examiner (Nanta Auamkul, M.D, M.P.H)

้ตวนก้ำ มาฟูเลเก : ปัจจัยที่มีผลต่อการใช้ยาป้องกันเป็นระยะ เพื่อควบคุมโรคมาลาเรียระหว่างตั้งครรภ์ ้ของมารคาที่มีบุตรอายุต่ำกว่า 1 ปี ในเขตชนบทของเมืองลิลองเว ประเทศมาลาวี (FACTORS INFLUENCING THE UTILIZATION OF INTERMITTENTPREVENTIVE TREATMENT FOR MALARIA CONTROL DURING PREGNANCY AMONG MOTHERS OF UNDER ONE CHILDREN IN RURAL LILONGWE. MALAWI) อ.ที่ปรึกษาวิทยานิพนธ์หลัก: คร.มนท กานติ์ เชื่อมชิต. 143 หน้า.

การใช้ยาป้องกันเป็นระยะเพื่อควบคมโรคมาลาเรียระหว่างตั้งครรภ์ โดยการให้ยาซัลฟาดอกซิน-ไพริ ้เมทามีน แก่หญิงตั้งกรรภ์นั้น จะช่วยให้สุขภาพมารดาและผลการตั้งกรรภ์ดีขึ้น การวิจัยนี้ต้องการศึกษาปัจจัยที่มี ้ผลต่อการใช้ยาป้องกันเป็นระยะ เพื่อควบคุมโรคมาลาเรียระหว่างตั้งครรภ์ของมารคาที่มีบุตรอายุต่ำกว่า 1 ปี ใน เขตชนบทของเมืองถิลองเว ประเทศมาลาวี.การวิจัยครั้งนี้เป็นการศึกษาภาคตัดขวางด้วยการสัมภาษณ์ โดยการสุ่ม ตัวอย่างแบบหลายขั้นตอนจาก 6 สถานบริการ กลุ่มตัวอย่างคือมารดาที่มีบุตรอายุต่ำกว่า 1 ปี อายุระหว่าง 18-49 ปี จำนวน 355 คน สำหรับการวิเคราะห์ข้อมลนั้น ได้ใช้สถิติการวิเคราะห์ตัวแปรสองตัว และตัวแปรหลาย ้ตัว.ผลการวิจัย พบว่า กลุ่มตัวอย่างร้อยละ 84 มารับการตรวจกรรภ์อย่างน้อย 3 ครั้ง ซึ่งถือเป็นโอกาสที่ดีในการ ใด้รับยาป้องกันเป็นระยะเพื่อควบคุมโรคมาลาเรียระหว่างตั้งครรภ์ อย่างไรก็ตามการวิจัยพบว่า กล่ม ้ตัวอย่างร้อยละ 24.8 เท่านั้น ที่มารับยาเพื่อควบคมโรคมาลาเรียระหว่างตั้งกรรภ์ตามเกณฑ์ที่ดี นั่นคือมากกว่า 3 ร้อยละ 52.7 รับยา 1-2 ครั้ง และร้อยละ 22.5 ไม่เคยรับยาเพื่อควบคมโรคมาลาเรียระหว่างการ ครั้งขึ้นไป ตั้งกรรภ์เลย สำหรับปัจจัยที่มีผลต่อการใช้ยาป้องกันเป็นระยะเพื่อกวบกมโรกมาลาเรียระหว่างตั้งกรรภ์นั้น คือ ความรู้ (p=0.005) ทัศนคติ (p<0.001) เวลาที่ใช้ในการมารับบริการฝากครรภ์ (p<0.001) ความถึ่/ความ ูสม่ำเสมอในการมาฝากครรภ์ (p = 0.005) ความรู้เรื่องสุขภาพ (p < 0.001) และการรับรู้ประโยชน์ของการใช้ยา ป้องกันเป็นระยะ (p < 0.001).กลุ่มตัวอย่างที่กินยาซัลฟาดอกซิน-ไพริเมทามีนขณะที่มีเจ้าหน้าที่สาธารณสขอย่ ้ด้วย มีโอกาสที่จะรับยาเพื่อควบคุมโรคมาลาเรียระหว่างตั้งกรรภ์ตามเกณฑ์ที่ดี มากเป็น 6.96 เท่า เมื่อเทียบกับกน ที่กินยาขณะที่ไม่มีเจ้าหน้าที่อยู่ (95%CI 2.04-23.71) คนที่มีความพึงพอใจต่อบริการที่คลินิกฝากครรภ์ มีโอกาส ้ที่จะรับยาเพื่อควบคุม โรคมาลาเรียระหว่างตั้งครรภ์ตามเกณฑ์ที่ดี มากเป็น 1.94 เท่า เมื่อเทียบกับคนที่ไม่มีความ พึงพอใจต่อบริการที่คลินิกฝากครรภ์ (95%CI 1.07-3.51).แม้ว่าอัตราการมารับบริการที่คลินิกฝากครรภ์ของกลุ่ม ้ตัวอย่างจะก่อนข้างสูง แต่การใช้ยาป้องกันเป็นระยะเพื่อกวบคุมโรคมาลาเรียระหว่างตั้งกรรภ์นั้นก่อนข้างต่ำ ไม่ เพียงแต่เป็นเรื่องปัจจัยส่วนบุคคลเท่านั้น แต่ยังรวมถึงการไม่ปฏิบัติตามหลักเกณฑ์ของบุคลากรสาธารณสุขด้วย เช่นกัน ดังนั้นควรมีโปรแกรมที่มีจุดมุ่งหมายเพื่อแก้ปัญหาดังกล่าวรวมทั้งเสริมสร้างความเชื่อมั่นของชุมชน การ ้วิจัยเชิงปฏิบัติการเพื่อศึกษาปัญหาและข้อจำกัดต่างๆของโปรแกรมการใช้ยาป้องกันเป็นระยะเพื่อควบคมโรค มาลาเรียระหว่างการตั้งครรภ์ จึงมีความจำเป็น

สาขาวิชา	สาธารณสุขศาสตร์	ลายมือชื่อนิสิต
ปีการศึกษา	2560	ลายมือชื่อ อ.ที่ปรึกษาหลัก

. . . .

#### ##6078817053: MAJOR PUBLIC HEALTH

# KEYWORDS: ANTENATAL CARE / INTERMITTENT PREVENTIVE TREATMENT(IPT) / PREGNANCY / SULPHADOXINE PYRIMETHAMINE / MALARIA / LILONGWE / MALAWI

TAONGA MAFULEKA: FACTORS INFLUENCING THE UTILIZATION OF INTERMITTENTPREVENTIVE TREATMENT FOR MALARIA CONTROL DURING PREGNANCY AMONG MOTHERS OF UNDER ONE CHILDREN IN RURAL LILONGWE, MALAWI. ADVISOR: MONTAKARN CHUEMCHIT, Ph.D., 143 pp.

Routine administration of Sulphadoxine Pyrimethamine (SP) to pregnant women for intermittent preventive treatment (IPTp) of malaria during pregnancy leads to improved maternal health and pregnancy outcomes. This study explores determinants for IPTp-SP utilization among mothers of under-one children in rural Lilongwe, Malawi. Using multi-stage sampling method, this cross sectional study recruited 355 mothers of children under the age of one year from six health facilities. Respondents were aged 18-49 years and were interviewed using an interviewer-administered questionnaire. Bivariate analysis using Chi-Square and multivariate analysis (binary logistic regression) were performed. Overall, 84.0% of the mothers attended at least three antenatal care (ANC) visits, exposing them to the prospect of receiving optimal IPTp-SP. However, only 24.8% of the mothers received optimal (3+) doses of IPTp while 52.7% took partial (1-2) doses, and 22.5% did not utilize the intervention during pregnancy. Factors associated with IPTp utilization include knowledge (p = 0.005), attitudes (p < 0.001), timing of ANC visit (p < 0.001) and frequency of visits (p = 0.005), health education (p < 0.001), and perceived benefits of IPTp (p < 0.001). Women who were observed by a health worker while taking the SP were more likely to receive optimal IPTp (AOR 6.96; 95%CI 2.04-23.71). Women who expressed satisfaction with service delivery at ANC clinics also had higher likelihood of optimal IPTp-SP utilization (AOR 1.94; 95% CI 1.07-3.51). Despite a high ANC coverage, optimal IPTp-SP utilization in the study area is low. Apart from the influence of the identified client-level factors, this is low coverage can be attributable to health workers' non-adherence to IPTp guidelines leading to missed opportunities. Program efforts should aim at addressing the identified knowledge gaps and reinforcing community trust in the intervention. Operational research is recommended to explore bottlenecks limiting effective coverage of the intervention.

Field of Study: Public Health Academic Year: 2017

Student's Signature	
Advisor's Signature	

#### **ACKNOWLEDGEMENTS**

I dedicate this work to my lovely parents; Macloud and Aneck, for unceasingly encouraging me to actualize my dreams. Thank you for the boundless inspiration and belief in my abilities.

I am grateful for the invaluable guidance and mentorship from my academic and thesis advisor at Chulalongkorn University. Dr. Montakarn Chuemchit, you are a symbol of steadfast leadership.

The following individuals also provided insightful comments on the draft, for which I am very appreciative: Dr. Tepanata Pumpaibool (Chulalongkorn University, Thailand), Dr. Chikondi Mwendera (University of Malawi), Dr. Mwayiwawo Madanitsa (University of Malawi), and Dr. Maryse Kok (Royal Tropical Institute, Holland).

I wish to acknowledge the useful feedback from the thesis examination committee comprised of: Assoc. Prof. Ratana Somrongthong (Chairperson), Dr. Nanta Auamkul (External Examiner), Dr. Tepanata Pumpaibool (Examiner), and Dr. Montakarn Chuemchit (Advisor).

My heartfelt thanks to the amiable academic, administrative and support staff at Chulalongkorn University, College of Public Health Sciences for the support during my study stay in Thailand.

I will forever be indebted to the friendly people of Thailand for their generous financial support through the prestigious Thailand International Postgraduate Programme (TIPP). My warm appreciation to everyone working behind the scenes at Thailand International Cooperating Agency (TICA), the coordinating institution for the scholarship.

I am equally thankful to my employer, the Government of Malawi (Ministry of Health) for allowing me to leave my duty station and study in Thailand.

I am immensely indebted to my family in Malawi for their endless love, support and encouragement that kept me pushing for success during the study period.

# CONTENTS

	Page
THAI ABSTRACT	iv
ENGLISH ABSTRACT	V
ACKNOWLEDGEMENTS	vi
CONTENTS	vii
List of tables	1
List of figures	2
CHAPTER 1	
INTRODUCTION	3
1.1.Background and rationale	3
1.2. Research questions	
1.3. Study objectives	
1.4. Research hypotheses	
1.5. Conceptual framework	
1.6. Operational definitions	12
CHAPTER 2	15
LITERATURE REVIEW	15
2.1. Malaria definition	
2.2. Historical background	15
2.3. Public health importance	
2.4. Malaria vectors and parasites	17
2.5. Malaria in pregnancy	
2.6. Interventions to reduce Malaria in Pregnancy	19
2.7. Health care delivery system in Malawi	25
2.8. Antenatal care in the context of Malawi	27
2.9. Andersen's Behavioral Model of Healthcare Utilization	
2.10. Previous research	29
2.11. Predisposing factors	
2.12. Enabling factors	

0.12 N	Page 20
	29 Seed factors
2.14.	Literature relating to methodology
METHOD	OLOGY
3.1.Stud	ly design
3.2.Stud	ly population44
3.3.Sam	ple size44
	dy Area45
	pling technique
	search instrument
3.7. Val	lidity and Reliability
	ta collection procedures
	ta processing and analysis54
3.9.1. D	ata verification and entry
3.9.2. M	leasurement and scoring
3.10.3.	Statistical tests
3.10.	Ethical considerations
CHAPTER	84
4.1.Part	A: Descriptive statistics
4.1.1	Outcome Variable
4.1.2.	Predisposing factors
4.1.3	Enabling factors71
4.1.4.	Needs factors
4.2.Part	B: Bivariate analysis
4.2.1. prev	Association between predisposing factors and uptake of intermittent rentive therapy
4.2.2. prev	Association between enabling factors and uptake of intermittent rentive therapy

Pa	ige
4.2.3. Association between needs factors and uptake of intermittent preventive therapy	05
4.3.Part C: Multivariate analysis	86
4.3.1. Predictors of utilization for intermittent preventive therapy among	06
pregnant women	
CHAPTER 5	
DISCUSSION OF RESULTS	
5.1. Utilization of intermittent preventive treatment of malaria during pregnancy	
5.2. Predisposing factors	91
5.3.Enabling factors	
5.4. Needs factors	
CHAPTER 6	00
CONCLUSION AND RECOMMENDATIONS	
6.1.Conclusion	
6.2. Strengths and limitations	01
6.3. Recommendations	03
6.3.1. Stakeholder and programme recommendations	
6.3.2. Future studies	
REFERENCESาหาลงกรณ์มหาวิทยาลัย1	06
Appendix 1A: Participant Information Sheet (English)1	17
Appendix 1B: Participant Information Sheet (Chewa)1	21
Appendix 2A: Informed Consent Form (English)1	25
Appendix 2B: Informed Consent Form (Chewa)1	26
Appendix 3: Interviewer-Administered Questionnaire (English/Chichewa)1	27
Appendix 4: Administration and time schedule1	38
Appendix 5: Budget1	39
Appendix 6: Approval certificate (Chulalongkorn University)1	40
Appendix 7: Approval certificate (Ministry of Health - Malawi)1	41
Appendix 8: Permission letter (Lilongwe District Council – Health Sector)1	42

	Page
VITA	



**Chulalongkorn University** 

# List of tables

Table 1: Number of respondents per facility	64
Table 2: IPTp-SP utilization rates	65
Table 3: General characteristics of respondents	66
Table 4: Respondents' level of knowledge on malaria	67
Table 5: Parameters for assessing knowledge	68
Table 6: Women's attitudes towards intermittent preventive treatment of malaria         during pregnancy	69
Table 7: Parameters for assessing attitudes towards intermittent preventive         treatment of malaria during pregnancy	
Table 8: Antenatal care attendance	71
Table 9: Utilization of ancillary services	72
Table 10: Exposure to messages through health education	
Table 11: Accessibility of services	74
Table 12: Level of client satisfaction with service delivery at antenatal clinic	74
Table 13: Parameters for assessing client satisfaction with services	75
Table 14: Respondents' perceived susceptibility to MiP	77
Table 15: Parameters for assessing perceptions about susceptibility	77
Table 16: Respondents' perceived severity of MiP	78
Table 17: Parameters for assessment of perceived severity to malaria in pregnancy	79
Table 18: Respondents' perceptions on benefits of IPTp-SP	80
Table 19: Parameters for assessing perceived benefits of IPTp-SP responses	80
Table 20: Distribution of IPTp-SP utilization by predisposing factors	82
Table 21: Distribution of IPTp-SP utilization by enabling factors	84
Table 22: Distribution of IPTp-SP utilization by enabling factors	85
Table 23: Multiple logistic regression model of potential predictors of IPTp-SP utilization	87

# List of figures

Figure 1: Global malaria burden - indigenous cases in 2016	4
Figure 2: Incidence of malaria (confirmed cases) in Malawi	5
Figure 3: Conceptual framework adapted from the Andersen's Behavioral Model for health service utilization	11
Figure 4: Trends in IPTp-SP utilization in Malaw	24
Figure 5: Expenditure and funding sources for malaria interventions in Malawi	25
Figure 6: Andersen's Behavioral Model of Health Care Utilization	28
Figure 7: Maps of Malawi (left) and Lilongwe.	45
Figure 8: Multi stage sampling flow chart	47
Figure 9: Proportionate allocation of respondents to selected health facilities	48



# **CHAPTER 1**

# **INTRODUCTION**

#### **1.1. Background and rationale**

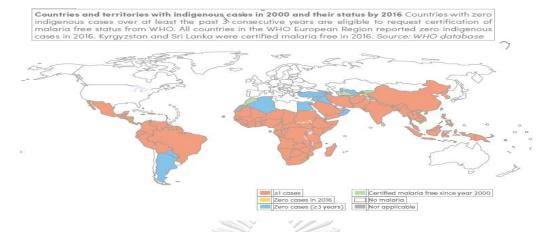
Globally, malaria ranks fifth among the leading causes of mortality from infectious diseases (World Health Organization, 2017b). During the 20th century alone, malaria accounted for up to 300 million deaths representing approximately 5% of all mortality globally (Carter & Mendis, 2002). Although malaria incidence shows a declining global trend since 2000, the reduction rate has stagnated over the recent years while some regions that were moving towards elimination have experienced reemergence of infections with similar patterns in mortality rates (World Health Organization, 2017b). The 2017 WHO's world malaria report shows that

216 million malaria cases from 91 countries were recorded leading to 445,000 deaths. This incidence figure represents an increase of approximately 5 million cases and almost the same number of fatalities reported during the previous year (World Health Organization, 2017b).

The major disease burden is concentrated in the WHO African region where 90% of all malaria cases and deaths occur (Breman J.G, 2001; World Health Organisation, 2016c) while the South-East Asia (6%) and Eastern Mediterranean (2%) regions are mildly affected (World Health Organization, 2017b). In these endemic areas, malaria remains a major public health challenge and continues to have a devastating impact on people's health and livelihoods.

Figure 1 shows progress made by the year 2016 by countries and regions which previously reported at least one indigenous malaria case in 2000 (World Health Organization, 2017b).

# Figure 1: Global malaria burden - indigenous cases in 2016 (World Health Organization, 2017b)



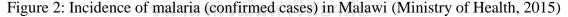
According to the WHO, Malawi shoulders one of the largest malaria burden in sub-Saharan Africa and is still classified as a high-burden and hyper-endemic area (World Health Organisation, 2016c). Transmission occurs throughout the year but the peak period falls during the rainy season (November to April) when wet conditions present a favorable breeding environment for the malaria vector – the mosquito (Ministry of Health, 2017b).

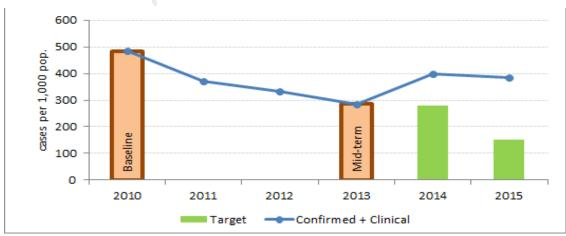
According to the WHO, Malawi shoulders one of the largest malaria burden in sub Saharan Africa and is still classified as a high-burden and hyper-endemic area (World Health Organisation, 2016c). Transmission occurs throughout the year with peak transmission occurring during the rainy season between the months of November an April when wet conditions present a favorable breeding environment for the malaria vector (Ministry of Health, 2017b).

Pregnant women, people living with HIV/AIDS and under-five children are considered as the most-at-risk populations (Ministry of Health, 2017c). Moreover, among these under-five children, disparities in prevalence rates are evident between rural and urban areas and the country's three administrative regions. Based on results from microscopic examination for malaria during the 2014 Malawi Malaria Indicator Survey (MMIS), the parasite prevalence rate was significantly higher in rural areas (36.7%) than in urban areas (10.8%). The central region recorded the highest rate (36.1%) compared to the northern (28.5%) and southern (32.6%) regions (Ministry of Health & ICF International, 2015).

Over the past decade, the country has reported a declining trend with incidence and mortality figures going down by 37% and 48% respectively (Ministry of Health & ICF

International, 2015; Okiro E et al., 2014). However, the disease still poses a major public health challenge for the country ranking fourth among the causes of death accounting for 8% of all mortality (Bowie C, 2011). It remains the leading cause of morbidity and mortality in under-five children (Ministry of Health, 2017b). The disease accounts for 34% of all outpatient visits and is estimated to be responsible for about 40% of all admissions of under-five children and 40% of all deaths in hospitals (Ministry of Health, 2015). In 2016, the country registered an estimated 4.5 million (confirmed and presumptive) cases of malaria resulting in 7,000 deaths (World Health Organisation, 2016b). The disease incidence for the period between 2010 - 2016 is presented in the figure 2.





Lilongwe district is located in the central region and has the largest population in Malawi currently at 2,588,808 with an estimated annual growth rate of 6.5%. The majority of the population (60.8%) live in the rural areas and peri-urban centers while

the rest (39.2%) are resident in Lilongwe city (National Statistical Office, 2008). According to estimates in 2017, the disease ranks among the top five leading causes of morbidity and mortality in children under five years and pregnant women in the district (Ministry of Health, 2017b, 2017c). In 2016, there were an 494,200 confirmed cases of malaria resulting in 327 deaths among under-five children. Like most districts in the country, Lilongwe is mostly agrarian with most (90%) of its rural residents engaging in subsistence farming for their livelihoods. Therefore, malaria infection to family members poses a serious socioeconomic risk through lost productivity hours, absenteeism from school and costs for treatment (President's Malaria Initiative, 2017). This situation negatively affects educational attainment among children, contributes to food insufficiency at household level, and entrenches poverty by pushing the already impoverished households further down the poverty ladder (African Union, 2001).

While malaria can be deadly, it is also a preventable and curable disease. The successful reduction of the disease burden can go a long way in freeing up resources currently being invested for malaria prevention and control interventions. Such resources can then be reallocated for the management of other conditions such as HIV/AIDS,

tuberculosis, diarrhea, pneumonia and cardiovascular diseases that contribute to the country's high morbidity and mortality rates (Ministry of Health, 2017c).

Recognizing these health and socioeconomic risks associated with malaria, the government of Malawi, with support from implementing partners, continues to scale up malaria control and prevention strategies (Ministry of Health, 2017c). Building on recommendations from the WHO, the country is currently using the following strategies for malaria prevention and control (Ministry of Health, 2017b):

- Integrated vector management (among other interventions includes long lasting insecticide treated bed nets [LLINs] and indoor residual spraying);
- Case management (prompt diagnosis and treatment);
- Chemoprophylaxis; for example, intermittent preventive treatment of malaria during pregnancy (IPTp) and seasonal malaria chemoprevention
- Social and behavior change communication (SBCC) which involves advocacy, social and community mobilization
- Surveillance, monitoring and operational research

The close collaborative efforts and synergies with stakeholders involved in malaria control efforts have largely been the hallmark of the gains that have been observed in malaria programing in Malawi. Over the past few years, the country recorded some positive strides in the fight against malaria. For instance, malaria parasite prevalence

decreased from 43% in 2010 to 33% in 2014, according to the MMIS conducted in the respective years. The significant part of these gains is attributable to vector control approaches; mainly the use of LLINs which is effective in a wide range of circumstances (World Health Organisation, 2016a).

However, these gains are fragile and unevenly distributed across the population (World Health Organisation, 2016c). There are so many bottlenecks affecting the progress of malaria control and prevention including resistance of malaria parasites to drugs and vectors to insecticides (World Health Organisation, 2016a). In addition, indicators for service utilization for some malaria control interventions have remained low. For instance, coverage of IPTp for prophylactic control of malaria among pregnant still remains low (Ministry of Health, 2017b; National Statistical Office & ICF, 2017). IPTp is a treatment dose of Sulphadoxine Pyrimethamine (SP) administered to pregnant women, irrespective of parity, at pre-determined intervals with the aim of clearing existing malaria parasites and preventing new infections. It is one of high impact interventions recommended by the WHO for preventing malaria in pregnancy (MiP) and reducing the consequences of malarial infection in the mother, her fetus and neonate. IPTp-SP is recommended based on evidence from studies that established a high proportion of pregnant women in a malaria endemic region will have malaria parasites in her blood or placenta. This is usually associated with complications in both symptomatic and asymptomatic pregnant mothers (World Health Organisation, 2012b). Currently, the estimated national coverage of women receiving optimum IPTp-SP (at least three SP doses) stands at 30%. In Lilongwe district, the situation is equally worrying considering that up to 92% of all eligible women take the initial dose, but the proportion drastically falls to 30% for the third dose implying that many women drop out of the intervention along the way (National Statistical Office & ICF, 2017). Evidently, these coverages fall short of the 80% target set by African Heads of State

and the Roll Back Malaria (RBM) Partnership under the Abuja declaration (African Union, 2001; Roll Back Malaria Partnership, 2008).

Such low coverages are not reflective of the efforts and resources that have been invested to scale up IPTp-SP over the past decade. The situation is more worrisome considering the country's high ANC coverage, with up to 83% of all pregnant women attending at least three ANC visits (National Statistical Office, 2015). This disparity between ANC coverage and IPTp-SP utilization points to the possibility of missed opportunities to deliver the service to eligible women in health facilities. Such health system factors can negatively affect the delivery and scaling up of quality and client responsive IPTp-SP services (Hill et al., 2013; Ministry of Health, 2014).

Apart from these health sector factors, there are several possible client-side determinants that affect coverage and access of IPTp-SP services (Gudleski et al., 2017; Hill et al., 2013; Holtz et al., 2004; Ministry of Health, 2014; Pell, Straus, Andrew, Menaca, & Pool, 2011). Given that achieving the desired targets will be operationally difficult, identifying and understanding client level predictors to service utilization is a critical step. Several studies across Africa have attempted to describe the various factors that influence IPTp-SP service utilization. The findings have been inconsistent suggesting the existing enablers and barriers to uptake of services are contextual and may not all be applicable to the Malawi situation. No similar studies have been previously conducted in the selected area. This is an important research gap, thus, this study aims to identify and discuss the factors that influence the utilization of IPTp-SP among pregnant women in rural Lilongwe, Malawi. Another research gap comes in due to the recent change of the IPTp-SP policy which the country adapted based on recommendations from the WHO. Since this policy revision in 2013, studies on IPTp-SP utilization have not been conducted in the country. The evidence from the study will form the basis for designing programmatic adjustments in order to increase access, coverage and quality of the intervention.

## **1.2.** Research questions

- What is the proportion of pregnant women utilizing IPTp-SP in rural Lilongwe, Malawi?
- 2. What are predisposing, enabling and needs factors for IPTp-SP service utilization during pregnancy in rural Lilongwe, Malawi?
- 3. Is there any association between predisposing factors, enabling factors, need factors, and IPTp-SP service utilization during pregnancy in rural Lilongwe, Malawi?

## **1.3.** Study objectives

# 1.3.1. General objective

To determine factors affecting utilization of IPTp-SP for malaria control during pregnancy in rural Lilongwe, Malawi.

# 1.3.2. Specific objectives

- 1. To describe the predisposing factors and their association with IPTp-SP service utilization in rural Lilongwe, Malawi.
- 2. To assess the enabling factors and their association with IPTp-SP service utilization in rural Lilongwe, Malawi.
- 3. To explore the need factors and their association with IPTp-SP service utilization in rural Lilongwe, Malawi.

## **1.4.** Research hypotheses

- 1. There is an association between predisposing factors and utilization of IPTp-SP services in rural Lilongwe, Malawi.
- 2. There is an association between enabling factors and utilization of IPTp-SP services in rural Lilongwe, Malawi.

3. There is an association between needs factors and utilization of IPTp-SP services in rural Lilongwe, Malawi.

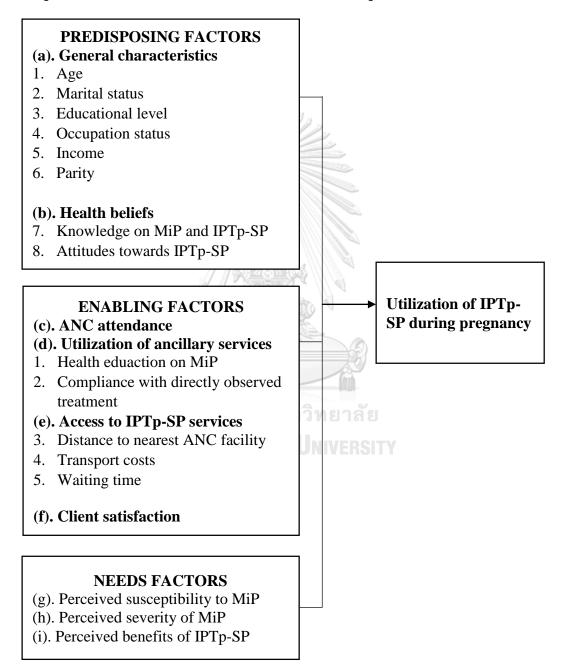


# 1.5. Conceptual framework

Figure 3: Conceptual framework adapted from the Andersen's Behavioral Model for health service utilization (Andersen, 1995)

**Independent Variables** 

Dependent Variable



#### **1.6.** Operational definitions

- 1. Age; referred to the respondent's self-reported number of complete years during her last birthday; classified into three levels :18 24; 25 34; and old 35 49 ages.
- 2. Marital status; referred to the self-reported current civil status of a respondent; classified as single, married, separated/widowed.
- Education level; referred to the self-reported highest level of education attained by a respondent and will be classified into four categories: none; incomplete primary; complete primary; and secondary and higher.
- Occupation; denoted the self-reported occupation (livelihood) of the respondent at the time the survey will be conducted (classified into four groups: farmer; employed; self-employed; housewife/unemployed).
- 5. Income; referred to the self-reported average amount of money received on a monthly basis, for work, services, investments or from other sources. This was categorized into two: lower and higher monthly income.
- 6. Gravidity; referred to the number of pregnancies a woman has ever had irrespective of the outcome. Women were classified into 3 categories; primigravid (pregnant once) secundigravid (pregnant twice) and multigravida (pregnant more than two times).
- Parity; referred to the respondent's self-reported number of biological children and was classified into three groups: 1 child; 2 to 3 children; and 4 or more children. For inferential analysis, two categories were derived: < 4 or ≥ 4 children.</li>
- Knowledge; referred to the respondent's level of understanding through provision of correct responses on malaria. The level of knowledge was classified into three groups; low, moderate, and high.
- Attitudes; referred to beliefs and subjective judgement of respondents regarding IPTp-SP, categorized into three as: negative, moderate or positive.
- Health education; respondents' self-reported exposure to messages on MiP and IPTp-SP, classified into two: adequate or inadequate.

- 11. Distance; a respondent's self-reported total time taken to travel from her home to her nearest ANC facility; categorized into two: < 1 hour and  $\ge 1$  hour.
- 12. Waiting time; the total time taken between a respondent's arrival at the ANC clinic to the point when she receives the service, classified into two: < 1 hour and  $\ge 1$  hour.
- 13. Perceived susceptibility; referred to respondent's perception about the likelihood of having malaria infection during pregnancy, categorized as low, moderate or high.
- 14. Perceived severity; referred to respondent's belief regarding the gravity of malaria infection during pregnancy, categorized as low, moderate or high.
- 15. Perceived benefits; referred to respondent's belief relating to the positive health outcomes that can be derived from utilizing IPTp-SP, categorized as low, moderate or high.
- 16. Intermittent preventive treatment in pregnancy (IPTp-SP); A therapeutic dosage of SP administered to pregnant women at predefined intervals (routine ANC visits), regardless of whether the woman is infected with malaria (at least 3 doses are

considered complete as per WHO recommendation).

- จุฬาลงกรณ์มหาวิทยาลัย
- 17. Utilization of IPTp-SP; extent to which a pregnant woman takes SP for malaria control during pregnancy. Basing on the revised policy, responses classified in two categories:
  - a) *Suboptimal*: meant that a woman received less than three doses of SP during pregnancy
  - b) **Optimal**: if the recommended three or more SP doses were taken during pregnancy

Where a respondent had an ANC card, utilization of IPTp-SP was validated from her records.

18. Directly Observed Therapy (DOT); respondent's self-reported account of compliance to administration of SP under the direct supervision of a health worker (at least for one dose).



# **CHAPTER 2**

# LITERATURE REVIEW

#### 2.1. Malaria definition

According to the WHO, malaria is defined as a life-threatening infectious disease that manifests with a variety of symptoms; ranging from very mild symptoms or absent (uncomplicated) to severe disease (complicated) (World Health Organization, 2017b). While the condition is deadly in the absence of case management interventions, it is both preventable and curable (President's Malaria Initiative, 2017).

# 2.2. Historical background

In the annals of human history, malaria infection occupies a distinct place (Institute of Medicine, 2004). Dating back to antiquity, the disease is ranked among the worst sicknesses to plague humankind with a major impact on world history. For centuries, it has caused the tragic loss of countless lives and robbed families and nations of their livelihoods, placing humanity in a vicious cycle of ill health and poverty (Roll Back Malaria Partnership, 2008).

Archaeological evidence from artifacts and ancient writings from early civilization in Mesopotamia (corresponding to present day's Iraq largely, as well as part of modernday Iran, Turkey and Syria). There is suggestive proof of malaria outbreaks in this region with the disease commonly known as the 'deadly periodic fevers' (Breman et al., 2006). Researchers in the late 1980s detected the malaria antigen from ancient grave sites in Egypt which date back to the year 3200 BC (Miller et al., 1994). In India, evidence from writings between 1500 and 800 BC make reference to malaria as the 'king of diseases'. Around the year 270 BC, a Chinese traditional medicine practitioner linked occurrence of fevers with spleen enlargement (common in malaria cases). He also attributed the three commonest signs of malaria to corresponding demonic attacks; (a). Headache – demon carrying a hammer; (b). Chills – demon with a bucket of water and (c). Fevers – demon holding a stove (Bruce-Chwatt LJ, 1988). Apart from causing high mortality, the infection also contributed to the socioeconomic and political landscape of the world (Institute of Medicine, 2004). It is reported that the first malaria outbreak in Rome during the first century was an important turning point in the history of Europe. The disease is believed to have originated from the African rain forest, through the Nile river, the Mediterranean Sea and then spread to Greece. From there, the Greek merchants carried the infection with them to Italy (Karlen A, 1995). In most European towns, located in marshy regions and usually crowded settlements, malaria outbreaks were common, leading to chronic illnesses and rendering the inhabitants weak and unproductive. Some schools of thought among historians have speculated that frequent malaria attacks may have contributed to the downfall of Rome. It is also reported that one of the worst malaria epidemics in 79 AD plagued and forced farmers to abandon their villages along the marshy and fertile farmlands (Cartwright F, 1991).

All this while, malaria was believed to be restricted to low-lying, swampy and humid valleys and was commonly known as the 'Roman fever'. It was also common belief among the people that the disease was caused by miasma (evil vapors) which inspired the name *mal'aria* (Latin word for bad air) (Jarcho, 1984). In 1880, Charles Louis Alphonse Laveran (1845 - 1922), became the first person to make associations between malaria and 'germs' (parasites). The connection between malaria infection and mosquitoes (vectors) only became apparent in 1897 through the work of Ronald Ross (1857 - 1932) who discovered the mosquito stages of malaria the parasite (Sherman IW, 1998).

### 2.3. Public health importance

Malaria remains a nightmare of life for billions of people resident in tropical regions. Each year, malaria kills an estimated 429,000 people worldwide with the sub-Saharan Africa region contributing significantly to this death toll (World Health Organisation, 2016c). Pregnant women and under-five children are the two most-at-risk groups and the disease also increases children's risk of dying from pneumonia and diarrhea (World Health Organisation, 2016c).

#### 2.4. Malaria vectors and parasites

Among humans, the disease is reported to be caused by five distinct species of a parasitic protozoans from the *Plasmodium* genus endemic in different areas, namely: Plasmodium falciparum, P. vivax, P. ovale, P. malariae and the most recently discovered P. knowlesi (Singh & Daneshvar, 2013; White, 2008). The disease is vectorborne disease and parasites are transmitted to human hosts through the infective bites of female mosquitoes of the genus Anopheles (An). A diverse group of anophelines (between 30 - 40 species) serve as vectors of the human infection. In order to be effective, the vector has to satisfy several physiological, behavioral, and ecological traits (National Institute of Allergy and Infectious Diseases, 2016). The primary vectors - An. gambiae and An. funestus, are mostly anthropophilic meaning that they feed on human blood and therefore, are the most efficient vectors in the world (Centers for Disease Control and Prevention, 2017). The female anophelines need blood meals for development and maturation of their eggs. The process of obtaining a blood meal provides a perfect pathway between the mosquito and human hosts in the development and maturation of the parasite (World Health Organisation, 2012a). In order to successfully complete its life cycle, the mosquito stages of the parasite (transition from gametocyte to sporozoite stages) is reliant on several factors. Suitable humidity levels and temperatures accelerate the growth of the parasite inside the mosquito host. The other requirement is the lifespan of the anopheline to allow the parasite to complete the life cycle stages within the mosquito host (Centers for Disease Control and Prevention, 2017).

In Malawi, the predominant vectors are *An. funestus* and *An. gambiae* and the majority (>90%) of all malaria cases are attributed to infection due *P. falciparum*. Other less common (<5%) parasite species including *P. ovale and P. malariae* have been reported but usually as joint infections with *P. falciparum* (Lindblade et al., 2015; Mathanga et al., 2015).

#### 2.5. Malaria in pregnancy

In areas with stable malaria transmission, under-five children and pregnant women are the vulnerable populations of malaria infection which may lead to death (World Health Organisation, 2016c). Globally, up to 125 million pregnancies are reported in malaria endemic regions every year (Malaria in Pregnancy Consortium, 2011). About 85% of these pregnant women come from the sub-Saharan Africa region and are therefore predisposed to the negative consequences of malaria (Dellicour, Tatem, Guerra, Snow, & ter Kuile, 2010).

During the first decade of life, a person's repeated exposure to malaria infections leads to the development of a reasonable degree of acquired immunity. However, women, especially primigravid, frequently regain vulnerability to malaria during pregnancy manifested by high prevalence and concentration of parasitaemia (World Health Organisation, 2004). Malaria in pregnancy (MiP) poses an enormous public health challenge and often leads to a variety of adverse consequences for the mother, her fetus and newborn (Steketee, Nahlen, Parise, & Menendez, 2001). Evidence from recent systematic reviews and meta-analyses of several trials have consistently established linkages between MiP with occurrence of severe maternal malaria, placental accumulation of parasites, impaired fetal growth and low birth weight (Eisele et al., 2012; Kayentao et al., 2013). In addition, pregnant women in malarious regions are faced with adverse events such as abortion and premature delivery (Guyatt & Snow, 2001; McGready et al., 2012; Menendez et al., 2010). These adverse consequences are

attributable to the sequestration of malaria parasites in the placenta, resulting into compromised trans-placental flow of nutrients from the mother to her fetus. This impedes fetal growth and development resulting in low birth weight (LBW) subsequently increasing the neonatal, infant and childhood mortality rates (Kayentao et al., 2013; McGready et al., 2012; Steketee et al., 2001).

Among the various contributors of neonatal mortality, LBW is acknowledged as the principal risk factor and therefore contributes significantly to infant mortality (Guyatt & Snow, 2004). In malaria-endemic countries of sub-Saharan Africa, an estimated 11% of all neonatal mortality, totaling 200,000 per year, is related to LBW induced by MiP (Guyatt & Snow, 2001, 2004; Steketee et al., 2001). On the other hand, severe malaria contributes to approximately 10% of maternal deaths, implying that approximately 25,000 maternal deaths could be averted every year through effective control of MiP (Malaria in Pregnancy Consortium, 2011).

#### 2.6. Interventions to reduce Malaria in Pregnancy

MiP remains a priority concern in Malawi and the reduction of the associated adverse impacts of maternal and child health outcomes is dependent on the successful prevention of new infections and clearance of the existing parasitaemia from known cases (Ministry of Health, 2014). In order to achieve this goal, the government of Malawi with support from partners such as the WHO, Global Fund, President's Malaria Initiative (PMI) and UNICEF, has committed to investing resources and efforts to scale up malaria interventions (Ministry of Health, 2017c).

Currently, the National Malaria Control Program (NMCP) under the Ministry of Health (MoH) continues to deliver cost-effective and proven strategies on a long-term, sustainable basis in order to reduce the country's disease burden that will culminate into the pre-elimination and eventually eradication of the condition (Ministry of Health, 2017b). With the collaborative efforts, significant progress to date has been made, for

example, the country has registered a 48% reduction on all-cause mortality rate attributable to malaria among under-five children between 2004 and 2017.

Like many other malaria endemic countries in Africa, Malawi is implementing the recommended three-pronged approach to reduce the disease burden: promoting the use of long-lasting insecticide treated nets (LLINs), prompt and effective case management

of malaria cases and IPTp-SP in pregnancy (Ministry of Health, 2014; World Health Organisation, 2013)

#### 2.6.1. Long lasting insecticide treated nets

The current malaria policy in Malawi advances the call for universal coverage of LLINs through mass distribution campaigns as part of an integrated vector management strategy (Ministry of Health, 2017c). Cognizant of the lifesaving benefits of this commodity; the vulnerability of pregnant women (and under-five children) and need to maintain high LLINs coverage, the government integrated routine distribution of LLINs in all maternal and child health programs (Ministry of Health, 2017b).

#### 2.6.2. Case management of malaria cases

In aligning with its objective of ending the malaria scourge, the Malawi government has also committed to scale up timely diagnosis and management of cases. This is the most effective way to prevent uncomplicated cases of malaria from developing into severe disease which can lead to death (World Health Organisation, 2010). In Malawi, management of malaria cases is done based on the WHO recommendations with artemisinin-based combination therapy (ACT) as the first line drug (Ministry of Health, 2017b). The majority of malaria patients (70%) who seek treatment from public health facilities are given ACTs (World Health Organisation, 2016c).

#### 2.6.3. Intermittent preventive treatment during pregnancy

IPTp-SP refers to the routine provision of a therapeutic dose of an antimalarial drug to a pregnant woman during a scheduled ANC visit. Currently, the WHO recommends SP as the drug for IPTp-SP in sub-Saharan African regions with stable transmission of malaria caused by *P. falciparum*, and where parasite resistance to SP is low (World Health Organisation, 2013). Findings from recent trials show that efficacious levels for SP are still high and the drug's safety profile is still good during pregnancy (World Health Organisation, 2012b). Thus, the drug is well suited for IPTp-SP programming because it is administered as a single dose treatment using the directly observation therapy (DOT). This makes it fairly easy to monitor utilization of IPTp-SP among pregnant women as well as providing accurate IPTp-SP coverage data (World Health Organisation, 2013).

Malawi was the first country to implement the IPTp-SP program in 1993 after successful trials showed the efficacy of using SP for prevention of MiP (Mwendera et al., 2017). In 2012, the WHO revised the IPTp-SP policy following research evidence that benefits derived from administration of SP to pregnant women were dose specific (World Health Organisation, 2012b). In analyzing the existing evidence, a WHO taskforce reviewed the findings from seven trials that evaluated the effectiveness of IPTp-SP (World Health Organisation, 2013). The findings showed that administration of a minimum of three doses of IPTp-SP had a significant effect in improving maternal and fetal outcomes (less placental malaria, less low birth weight and increased mean birth weight) as opposed to administration of two doses (Kayentao et al., 2013).

In the old policy, the first dose was scheduled to be provided very early in the second trimester of gestation during a scheduled ANC visit after 'quickening' (first felt movement of the fetus occurring between 16th and 22nd week of gestation). The second dose was administered early in the third trimester between week 28 and 34 of gestation (World Health Organisation, 2002). The revised policy calls upon countries

implementing the IPTp-SP program to move from provision of the initial two-dose regimen to every pregnant woman to the revised three-dose plan to achieve efficacious results (World Health Organisation, 2013).

Thus, all pregnant women should take an SP dose at each scheduled ANC visit with the first dose administered as early as possible during the second trimester and subsequent doses administered at monthly intervals until the time of delivery (World Health Organisation, 2013) without any major safety concerns (Peters P.J, 2007). In the revised

IPTp-SP policy, the WHO further recommends provision of a minimum of three SP doses during each pregnancy and highlights the importance of integrating IPTp-SP with initiatives for promoting ANC services (World Health Organisation, 2013). Following this policy revision, Malawi adapted the updated IPTp-SP guidelines in 2013 (Mwendera et al., 2017).

Although a few African countries have attained relatively higher uptake of optimal IPTp-SP, such achievements have remained elusive in Malawi. With the recent estimate of 30% coverage of at least three SP doses for IPTp-SP, the country is nowhere near the realization of the ambitious 80% target set by African Heads of States during the Abuja declaration (African Union, 2001; National Statistical Office & ICF, 2017). However, the situation is not entirely hopeless as the percentage of eligible women reporting receipt of at least one dose of IPTp-SP rose from 60.4% in 2010 to 89% in

2016 while estimated 63% received a minimum of two or more doses during the same period (Ministry of Health, 2017b).

## 2.6.4. Sulphadoxine pyrimethamine

SP, commonly identified by its brand name "Fansidar", is a combination medication containing two active ingredients: sulphadoxine and pyrimethamine. Due to increasing parasite resistance across Africa, the drug's therapeutic efficacy profile for case management declined. In accordance with WHO guidelines, SP was replaced by a new regimen of artemisinin combination therapy as the drug of choice for treatment. Currently, the drug is widely used across endemic African countries as one of the pillars

of national malaria control programmes. Randomized, controlled trials have demonstrated that, IPTp-SP still remains an effective approach in reducing the burden of pregnancy-related malaria which often presents as an asymptomatic infection (Peters P.J, 2007; World Health Organisation, 2017). For this prophylactic purposes, the WHO recommends that a curative dose of the drug be orally administered at least three times to each pregnant woman attending routine ANC visits using (World Health Organisation, 2013). A pregnant woman receives three tablets of SP as a single dose, with each pill having a concentration of 500 mg sulphadoxine and 25 mg pyrimethamine. The first dose is given at 16 weeks of gestation and subsequent doses spaced at least one month apart (World Health Organisation, 2017). The guidelines further state that SP should not be prescribed alongside cotrimoxazole due to their redundant functions and worsening adverse reactions as a result of this synergistic interaction. Therefore, IPTp-SP should not be given to pregnant women living with HIV/AIDS who are on cotrimoxazole prophylaxis (Ministry of Health, 2014; World Health Organisation, 2013). Although only a few pharmaceutical products can be certified as being completely safe for administration during pregnancy, IPTp-SP has a desirable safety profile (Peters P.J, 2007). However, along with its intended prophylactic functions, SP may cause uncommon, minor side effects among such as mild fever, nausea and vomiting. This is the body's normal way of reacting to the medicine not warranting medical attention, nevertheless, pregnant women are advised to consult a health worker if the reactions persist. In very rare and extreme cases, the drug has been reported to cause severe adverse events among pregnant women such as depression, nervousness, lower abdominal/back pain, change in amount of urine, bloody/painful urination, persistent nausea/vomiting (FDA, 2018). Although this is not exhaustive list of severe adverse events, any of these should be promptly reported to a healthcare professional.

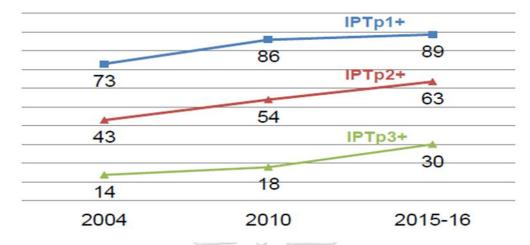


Figure 4: Trends in IPTp-SP utilization in Malawi (National Statistical Office & ICF, 2017)

In a bid to further improve uptake of IPTp-SP, the Ministry of Health (MoH), with support from the President's Malaria Initiative (PMI), is currently conducting operational research studies to evaluate the feasibility of improving IPTp-SP coverage through community-based distribution of SP (President's Malaria Initiative, 2017). Although this strategy has the potential effect of improving the coverage indicators, there are fears and concerns that it might negatively affect ANC attendance among pregnant women (Msyamboza et al., 2009). Findings from such studies can broaden the horizon of the available evidence on the effectiveness of using this approach and can be used to inform policy development on IPTp-SP (Mwendera et al., 2016).

ฬาลงกรณมหาวทยาลย

# 2.6.5. Financing for interventions

In its efforts to scale up the coverage of interventions, the government of Malawi with partners have embraced the ambitious possibility of malaria elimination and eradication. The country's progress in the fighting malaria since 2000 has been truly remarkable. The collaborative efforts and the investments from different stakeholders have been central pillars in realizing these gains. Figure 5 shows budgetary support towards malaria prevention and control interventions

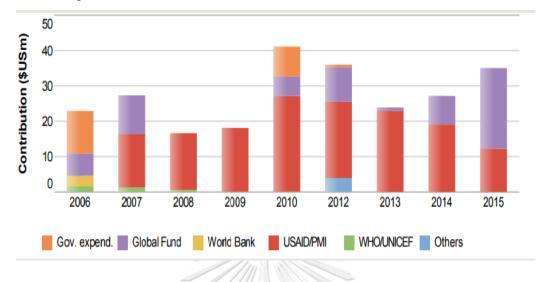


Figure 5: Expenditure and funding sources for malaria interventions in Malawi(World Health Organization, 2017a).

#### 2.7. Health care delivery system in Malawi

Public provision of health care is enshrined in the republican constitution which states that the State is obliged "to provide adequate health care, commensurate with the health needs of Malawian society and international standards of health care" (Parliament of Malawi, 1994). The geographic coverage of health services in Malawi is such that 76% of the population live within 8 km radius of a functioning healthcare facility. The sector has three distinct segments: public, private not for profit and private for profit (Ministry of Health, 2017c). The public health sector is the largest provider covering over 65% of the population and is financed by taxes and donor support. It offers free services at the point of use and includes all facilities under the MoH and other government departments or statutory corporations. The private not-for-profit sector is dominated by faith-based organizations with the Christian Health Association of Malawi (CHAM) serving up to 29% of the country's population. The services they offer are heavily subsidized and are deliberately targeted at poor people located in rural areas (Ministry of Health & ICF International, 2014).

As a way of further improving coverage and access to essential health services, the government has a contractual agreement with CHAM through the establishment of service level agreements. Under this memorandum of understanding, the CHAM facilities receive budgetary support from the public health sector to provide free

maternal and child health services to the community. This plan aims to promote equity in coverage and access of healthcare while upholding financial risk protection (Ministry of Health, 2017c). The third sector, private-for-profit health is rapidly growing, however, most of its service provision is mainly concentrated in the large urban centres. The country's health system is split into four levels of service provision (community, primary, secondary and tertiary) linked to each other through an established referral system. Under the de-centralization act, the first three levels fall under the jurisdiction of district councils under the leadership of a District Commissioner. At district level, health service delivery is managed by a District Health Management Team (DHMT) (Ministry of Health, 2017c; Ministry of Health & ICF International, 2014). Delivery of health services in the district is further demarcated into health zones or supervision areas comprising of a number of clustered health facilities in a specified geographic location and serving a population living within a defined catchment area (Ministry of Health, 2017c).

At the community and primary level, services are delivered through community initiatives, health posts, dispensaries, maternity clinics, health centres and community and rural hospitals. Service provision at this level includes community-based cadres such as health surveillance assistants, village health committees and other volunteers. The secondary level is comprised of referral facilities (hospitals) for the primary level facilities and offer both inpatient and outpatient services for their target populations. Finally, central hospitals constitute the tertiary level, providing specialist referral services for their respective regions. In addition, these central hospitals offer professional training, conduct research and provide support to district level service delivery (Ministry of Health & ICF International, 2014).

Despite progress made towards retention of the already scarce health workforce, staffing inadequacies in terms of both numbers and competencies exist and challenges towards increasing the patient-to-health worker ratio are apparent (Ministry of Health & ICF International, 2014).

Similarly, in the face of finite resources, essential supplies and commodities for malaria control are a major stumbling block for efficient service delivery in the public health sector in Malawi (Ministry of Health, 2017c). Unfortunately, this situation means that health facilities in the country face intermittent stock-outs of some essential medicines.

Worse still, the health financing in the country is largely dependent on donor financing mechanisms and often leads to insufficiencies in meeting the increasing demand for health services (Ministry of Health, 2017c).

#### 2.8. Antenatal care in the context of Malawi

The successful delivery of IPTp-SP is heavily reliant on the coverage of focused ANC services among pregnant women (World Health Organisation, 2013). For each pregnancy, the WHO recommends that a woman should attend a minimum of four focused ANC sessions (World Health Organisation, 2002). ANC facilities offer pregnant women with platform for delivery of an integrated range of services that may improve their health outcomes and that of their infants (Holtz et al., 2004). For instance, ANC clinic visits can be used to inform women and their partners about potential risks during pregnancy which can improve uptake of the available services (World Health Organisation, 2002).

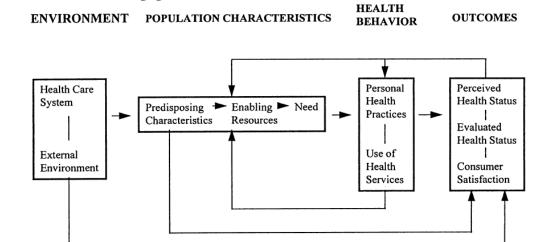
Similarly, receipt of ANC can result in reduction of MiP cases because it acts as a critical entry point for effective delivery and utilization of IPTp-SP (Ministry of Health & ICF International, 2014). For effective delivery and in order to increase coverage of optimal IPTp-SP uptake for maximum therapeutic benefits, pregnant women ought to receive ANC following the recommended schedule (Holtz et al., 2004). IPTp-SP produces the best results when administered at a time when the fetal growth is occurring at its highest velocity (16th - 24th week) as this helps to reduce placental parasitaemia, fetal growth reduction and the resultant low birth weight (Guyatt & Snow, 2004; Kayentao et al., 2013). Therefore, the first ANC visit should be initiated early in the first trimester of gestation and the subsequent visits scheduled at monthly intervals (World Health Organisation, 2002). Late initiation of first ANC visit has an additional bearing on the uptake of IPTp-SP services as delivery of the first SP dose is delayed and when combined with receipt of fewer ANC visits, the woman has insufficient opportunities to receive the required subsequent SP doses (Hill et al., 2013; Ministry of Health, 2014). This entails that the woman only gains partial protection and may still be at risk of the negative effects of MiP (Kayentao et al., 2013).

Based on WHO recommendations and domestic policies, expectant mothers in Malawi are encouraged to receive four ANC clinic sessions which are offered for free in government and CHAM facilities (Ministry of Health, 2017c). Service provision in ANC facilities is mostly carried out by nurses or midwives (79%) while 14% is provided by clinical staff (medical doctors, clinical officers and medical assistants). Findings from a national survey (National Statistical Office, 2015) show that although ANC coverage for the first visit is very high (96%), this figure significantly drops to 45% for women who are able to attend the recommended four visits. Similarly, the reported 20% proportion of women who are initiated on ANC within the first trimester of gestation is unimpressive and is a growing concern.

#### 2.9. Andersen's Behavioral Model of Healthcare Utilization

The study will attempt to identify determinants of IPTp-SP uptake in Lilongwe. In order to achieve this, a behavioral model developed by Ronald M. Andersen to identify and explain predictive factors influencing healthcare utilization among different groups of people will be adopted. This model has been deployed extensively in service utilization studies and suggests that care seeking is a function of three main components: (1) predisposing factors (demographic and socioeconomic characteristics that support or impede clients to utilize services), (2). enabling factors (include logistical elements that influence access to health services) such as the individual's income, health insurance status, and access to a source of regular care) and (3). patient needs which are basically the direct reason why people use health service e.g. severity of illness (Andersen, 1995). The extent to which this model can either explain or predict use of services has been an ongoing debate among health behavior experts, with some arguing that predisposing factors might be influenced by an external cause while enabling resources though necessary may not be sufficient reason. Apart from the presence of predisposing and enabling factors, an individual should perceive illness or risk of ill health as a need for the utilization of health services. Perceived health includes a varied scope such as quality of life, activities of daily living and other psychosocial variables as predictors of care-seeking behavior (Jahangir, Irazola, & Rubinstein, 2012).

Figure 6: Andersen's Behavioral Model of Health Care Utilization (Andersen, 1995).



Using a modified theoretical framework, the study will assess the determinants of IPTp-SP utilization among mothers of under-one children who might or might not have utilized the service during their recent most pregnancy. The dependent variable 'use of health services' will be the utilization of IPTp-SP while respondent's sociodemographic characteristics and knowledge will form part of the independent variables. Additionally, attendance of ANC services, distance to nearest facility, transportation costs, exposure to malaria (IPTp-SP) information, counselling on IPTp-SP, directly observed therapy, health staff attitude, waiting time to receive care will all be independent variables. The respondents' perceptions relating to susceptibility, severity, risks of MiP and perceived benefits of using IPTp-SP will be included on the list of need factors as the third level of independent variables.

#### 2.10. Previous research

There is evidence from previous studies on the association between various determinants and utilization of maternal health services. Interestingly, different studies conducted in different settings have reported conflicting findings suggesting that the variables are dynamic and context specific. It is therefore imperative to identify potential influencing factors to the low utilization of IPTp-SP during pregnancy especially among rural women. With reference to the conceptual framework informed by the Andersen's model on service utilization, this study looks at the various independent variables as potential barriers or facilitators that influence the dependent

variable (utilization of IPTp-SP for prevention of malaria during pregnancy). The independent variables can be presented in the following categories: general characteristics, knowledge and attitudes on malaria and IPTp-SP, access to services, availability of services, client satisfaction, perceived susceptibility and severity to MiP and perceived benefits of IPTp-SP.

#### 2.11. Predisposing factors

Several social and demographic factors associated with utilization of IPTp-SP have been discussed in previous studies conducted in sub-Sahara Africa. These include age, marital status, educational level, delayed ANC initiation, attitudes towards IPTp-SP (Hill et al., 2013; Hill & Kazembe, 2006; G. Mubyazi, Bloch, Kamugisha, Kitua, & Ijumba, 2005), multi-gravidity (Holtz et al., 2004), inadequate knowledge on adverse consequences of MiP (Nganda, Drakeley, Reyburn, & Marchant, 2004). In contrast though, other publications such as a study in Tanzania established that sociodemographic characteristics such as age, educational level, marital status and occupation were not predictive of utilization of IPTp-SP (Marchant et al., 2008). Perceptions of pregnant women relating to susceptibility and severity of MiP as well as potential benefits for taking SP have also been identified as determinants of IPTp-SP utilization (Hill et al., 2013; Pell et al., 2011).

# 2.11.1. Maternal age จุฬาลงกรณ์มหาวิทยาลัย

Maternal age is an important determinant of service utilization, albeit in a complex fashion. Different studies have reported inconsistent associations between age and utilization of maternal health services. Studies established that service uptake tends to drop with age; with women older than 35 years old being less likely to access the services than women below the age of 20 years (Hill et al., 2013). This finding is consistent with results from a secondary analysis of data from household surveys conducted in six districts in Tanzania. This study predicted that women below the age of 20 years utilized maternal health services from the ANC clinic significantly more compared to women in the middle age bracket of 20 - 34 years (Exavery et al., 2014). Elsewhere, it has also been observed that women 35 years and older will usually delay or entirely neglect ANC because they feel accustomed to pregnancy and childbirth from

previous experiences (Simkhada B, Teijlingen ER van, Porter M, & Simkhada P, 2008). However, in a systematic review on factors affecting ANC utilization in Africa, it was reported that pregnant adolescent girls will attempt to conceal their pregnancy from the public and delay initiation of ANC (Simkhada B et al., 2008). This finding is echoed by a study in Malawi which showed that 25% of the women between the age of 15 - 24 years reported low uptake of IPTp-SP (AOR 1.98 95% CI 1.42–2.13) in comparison with 20% (25 - 34 years) and 19% for older women aged and 35-49 years (Odjidja & Duric, 2017). In a qualitative study from Uganda which explored perceptions on health-seeking practices for malaria prevention found that pregnant adolescent girls were less likely to utilize the existing health services. Upon realization that they are pregnant, these girls will be hesitant to go for ANC as they explore a decision to go for abortion before their parents and community become aware of their pregnancy. The fear of social reprimands including dismissal from school when they are recognized as being pregnant drives them away from accessing healthcare services (Mbonye AK, Neema S, & Magnussen P, 2006b).

#### 2.11.2. Marital status

Marital status has been reported to be a strong predictor of health service utilization among women due to gender relations and dynamics of in-household decision-making (Mbonye AK et al., 2006b). The prevailing dynamics of decision-making at household level can either enable or impede a woman's ability to access the integrated health services offered at ANC including MiP interventions. For instance, in Uganda and Kenya, husbands are reported to be in control of household resources and ultimately hold exclusive privileges as decision makers. As a result, the decisions they make have a direct influence on care seeking practices of their spouses or whether they are able to purchase LLINs for malaria control (Chuma, Okungu, Ntwiga, & Molyneux, 2010; Mbonye, Neema, & Magnussen, 2005). This finding is also reflected in the echoed by findings of studies from Tanzania revealing that married women reported difficulties related to getting permission from their partners to seek care at health facilities, and consequently had lower rates of service utilization (Exavery et al., 2014).

#### 2.11.3. Education

Previous studies have suggested that formal maternal education is one of the most potent determinant for utilization of health services (Exavery et al., 2014; Lam, Broaddus, & Surkan, 2013). In a clinical trial conducted in the United States, the level of education attained by an individual was reported to be predictive of health care utilization, even after controlling for confounders like income, gender and health insurance (Gudleski et al., 2017). In a study conducted in Nigeria, the level of maternal education was found to be positively associated with a woman's choice of delivering with the help of skilled birth attendants in an institution (Ikeako, Onah, & Iloabachie, 2006). Women with high education will most likely have a better understanding of health problems, are more familiar with existing resources and services and are therefore more likely to use healthcare services to maintain their health (Every Woman Every Child, 2015; Simkhada B et al., 2008). A systematic review of the literature of 28 studies found that education had the strongest association on ANC attendance; women with higher education were more likely to begin attending ANC within the first trimester and continue to receive the recommended four ANC visits (Simkhada B et al., 2008). As such, they were more likely to receive the required number of IPTp-SP doses (World Health Organisation, 2013). Contrary to these findings, however, a random telephone survey in the US observed that women who attained less than high (secondary) school education had better odds of using health services for the treatment of mental health compared to women with tertiary education (Satvinder S. Dhingra, Matthew Zack, Tara Strine, William S. Pearson, & Lina Balluz 2010).

#### 2.11.4. Occupation status

Whether a pregnant woman is employed or not can have an effect on her health seeking behavior. A Tanzanian study on predictors of IPTp-SP demonstrated that utilization was lower amongst respondents in the self-employed (30.4 %) category than the employed group which scored 41.7% (p < 0.001) (Stephen M. Kibusi, Eunice Kimunai, & Courtney S. Hines, 2015). Results from a randomized controlled trial to assess the adherence to mammography showed that although the employment status was different between the two intervention groups and one control group, women who were employed reported having less time available to get a mammogram, both at baseline

and follow-up, a barrier which may have prevented them from receiving a mammogram (Gathirua-Mwangi et al., 2016). Another study conducted in Ethiopia that assessed caregivers' care seeking practices for their under-five children showed that occupation (housewife) was predictive of improved access to treatment services although it was not statistically significant (COR = 2.02, 95% CI = 0.81 - 5.01) (Mitiku & Assefa, 2017).

#### 2.11.5. Gravidity and parity

Women who are pregnant for the first time (primigravidae) are considered to be at the greatest risk to the effects of pregnancy-associated malaria (Rogerson et al., 2000). Compared to other sub-groups of pregnant women receiving IPTp-SP, primigravid mothers are the least protected in terms of utilization of the intervention (Harry et al., 2007). According to a meta-analysis of studies from sub Saharan Africa assessing factors affecting delivery and uptake of IPTp-SP services, there was an association between primigravidity and receipt of IPTp-SP compared to women who reported having previous live births (multi-gravidity), with significant variations among studies (Hill J, Hoyt J, et al., 2013).

Parity is reported to have a statistically significant negative effect on attendance of ANC and ultimately uptake of IPTp-SP services. In a systematic review of literature from developing countries, it was reported that women of higher parity underutilize maternal health services whilst women who are pregnant for their first time possess better care seeking practices (Simkhada B et al., 2008). Because pregnancy is a new experience, primigravid women are nervous with the physiological changes due to fetal development and this may improve their care seeking behaviors (van Eijk et al., 2013; World Health Organisation, 2002). These findings are consistent with a study in Tanzania that utilized the country's malaria indicator survey to compare respondents' uptake of IPTp-SP by the number of children they had. Up to 58% of participants without a child took the optimal number of SP doses; the uppermost among all groups (p < 0.001). Surprisingly, mothers with at least three children reported the lowest utilization with a coverage of only 24% for the recommended doses (Stephen M. Kibusi et al., 2015). Moreover, undesirable experiences from previous pregnancies and birth outcomes can act as lessons learnt among higher parity women and can therefore

influence care seeking behaviors (Hill et al., 2013). In contrast, multi-gravid women are less likely to use IPTp-SP because they perceive themselves as being at a reduced risk of pregnancy-related complications than their primigravid counterparts (Simkhada B et al., 2008).

# 2.11.6. Knowledge about malaria and intermittent preventive treatment during pregnancy

Studies from different countries in Africa have discussed the effect of knowledge about malaria and the eventual utilization of related interventions. In Malawi, although the majority of women respondents linked mosquito bites with occurrence of malaria, there were other causal explanations such as changing weather, being soaked in rain, eating cold and/or unhygienic food as well as witchcraft were also mentioned (Ameh et al., 2016; Exavery et al., 2014; Launiala & Kulmala, 2006; G. Mubyazi et al., 2005). Knowledge of signs, symptoms and complications can influence a pregnant woman's decision to seek care. In a study from Malawi, most pregnant women reported experiencing malaria-like symptoms, particularly fever, headache and chills. The manner in which the women perceive and interpret such symptoms is of particular public health interest because it influences a woman's decision to seek care (Launiala & Kulmala, 2006). In East Africa, over 90% of the women in cross sectional studies were familiar with SP as the drug for IPTp-SP and 77.2% were aware of the benefits of taking SP. Conversely, up to 70% of the respondents were not aware about the scheduling or timing, frequency and dosing for IPT resulting in low utilization of IPTp-SP (Tarimo, 2007). Findings from two different studies in Ghana revealed that knowledge on IPTp-SP, such as the timing and scheduling of IPTp-SP and the consequences of MiP, was a determinant of IPTp-SP receipt. Women with good level of knowledge were more likely to return for subsequent SP doses which eventually determined the number of doses received (Ayiisi Evans A., 2017; Stephen et al., 2016).

# 2.11.7. Attitudes towards intermittent preventive treatment during pregnancy

A person's attitudes towards certain services can influence whether or not they will be willing to utilize them. A desirable attitude refers to an individual's positive valuation of an intervention, practice or related construct (Roll Back Malaria, 2014). In Malawi, for example, there is a negative attitude associated with targeted interventions such as

IPTp-SP with the community suspecting it is a deliberate ploy by government agencies to minimize population growth (Launiala A & Honkasalo, 2007; Launiala & Kulmala, 2006) These fears were cited in a study from Kenya where respondents expressed fears with the nature in which programs are targeted at specific population groups, mainly children and pregnant women (Chuma et al., 2010). An exploratory study on use of SP in Uganda revealed a belief that the drug was too 'strong' for pregnant women and can cause abortions and defects in fetal development (Mbonye AK, Neema S, & Magnussen P, 2006a). The successful modification and reinforcement of such attitudes can help to facilitate adoption of desirable behaviors such as uptake of IPTp-SP (Roll Back Malaria, 2014).

#### 2.12. Enabling factors

Enabling factors include logistical elements that influence access to health services such as the individual's income, health insurance status, and access to a source of regular care.

#### 2.12.1. Antenatal care attendance (initiation and frequency)

Studies have shown that in areas where focused ANC coverage is high, it is accompanied by a corresponding increase in IPTp-SP utilization (Hill & Kazembe, 2006). For effective delivery of ANC services, two factors ought to be considered; the gestational age at which a pregnant woman makes her first ANC visit (initiation) and the total number (frequency) of ANC visits she makes (G. Mubyazi et al., 2005; Pell et al., 2011). Both have been linked with uptake of optimal doses of IPTp-SP and could have far fetching consequences on maternal, fetal and neonatal health outcomes (Hill et al., 2013; Pell et al., 2011). In Malawi, pregnant women delay attending ANC with only 20% registering their first visit during the recommended first trimester while the majority (75%) start late between four and seven months (National Statistical Office & ICF, 2017). An ethnographic study in one the country's districts revealed that such delays are fueled by beliefs that revealing an early-stage pregnancy will expose them to the risk of witchcraft from the community. In addition, because miscarriages are common, they have to be certain about the pregnancy before making the long journey to the clinic (Launiala & Honkasalo, 2007). A study conducted in Zambia showed that

gestational age at which a pregnant woman attends her first ANC is significantly associated with achievement of optimal IPTp-SP utilization (Sikambale, Halwindi, & Baboo, 2013). This finding is also supported by a study in Tanzania that found that the timing of the first ANC visit has a significant association with completion of optimal SP doses with respondents who made their first visit late in the third trimester recording the lowermost level of uptake (Stephen M. Kibusi et al., 2015). The explanation for this is that because IPTp-SP is administered at monthly intervals starting from the fourth month of pregnancy, women who are initiated early on ANC are more likely to complete the recommended doses before delivery than women who are initiated late. Similarly, women who attend the recommended four or more ANC visits have a greater chance of receiving the optimal number of doses through their increased interaction with health services delivery platforms (World Health Organisation, 2002, 2013). In contrast though, a secondary analysis of MMIS 2014 and Malawi SPA established that women who made the recommended four ANC visits were less likely to take the recommended doses of IPTp-SP (AOR 1.53 95% CI 1.29-1.82) than those who had fewer visits (Odjidja & Duric, 2017). No reasons were given by the authors for this finding.

# 2.12.2. Distance to nearest facility and travel costs

In most remote areas, long walking distances has been identified as a barrier to utilization of maternal health services. Previous studies have demonstrated that a woman's travel costs and distance to her nearest ANC facility are influencing factors to utilization of IPTp-SP services. Findings from a study conducted in Malawi on care seeking for sick children revealed that caregivers who do not utilize the services cited long distance to the nearest health facility as a major barrier (Chibwana, Mathanga, Chinkhumba, & Campbell, 2009). Similarly, the longest travelling time to the nearest facility offering IPTp-SP and, inadequate transportation modes coupled with high travel fares resulted into high dropout rates from IPTp-SP particularly in rural, hard-to-reach areas (Odjidja & Duric, 2017). In a qualitative study in Malawi among women to explain potential facilitators and barriers to utilization of human papillomavirus vaccination, it was revealed that women who reside close to a health facility were more likely to bring their children to receive the intervention than those caregivers who lived

further away. The study confirmed that walking was reported as the commonest mode of transport with some participants citing up to four hours of walking (the mean was 58 minutes) to get to a nearest facility (Ports, Reddy, & Rameshbabu, 2013). While distance and travel costs can have a significant influence on an individual's decision to seek care from a facility (phase 1 delay), they can also contribute to delays caused by the travelling time to reach the nearest facility; phase 2 delay (Stekelenburg, Kyanamina, Mukelabai, Wolffers, & Roosmalen, 2004).

#### 2.12.3. Health education and counselling on malaria in pregnancy

Delivery of information, education and communication in order to create demand for IPTp-SP services can lead to increased uptake of optimal doses of IPTp-SP and eventually improve health outcomes (Holtz et al., 2004; Odjidja & Duric, 2017). Women with adequate exposure to mass media such as the radio are more likely to utilize ANC services (Pell et al., 2011). One of the most important functions for health workers deployed in ANC clinics is to offer health education and counseling services that can significantly improve the health of women and their infants (World Health Organisation, 2002). In Tanzania, counseling women on MiP was found to be the strongest factor influencing receipt of IPTp-SP. Utilization of both optimal and partial IPTp-SP doses was highest among respondents who received counseling on the dangers of MiP as opposed to women who were not counseled, 52% versus 24% and 33% versus 21% respectively (p < 0.001). Women who were , with (Exavery et al., 2014). For the majority of women with optimal service utilization, health workers were cited as their primary and trusted source of health information and they were willing to utilize a particular health service if their health provider recommended it (Hill et al., 2013; Pell et al., 2011).

#### 2.12.4. Adherence to directly observed therapy

As per recommendations from the WHO, administration of IPTp-SP should be done according to the principle of DOT where each pregnant woman takes the SP dose under the watch of health worker. Studies have revealed non-compliance with this practice leading to low utilization of IPTp-SP (Hill et al., 2013). For example, it is reported that pregnant women in Malawi and Nigeria were reluctant to take SP on an empty stomach (Ashwood-Smith, Coombes, Kaimila, Bokosi, & Lungu, 2002; Onoka, Hanson, &

Onwujekwe, 2012). Additionally, in two of the studies from Nigeria that formed part of a systemic review of literature from sub Saharan Africa, it was observed that women from one province were reluctant to take the SP under observation on hygienic grounds, because they were required to share cups for drinking water. In the second province, women did not take SP under DOT but instead had to take the dose home because they needed to eat first or because the health worker advised them to do so. Furthermore, in other settings women are expected to buy SP and/or water for taking SP by DOT which represents an important economic barrier affecting the utilization of IPTp-SP (Hill et al., 2013).

#### 2.12.5. Health worker attitude

In healthcare systems experiencing resource constraints as well as in public health sector settings, poor health worker attitude can represent a major barrier to service delivery and utilization (Hill et al., 2013). Health workers' attitudes and behavior towards clients can be a common deterrent to service utilization by pregnant women. The clients' perspectives on how health workers are discharging their duties is therefore key to understanding the resultant effect on utilization of services (van Eijk et al., 2013). A major finding from a study in Malawi showed that women are rebuked by health providers which contributes to high dropout rates from ANC attendance leading to low uptake of IPTp-SP (Pell et al., 2011; Tolhurst et al., 2008). In Tanzania, pregnant women are reportedly subjected for penalties and fines imposed by health workers if they initiate ANC late in pregnancy. For fear of these fines, some pregnant women opt not come to come to ANC facilities thereby affecting access and utilization of IPTp-SP and other critical services (Mubyazi GM et al., 2010).

#### 2.12.6. Waiting time to receive health services

Uptake of maternal health services can also be affected by the amount of waiting time clients have endure before receiving a service. The long waits are a major contributor to phase three delays which occur because health providers take too long before providing a client with any or adequate services after she arrives at the facility (Stekelenburg et al., 2004). For example, the opening and closing times of health facilities has been mentioned as significant barriers. Women who are subjected to long waiting hours before being offered the service tend to shun away from accessing the

service. The Malawi SPA study reported that long waits before receiving a service at health facilities was the most commonly cited complaint (22%) among clients who participated in random exit interviews across the country (Ministry of Health & ICF International, 2014).

#### 2.13. Need factors

Need factors, which have been shown to account for the majority of the explained variability in physician use, include the individual's perceived health care need and other indicators of their health status. Factors such as self-reported number of symptoms, self-perceived health, number of bed days, restricted activity, and activities of daily living are part of the patient's perceived need of health care (Champion & Skinner CS, 2008; Roll Back Malaria, 2014).

In this study, three interrelated constructs are derived and explored as being predictive of the likelihood that an individual pregnant woman will utilize the recommended service (IPTp-SP): (a). perceived susceptibility of MiP; (b). perceived severity of MiP, and (c). perceived benefits of IPTp-SP. Initially, a pregnant woman should feel susceptible and threatened by malaria infection, with perceived serious consequences. Then, she must be aware of the benefits derived from utilizing IPTp-SP and develop reasonable belief and trust that these said benefits reduce the risks from MiP (Mbonye AK et al., 2006b).

## 2.13.1. Perceived susceptibility to malaria during pregnancy

According to the RBM's SBCC indicator reference guide, perceived susceptibility refers to the belief held by an individual that a particular disease (or threat) can really befall them. It can be measured among people who are at risk in order to evaluate the extent to which they consider themselves vulnerable to developing the disease and it is usually a function of a person's characteristics and their behavior (Roll Back Malaria, 2014). In this case, a pregnant woman who perceives herself as being at risk from malaria will be more likely to seek preventive care than those who have low risk perception (Champion & Skinner CS, 2008). In a cross-sectional study in Ethiopia on care seeking for malaria treatment for under-five children, more than half (56%) of study participants reported low risk perception related to malaria infection (Mitiku &

Assefa, 2017). In their systematic review, Pell and colleagues established that although several studies in different settings viewed pregnant women as one of the vulnerable sub-populations to infection by malaria, their susceptibility was perceived to be lower than that of children. Moreover, in one of the studies under the same systematic review that was conducted in Uganda, the risk of malaria infection was identified as being equal across the population universal amongst all age groups, and pregnant women were not singled out (Pell et al., 2011).

A systematic review of 39 qualitative studies on the barriers to the effective treatment and prevention of malaria in Africa established that 27 out of the 39 articles observed a widespread endorsement of alternative causative mechanisms that do not associate malaria transmission with mosquitoes. Frequently identified causes included weather patterns (excessive cold or heat), dietary aspects (cold or unhygienic food), drinking or bathing in dirty water, witchcraft and spiritual causes (Maslove et al., 2009). This discovery implies that people with such beliefs may possess reduced perceived susceptibility to malaria and may therefore not adhere to the recommended prevention and control behaviors as they do not subscribe to the scientific evidence of the mosquito-based etiology of malaria (Roll Back Malaria, 2014).

# 2.13.2. Perceived severity of malaria during pregnancy

A person's perceived severity refers to feelings attached to the seriousness of a contracting a specific disease or threat and the likely health and socioeconomic consequences if the condition is left unmanaged such as pain, loss of productive time, deformity and even death (Champion & Skinner CS, 2008; Roll Back Malaria, 2014). In a systematic review of qualitative studies to explore social and cultural factors affecting uptake of interventions for MiP, Pell and others found that malaria was ignorantly placed in local disease categories that did not match the biomedical definitions (Pell et al., 2011). For instance, in Malawi, the local name for malaria (*malungo*) basically means some form of common and mild illness (Launiala & Kulmala, 2006). Studies on MiP conducted in rural areas have also shown that some forms of illnesses are normally associated with pregnancy and are therefore overlooked as being potential risks and dangers to a pregnant woman. In another study in rural Malawi, pregnancy was perceived as a vulnerable state which predisposes women to

greater risks of different conditions in general. More particularly, there is a widespread belief that pregnant women are a common target for witchcraft (Launiala A & Honkasalo, 2007).

#### 2.13.3. Perceived benefits of malaria chemoprophylaxis

A person's perceived benefits is a function of susceptibility to a serious health condition and the resultant change in behavior which is largely influenced by the individual's belief that the action they choose to take will bring forth desired benefits of decreasing the threat (Roll Back Malaria, 2014). Even among individuals who perceive MiP as a serious health threat, their attitudes towards certain malaria prevention interventions can influence the utilization of these preventive methods. Apart from improved health outcomes, perceived benefits can also be shaped by socioeconomic features like saving resources that would otherwise be spent on management of ill health and the desire to please family members by seeking the recommended preventive care. Therefore, it follows that it is inadequate for people to just demonstrate the optimal beliefs in vulnerability or susceptibility and severity. In order to take action (in this case to utilize IPTp-SP), they must also be aware of the potential benefits of that recommended health action in minimizing the threat (Champion & Skinner CS, 2008).

In their systematic review, Maslove and colleagues identified bottlenecks contributing to healthcare seeking practices due to perceived benefits or lack of thereof. Some of the barriers to treatment services comprised of the belief that conventional medicines were not efficacious and therefore, people resorted to traditional therapies. These beliefs were motivated by misconceptions that malaria was caused by witchcraft or evil spirits and therefore had to be treated using traditional remedies (Maslove et al., 2009). In previous studies on LLINs and IPTp-SP, low uptake has partly been attributed to community perceptions that chemicals (insecticides) used in LLINs are harmful to pregnant women and unborn children (Hill et al., 2013). The fact that these interventions are also targeted at pregnant women has raised fears that they are strategies designed to check the high fertility rates among the communities (Chuma et al., 2010).

In a couple of studies analyzed by Pell and others, women expressed uncertainty over the prescribed drugs for IPTp-SP, their safety among pregnant women and their effect in preventing MiP. Despite this uncertainty, women who accepted the drugs as safe cited the trust they have in health providers administering IPTp-SP as an enabler. In Sudan, pregnant women did not adhere to chemoprophylaxis using chloroquine (as recommended in the 1990s) owing to inadequate knowledge about the attached benefits coupled with fears about the safety of administering the drug in pregnancy. Furthermore, findings showed that the community regarded SP as harmful during pregnancy, speculating that it can cause miscarriages and other side effects like fever, mouth sores, rashes and itchiness and fatigue, all of which discouraged women from receiving (Pell et al., 2011). In Tanzania, there was an additional barrier as women were reportedly connecting SP with "difficult deliveries as a result of large babies" based on rumors rather than personal experience (G. Mubyazi et al., 2005; Mushi et al., 2008).

## 2.14. Literature relating to methodology

#### 2.14.1. Likert scale

The Likert scale technique was conceived in 1931 by Dr. Rensis Likert, a sociologist at the University of Michigan. He defined this procedure as a tool for the assessing of attitudes and since then researchers in public health and other disciplines have used Likert-type of scaling to describe people's attitudes, perceptions, opinions and their environment. Using this technique, researchers have attempted to calculate constructs which cannot be measured directly by deploying multiple-item scales. The subsequent summated rankings are then used to quantify and categorize the construct(s) under study (Gliem & Gliem, 2003).

This technique uses a set of items, comprised of nearly an equal number of positive and negative statements relating to an attitude or perception, which is administered to a defined group of study participant. They are asked to indicate the extent to which they agree or disagree with each one of the favorable and unfavorable statements (Brooke, 1996).

In most cases, they are advised to select one of five available responses as follows: strongly agree, agree, uncertain, disagree, or strongly disagree. In the end, respondents' responses to the items are summed up and categorized in a way that individuals with the highest scores are rated as having the positive or favorable attitudes while individuals those with the least scores are ranked as possessing unfavorable (negative)

attitudes. Although different studies have made use of different models of scaling that are not consistent with Likert's procedures, they all share the technique's basic logic (Gliem & Gliem, 2003).



## **CHAPTER 3**

# METHODOLOGY

#### 3.1. Study design

This was a facility-based, quantitative, cross sectional study and was conducted in June, 2018.

#### **3.2.** Study population

The study population was women aged 18 - 49 years who are also mothers of underone children. Although national household surveys have previously studied mothers of under-two children aged 15 - 49 years, this study's population was selected to reduce recall bias that may occur due to the long duration between receipt of IPTp-SP and study period. Additionally, the lower age limit was adjusted upwards considering that persons below 18 years cannot legally and independently give consent according the country's laws.

#### 3.3. Sample size

Based on the current WHO recommendations, coverage for optimal IPTp-SP utilization (a minimum of 3 SP doses is recommended or IPT3+ in this study) was used in determining the sample size (World Health Organisation, 2013). From the Malawi DHS 2015/16, an estimated 30% of pregnant women aged 15 - 49 years in the study area reported receipt of IPTp3+, with at least 1 dose being administered during an ANC visit (National Statistical Office & ICF, 2017). The sample size was calculated using the Cochran's formula with 95% confidence level as follows (Cochran, 2007):

$$n = Z \frac{p(1-p)}{d} = \frac{1.96^2 \times 0.3 \times 0.7}{0.05^2} = 323$$

*Where:* n = minimum required sample size; Z = standard normal deviation corresponding to 95% confidence interval, thus Z = 1.96; p = proportion of pregnant

women who reported receipt of IPT3 taken to be 30% and d = the margin of error on p (estimated at 5%, thus d = 0.05).

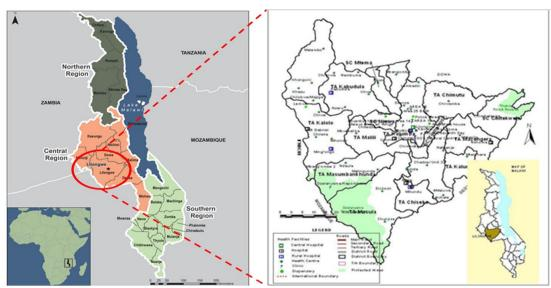
After adjusting for a 10% (n=32) dropout or refusal rate (non-response), a **total of 355 respondents** matching the inclusion criteria were recruited for the study.

#### 3.4. Study Area

This study was conducted in the district of Lilongwe, Malawi's capital, located within the central region. According to projections from the 2008 census, Lilongwe district currently has a total population of 2,588,808, with the highest population density in Malawi(Ministry of Health, 2017a). The proportion of females is 50.6% (1,301,031), with the number of women in the childbearing age bracket and expected pregnancies at 24% and 5%, respectively (National Statistics Office (NSO) & ICF Macro, 2008).

Administratively, the district is demarcated into two sections; the urban and rural section. Therefore, this study focused on Lilongwe rural with 1,573,995 (60.8% of the district's population), and comprising of all areas located outside the city (urban) boundaries. There are no records of similar studies previously done on determinants of IPTp-SP utilization in this area. Like most rural areas in Malawi, the area is mostly agrarian with *Chewa* as the most widely spoken language(Ministry of Health, 2017a). The map for the study area is shown in figure 7.

Figure 7: Maps of Malawi (left) and Lilongwe(Ministry of Health, 2017a; Ministry of Health & ICF International, 2015).



#### 3.5. Sampling technique

A multi-stage cluster sampling technique was used involving selection of supervision areas (SAs), health facilities, and respondents. For this study, Lilongwe district, located in the central region, was purposively selected based on high malaria incidence and low IPTp-SP uptake (National Statistical Office & ICF, 2017). In addition to the abovementioned justification, the rural section of the district was purposively sampled because there is no evidence of similar studies that have previously been conducted.

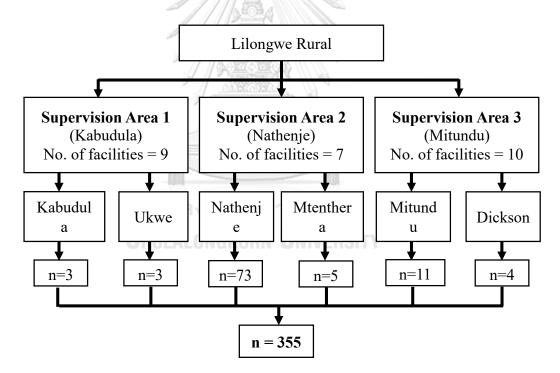
Lilongwe rural has 5 SAs matching the inclusion criteria (entirely located outside Lilongwe city boundary). Three SAs (*Kabudula, Nathenje and Mitundu*) were selected using simple random procedure (Ibrahim et al., 2017). An identification number was assigned to each of the five eligible SAs, and a lottery technique was applied to select 3 SAs for the study. Utilizing the same method, two corresponding health facilities from each sampled zone were selected. The sampling frame comprised of all eligible health facilities that have been offering ANC services continuously for two years prior to the study period (Ayiisi Evans A., 2017). In the end, the following facilities were sampled: *Kabudula, Ukwe, Nathenje, Mtenthera, Mitundu and Dickson.* 

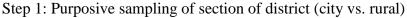
The last stage of sampling involved systematic random selection of eligible women matching the inclusion criteria for the study. In order to minimize selection bias, proportion to size allocations were conducted based catchment population (under-one children) for each health facility. Participants were enrolled into the study primarily through their scheduled clinic visits to access different child health interventions. A systematic random sampling method was employed to select respondents from each participating health facility. A non-replacement balloting technique was used to draw participants from a pool of eligible mothers on any given day of data collection (Margaret Kweku et al., 2017). A sampling frame (x) based on service utilization records for each facility was derived which was be equal to the aggregate number of mothers who accessed a service for an under-one child during the corresponding period in the previous year (2017).

In order to determine women to be enrolled into the study, a simple ballot was conducted in which all eligible mothers randomly picked one piece of paper from a box. Each piece of paper had either 'yes' or 'no' written on it. All women that picked 'yes' papers (y) qualified for enrolment while those that pick 'no' option were be excluded (z). The sample space to be enrolled into the study (y) corresponded to the required number of participants according to the proportionate to size allocation or quota for each day per facility. On the other hand, sample space to be excluded from participation (z) was equivalent to the difference after subtracting the required number of mothers from the sampling frame (Margaret Kweku et al., 2017). A mathematical presentation derived from the process is y = x - z. In a scenario where the number of women was less than or equal to the required number of participants, all eligible women present at the facility were enrolled. The whole sampling process is demonstrated in the figures 8 and 9.

#### 3.5.1. Sampling technique

Figure 8: Multi stage sampling flow chart

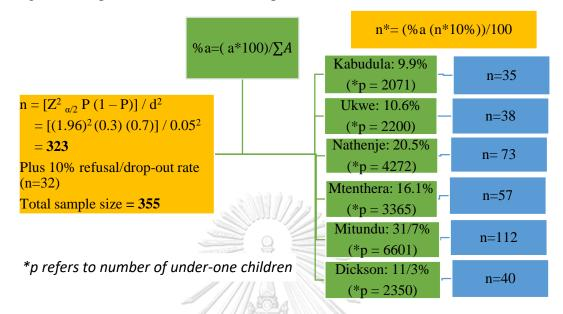




- Step 2: Random sampling of supervision areas (n = 5)
- Step 3: Simple random sampling for health facilities
- Step 4: Proportionate to size and systematic random sampling of respondents

# 3.5.2. Proportionate probability sampling of respondents to health facilities

Figure 9: Proportionate allocation of respondents to selected health facilities



# 3.5.3. Inclusion criteria

To be eligible, all prospective participants had to be aged between 18 - 49 years at the time of the study; and be mothers of children under the age of one year. The integration of IPTp-SP as part of a broader focused ANC platform means that ANC serves as the entry point to IPTp-SP utilization. Thus, respondents should have attended at least one ANC visit during their most recent pregnancy that resulted in a live birth. They were also supposed to be resident within a catchment area of a participant health facility under review.

# 3.5.4. Exclusion criteria

Mothers of infants aged 12 months and below with hearing problems and history of psychiatric disorders that may interfere with their memory and judgement were not eligible to participate in the study. Since the questionnaire was administered in local language (*Chewa*), Mothers who did not consent to enroll in the study and those were unable to communicate using the local *Chewa* language were left out (as the questionnaire was administered using this dialect only).

#### 3.6. Research instrument

For data collection, this study utilized an interviewer administered questionnaire to capture information from each respondent. The tool was initially developed in English by the Principal Investigator (PI). Most of the items were adapted from validated tools that have been widely used in national surveys such as MMIS, MDHS, Malawi Service Provision Assessment (SPA) and RBM's SBCC indicator reference guide. Based on the conceptual framework, the tool had 4 components as follows: Section 1: Predisposing factors; Section 2: Enabling factors; Section 3: Need factors and Section 4: Utilization of IPTp-SP during pregnancy.

#### Section 1: Predisposing factors

This section contains questions on general characteristics about the respondent and they have been split into two parts:

#### a) Part A: General characteristics

There were 8 items in this part on general characteristics of respondents including questions that require to fill in the blanks as well as multiple choice questions with predetermined responses. Variables contained in this part include age, marital status, education level, occupation status and parity. The variables are based on a standardized data collection tool for Demographic and Health Survey (National Statistical Office & ICF, 2017).

#### b) Part B: Health beliefs

This part comprises of two segments; the first had 10 questions (with a total of 25 items) and measured the level of knowledge among the respondents related to malaria (cause, transmission, signs and symptoms and preventive methods including IPTp-SP). The second segment had 9 items (5-point Likert scale) and focused on attitudes which respondents possess towards IPTp-SP as a malaria control intervention.

#### **Section 2: Enabling factors**

In this section, respondents were asked about logistical factors that support or impede health care utilization. The section was divided into 4 parts: ANC attendance (6 questions), utilization of ancillary services to IPTp-SP (8 items), access to IPTp-SP services (3 questions), and client satisfaction (8 items). The first 3 parts were adapted from MMIS, MDHS and (Ministry of Health & ICF International, 2015; National Statistical Office & ICF, 2017), while client satisfaction segment was adapted from the SPA survey (Ministry of Health & ICF International, 2014).

#### **Section 3: Need factors**

This section explores perceptions and comprises of 3 parts with 5-point Likert scale items; perceived susceptibility (6 statements), perceived severity (5 statements) and perceived benefits (5 statements). The items were adapted from the RBM's SBCC malaria indicator reference guide and were modified to suit this study's objectives (Roll Back Malaria, 2014). Each statement was rated using 5 categories (strongly agree; agree; uncertain, disagree and strongly disagree).

#### 3.7. Validity and Reliability

# 3.7.1. Construct validity

The design of the questionnaire corresponds to a conceptual framework as described the Andersen's behavioral model on health care utilization. Furthermore, the operational definitions were informed by literature from similar studies conducted across Africa. The tool mostly comprised of closed-ended questions with a set of coded and pre-determined responses. Data gathered using this type of interview has several benefits such as ease of standardizing responses and statistical analysis (World Health Organization, 2008). Construct validity was initially done with assistance from a thesis proposal committee. After making the necessary corrections based on the committee's feedback, the updated version of the tool was validated by malaria experts.

#### 3.7.2. Content validity

The majority of items in the questionnaire were adapted from MMIS, MDHS, Malawi SPA and RBM's Malaria SBCC indicator reference guide (Ministry of Health & ICF International, 2014, 2015; National Statistical Office & ICF, 2017; Roll Back Malaria, 2014). These items were either adapted wholesome or in some cases were restructured and modified based on the existing guidelines. To make the tool more suitable to the current study, additional items were derived from literature, existing policies and guidelines on malaria. For these modified and supplementary items, validation was sought from malaria experts. Thus, for this purpose, the study will utilize the item-objective congruence (IOC) indices from 5 malaria experts. For each item under validation, IOC index scores yielded from all the experts was summed up and an average score of  $\geq 0.88$  was obtained (Turner & Carlson, 2003). All items that fall short of this value will be revised according to recommendations. The validation resource personnel will include at least three of the following experts:

- a) Assoc. Prof. Ratana Somrongthong, (PhD) Associate Dean and Lecturer, Chulalongkorn University (College of Public Health Sciences)
- b) Dr. Tepanata Pumpaibol (PhD) Lecturer, Chulalongkorn University, (College of Public Health Sciences), with research interest in malaria
- c) Dr. Montakarn Chuemchit (PhD) Lecturer, Chulalongkorn University (College of Public Health Sciences), with research interest in community health
- d) Dr. Chikondi Mwendera (PhD) Lecturer, University of Malawi (The Polytechnic), with research interest on malaria
- e) Dr. Mwayiwawo Madanitsa (MBBS, PHD) Lecturer, University of Malawi (College of Medicine; Malaria Alert Centre).

#### 3.7.3. Face validity

Face validity of questionnaire was checked during pilot testing (pre-test) for reliability which is described under pilot testing.

#### 3.7.4. Translation of research tool

After validation and reliability tests, the English version of the research instrument will be translated into vernacular *Chewa* language version and then vice versa. For the most part, translations are already available from the corresponding studies from where the tool was adapted. However, for the supplementary and/or modified items, translation will be conducted. In order to achieve quality results, the PI will seek the services of two bilingual malaria experts, the first one will perform the forward translation (English to *Chewa*) while the second will do the backward translation. The two English versions will then be compared to check for retention of concepts. If any major inconsistencies between the two translations are observed, the two translators will convene to agree on correct phrasing of items under consideration.

#### 3.7.5. Pilot testing

In order to determine the duration of interviews; to check clarity and flow of questions; cultural acceptability and appropriateness; and to validate respondents' comprehension of identified themes of the questionnaire, a pre-testing (pilot) session will be conducted. This exercise will use the translated tool and shall take place in a similar setting within the district but different from the study area with participants being drawn from non-participating health zone and facility (people with comparable characteristics to the study population). To avoid data contamination, the PI will make certain that there are no linkages between respondents from the pilot test and those from the actual study. To yield reliable results, pre-testing will be conducted by the PI using approximately 10% of sample size (30 women matching the study's inclusion criteria).

#### 3.7.6. Reliability

Lessons learnt from the piloting step were used to modify the questionnaire accordingly before the actual data collection. The tool's internal consistency for scale items was measured by the Cronbach's alpha correlation coefficient.

The Cronbach's alpha correlation coefficient for scale reliability was used to test the tool's internal consistency for attitudes and perceptions sections. Overall, results from the pre-test showed the questionnaire was reliable with Cronbach's alpha scores of 0.82 and 0.78 for attitudes and perceptions, respectively. For each item, the minimum score was set at  $\alpha \ge 0.7$  with the level of statistical significance set at < 0.05 was accepted (implying that 70% of the measured variance was reliable, and 30% was due to random error). Items yielding a score below this cutoff point were either removed or adjusted for improvements in order to minimize random error (Tavakol & Dennick, 2011). For

the knowledge section of the tool, the Kuder–Richardson Formula 20 (KR-20) was used and yielded a score of 0.84 (Feldt, 1969).

#### **3.8.** Data collection procedures

#### 3.8.1. Administrative procedures

In order to avert procedural hiccups during the data collection step, the PI officially wrote the Lilongwe District Health Office (DHO) under whose jurisdiction all participating facilities fall. In collaboration with the same office, the PI also designed a working schedule. Communication about the study was sent to health facility In-Charges in advance to allow for their adequate planning.

#### 3.8.2. Training of research assistants

The structured interview was moderated by 4 research assistants (RAs) under the supervision of the PI. In order to ensure correctness, completeness and consistency of the data, the PI conducted a 1-day long training session with the RAs. Training areas included study objectives, procedures, ethics and familiarization with the questionnaire. For effective delivery of the material, classroom lectures, discussions, mock interviews and role plays were used. Furthermore, a field practice was conducted to enable RAs get acquainted with the research tool. The field practice was done at a non-participant health facility and each RA conducted 3 interviews with respondents matching the inclusion criteria. A debriefing session followed and then modifications were made to the questionnaire based on the feedback from the field.

The RAs recruited for the data collection had completed secondary school education at a minimum and with prior experience in conducting health research. To minimize any anticipated language barriers between interviewers and participants, all RAs were fluent in the local dialect of the study area.

#### 3.8.3. Field work (actual data collection)

Data collection was done in June 2018. Prior to visiting any of the participant health facilities, the PI confirmed the schedule with the responsible facility In-Charge through the DHO. Upon arrival at the facility, the research team paid a courtesy call to the In-Charge who introduced team members and explained the purpose of the visit to the facility staff. Then the In-Charge or any other delegated member of staff informed

prospective respondents about the study and assisted in screening those that matched the inclusion criteria. Eligible women were sampled using a systematic sampling technique described under item 3.6. To protect the participants' privacy as per ethical requirement, and to avoid clinic staff members from influencing the participants' responses, respondents were interviewed from a designated area within the facility, but away from other clinic users and health providers. For each sampled respondent, the data collection team facilitated provision of verbal and written informed consent. For this purpose, RAs were guided by an information sheet detailing the study objectives, procedures for soliciting information, confidentiality, right of participation and withdrawal from the study. Mothers who consented to participate in the study were required to append their signature or right thumb print on the informed consent form. Respondents who were not willing to participate were excluded.

Data was collected over a period of 1 week. For quality assurance, each RA interviewed a maximum of 15 respondents per day. Each interview lasted for about 20 minutes. At the end of each field day, the PI reviewed 25% of the completed questionnaires to check for completeness and correctness. In case there was any missing data or irregularities were observed, that particular questionnaire was not counted and a replacement interview with a different respondent was arranged on the next available day.

# **3.9.** Data processing and analysis

# **3.9.1. Data verification and entry**

Data verification for completeness, correctness and consistency will be conducted before analysis. Initially, data was fed into Microsoft Excel before exporting it into Statistical Package for Social Science version 22 (SPSS 22.0) for analysis.

#### 3.9.2. Measurement and scoring

#### **Dependent variable**

For this study, the dependent or outcome variable was utilization of IPTp-SP which refers to the extent to which the respondent received IPTp-SP during her pregnancy that

led to birth of youngest child. There were 6 items under this part. Basing on the revised

IPTp-SP policy, responses classified in 2 categories:

Number of SP doses received	Category
None	Suboptimal
1 - 2 doses	Sucoptimu
$\geq$ 3 doses	Optimal

#### **Independent variables**

#### Section I: Predisposing factors

This section contained questions on general characteristics about the respondent and were split into 3 parts:

#### a) Part A: General characteristics

There were 8 items in this part related the respondents' age, marital status, education level, occupation status, income, gravidity, and parity. The variables were based on a standardized data collection tool for Demographic and Health Survey (National Statistical Office & ICF, 2017).

Marital age was classified into 3 groups as; 18 - 24; 25 – 34 and 35 – 49 (Odjidja & Duric, 2017).

Marital status was categorized into 3 groups as; single, married, separated and widowed. During inferential analysis, 2 categories emerged: living with spouse, and not living with spouse (Marchant et al., 2008).

Education level will be categorized into 4 groups; none; incomplete primary; complete primary; secondary and higher education according to previous literature (Exavery et al., 2014). During inferential analysis, category 2 and 3 were merged to form "primary education" class.

Occupation will be classified into four groups for analysis: farmer; employed; selfemployed; housewife/unemployed. These were later re-demarcated for inferential statistics according to majority of respondents' occupation group (Exavery et al., 2014). Using the median value, income was presented as the average monthly income for the respondent/family; classified either as lower or higher (Phiri, Rattanapan, & Mongkolchati, 2015).

Gravidity; referred to the number of pregnancies a woman has ever had irrespective of the outcome. Women were classified into 3 categories; primigravid (pregnant once), secundigravid (pregnant twice) and multigravida (pregnant more than two times). Parity referred to the number of pregnancies a woman carried to term (or live births) and was categorized into 3 groups: 1 child; 2 to 3 children; and 4 or more children according to previous literature (Phiri et al., 2015). In inferential analysis, these were recoded into 2 categories: < 4 or  $\geq$  4 children.

#### b) Part B: Knowledge about malaria and intermittent preventive treatment

This part comprised of 25 items to measure level of knowledge related to malaria and IPTp-SP among the respondents with focus on malaria cause, signs and symptoms, and preventive methods for malaria according to the respondent (Ministry of Health & ICF International, 2015; National Statistical Office & ICF, 2017). To measure this variable, each item (B1 - B10) had pre-defined responses. A respondent was awarded a score of 1 for each correct response, while 0 was assigned for incorrect or uncertain responses. Consequently, scores ranged between 0 and 25, and depending on the sum of the scores, the respondents' knowledge will be categorized into three levels as defined by the Bloom's cut-off classification as follows; (Yimer, Abera, Mulu, & Bezabih, 2014).

Knowledge level	Cut-off point	Scores
Low	<60%	0 - 14
Moderate	60% - 80%	15 – 19
High	> 80%	20 - 25

#### c) Part C: Attitudes regarding intermittent preventive treatment

This part focused on attitudes women usually have towards health services such as the IPTp-SP. It contained 9 items in total, with 5 positive statements and 5 negative statements. For assessing attitudes, responses to statements were assigned according to the 5-point Likert scale as follows; strongly agree; agree; uncertain; disagree; and strongly disagree. Respondents chose 1 option that best suited their opinion. On one

hand, forward scoring was applied to all positive statements while reverse scoring was used for negative statements. The scoring synthesis is presented in the table that follows:

<b>Positive statements (n = 4)</b>		Negative statements (n = 5)	
Choice	Score	Choice	Score
Strongly agree	5	Strongly agree	1
Agree	4	Agree	2
Uncertain	3	Uncertain	3
Disagree	2	Disagree	4
Strongly disagree	J.m.	Strongly disagree	5

From the table above, the minimum and maximum scores were 9 and 45, respectively. To calculate the attitude score, the cut-off reference point was the mean score  $\pm$  standard deviation. The attitudes were classified as follows;

- 1. Negative attitudes  $\leq$  mean standard deviation
- 2. Moderate attitudes mean standard deviation < scores < mean + standard deviation
- 3. Positive attitudes scores  $\ge$  mean score + standard deviation

#### **Section II: Enabling factors**

In this section, respondents were asked about logistical factors that support or impede health care utilization. The section was divided into 4 parts: utilization of ANC services; availability of other related services; accessibility of services; and client satisfaction.

#### d) Part D: Utilization of antenatal care services

ANC attendance had two components:

- i. Timing of the first ANC visit, categorized into 3 groups as: first, second, and third trimesters (Exavery et al., 2014; World Health Organisation, 2002).
- Number of ANC visits which will be categorized into 2 groups as < 4 visits and ≥ 4 based on previous research and existing policy guidelines (Odjidja & Duric, 2017; World Health Organisation, 2002).</li>

#### e) Part E: Utilization of ancillary services

Compliance with DOT was measured as a proportion of women reporting to have taken at least 1 SP dose under the observation of a health provider.

Exposure to health education messages was assessed as the proportion of women who received health information from a health provider on adverse effects attributable to MiP and benefits of IPTp-SP (Exavery et al., 2014). Two categories based on the mean score (5.05) as the cut-off reference were derived. The range of scores was between 0 and 8 and therefore, exposure health education was categorized as:

- 1. Inadequate score < median
- 2. Adequate score  $\geq$  median score

#### f) Part F: Accessibility of IPTp-SP services

Distance to the nearest facility was measured by estimated walking time from a respondent's home to a nearest or preferred ANC facility. Response categories were pre-categorized into 4 levels: < 30 minutes; 30 - 59 minutes; 1 - 2 hours and more than 2 hours (Stekelenburg et al., 2004). Analysis was done using frequency and proportions. At inferential analysis stage, the waiting time categories were recoded into 2: < 1 hour or  $\geq$  1 hour.

Transport costs for respondents for the commonly used mode of transport to the nearest facility was presented as the amount of money paid for a round trip (transport fare) between a respondent's home and the facility. Measurement of the variable was done under four categories: no payment; less than 500 MWK; between 500 – 1000 MWK and more than 1000 MWK. At inferential analysis stage, these were recoded into 2 categories: < 500 MWK and  $\geq$  500 MWK.

Waiting time will be measured as the time taken between a respondent's arrival at the health facility (during her first ANC visit) and the time she was attended to by a health worker; taking into consideration the official opening hours. The wait time was classified as immediately; < 1 hour; 1 and 2 hours; 2 to 3 hours; and > 3 hours. At inferential analysis stage, these were recoded into 2 categories: < 1 hour and  $\geq$  1 hour.

#### g) Part G: Client satisfaction

This segment comprised of 8 items and was measured by the respondents' self-rating of service provision and the likelihood that they would use the same facility in future (Jallow, Chou, Liu, & Huang, 2012; Ministry of Health & ICF International, 2014). Each potential barrier had 3 pre-defined answer; major problem, minor problem and not a problem with scores of 1, 2, and 3, respectively (i.e. the lowest score awarded if respondent reported experiencing a major obstacle). The range of score was from 8 to 24 and the median value was used as the cut-off reference. Level of client satisfaction was categorized as:

- 3. Unsatisfactory -
- 4. Satisfactory
- score ≥ median score

score < median

#### Section III: Need factors

There were three parts under this section which focuses on the perceptions respondents possess relating to MiP and IPTp-SP. These are perceived susceptibility, perceived severity of the disease (MiP) and perceived benefits of utilizing the recommended intervention (IPTp-SP). Each section had positive and negative statements on a 5-point Likert scale: 'strongly agree'; 'agree'; 'uncertain'; 'disagree' and 'strongly disagree' (Gliem & Gliem, 2003; Jallow et al., 2012). The least ideal response received a score of 1 while the most ideal response attracted a score of 5. Scores for each part were summed up and perception levels were categorized using mean and standard deviation. On one hand, forward scoring was applied to all positive statements while reverse scoring was used for negative statements.

#### h) Part H: Perceived susceptibility to malaria during pregnancy

This first part under need factors contained 6 items. There were 3 positive statements and 3 negative statements. For scoring the level of perceived susceptibility, responses to statements were assigned according to the 5-point Likert scale as follows; strongly agree; agree; uncertain; disagree; and strongly disagree. Respondents chose 1 option that best suited their opinion. On one hand, forward scoring was applied to all positive

statements while reverse scoring was used for negative statements. The scoring synthesis is presented in the table below:

<b>Positive statements</b> (n = 3)		Negative statements (n = 3)	
Choice	Score	Choice	Score
Strongly agree	5	Strongly agree	1
Agree	4	Agree	2
Uncertain	3	Uncertain	3
Disagree	2	Disagree	4
Strongly disagree	1	Strongly disagree	5

From the table above, the minimum and maximum scores were 6 and 30, respectively. To calculate the perceived susceptibility level, mean scores  $\pm$  standard deviation were used as the cut-off reference points and was classified as ;

- 1. Low perception:  $\leq$  mean standard deviations
- 2. Moderate perception: mean standard deviations < scores < mean + standard deviations
- 3. High perception: scores  $\geq$  mean scores + standard deviations

# i) Part I: Perceived severity of malaria during pregnancy

The second part under need factors contained 5 items. There were 4 positive statements and 1 negative statement. For scoring the level of perceived severity, responses to statements were assigned according to the 5-point Likert scale as follows; strongly agree; agree; uncertain; disagree; and strongly disagree. Respondents chose 1 option that best suited their opinion. On one hand, forward scoring was applied to all positive statements while reverse scoring was used for negative statements.

<b>Positive statements</b> (n = 4)		Negative statements (n = 1)	
Choice	Score	Choice	Score
Strongly agree	5	Strongly agree	1
Agree	4	Agree	2
Uncertain	3	Uncertain	3
Disagree	2	Disagree	4

Strongly disagree	1	Strongly disagree	5
-------------------	---	-------------------	---

From the table above, the minimum and maximum scores were 5 and 25, respectively. To calculate the perceived susceptibility score, the mean scores  $\pm$  standard deviation were used as the cut-off reference points and was classified as;

- 1. Low perception  $\leq$  mean standard deviations
- 2. Moderate perception mean -standard deviations < scores < mean + standard deviations
- 3. High perception scores  $\geq$  mean scores + standard deviations

# j) Part J: Perceived benefits of intermittent preventive treatment

The third part under need factors contained 5 items. There were 2 positive statements and 3 negative statements. For scoring the level of perceived benefits, responses to statements were assigned according to the 5-point Likert scale as follows; strongly agree; agree; uncertain; disagree; and strongly disagree. Respondents chose one option that best suit their opinion. On one hand, forward scoring was applied to all positive statements while reverse scoring was used for negative statements.

Positive statements (n = 2)		Negative statements (n = 3)	
Choice	Score	Choice	Score
Strongly agree	5	Strongly agree	1
Agree	4	Agree	2
Uncertain	ON GKORN	Uncertain	3
Disagree	2	Disagree	4
Strongly disagree	1	Strongly disagree	5

From the table above, the minimum and maximum scores were 5 and 25, respectively. To calculate the perceived susceptibility level, the mean scores  $\pm$  standard deviation were used as the cut-off reference points and was classified as:

- 1. Negative perception  $\leq$  mean standard deviations
- Moderate perception mean -standard deviations < scores < mean + standard deviations</li>
- 3. Positive perception scores  $\geq$  mean scores + standard deviations

#### 3.10.3. Statistical tests

Data analysis plan included both descriptive and analytical methods using SPSS (version 22): a standard package for applied biostatistics. Firstly, one-way tabulations (frequency distribution) across background characteristics of participants were executed. These descriptive statistics summarized different variables of importance in the study population. In order to measure the level of statistical association between the IPTp-SP utilization (dependent variable) and each one of the explanatory factors (independent variables), bivariate analysis using the Pearson's Chi-square test (p =(0.05) was conducted. In the event that the expected frequency of cells was below 5, the Fisher's exact test was used instead (p = 0.05). Since the outcome variable was dichotomous, multiple (binary) logistic regression was used to assess the predictive ability of independent variables (Azizi et al., 2018; Odjidja & Duric, 2017). The regression model included all independent variables with a p – value < 0.2 from the bivariate analysis. The model also included all known confounders from previous studies irrespective of their significance in the current study. Similarly, variables that were statistically significant from previous studies will be included even if they are not statistically significant in the current analysis (Abdi, 2003; Katz, 2011).

าลงกรณมหาวิทยาลัย

# 3.10. Ethical considerations GKORN UNVERSITY

The study protocol was approved by 2 institutional review boards:

- a) Research Ethics Committee, Chulalongkorn University (RECCU) Thailand; under reference number *COA 091.1/61*,
- b) National Health Sciences Research Committee (NHSRC) Ministry of Health -Malawi; under reference number 1992.

Participation in the study was voluntary and before enrollment into the study, all respondents gave verbal and written informed consent. To achieve this, each respondent was given an information sheet containing details of the study for her review. In case the respondent was not able to read on their own, she was allowed to appoint an

impartial witness to read out the information on her behalf while she listened. Respondents were only enrolled into the study after giving verbal and written consent (name and signature). Those that were not able to write were asked to provide a thumbprint confirmation of consent, which was observed and endorsed by the same witness. Even after initially giving consent, study subjects were at liberty to withdraw from further participating in the study at any given time without giving any reason. In order to ensure that participant confidentiality and anonymity is not breached, the study did not collect any data containing identification information of the respondents. The data collected has only been used for purposes of this study. Results of the study have been reported as a representative picture to further guarantee the privacy of study participants. Throughout the duration of the study, the PI ensured safe custody of all completed questionnaires in a restricted lockable cabinet. After report writing for the study has been finalized, the questionnaires will be destroyed. There are no anticipated social and/or health risks associated with participation in the study.



### **CHAPTER 4**

### RESULTS

### 4.1. Part A: Descriptive statistics

This study was aimed at exploring the determinants of IPTp-SP utilization for malaria during pregnancy in rural Lilongwe, Malawi. Mothers of children under the age of one year attending under-five clinic; who reported having sought ANC at least once during pregnancy were recruited from 6 participating health facilities. A total of 355 respondents were interviewed and provided complete information. After collection, the data was analyzed using SPSS version 22 (IBM Software Group, Chicago - USA). Table 1 shows the distribution of respondents across the six participating facilities.

Health Facility	Number (n)	Percent (%)
Kabudula	35	9.9
Ukwe	38	10.7
Nathenje	73	20.6
Mtenthera	57	16.1
Mitundu <b>QW</b>	าลงกรณ์ <sub>112</sub> หาวิท	31.5
Dickson <b>GHUL</b>	alongko <sub>40</sub> n Un	<b>VERS</b> 11.2
Total	355	100

Table 1: Number of respondents per facility

### 4.1.1 Outcome Variable

#### Utilization of intermittent preventive therapy

Uptake of IPTp in this study was categorized into 2: (a). suboptimal, if a respondent took less than 3 doses; and (b). optimal, if a respondent received the recommended 3 or more doses. Information on IPTp-SP uptake was sought from respondents using two methods; self-reported information was captured, which was then subjected to validation using records from respondents' ANC cards. This was done in an attempt to

reduce the effect of recall bias on the outcome variable. A total of 319 mothers (89.9%) had their ANC cards with them which were reviewed by the study team as proof of IPTp-SP receipt. Mothers who did not have ANC cards were categorized as having not taken any SP dose.

Overall, the results from self-reported information revealed that 84.5% of the women enrolled into this study received at least 1 dose of SP during pregnancy, while 28.2% received optimal IPTp-SP. However, based on the records from ANC cards as proof SP receipt, the IPTp-SP utilization rate was slightly lower with 77.5% receiving at least 1 dose and 24.8% of the respondents receiving at least 3 doses of IPTp-SP (Table 2). The discussion in this study is based on the results from validated IPTp-SP utilization.

	2	Self-reported	Documented	
Utilization	SP	(n=355)	( <i>n</i> =355)	
rate	doses	n (%)	n (%)	Difference
Optimal	3+	100 (28.2)	88 (24.8)	3.4
Cub antimal	1 - 2	200 (56.3)	187 (52.7)	3.6
Suboptimal	None	55 (15.5)	80 (22.5)	- 7.0
Total	Č.	355 (100%)	355 (100%)	

Table 2: IPTp-SP utilization rates

### 4.1.2. Predisposing factors

### Respondents' general characteristics

Data about general characteristics of study participants was collected using 8 questions (Appendix 3, question A1 - A8). Table 3 shows that more than half of the respondents (58.3%) were younger than 25 years (18 - 24 years) and 90.4% were married. School enrolment in the area was high with the overwhelming majority (92.7%) reportedly having at least attended some formal education. Nonetheless, most of the women were unable to attend secondary school education or beyond with only 24.5% of mothers having done so. A large proportion of respondents (63.4%) were engaged in subsistence farming, 24.8% were housewives and were therefore classified as not formally employed. The remaining percentage, classified as employed, consisted of women who were either self-employed through small scale businesses (8.7%) or were on formal

employment (3.1%) at the time of the study. Nearly 6 in every 10 women (58.9%) were classified as belonging to higher monthly income category based on a median value of 10,000 Malawi Kwacha. The proportion of primigravid mothers was similar to multigravid women at 38.3% and 39.2%, respectively; with the mother's most recent birth likely being the first child (39.4%) or fourth and greater birth order (35.8%).

Variable/Cate	egory	n (355)	(%)
Age (years) –	Mean = 25; $SD = 6$		
	18 - 24	207	58.3
	25 - 34	115	32.4
	35 - 49	33	9.3
Marital statu	s		
	Single	28	7.9
	Married	321	90.4
	Separated	5	1.4
	Widowed	$\mathbb{V}_1$	0.3
Education lev	vel		
	None	26	7.3
	Incomplete primary	179	50.4
	Complete primary	n 63 a g	17.8
	Secondary and higher	878STY	24.5
Occupation			
	Farmer	225	63.4
	Employed	11	3.1
	Businesswoman	31	8.7
	Housewife	88	24.8
Monthly inco	me*		
	Lower (< 10,000 MWK)	146	41.1
	Higher (≥ 10,000 MWK)	209	58.9
Gravidity			
	Primigravid	136	38.3

Table 3: General characteristics of respondents

	Secundigravid	80	22.5
	Multigravid	139	39.2
Parity			
	1 child	140	39.4
	2 or 3 children	88	24.8
	$\geq$ 4 children	127	35.8

\*Median = 10,000 MWK

#### Knowledge on malaria

The level of knowledge was assessed to measure the extent to which women in the study area are exposed to malaria messages. Thus, each respondent was asked basic questions focusing on causes, symptoms and prevention of the disease with a possible score range of 0 - 25 points (Appendix 3, question B1 – B10). The level of knowledge was classified into 3 categories based on the Bloom's cut-off points (high; >80%, fair; 60 - 80%, and low <60%). Overall, 86.2% of the respondents had satisfactory knowledge on malaria (Table 4).

Table 4: Respondents' level of knowledge on malaria

Knowledge level (score)	Frequency	Percent (%)	
High (20 - 25)	165	46.5	
Moderate (15 - 19)	กรณ์41หาวิทยา	ลัย 39.7	
Low (0 - 14) CHULALO	ngk <sup>49</sup> rn Unive	13.8	

Despite the high level of knowledge exhibited, respondents showed marked deficiencies in awareness for some malaria themes as shown in Table 5. While the overwhelming majority of women (98.6%) were aware of the mosquito-malaria link, myths and misconceptions still seem to exist in the community about causation of malaria. This was revealed by incorrect responses given by respondents as follows: eating immature sugarcane (43.7%); eating cold food (52.7%); drinking dirty water (45.1%); getting soaked in the rain (63.1%); and witchcraft (16.9%).

The results showed that there was a high level of knowledge pertaining to malaria symptoms. Respondents reported that they would suspect malaria if a person had fever (98%); chills (97.2%) or nausea/vomiting (85.6%). Nevertheless, the proportion of

women reporting coughing (29.3%) and swollen feet (32.1%) as symptoms showed that some women did not have correct knowledge. The proportion of women who correctly mentioned pregnant women and under-five children as vulnerable populations for malaria was 97.2% and 92.4%, respectively. Roughly, half of the women reported that children over the age of five are equally vulnerable while one in every four respondents mentioned males as being at a higher risk of infection. The overwhelming majority cited use of LLINs (%) and prophylactic treatment (%) as effective preventive measures against malaria infection. Less than half of the mothers (47.3%) correctly mentioned that consumption of clean potable water is not linked with malaria prevention.

Item description	Correct answer		
	n	%	
Cause			
Mosquito bites	350	98.6	
Eating immature sugarcane	177	49.9	
Eating cold food	159	44.8	
Drinking dirty water	185	52.1	
Getting soaked with rain	125	35.2	
Witchcraft	260	73.2	
Symptoms จุฬาลงกรณ์ม	หาวิทยาลัย		
Coughing CHULALONGKOR	242 ТУ	68.2	
Chills/shivering	345	97.2	
Swollen feet	220	62.0	
Nausea/vomiting	304	85.6	
Fever	348	98.0	
Vulnerability			
Under 5 children	328	92.4	
Older children	177	49.9	
Males	252	71.0	
Pregnant women	345	97.2	
Prevention			

	11200
Table 5: Parameters for as	ssessing knowledge

	Use of LLINs	351	98.9
	Drinking clean water	168	47.3
	Prophylactic treatment	332	93.5
	Traditional medicine	320	90.1
ΙP	Tp-SP		
	Target population	350	98.6
	Service delivery points	347	97.7
	Recommended number of doses	248	69.9
	Number of tablets per dose	286	80.6
	Timing of first dose	196	55.2
	Interval between doses	311	87.6

### Attitudes towards intermittent preventive therapy

The attitudes and beliefs of clients can play a significant role in the acceptability and utilization of health interventions. In this study, attitude was assessed using a 5-point Likert scale (strongly agree, agree, uncertain, disagree, and strongly disagree,). There were 9 statements with a possible minimum and maximum score of 9 and 45, respectively (Appendix 3, question C1 - C9). Using mean  $\pm$  standard deviation (38.3  $\pm$ 5.1), attitudes were categorized into 3 groups: negative, neutral, and positive. Overall, only 19.7% women in rural Lilongwe had positive attitudes towards IPTp-SP as a malaria intervention, while 62.5% were indifferent (Table 6).

Table 6: Women's attitudes towards intermittent preventive treatment of malaria during pregnancy

Frequency	Percent (%)
63	17.8
222	62.5
70	19.7
355	100.0
	63 222 70

\*Mean ±Standard Deviation: 38.4 ±5.1 Minimum-Maximum: 22-45

Table 7 shows attitudes scores based on participants' responses. The majority of respondents acknowledged that that SP is effective against MiP (99.4%); safe during

pregnancy (98.5%); and cannot cause complications (87.4%). However, 25.9% believe that SP could cause adverse side effects, and one-fifth of the mothers were convinced that SP should only be administered to pregnant women who feel sick. Roughly 6 in every 10 mothers (63.9%) highlighted the importance of early ANC initiation during pregnancy while slightly over half of them (56.4%) expressed disapproval to the belief that pregnant women should wait for spousal consent before initiating ANC. The majority of respondents (98.9%) demonstrated trust in health workers as a source of health information.

 Table 7: Parameters for assessing attitudes towards intermittent preventive treatment of

 malaria during pregnancy

Frequency (percent)					
Statement	SA	A	UC	DA	SDA
P/w <sup>a</sup> can delay ANC	75	41	12 (3.4)	71	156
initiation*	(21.1)	(11.5)	12 (3.4)	(20.0)	(43.9)
P/w can only attend ANC	111	39		67	133
after seeking permission from	(31.3)	(11)	5 (1.4)	(18.9)	(37.5)
spouse*	(51.5)	(in)		(10.9)	(37.3)
For optimal protection against	317	35	A.		
MiP, a p/w should adhere to	(89.3)	(9.9)	2 (0.6)	0	1 (0.3)
IPTp-SP schedule		<b>N</b> 1.31			
SP is effective against MiP	<b>NGKOR</b> 321		/ERSITY		
compared to traditional	(90.4)	32 (9)	1 (0.3)	1 (0.3)	0
remedies	(90.4)				
SP causes side effects such as	59	33	24 (6.8)	59	180
nausea/vomiting*	(16.6)	(9.3)	24 (0.8)	(16.6)	(50.7)
Health workers are a trusted	313	38	2(0,0)	1 (0.2)	0
source of health information	(88.2)	(10.7)	3 (0.8)	1 (0.3)	0
Health workers administer SP	210	42			
to protect p/w or her fetus	310	42	2 (0.6)	1 (0.3)	0
from MiP	(87.3)	(11.2)			

SP causes complications e.g.	16	8 (2 2)	20(56)	76	235
abortion*	(4.5)	8 (2.3)	20 (5.6)	(21.4)	(66.2)
Only sick pregnant women	60	17	12 (3.4)	48	218
should take SP*	(16.9)	(4.8)	12 (3.4)	(13.5)	(61.4)

\*Negative statement <sup>a</sup> pregnant woman SA = Strongly agree; A = Agree;UC = Uncertain; DA = Disagree; SDA = Strongly disagree

#### 4.1.3 Enabling factors

### Antenatal care attendance

ANC serves as an entry point to various integrated maternal health services (e.g. IPTp-SP). ANC promotes adoption of healthy behaviors and practices during pregnancy, childbirth, and the post-partum phase. Therefore, the extent to which every woman accessed ANC services was assessed in terms of timing of first visit and frequency of visits before she delivered. Women in the study area are encouraged to initiate ANC during the first trimester and attend 4 ANC visits in accordance with the previous WHO guidelines on focused ANC. Results from the study showed that only a quarter of the respondents (24.5%) had presented in the first trimester for ANC. Nearly 7 in every 10 women (67.8%) were more likely to report for ANC during their second trimester while 7.6% delayed until late in their third trimester. Up to 84.0% of the mothers attended at least 3 ANC visits; with 42.3% and 41.7% of the women having attended 3 and 4 visits, respectively. This high contact coverage for ANC meant that an equivalent proportion of mothers (84.0%) should have received the recommended doses of IPTp-SP if the service was effectively delivered.

Variable/Category	n	%
Gestation at 1st ANC visit		
1st trimester	87	24.5
2nd trimester	241	67.9
3rd trimester	27	7.6
Number of ANC visits		
1 visit	15	4.2
2 visits	42	11.8

 Table 8: Antenatal care attendance

3 visits	150	42.3
$\geq$ 4 visits	148	41.7
Received SP during any ANC v	isit (self-reported)	)
Yes	300	84.5
No	55	15.5
Possess ANC card		
Yes	319	89.9
No	36	10.1

### Utilization of ancillary services

This study measured the availability of two ancillary services related to the delivery of IPTp-SP at the ANC facility: pregnant women's exposure to health education messages of MiP and IPTp-SP, and receipt of the drug (SP) under DOT. It was apparent that both services were widely utilized among the respondents. More than three-quarters of mothers (78.6%) reported receipt of at least 1 SP dose under supervision from a health worker. Similarly, the majority of participants (63.9%) reported that they were adequately exposed to health promotion messages relating to MiP and IPTp-SP (Table 9).

Service description/Category	n (355)	3%Jai
DOT (at least 1 dose)		INIVERSI
Yes	279	78.6
No	76	21.4
Health education on MiP and I	PTp-SP*	
Inadequate	128	36.1
Adequate	227	63.9

 $^{\circ}$ Mean = 5.05 Range: 0 - 8

Overall, the majority of the women (74.6%) received health education messages on benefits of IPTp-SP (Table 10). Moreover, mothers were exposed to information on adverse effects of MiP as follows; maternal anemia (89.0%), still birth (85.4%), LBW (82.8%) and maternal death (87.0%).

Theme/Category	n (355)	%
Health education on benefits of IPTp-	-SP	
Yes	265	74.6
No	90	25.4
Health education on effects of MiP (c	overall)	
Yes	302	85.1
No	53	14.9
Health education on maternal anemia	લે છે. ત	
Yes	316	89.0
No	30	8.5
Not sure	9	2.5
Health education on still birth		
Yes	303	85.4
No	43	12.1
Not sure	9	2.5
Health education on LBW		
Yes	294	82.8
No	48	13.5
Not sure	13	3.7
Health education on maternal death	ан II	
Yes	309	87.0
No	37	10.5
Not sure	9	2.5

Table 10: Exposure to messages through health education

### Accessibility of services

Often, clients are unable to utilize available health services due to barriers that limit their accessibility to life-saving interventions. Table 11 shows that despite their fragile condition, 42.8% of the pregnant women in rural Lilongwe had to walk for more than 1 hour to access the nearest ANC facility. More than half of the respondents (54.6%) were required to pay more than 500 Malawi Kwacha for a return trip from their home to the same ANC facility. In addition, waiting times at ANC facilities were reported to

be inconveniently long with 44.2% of the women enduring over one hour before being attended to by health workers.

<b>T</b> 11	1 1			c	•
Table	11.	Acces	cihility	ot.	services
1 auto	11.	110005	SIUTILY	O1	SCI VICCS

Variable/Category	n (355)	%
Distance to ANC facility (walking)		
< 1 hour	203	57.2
> 1 hour	152	42.8
Cost of transport to ANC facility (round	l trip)	
< 500 MWK	161	45.4
> 500 MWK	194	54.6
Waiting time before consultation with p	orovider	
< 1 hour	198	55.8
> 1 hour	157	44.2

### **Client satisfaction with services**

The extent to which clients feel satisfied with health service delivery is a determinant as to whether the available services will be utilized or not. In this study, the level of client satisfaction was categorized using the median score and ranked as either low or high. The overall score (range 8 - 24) was based on respondents' opinions about potential barriers to service utilization. Overall, more than half of the women (54.4%) were satisfied with service delivery at ANC facilities (table 12).

Level of satisfaction	Frequency	Percent (%)		
Low	162	45.6		
High	193	54.4		
Total	355	100.0		
Median score: 20	Minimum-Maximum; 10-24			

Table 12: Level of client satisfaction with service delivery at antenatal clinic

Table 13 presents the respondents' opinions on some pre-selected barriers usually faced

by clients while accessing services from health facilities across the country. Waiting time was cited by 28.7% and 21.4% as being a major and minor barrier, respectively. Nearly 7 in every 10 women (68.7%) recounted that they discussed problems relating

to their pregnancy with a health provider. However, 28.7% revealed that the provider was not accommodative. The majority of women (73.0%) were satisfied with the feedback they received regarding their problem or treatment. Nearly 60% of the respondents were impressed with the availability of medicines in the participating facilities, with 22.8% citing it as a major bottleneck. Women also expressed satisfaction with the number of hours in a day (65.4%) and number of days in a week (84.8%) during which services were offered at their nearest ANC facility. When asked whether they would use the same ANC facility in the event that they fell pregnant again, three quarters of women (75.8%) disclosed their willingness, but one fifth of respondents (19.2%) were hesitant.

Potential barrier/Category	n	%
Waiting time to see provider	23	<u>I</u>
Major	102	28.7
Minor	76	21.4
No problem	177	49.9
Ability to discuss problems about	t your pregn	ancy
Major	67	18.9
Minor	44	12.4
No problem	รณ์244 าวิ	68.7
Amount of explanation about pro	blem or trea	tment
Major	54	15.2
Minor	42	11.8
No problem	259	73.0
Visual or audio privacy during co	onsultation	
Major	12	3.4
Minor	37	10.4
No problem	306	86.2
Availability of medicines at this f	facility	
Major	81	22.8
Minor	64	18.0

Table 13: Parameters for assessing client satisfaction with services

No problem	210	59.2
Hours of service at	this facility	
Major	53	14.9
Minor	70	19.7
No problem	232	65.4
Number of days services are av	ailable in a we	ek
Major	13	3.7
Minor	41	11.5
No problem	301	84.8
Willingness to use same ANC f	facility in futur	e
Yes	269	75.8
Maybe	18	5.1
No	68	19.2
		III III

### 4.1.4. Needs factors

### Perceived susceptibility to malaria in pregnancy

The extent to which women perceive their susceptibility to MiP was also assessed. Perceptions regarding the risk of malaria infection during pregnancy influences whether or not women are able to use the available preventive and control interventions. In this study, susceptibility perceptions were assessed using a 5-point Likert scale (strongly agree, agree, uncertain, disagree, and strongly disagree,). There were 6 statements with possible minimum and maximum scores of 6 and 30, respectively. Using mean  $\pm$  standard deviation (25.7  $\pm$  3.5), such perceptions were categorized into 3 groups: low, moderate, and high. Table 14 shows the perceived level of susceptibility to MiP among women in the study area. Roughly, about a quarter of the women (23.9%) had a high risk perception, compared to 21.7% who wrongly assumed that the risk of infection among pregnant women is low. The remaining proportion (54.4%) was uncertain on whether or not pregnant women are a vulnerable group.

Perceived susceptibility*	п	%
Low (< 23)	77	21.7
Moderate (23 – 29)	193	54.4
High (≥30)	85	23.9

Table 14: Respondents' perceived susceptibility to MiP

\*Mean = 25.7; Standard Deviation) = 3.5; Min-Max: 6-30; Range: 13-30

Table 15 shows how mothers responded to statements on susceptibility to MiP. For every 10 women, 6 of them parried away the misconception that MiP is easily curable. Most of the respondents underscored the fact that compared to other sub-populations, pregnant women are more vulnerable to malaria (95.9%), with the risk of infection spanning throughout the year (96.6%). More than two-thirds (67.1%) disputed the perception that malaria is a normal condition during pregnancy, and 89.0% reported seeing a severe case of MiP each year. Similarly, 92.7% of mothers were aware that treatment should be sought promptly for any fever during pregnancy.

	STATES -	-	n (%)		
Statement	SA	A	UC	DA	SDA
Malaria is curable so pregnant	100	32 (9.0)	3 (0.8)	55	165
women need not worry*	(28.2)	1ยาลัย	5 (0.0)	(15.5)	(46.5)
Pregnant women are more	303	37 <sub>ERSIT</sub>	7 (2.0)	6 (17)	2
vulnerable to malaria	(85.4)	(10.4)	-7 (2.0)	6 (1.7)	(0.6)
Pregnant women can get malaria	304	39	1(0,2)	<b>e</b> ( <b>2 2</b> )	3
any time of the year	(85.6)	(11.0)	1 (0.3)	8 (2.3)	(0.8)
Malaria is normal during	78	28(7.0)	11 (2 1)	77	161
pregnancy*	(22.0)	28 (7.9)	11 (3.1)	(21.7)	(45.4)
Each year, a pregnant woman	267	49	0 (2.5)	16	14
suffers from severe malaria	(75.2)	(13.8)	9 (2.5)	(4.5)	(3.9)
A pregnant woman with fever	16(45)	<b>5</b> (1 4)	<b>5</b> (1 4)	72	257
should not seek care immediately*	16 (4.5)	5 (1.4)	5 (1.4)	(20.3)	(72.4)

Table 15: Parameters for assessing perceptions about susceptibility

\*Negative statement SA = Strongly agree; A = Agree; UC = Uncertain; DA = Disagree; SDA = Strongly disagree

#### Perceived severity of malaria in pregnancy

Adverse effects associated with a disease present anxiety among affected groups. In order to avoid experiencing such complications, vulnerable groups are willing to adopt preventive behaviors in order to reduce the risk of infection. Therefore, the extent to which women perceive the severity of MiP was also assessed. In this study, perceived susceptibility was assessed using a 5-point Likert scale (strongly agree, agree, uncertain, disagree, and strongly disagree,). There were 5 statements with possible minimum and maximum scores of 5 and 25, respectively. Using mean  $\pm$  standard deviation ( $21.3 \pm 3.0$ ), such perceptions were categorized into 3 groups: low, moderate, and high. Table 16 shows the level of perception with regard to severity of MiP. Roughly four in every ten women (38.3%) of the respondents were likely to have high severity perception about the condition. The largest proportion (47.6%) had moderate perceptions while 14.1% assumed that the condition was not severe.

Table 16: Respondents' perceived severity of MiP

Perceived severity*	n	%
Low (< 19)	50	14.1
Moderate (19 -2 4)	169	47.6
High (25)	จุฬาลงกรณ์มหาวิ <sub>136</sub> าลัย	38.3

\*Mean (±Standard Deviation): 21.3 (±3.0) Minimum-Maximum: 5-25

Table 17 shows how mothers responded to statements regarding perceptions to severity of MiP. A big proportion of mothers (95.8%) acknowledged that MiP can lead to retarded fetal growth and development. While 69.3% of the women did not agree with the perception that women are healthy and can easily recover from MiP, 26.2% were certain about this. With regards to pregnancy complications and outcomes, 97.4%, 89.6%, and 93.8% of respondents were familiar that MiP can lead to severe maternal anemia, infant mortality, and premature/still birth, respectively.

			n (%)		
Statement	SA	Α	UC	DA	SDA
MiP can cause adverse effects on	305	35	2(0.8)	8	4 (1 1)
fetal growth	(85.9)	(9.9)	3 (0.8)	(2.3)	4 (1.1)
Pregnant women are healthy and	67	26	16	71	175
recover easily from malaria*	(18.9)	(7.3)	(4.5)	(20.0)	(49.3)
Malaria causes severe anemia in	310	36	$2(0, \epsilon)$	3	4 (1 1)
pregnant women	(87.3)	(10.1)	2 (0.6)	(0.8)	4 (1.1)
Mortality is high among children	273	45	<b>E</b> (1 4)	15	17
born from women who had MiP	(76.9)	(12.7)	5 (1.4)	(4.2)	(4.8)
MiP can lead to premature or still	292	41	E (1 A)	5	12
birth	(82.3)	(11.5)	5 (1.4)	(1.4)	(3.4)

Table 17: Parameters for assessment of perceived severity to malaria in pregnancy

\*Negative statement SA = Strongly agree; A = Agree; UC = Uncertain; DA = Disagree; SDA = Strongly disagree

### Perceived benefits of intermittent preventive therapy

Perceptions related to benefits of a particular health intervention are associated with the extent to which that service will be utilized. In order to effectively utilize a service, clients must be aware of the beneficial features of the intervention as an incentive. The extent to which women perceive the benefits associated with IPTp-SP utilization was also assessed. In this study, perceived benefits were assessed using a 5-point Likert scale (strongly agree, agree, uncertain, disagree, and strongly disagree,). There were 5 statements with possible minimum and maximum scores of 5 and 25, respectively. Using mean  $\pm$  standard deviation (21.1 $\pm$  3.3), such perceptions were categorized into 3 groups: low, moderate, and high. According to table 18, about one-third (34.4%) of the women acknowledged the preventive benefits of the intervention. In contrast, nearly one fifth of the respondents (19.4%) were ignorant of the beneficial effects associated with utilization of IPTp-SP during pregnancy.

Perceived benefits	n (355)	%
Low (< 19)	69	19.4
Moderate (19 - 24)	164	46.2
High (> 25)	122	34.4

Table 18: Respondents' perceptions on benefits of IPTp-SP

\*Mean  $\pm$  Standard Deviation: 21.1  $\pm$  3.3 Minimum-Maximum: 5-25

Analysis of women's responses for individual statements in table 19 shows that 68.4% disagreed with the belief that receipt of a single dose of SP can give optimal preventive effects against MiP. Most of the respondents (85.1%) were aware that risk of malaria infection decreases among pregnant women using IPTp-SP than those who do not. when administered to a pregnant woman. causes adverse side effects to pregnant women. In the same way, the majority (97.8%) of mothers were in agreement with scientific evidence showing that IPTp-SP remains the most effective method of preventing MiP when compared with the use of traditional remedies. Nearly 9 out of 10 (89.9%) respondents acknowledged that pregnant women should follow the prescribed schedule in order to maximize the preventive value of SP.

			n (%)		
Statement	SA	А	UC	DA	SDA
A pregnant woman is protected against	71	33 (9.3)	8	64	179
malaria with one dose of SP*	(20.0)	55 (9.5)	(2.3)	(18.0)	(50.4)
SP causes adverse side effects to	40	19 (5 1)	24	68	205
pregnant women*	(11.3)	18 (5.1)	(6.8)	(19.2)	(57.7)
Risk of malaria infection is equal	26		9	66	226
whether or not pregnant women take	26	18 (5.1)	-	66	236
SP*	(7.3)		(2.5)	(18.6)	(66.5)
SP is more effective than traditional	312	25(0,0)	5	1	2
medicine in preventing MiP	(87.9)	35 (9.9)	(1.4)	(0.3)	(0.6)
Pregnant women should follow SP	281	38	11	14	11
schedule	(79.2)	(10.7)	(3.1)	(3.9)	(3.1)

Table 19: Parameters for assessing perceived benefits of IPTp-SP responses

\*Negative statement SA = Strongly agree; A = Agree; UC = Uncertain; DA = Disagree; SDA = Strongly disagree

### 4.2. Part B: Bivariate analysis

In order to determine the presence of any association between the different independent variables and the outcome variable (IPTp-SP utilization), Pearson's chi-square test was used, and p < 0.05 was considered significant. In executing bivariate analysis, the respondents' marital status, occupation status, parity, and number of ANC visits attended were recoded to simplify analysis and results as described in Chapter 3, section 3.10.2. - measurement and scoring (MacCallum, Zhang, Preacher, & Rucker, 2002). The results show that the following variables were associated with the outcome variable: knowledge (p = 0.005); attitudes (p < 0.001); gestation at 1st ANC (p < 0.001); number of ANC visits (p = 0.005); receipt of at least one dose under DOT (p < 0.001); health education (p < 0.001); client satisfaction (p = 0.001); and perceived benefits (p < 0.001). Distribution of these potential determinants to IPTp-SP utilization is presented in tables 20 - 22.

# 4.2.1. Association between predisposing factors and uptake of intermittent preventive therapy

There were no significant statistical associations between IPTp-SP utilization and the respondents' age; marital status; education level, occupation status, income, gravidity and parity (Table 20). However, an association was observed between the level of knowledge on MiP and IPTp-SP with utilization of the intervention. Overall, possession of high level of knowledge did not translate into the expected optimal utilization as only 16.9% of mothers in this category with received IPTp3+. However, when compared to the group with low knowledge, uptake of optimal IPTp-SP doses was slightly higher among respondents with high knowledge; 16.9% versus 14.6% (p = 0.005).

Women's attitudes towards IPTp-SP was strongly associated with the extent to which the intervention was utilized (p < 0.001). Among those who received optimal doses, mothers with negative attitudes had a lower coverage (12.7%) than their counterparts possessing positive attitudes (41.4%).

		IPTp-SP Utiliz	)		
Variable	n	Suboptimal	Optimal	_ χ2	p value <sup>a</sup>
		(n = 267)	(n = 88)		
Age (years)					
18 - 24	207	162 (78.3)	45 (21.7)	5.12	0.223
25 - 34	115	80 (69.6)	35 (30.4)	3.12	0.225
35 - 49	33	25 (75.8)	8 (24.2)		
Marital status					
Without spouse	34	28 (82.4)	6 (17.6)	2 22	0.210
With spouse	321	239 (74.45	82 (25.3)	3.23	0.310
Education level					
None	26	22 (84.6)	4 (15.4)	1 24	0.512
Primary	242	180 (74.4)	62 (25.6)	1.34	0.513
Secondary/Tertiary	87	65 (74.7)	22 (25.3)		
Occupation	ý				
Unemployed	313	240 (76.7)	73 (23.3)	3.05	0.001
Employed	43	27 (62.8)	16 (37.2)		0.081
Monthly income (Male	iwi Kw	acha)			
Lower	146	116 (79.5)	30 (20.5)	2 20	0.100
Higher	209	151 (72.2)	58 (27.8)	2.39	0.122
Gravidity			VERSITY		
Primigravid	136	101 (74.3)	35 (25.7)		
Secundigravid	80	65 (81.3)	15 (18.8)	2.12	0.347
Multigravid	139	101 (72.7)	38 (27.3)		
Parity					
< 4 children	228	174 (76.3)	54 (61.4)	0.42	0 510
$\geq$ 4 children	127	93 (73.2)	34 (38.6)	0.42	0.518
Knowledge					
Low	48	41 (85.4)	7 (14.6)	10.42	0.005
Moderate	141	114 (80.9)	27 (19.1)	10.42	0.005

Table 20: Distribution of IPTp-SP utilization by predisposing factors

High Attitudes	166	138 (83.1)	60 (16.9)		
Negative	63	55 (87.3)	8 (12.7)		
Neutral	222	171 (77.0)	51 (23.0)	15.73	<0.001
Positive	70	41 (58.6)	29 (41.4)		
		. ,	. ,		

<sup>a</sup> p value < 0.05

Significance by Pearson's Chi squared test

## **4.2.2.** Association between enabling factors and uptake of intermittent preventive therapy

Table 21 shows the association between enabling factors and uptake of IPTp-SP among pregnant women in the study area. The following variables showed no statistical association with the outcome variable (IPTp-SP utilization): distance, and transport costs to the nearest ANC facility; and waiting time before consultation with health provider.

In contrast, ANC attendance in terms of both timing of initiation (p < 0.001) and frequency of visits (p = 0.005) were significantly associated with uptake of IPTp-SP services. Utilization of optimal IPTp-SP was highest among respondents who initiated ANC during the first trimester (41.4%) and was lowest among those reporting late in third trimester (14.8%). In the same way, women who received adequate ANC (4 or more) visits during the course of the pregnancy were more likely to take optimal doses (32.4%) compared to those who sought fewer visits (19.3%). This result also means that among women who attended at least four ANC visits, 67.6% were unable to utilize optimal IPTp-SP.

Adherence to DOT guidelines was significantly associated with IPTp-SP (p < 0.001). Receipt of optimal IPTp-SP was likely to be higher among women taking at least one dose of SP under DOT (30.5%) than those who did not observe the DOT requirement (2.7%). Among women who did not report any SP dose under DOT (n = 75), the majority (97.3%) received inadequate doses by the time they delivered. An association was also observed between IPTp-SP receipt and exposure to health education messages at the ANC facility. Women who were adequately informed about the dangers of MiP and benefits of IPTp-SP were more likely to take optimal IPTp-SP (p < 0.001) than those who received less information (31.3% versus 13.3%). The extent to which clients were satisfied with service delivery was also seen to be significantly associated with IPTp-SP utilization (p = 0.001). Mothers who reported high satisfaction with service delivery had a higher likelihood of taking optimal IPTp-SP doses (31.6%) than those who were less satisfied (16.7%).

		IPTp-SP uti	lization - n (%)			
Variable	n	Suboptimal	Optimal	_ χ2	p l a	
		(n = 267)	(n = 88)		value <sup>a</sup>	
Gestation at first A	NC visit (trim	nester)	-			
1st	87	51 (58.6)	36 (41.4)			
2nd	241	193 (80.1)	48 (19.9)	17.35	<0.001	
3rd	27	23 (85.2)	4 (14.8)			
Number of ANC vi	sits					
< 4 (inadequate)	207	167 (80.7)	40 (19.3)	7.05	0.005	
$\geq$ 4 (adequate)	148	100 (67.6)	48 (32.4)	7.95	0.005	
At least 1 dose und	er DOT 🛛					
Yes	279	194 (69.5)	85 (30.5)	22.52	0.001	
No	75	73 (97.3)	2 (2.7)	22.53	<0.001	
Health education						
Inadequate	1128	111 (86.7)	17 (13.3)	14.00	0.001	
Adequate	227	156 (68.7)	71 (31.3)	14.22	<0.001	
Distance to ANC fa	acility					
< 1 hour	203	153 (75.4)	50 (24.6)	0.01	0.026	
$\geq 1$ hour	152	114 (75.0)	38 (25.0)	0.01	0.936	
Transport costs						
< 500 MWK	161	119 (73.9)	42 (26.1)	0.07	0.000	
$\geq$ 500 MWK	194	148 (76.3)	46 (23.7)	0.27	0.606	
Waiting time						
< 1 hour	198	143 (72.2)	55 (27.8)	0.15	0.1.42	
$\geq 1$ hour	157	124 (79.0)	33 (21.0)	2.15	0.143	
Client satisfaction						

Table 21: Distribution of IPTp-SP utilization by enabling factors

Low	162	135 (83.3)	27 (16.7)	10.54 <b>0.001</b>
High	193	132 (68.4)	61 (31.6)	10.34 0.001

<sup>a</sup> p value < 0.05

Significance by Pearson's Chi squared test

# **4.2.3.** Association between needs factors and uptake of intermittent preventive therapy

Table 22 shows the association between needs factors and uptake of IPTp-SP among pregnant women in the study area. The results showed a significant statistical association observed between the outcome variable (IPTp-SP utilization) and one of the three variables. Women's perceptions on susceptibility to MiP (p < 0.093) and severity of the condition (p < 0.176) showed no association with utilization of the service. In contrast, women's perceived benefits of using IPTp-SP (p < 0.001) influenced the extent to which the intervention was utilized. Women who acknowledged the protective benefits of IPTp-SP were more likely (37.7%) to receive the recommended SP doses than those who were ignorant of the preventive value of SP (13.0%).

		IPTp-SP utiliz	zation - n (%)		
Variable	n	Suboptimal	Optimal	χ2	p value <sup>a</sup>
		( <i>n</i> = 267)	(n = 88)		
Perceived susce	ptibility	411267814134	ยาลย		
Low	GH77AL	65 (84.4)	12 (15.6)		
Moderate	193	142 (73.6)	51 (26.4)	4.75	0.093
High	85	60 (70.6)	25 (29.4)		
Perceived severi	ty				
Low	50	40 (80.0)	10 (20.0)		
Moderate	169	132 (78.1)	37(21.9)	3.47	0.176
High	136	95 (69.9)	41 (30.1)		
Perceived benef	its				
Low	69	60 (22.5)	9 (13.0)		
Moderate	164	131 (49.1)	33 (20.1)	17.94	<0.001
High	122	76 (28.5)	46 (37.7)		

Table 22: Distribution	of IPTp-	SP utilization	by enabling factors
------------------------	----------	----------------	---------------------

### 4.3. Part C: Multivariate analysis

Binary logistic regression was executed to establish the net effect of individual variables on the utilization of IPTp-SP after controlling for other predictors. The regression model comprised of all variables that were statistically significant from the bivariate analysis. In addition, variables with p value < 0.2 from the same analysis stage were included. The final regression model consisted of the following potential predictors: occupation status, income, knowledge, attitudes, gestation at first ANC visit, number of ANC visits, receipt of at least 1 SP dose under DOT, health education, waiting time, client satisfaction, and perceived benefits of IPTp-SP.

### **4.3.1.** Predictors of utilization for intermittent preventive therapy among pregnant women

Results from the regression model show that only 2 variables showed predictive abilities after controlling for the effect of confounders using multivariate analysis (table 23). Having received at least 1 SP dose under DOT (p < 0.002) and the extent to which a woman was satisfied with delivery of services at ANC (p < 0.029) could predict to increased uptake of IPTp3+. The former predicted that receipt of IPTp3+ among women during pregnancy in the study area was 6.96 times more likely among those who complied with the DOT requirement at least once (AOR 6.96; 95% CI 2.04-23.71). In the case of client satisfaction, women who were contented with service delivery were 1.94 times more likely to receive optimal IPTp-SP doses (AOR 1.94; 95% CI 1.07-3.51). Apart from these two, the rest of the independent variables included in the regression model did not show statistical significance to predict uptake of optimal IPTp-SP among the study population.

Variable	AOR	95% CI	p value
Occupation status			
Unemployed	Ref.		
Employed	1.333	0.594-2.993	0.486
Monthly income			
Lower	Ref.		
Higher	0.998	0.549-1.814	0.994
Knowledge level			
Low	Ref.		0.320
Fair	1.142	0.409-3.189	0.799
High	1.818	0.650-5.087	0.255
Attitudes towards IPTp-SP			
Negative	Ref.		0.143
Neutral	1.141	0.460-2.833	0.776
Positive	2.271	0.758-6.804	0.143
Gestation at first ANC visit (tr	rimester)		
3rd CHULALO	Ref.	NIVERSITY	0.065
2nd	1.669	0.440-6.333	0.451
1st	0.792	0.231-2.718	0.710
Number of ANC visits attende	ed		
Inadequate (< 4)	Ref.		
Adequate ( $\geq$ 4)	1.549	0.859-2.793	0.145
At least 1 dose taken under DO	ЭТ		
No	Ref.		
Yes	6.956	2.041-23.705	0.002*

Table 23: Multiple logistic regression model of potential predictors of IPTp-SP utilization

Health education			
Inadequate	Ref.		
Adequate	0.602	0.250-1.449	0.258
Client satisfaction			
Low	Ref.		
High	1.941	1.072-3.514	0.029*
Wait times at ANC facility	shini da a		
< 1 hour	Ref.		
$\geq 1$ hour	1.113	0.629-1.971	0.712
Perceived susceptibility			
Low	Ref.		0.091
Moderate	1.249	0.539-2.893	0.605
High	0.526	0.174-1.584	0.253
Perceived severity			
Low	Ref.	3	0.995
Moderate	0.954	0.395-2.306	0.917
High CHULALONG	0.961	0.358-2.577	0.936
Perceived benefits			
Low	Ref.		0.048
Moderate	1.128	0.448-2.843	0.798
High	2.657	0.947-7.454	0.063
* Significance at $p$ -value < 0.05	Re	ference category is C	Optimal IPTp-SP

### **CHAPTER 5**

### **DISCUSSION OF RESULTS**

This cross-sectional study was aimed at exploring factors affecting the utilization IPTp-SP among women during pregnancy in rural, Lilongwe, Malawi. All the 355 mothers who were approached to participate in the study consented and gave complete information for analysis. This was not unusual finding in a country where studies without potential risks are widely embraced by the community (Ministry of Health & ICF International, 2014, 2015; National Statistical Office & ICF, 2017). Respondents were recruited from the following 6 participating health facilities; *Kabudula, Ukwe, Nathenje, Mtenthera, Mitundu, and Dickson*. In this study, the potential determinants of the outcome variable (IPTp-SP utilization) were classified into 3 groups of predisposing; enabling; and needs factors. Data collection was conducted in June 2018 using an interviewer-administered questionnaire.

### 5.1. Utilization of intermittent preventive treatment of malaria during pregnancy

For countries with steady malaria transmission such as Malawi, the WHO recommends a three-pronged approach to minimize the adverse health effects related with MiP. These include: use of LLINs; IPTp-SP; and prompt diagnosis and treatment (World Health Organisation, 2013). Based on the WHO model, Malawi's IPTp-SP programme was integrated into the focused ANC platform. The goal of the intervention is to protect every pregnant woman, her fetus and newborn from malaria related complications. through administration of SP during routine ANC visits. The current national IPTp-SP policy, modelled around WHO's guidelines, recommends the administration of at least 3 doses of SP to each eligible pregnant woman. The first dose is administered at 16 weeks of gestation, and the subsequent doses given at least 1 month apart until the woman delivers (Ministry of Health, 2014).

The indicator used to measure utilization of IPTp-SP in this current study is the proportion of mothers with documentation of receipt of optimal (3 or more) SP doses.

This coverage is used as a proxy estimate of effective IPTp-SP service delivery i.e. the percentage of target women receiving IPT3+ (Florey, 2013). Thus, respondents were asked to provide information mostly relating to the period they were expectant with their youngest child under the age of one year. Based on documented evidence from respondents' ANC cards, more than three-quarters of the respondents (77.5%) took at least one SP dose. One in every four women (24.8%) had proof of having taken the recommended IPTp-SP doses. Utilization rates from self-reported information were slightly higher; with 84.5% and 28.2% of the respondents reporting that they took at least one and three doses of SP, respectively. These differences in utilization rates might be explained by the possibility of recall and/or response bias that is characteristic with self-reported information (Nkoka, Chuang, & Chen, 2018; Odjidja & Duric, 2017). Additionally, this can be attributed to health provider's incomplete or incorrect documentation of services offered to pregnant women at the ANC clinic (Hill et al., 2013).

In general, the effectiveness coverage estimates from this study providence evidence that the IPTp-SP programme in the district is underperforming. Nonetheless, both coverage figures show significant improvement compared with estimates from the 2014 national survey which reported a 13% utilization rate for optimal IPTp-SP (Ministry of Health & ICF International, 2015). The 28.2% estimate derived from self-reported information is comparable to a 29.8% IPTp3+ coverage reported in Zomba district, eastern Malawi (Azizi et al., 2018). However, coverage of optimal IPTp-SP remains short from the RBM's 80 % target (Roll Back Malaria, 2010). Regardless of this big deficit, the upward trend in coverage of IPTp3+ reflects the country's commitment to reduce the burden of malaria.

It must be noted that the 2014 study coincided with the country's adaptation of revised IPTp-SP guidelines from the initial minimum two doses to at least three doses as recommended by the WHO. Thus, this low coverage was attributed to this policy transition period, during which implementation of the new guidelines had not been scaled up fully. In essence, the 2014 MMIS estimate only serves as the baseline for IPTp3+ coverage (Ministry of Health & ICF International, 2015).

In contrast, both coverages from this current study are lower than findings from two, more recent national surveys conducted in the country. According to the 2015/16

MDHS and 2017 MMIS, coverage of optimal IPTp-SP was estimated at 30.2%. and 41.1%, respectively (Ministry of Health & ICF, 2018; National Statistical Office & ICF, 2017). While the methodology applied in the two national household surveys are similar, the current study adopted a different methodological approach. Firstly, for study participants, this study enrolled mothers of under-one children, randomly selected from participating health facilities. On the contrary, both household surveys recruited mothers who had a live birth in the two years preceding the survey, drawn from selected enumeration areas. Secondly, while the geographic and residential scope of the surveys was national, covering both rural and urban settings, the current study was only limited to rural settings in one district. Findings from both national surveys observed variations in uptake of malaria interventions between regions, districts and the rural versus urban divide. Thirdly, while this study used the validated information on IPTp-SP receipt, the 2 surveys only utilized self-reported information which is prone to social desirability bias as respondents may over-report in order to conform to prevailing societal norms (Nkoka et al., 2018). Therefore, critical analysis of such issues could help in attempting to explain the disparities observed in IPTp-SP utilization rates across findings from these three studies.

### 5.2. Predisposing factors

In an attempt to assess the influence of predisposing factors on IPTp-SP utilization, general characteristics and health knowledge and attitudes of the respondents on MiP and IPTp-SP were assessed in this study. In previous studies, associations were established between socio-demographic characteristics like age and marital status, education and parity with effective IPTp-SP uptake. However, this study did not observe associations between these respondents' characteristics and IPTp-SP uptake.

### 5.2.1. Maternal age

In this study, more than half of the mothers (58.3%) were aged between 18 and 24 years, followed by 32.4% from the 25 - 34 years' age group. From the bivariate analysis, it was observed that age was not associated with uptake of optimal utilization of IPTp-SP (p = 0.223). This result is consistent with findings from earlier studies that determined that maternal age does not influence uptake of IPTp-SP (Azizi et al., 2018; Odjidja & Duric, 2017). However, this finding contradicts with a study in the country which

reported that 25.4% of younger mothers (<25 years) received suboptimal doses (AOR 1.98 95% CI 1.42-2.13) compared to 20.4% and 18.8% of older women belonging to the 25 - 34 and 35 - 49 age groups, respectively (Odjidja & Duric, 2017). Similar findings were documented in a study by Kibusi and colleagues in which optimal IPTp-SP was highest among the 25 - 34 age group compared those aged below 25 years (Stephen M Kibusi, Eunice Kimunai, & Courtney S Hines, 2015). In their systematic review, Simkhanda et al determined that inadequate access to youth friendly sexual and reproductive health services and negative health worker attitudes might be a major deterrent for most young expectant women (Simkhada B et al., 2008).

### 5.2.2. Marital status

Similar to findings on age, this study found no association between marital status and optimal uptake of (p = 0.310). This finding contradicts with results from another study done in another district in Malawi which determined that single or separated women, compared to their married counterparts, were more likely to receive adequate doses of IPTp. The former group felt that in the absence of spousal support, they were socially vulnerable and with increased risk of MiP infection. In addition, because they did not require permission from a spouse before going to health facility, they had increased autonomy to use the available ANC services (Azizi et al., 2018). However, it has to be noted that this study only had 34 respondents who were not married, so certainly the power was too low to observe possible differences (Cohen, West, & Aiken, 2014; McDonald JH, 2014).

## 5.2.2. Knowledge on malaria in pregnancy and attitudes towards intermittent preventive treatment

The level of knowledge and attitudes towards a particular health intervention can play an important role on the acceptability and degree to which certain services are utilized. Although most women were aware about the mosquito-malaria link, the disease was also attributed to other etiologies like weather, consumption of dirty water/food, and supernatural causation. This result is consistent with findings documented in a study conducted in the country, 25 years prior to the current study (Helitzer-Allen, Kendall, & Wirima, 1993). This is a reflection of deep rooted beliefs and perceptions among communities that have not impressively improved despite the investments in malaria pregnant women to malaria, that IPTp-SP is administered to pregnant women, the service delivery points, correct dose, number of recommended doses and interval between doses. However, just over half of the mothers demonstrated knowledge of the timing for the first dose. These findings highlight the need to intensify health communication programmes to improve specific knowledge gaps and create demand for the intervention (Roll Back Malaria, 2014). In this current study, low levels of knowledge on MiP (p = 0.005) and attitudes (p < 0.001) towards IPTp-SP were both associated with IPTp-SP utilization. For both factors, receipt of suboptimal IPTp was more likely to be reported among those with low knowledge and negative attitudes. This is logical, as misconceptions stemming from inadequate knowledge often lead to late care-seeking practices for lifesaving biomedical interventions (Launiala & Kulmala, 2006). This finding also reinforces observation by Hill and colleagues in their meta-analysis on determinants of IPTp-SP among pregnant women in sub-Saharan Africa. The authors indicated that because women had limited knowledge on the preventive value of SP, the recommended number of doses, and dosing schedule, they were less likely to receive optimal IPTp-SP (Hill et al., 2013). This realization necessitates stakeholders working on malaria programs to design client-centred health communication interventions in order to improve awareness (Exavery et al., 2014). Social and behavior change communication approaches through interpersonal and media campaigns have been successfully used in other countries to improve knowledge, influence behavior change and increase uptake of IPTp3+ (Florey, 2013). In contrast, this result contradicts with a Nigerian study which determined that knowledge of adverse effects of MiP did not significantly influence uptake of IPTp-SP (Okoronkwo & Okoye). Another study from Tanzania observed variations in treatment-seeking patterns for malaria despite the population having knowledge about the biomedical perspective of malaria (Kamat, 2008). It is important to note that for both variables, three categories were used during analysis: low/negative, moderate, and high/positive. Therefore, the placement of respondents into the intermediate category as opposed to having two discrete groups (e.g. by merging the two most lower categories) might have had an effect on the findings. For instance, mothers in the intermediate category of attitudes demonstrated their indifferent assertions towards the IPTp-SP intervention

with the likelihood of swinging to either direction on the attitudes scale. This indecision can be used to improve IPTp-SP coverage by designing communication programmes that can swing this group towards the possession of desirable attitudes. Programme efforts such as health communication can take advantage of this indecision and facilitate the graduation of this group into possessing desirable attitudes of the intervention (Roll Back Malaria, 2014).

### 5.3. Enabling factors

### 5.3.1. Antenatal care attendance

In order to achieve effective IPTp-SP coverage, the first step should involve improving ANC attendance by pregnant women. Proposals to integrate IPTp-SP as part of a broad ANC platform have been advanced on the basis that efforts to improve ANC attendance will lead to proportionate increase in the coverage of IPTp (de Jongh, Gurol–Urganci, Allen, Zhu, & Atun, 2016; World Health Organisation, 2013; World Health Organization, 2016). In this study, coverage of ANC was high and was therefore, not a major barrier. Overall, 84.0% of the respondents made at least 3 ANC visits; the average gestation at initiation of ANC was roughly mid-way through the pregnancy (4.4 months); and the mean frequency for ANC visits made was 3.3. This shows that the majority of the women attended ANC with satisfactory timing (of the first visit) and frequency; and should therefore have received the recommended 3 doses of SP. However, results show that only 24.8% of the eligible women received optimal IPTp-SP doses during pregnancy. Previous studies from Malawi and elsewhere have reported similar trends (Azizi et al., 2018; Exavery et al., 2014).

This current study established an association between ANC attendance and optimal IPTp-SP utilization. Women with early timing of the first ANC visit (p < 0.001) and adequate number of ANC visits (p < 0.001) were more likely to receive the recommended IPTp-SP doses. This finding is consistent with findings from studies conducted Malawi, Tanzania and Nigeria (Mpogoro et al., 2014; Odjidja & Duric, 2017; Okoronkwo & Okoye, 2016). However, this result contradicts with findings from a Kenyan study which did not determine such an association (Hill J, Dellicour S, et al., 2013). Given that more pregnant women start making the recommended number of

scheduled ANC visits, the number of SP doses will equally increase assuming that all other barriers such as staffing and SP stock-outs are addressed (Hill et al., 2013).

From the results, we also observe that the interaction between ANC facilities and clients was high, with 84.0% of the mothers making at least 3 ANC visits (contact coverage). Yet, this did not translate into the expected uptake of at least 3 doses of IPTp-SP estimated at 24.8% (effective coverage). This highlights the arguments raised in previous studies that ANC attendance may not actually be the key determinant to effective delivery of the IPTp-SP program (Florey, 2013; Odjidja & Duric, 2017). This also confirms the paradigm supporting the existence of gaps in the delivery of IPTp-SP service such as health worker performance and health facility level factors. Consequently, these bottlenecks lead to missed opportunities which slow down the effective coverage of the intervention (Hill J, Hoyt J, et al., 2013; Mpogoro et al., 2014). Since this current study only focused on identification of barriers limiting receipt of the intervention from the clients' perspectives, it cannot draw informed conclusions on policy and facility level factors. Nonetheless, other researchers have documented possible deterrents to effective IPTp delivery and utilization. There is literature suggesting that non-adherence to malaria treatment guidelines is common among health workers in Malawi (Kalilani-Phiri, Lungu, & Coghlan, 2011). In a Nigerian study, optimal IPTp-SP coverage was estimated at 7% and a key bottleneck identified was failure by health workers to offer SP to eligible clients (Onoka, Onwujekwe, Hanson, & Uzochukwu, 2012). In their systematic review and meta-analysis, Hill and colleagues reported that health workers possessed limited knowledge of IPTp-SP guidelines, potential side effects and preventive value of SP as key barriers (Hill et al., 2013). Moreover, studies have cited the following as limiting factors to IPTp-SP delivery: inadequate staffing (leading to long waiting times and inadequate provider-client interaction), inadequate training of health workers, drug (SP) stock outs; unavailability of supplies e.g. cups and clean drinking water to be used for DOT (Hill et al., 2013; Pell et al., 2011). Such bottlenecks linked to health worker performance and general service delivery could very well play a role in Malawi and should be thoroughly reviewed and addressed in order to realize effective coverage of this lifesaving intervention.

This finding has various potential policy implications for the national malaria control programme in Malawi. First, it advances the agenda for the full integration of IPTp-SP to reduce the number of missed opportunities for IPTp-SP delivery. Second, it questions whether all eligible pregnant women are offered to take SP at each applicable ANC visit. Thirdly, it underlines the importance of health systems strengthening in terms of health worker sufficiency and competency (training) on IPTp-SP guidelines, availability of supplies and equipment for IPTp, and the ability of health managers to use data from health information system for decision making. These should be investigated and a starting point is conducting operational research to identify specific health worker and facility level gaps that limit effective coverage of the intervention.

### 5.3.2. Distance and related transport costs to health facility

Previous studies have reported that distance to the nearest ANC and the accompanying transport costs as dominant factors of IPTp-SP receipt. It has been documented that long walking distances to ANC clinics lead to discontinuity of receiving subsequent IPTp-SP doses among pregnant women who took the initial dose (Pell et al., 2011). Similarly, the absence of reliable transport modes means that transport costs are high exposing pregnant women and their families to economic hardships, and consequently leading to high dropout rates from the intervention (Hill & Kazembe, 2006). Surprisingly, no such associations were observed in this study and this unexpected observation can be explained by different possibilities. As this was a facility-based study that recruited caregivers accessing services from under-five clinic, mothers residing outside the recommended 8 km radius from a health facility may have been left out from participation. In Malawi, besides services offered at static sites, scheduled outreach clinics for under-five services are arranged in order to reach populations living in hard-to-reach areas (Ministry of Health, 2017b; Ministry of Health & ICF International, 2014). With such potential influence from selection bias, it is likely that perspectives regarding long distances as experienced by women from under-served areas were not adequately represented by this study. The absence of association with regard to transport costs and IPTp-SP utilization might be attributed to the distribution of respondents across the two classes of income. Since most of the mothers for both optimal and suboptimal IPTp-SP utilization were likely to belong to the upper income group with a monthly income of 10,000 Malawi Kwacha, they had the capacity to cover the transport costs to access ANC services. This justification is supported by studies reviewed by Hill and others in their meta-analysis which reported higher income as a precursor for IPTp-SP optimization (Hill et al., 2013).

#### 5.3.3. Directly observed therapy

This study determined an association between taking SP under observation and utilization of IPTp-SP. Women who were not observed when ingesting the SP (DOT) were less likely to take the recommended doses than those who received at least one dose under DOT (p = 0.001). A study from Tanzania made a similar observation which showed decreasing utilization of optimal IPTp-SP among women who were permitted to take the SP at home (G. M. Mubyazi et al., 2008). Although this is against the IPTp-SP guidelines, several factors would result in the pregnant women taking the SP unobserved. These may include inadequate unavailability of essential supplies and utilities for administration of IPTp-SP in ANC facilities such as clean drinking water, and cups and inadequate staffing that often leads to poor quality services (Hill et al., 2013; G. M. Mubyazi et al., 2008; Pell et al., 2011). Low compliance with this protocol among health workers in Malawi has been documented from previous studies due to weak service monitoring measures, among other reasons (Ameh et al., 2016; Odjidja & Duric, 2017). In Nigeria, a study revealed that despite pregnant women's willingness to receive IPTp-SP, only 14% were supervised by health workers at the time of ingesting the medicine (Akinleye, Falade, & Ajayi, 2009).

During multivariate analysis, this variable maintained its significance indicative of its predictive capabilities for IPTp-SP utilization during pregnancy after controlling for the confounding effect of other variables in the regression model. Women who were observed at least once at the time of ingesting the medicine were 7 times more likely to receive optimal IPTp-SP (AOR 6.956 95% CI 2.041-23.705). Nevertheless, the accuracy of this finding is uncertain considering the wide 95% confidence interval which can be attributed to a small sample size (Bland & Altman, 1986). For future studies, a bigger sample size is recommended.

### 5.3.4. Health education

In a study conducted across 6 districts in Tanzania, there was evidence that pregnant women who were counselled on the dangers of MiP were more likely to take optimal IPTp (Exavery et al., 2014). This current study shares the same observation; women who were adequately exposed to health education messages at the clinic had better likelihood of completing IPTp-SP than those who received less health information on dangers of MiP and benefits associated with IPTp-SP (p < 0.001). This awareness among pregnant women ensures that they possess correct information which facilitates informed decision-making thereby accelerating the utilization of IPTp-SP (Hill J, Hoyt J, et al., 2013).

### 5.3.5. Client satisfaction

The level of client satisfaction was measured by assessing clients' opinions on potential bottlenecks affecting healthcare accessibility like availability of commodities (SP), waiting times and their willingness to return to the same facility in future. Clients who expressed satisfaction with services offered at ANC facilities were more likely to receive the recommended number of IPTp-SP doses (p = 0.001). Even among those with low knowledge levels, some pregnant women in the study area still took optimal IPTp-SP doses. This demonstrates the trust these women have towards health providers in administering beneficial and safe drugs (Hill J, Hoyt J, et al., 2013). This finding was expected and is aligned with the responsiveness arm of the WHO's framework for health systems strengthening (World Health Organization, 2014).

During multivariate analysis, this variable maintained its significance demonstrating it can predict IPTp-SP utilization during pregnancy after controlling for the confounding effect of other variables in the regression model. Women reporting high satisfaction with services offered at ANC clinics were 2 times more likely to receive optimal IPTp-SP (AOR 1.941 95% CI 1.072-3.514).

### 5.4. Needs factors

### 5.4.1. Perceived benefits of intermittent preventive treatment

This study showed that in general, 34.4% of the respondents had positive perspectives regarding preventive value of IPTp-SP which are an important determinant of the extent

to which the service is utilized. This study showed that among women with negative perceptions of the intervention, receipt of optimal IPTp-SP is less likely (p < 0.001). This result is in line with literature from previous studies which showed that women with inadequate IPTp-SP uptake possess low awareness on the preventive benefits of SP. In a mixed methods study, researchers in Zambia observed that although pregnant women reported mild side effects after taking SP, they were still willing to receive the drug because of its proven protective functions (Sikambale et al., 2013). In their meta-analysis on factors affecting uptake of IPTp-SP in sub-Saharan Africa, Hill et al established that among populations with widespread ignorance on benefits of IPTp-SP, fears, myths and misconceptions may arise regarding the safety of taking the drug during pregnancy (Hill J, Hoyt J, et al., 2013). If these issues are left unchecked, a sense of mistrust is created with devastating implications such as some women rejecting all medication for fear of the perceived side effects and complications allegedly caused by SP such as abortion (Pell et al., 2011).

The absence of associations between perceived susceptibility to, and severity of MiP was another result of interest. Both the Andersen's model of health service utilization and the health belief model have suggested that perspectives individuals hold about a health condition in terms of risk and severity can have potential influence on whether or not they utilize treatment and control services (Andersen, 1995; Glanz, Rimer, & Viswanath, 2008). Perhaps women's perceptions on risk and severity of MiP were significant, but not at a significant level to influence the utilization of IPTp-SP during pregnancy. The other possibility is the issue discussed under attitudes relating to the use of two levels for perceptions (low and high) during data analysis as opposed to having an intermediate category. In addition, this is confirmation that just like beliefs and attitudes, women's perceptions on their vulnerability and severity to MiP are overlooked in malaria control efforts (Ministry of Health & ICF, 2018).

## **CHAPTER 6**

## **CONCLUSION AND RECOMMENDATIONS**

#### 6.1. Conclusion

This study has established that at 24.8% coverage, the proportion of women receiving optimal IPTp for malaria during pregnancy remains low and falls short of the RBM's 80% target. The country's NMCP, in collaboration with stakeholders, needs to be commended for the steady progress that have been achieved on IPTp-SP programming. Despite these gains, there is a lot that needs to be done if this performance trajectory is to remain on an ascending course. If this gap is to be successfully bridged, the programme should have clear understanding of the determinants affecting optimization of IPTp-SP. Specifically, it will be crucial to appreciate what motivates pregnant women to receive the recommended IPTp-SP doses, and bottlenecks that encourage discontinuity after receiving the initial done. If the proportion of pregnant women defaulting subsequent doses is controlled, Malawi will be on course to become the first country to achieve effective coverage IPTp-SP. In the same way, it would be rational to understand the barriers that prevent some pregnant women from utilizing the intervention altogether in order to come up with tailor made strategies that will stimulate sustained uptake of the service.

This study attempted to identify key bottlenecks from the clients' perspectives regarding the acceptability and uptake of IPTp-SP during pregnancy. These findings add to the existing pool of evidence on IPTp-SP service delivery and also forms the basis for designing, prioritizing and/or scaling up of new or existing high impact interventions. The study shows that while associations between potential determinants and IPTp-SP receipt were observed, most of these independent variables did not show statistical significance to predict utilization of the service. In contrast to findings from previous studies that IPTp-SP is dependent on sociodemographic factors, this study did not find such associations. Rather, findings from this study suggest that suboptimal IPTp-SP utilization may be a consequence of insufficient policy implementation, health system factors, health facility barriers, and health worker performance.

Based on comparisons made with previous studies, these findings highlight contextual variations and similarities regarding obstacles to access, delivery, and utilization of IPTp-SP across different socioeconomic and geographic borders. These findings provide important insights on the delivery and utilization of the intervention, however, while they may be generalizable to the study area, similar conclusions may not be applicable to the whole country. Therefore, in order to fully understand the influence of different determinants on IPTp-SP utilization, a large scale community-based study is proposed. To achieve maximum impact on IPTp-SP coverage, stakeholders should conduct thorough barrier analysis before settling for specific bottlenecks to address. For the client-level factors that show association with IPTp-SP utilization, there is need for stakeholders to intensify health communication programs to create demand and build trust for this lifesaving intervention. Additionally, in order to effectively improve coverage of the service on a sustained basis, it will be essential for healthcare providers to address the recurring problem of missed opportunities so that demand for the intervention is consistently matched with quality service delivery.

Past efforts have mostly focusses on examining the influence of knowledge, attitudes, beliefs and practices at community on IPTp-SP optimization. However, it is equally important to explore the effect these same variables on service delivery from the policy makers' and health practitioners' perspective (World Health Organization, 2015). Findings from such studies would help to identify the critical barriers to national level project planning, decision-making, and overall performance of health workers in terms of IPTp-SP. In addition, the results can provide insights into existing barriers that restrict adapting suitable, context-specific and needs-based strategies that accelerate effective coverage of IPTp-SP. This paradigm shift of focus from the traditional community context to the health system context could contribute to organizational changes and lead to better programmes and achievement of development targets (Odjidja & Duric, 2017).

## 6.2. Strengths and limitations

#### **6.2.1.** Strengths of the study

The application of randomization techniques at all stages of the sampling process during the data collection is a methodological strength of this study. In effect, this allowed for a representative sample to be selected from the study population and thus the results could be generalizable to the study population, and regions with similar features as the study area, both locally and elsewhere.

This study used documented evidence from the respondents' ANC cards to validate the self-reported information on uptake of IPTp. Clearly, this procedure minimized the occurrence of recall and social desirability bias in as far as the outcome variable was concerned. Estimates from national surveys measuring coverage of IPTp utilization traditionally recruit eligible mothers who had had a live birth in the 2 years preceding the study period. Due to this long gap between exposure to a service and the timing of the interview, some respondents may have forgotten some important details leading to recall bias. Therefore, in order to reduce this bias, a modified inclusion criterion was used for this study in which only mothers of under-one children were enrolled. This study also adapted items from validated and reliable questionnaires that have been widely used in different settings.

## 6.2.2. Limitations of the study

A number of potential limitations for the study design should be noted. Firstly, for most of the variables, the findings are based on self-reported information as provided by study participants. Moreover, there was a delay of more than 1 year between the time respondents utilized the services and the study period. It could be that respondents had forgotten some important details and therefore, recall bias might have been a limiting factor. Therefore, the twin problems of recall and social desirability biases may have affected the results to some extent. In order to reduce the effect of such limitations, the data used for the analysis on the outcome variable (IPTp utilization) was based on verified, documented evidence from participants' ANC cards. Furthermore, to reduce occurrence of the same biases, participation into the study was restricted to women with a live birth in the previous one year preceding the survey. This was a departure from the standard procedure used by the MDHS and MMIS, national surveys which enroll mothers with a live birth in the two years prior to the survey.

As this was a facility-based study, it was liable to selection bias because women who do not use these facilities were constructively left out from participation. Moreover, it meant that respondents were interviewed outside their natural home environment and some of them may have felt uncomfortable leading to inability to express their opinions fully. To counter this challenge, interviewers gave thorough explanation about the purpose and expected benefits from the study.

Furthermore, causal inferences cannot be established because the study design was cross-sectional and therefore, the findings only provide a single point and snapshot reference. Lastly, the study mostly explored the client-level perspectives leaving out health system level variables that significantly contribute to deficiencies in health service delivery. Despite the cited limitations, we believe that these findings generate useful evidence on the IPTp service utilization and will therefore guide future policy direction in Malawi and other sub-Saharan countries.

## 6.2.3. Expected benefit and application

Study findings will inform policy direction and design of strategies to achieve optimal utilization of IPTp-SP in the study area and elsewhere. Equipped with information on the key bottlenecks to service utilization, the NMCP and stakeholders will be able to work around the identified barriers with affected communities to implement strategies that attract and encourage pregnant women to attend ANC clinics and utilize IPTp-SP services optimally.

# 6.3. Recommendations ลงกรณ์มหาวิทยาลัย

This study has highlighted the various factors that impede utilization of IPTp-SP in the study area. In order to improve coverage of the intervention in the short and medium term, stakeholders will have to design and implement strategies that offer cost-effective solutions to the identified challenges. Therefore, the following recommendations are proposed for consideration:

#### 6.3.1. Stakeholder and programme recommendations

1. During the interviews with respondents, it was evident that self-reported information was inconsistent with records in the ANC cards. While this can be attributed to recall or response bias from the participants, it also points to the possibility of poor documentation of services offered into clients' ANC cards at

health facilities. Therefore, the DHO should ensure that health providers manning ANC units are recording correct and complete information not only in registers, but also in ANC cards. This can be done through routine supervisory and monitoring visits to health facilities.

- 2. Findings from this study show the predictive effect of administration of SP under DOT. Thus, in order to improve IPTp-SP utilization, NMCP in collaboration with DHO should ensure that health workers comply with this guideline by strengthening supportive supervision, conducting refresher courses for health workers, and providing DOT equipment and IPTp-SP guidelines among others.
- Health workers should deliver effective health education and counseling services to reinforce pregnant women's trust regarding the intervention. This should not only take place at facility level, but also in the wider community.
- 4. To complement health workers' efforts in raising awareness on IPTp-SP, other stakeholders should amplify health communication programs, with the involvement of the influential leaders, to create demand for the intervention.
- 5. To avoid missed opportunity incidences, the DHO should ensure that IPTp-SP services are consistently available through deployment of health workers in underserved areas, maintenance of the supply chain to avoid SP stock outs.
- 6. NMCP should continue working with the reproductive health directorate in order to achieve full integration of the IPTp-SP into the focused ANC platform.
- 7. To achieve IPTp-SP optimization, health systems strengthening is crucial in terms of health workforce adequacy, competencies, availability of supplies and equipment, and use of data from health information system for decision making.

## 6.3.2. Future studies

 In order to reduce biases associated with self-reported information, future research studies including national surveys (MMIS and MDHS) should use documented evidence for estimation of IPTp-SP coverage.

- 2. Future quantitative research should be community-based, conducted on a large scale in order to obtain generalizable findings.
- 3. Community-based qualitative research should be commissioned to investigate explanatory links for the identified barriers to utilization of IPTp-SP.
- 4. Future studies should scrutinize the diversity of knowledge, attitudes, and perceptions among women of child bearing age regarding malaria in pregnancy and IPTp-SP for programmes to effectively implement targeted community engagement and health education interventions.
- 5. Lastly, so far attention has been paid to exploring community knowledge, attitudes and practices in order to improve compliance with treatment regimens and preventive services ignoring the
- 6. NMCP should conduct operational research to investigate health system factors limiting the acceleration of IPTp-SP optimization. Using quantitative, qualitative or mixed methods, this investigation should examine the knowledge, attitudes and practices of health workers and programme planners working in malaria prevention.
- 7. Besides the traditional household survey exploring community level factors, future malaria indicator surveys should expand their scope to assess service provision.

จุฬาลงกรณ์มหาวิทยาลัย Chulalongkorn University

## REFERENCES



**Chulalongkorn University** 

- Abdi, H. (2003). Multivariate analysis. *Encyclopedia for research methods for the social sciences. Thousand Oaks: Sage*, 699-702.
- African Union. (2001). Abuja declaration on HIV/AIDS, tuberculosis and other related infectious diseases. *OAU/SPS/Abuja/3*, 27.
- Akinleye, S. O., Falade, C. O., & Ajayi, I. O. (2009). Knowledge and utilization of intermittent preventive treatment for malaria among pregnant women attending antenatal clinics in primary health care centers in rural southwest, Nigeria: a cross-sectional study. *BMC pregnancy and childbirth*, 9(1), 28.
- Ameh, S., Owoaje, E., Oyo-Ita, A., Kabiru, C. W., Akpet, O. E. O., Etokidem, A., . . . Ekpenyong, N. (2016). Barriers to and determinants of the use of intermittent preventive treatment of malaria in pregnancy in Cross River State, Nigeria: a cross-sectional study. *BMC Pregnancy & Childbirth*, 16, 1-9. doi:10.1186/s12884-016-0883-2
- Andersen, R. M. (1995). Revisiting the Behavioral Model and Access to Medical Care: Does it Matter? *Journal of Health and Social Behavior*, 36(1), 1-10. doi:10.2307/2137284
- Ashwood-Smith, H., Coombes, Y., Kaimila, N., Bokosi, M., & Lungu, K. (2002). Availability and use of sulphadoxine-pyrimethamine (SP) in pregnancy in Blantyre district: A Safe Motherhood and BIMI Joint Survey. *Malawi Medical Journal*, 14(1), 8-11.
- Ayiisi Evans A. (2017). Knowledge and Utilization of Intermittent Preventive Treatment (Ipt) for Malaria Control Among Pregnant Women Attending Antenatal Clinics in the Sunyani West District of Ghana. Science Journal of Public Health, 5( No. 3), 254-262. doi:10.11648/j.sjph.20170503.24
- Azizi, S. C., Chongwe, G., Chipukuma, H., Jacobs, C., Zgambo, J., & Michelo, C. (2018). Uptake of intermittent preventive treatment for malaria during pregnancy with Sulphadoxine-Pyrimethamine (IPTp-SP) among postpartum women in Zomba District, Malawi: a cross-sectional study. *BMC pregnancy* and childbirth, 18(1), 108.
- Bland, J. M., & Altman, D. G. (1986). Statistical methods for assessing agreement between two methods of clinical measurement. *Lancet*, 1(8476), 307-310.
- Bowie C. (2011). Burden of Disease Estimates for 2011 and the Potential Effects of the Essential Health Package on Malawi's Health Burden.
- Breman J.G. (2001). The ears of the hippopotamus: manifestations, determinants, and estimates of the malaria burden. *Am J Trop Med Hyg*, 64(1-2 Suppl), 1-11. doi:doi:<u>https://doi.org/10.4269/ajtmh.2001.64.1</u>
- Breman, J. G., Mills, A., Snow, R. W., Mulligan, J.-A., Lengeler, C., Mendis, K., ... White, N. J. (2006). Conquering malaria.
- Brooke, J. (1996). SUS-A quick and dirty usability scale. Usability evaluation in *industry*, 189(194), 4-7.
- Bruce-Chwatt LJ. (1988). History of malaria from prehistory to eradication. In Wernsdorfer W & McGregor I (Eds.), *Malaria: Principles and Practice of Microbiology* (1st ed ed.). Edinburgh, United Kingdom,: Churchill Livingstone.
- Carter, R., & Mendis, K. N. (2002). Evolutionary and historical aspects of the burden of malaria. *Clin Microbiol Rev*, 15(4), 564-594.
- Cartwright F. (1991). Disease and History. New York: Dorset Press.

- Centers for Disease Control and Prevention. (2017, December 22, 2017). Malaria. Retrieved from <u>https://www.cdc.gov/malaria/</u>
- Champion, V., & Skinner CS. (2008). The Health Belief Model. In GLANZ K, RIMER BK, & VISWANATH K (Eds.), *Health Behavior and Health Education : Theory, Research, and Practice* (4th ed.). San Francisco: Jossey-Bass.
- Chibwana, A. I., Mathanga, D. P., Chinkhumba, J., & Campbell, C. H., Jr. (2009). Socio-cultural predictors of health-seeking behaviour for febrile under-five children in Mwanza-Neno district, Malawi. *Malar J*, 8, 219. doi:10.1186/1475-2875-8-219
- Chuma, J., Okungu, V., Ntwiga, J., & Molyneux, C. (2010). Towards achieving Abuja targets: identifying and addressing barriers to access and use of insecticides treated nets among the poorest populations in Kenya. *BMC Public Health*, 10(1), 137.
- Cochran, W. G. (2007). Sampling techniques: John Wiley & Sons.
- Cohen, P., West, S. G., & Aiken, L. S. (2014). *Applied multiple* regression/correlation analysis for the behavioral sciences: Psychology Press.
- de Jongh, T. E., Gurol–Urganci, I., Allen, E., Zhu, N. J., & Atun, R. (2016). Integration of antenatal care services with health programmes in low–and middle–income countries: systematic review. *Journal of global health*, 6(1).
- Dellicour, S., Tatem, A. J., Guerra, C. A., Snow, R. W., & ter Kuile, F. O. (2010). Quantifying the number of pregnancies at risk of malaria in 2007: a demographic study. *PLoS Med*, 7(1), e1000221. doi:10.1371/journal.pmed.1000221
- Eisele, T. P., Larsen, D. A., Anglewicz, P. A., Keating, J., Yukich, J., Bennett, A., ... Steketee, R. W. (2012). Malaria prevention in pregnancy, birthweight, and neonatal mortality: a meta-analysis of 32 national cross-sectional datasets in Africa. *Lancet Infect Dis*, 12(12), 942-949. doi:10.1016/S1473-3099(12)70222-0
- Every Woman Every Child. (2015). THE GLOBAL STRATEGY FOR WOMEN'S, CHILDREN'S AND ADOLESCENTS' HEALTH (2016-2030). Retrieved from <u>http://www.everywomaneverychild.org/wp-</u> <u>content/uploads/2016/12/EWEC\_Global\_Strategy\_EN\_inside\_LogoOK\_web.</u> <u>pdf</u>
- Exavery, A., Mbaruku, G., Mbuyita, S., Makemba, A., Kinyonge, I. P., & Kweka, H. (2014). Factors affecting uptake of optimal doses of sulphadoxinepyrimethamine for intermittent preventive treatment of malaria in pregnancy in six districts of Tanzania. *Malaria Journal*, 13(1), 22.
- FDA. (2018). Product Information. Fansidar (sulfadoxine-pyrimethamine). Retrieved from

https://www.accessdata.fda.gov/drugsatfda\_docs/label/2016/90431orig1s010lb 1.pdf

- Feldt, L. S. (1969). A test of the hypothesis that cronbach's alpha or kuder-richardson coefficient twenty is the same for two tests. *Psychometrika*, 34(3), 363-373.
- Florey, L. (2013). Preventing malaria during pregnancy in sub-Saharan Africa: Determinants of effective IPTp delivery.

- Gathirua-Mwangi, W. G., Monahan, P. O., Stump, T., Rawl, S. M., Skinner, C. S., & Champion, V. L. (2016). Mammography Adherence in African-American Women: Results of a Randomized Controlled Trial. *Annals of Behavioral Medicine*, 50(1), 70-78. doi:10.1007/s12160-015-9733-0
- Glanz, K., Rimer, B. K., & Viswanath, K. (2008). *Health behavior and health education: theory, research, and practice*: John Wiley & Sons.
- Gliem, J. A., & Gliem, R. R. (2003). *Calculating, interpreting, and reporting Cronbach's alpha reliability coefficient for Likert-type scales.*
- Gudleski, G. D., Satchidanand, N., Dunlap, L. J., Tahiliani, V., Li, X., Keefer, L., . . . Representing the, I. O. S. R. G. (2017). Predictors of medical and mental health care use in patients with irritable bowel syndrome in the United States. *Behaviour research and therapy*, 88, 65-75. doi:10.1016/j.brat.2016.07.006
- Guyatt, H. L., & Snow, R. W. (2001). Malaria in pregnancy as an indirect cause of infant mortality in sub-Saharan Africa. *Transactions of the Royal Society of Tropical Medicine and Hygiene*, 95(6), 569-576. doi:Doi 10.1016/S0035-9203(01)90082-3
- Guyatt, H. L., & Snow, R. W. (2004). Impact of malaria during pregnancy on low birth weight in sub-Saharan Africa. *Clin Microbiol Rev*, 17(4), 760-769, table of contents. doi:10.1128/CMR.17.4.760-769.2004
- Harry, T., Jane, B., Rosalynn, O., Anna, R., Edmund, B., Brian, G., & Daniel, C. (2007). Comparison of the therapeutic efficacy of chloroquine and sulphadoxine-pyremethamine in children and pregnant women. *Tropical Medicine & International Health*, 12(11), 1288-1297. doi:doi:10.1111/j.1365-3156.2007.01927.x
- Helitzer-Allen, D. L., Kendall, C., & Wirima, J. J. (1993). The role of ethnographic research in malaria control: an example from Malawi. *Research in the Sociology of Health Care*, 10, 269-286.
- Hill J, Dellicour S, Bruce J, Ouma P, Smedley J, Otieno P, . . . Hamel M. (2013). Effectiveness of antenatal clinics to deliver intermittent preventive treatment and insecticide treated nets for the control of malaria in pregnancy in Kenya. *PLoS One*, 8(6), e64913.
- Hill J, Hoyt J, van Eijk AM, D'Mello-Guyett L, Kuile FO, Steketee R, ... Webster J. (2013). Factors Affecting the Delivery, Access, and Use of Interventions to Prevent Malaria in Pregnancy in Sub-Saharan Africa: A Systematic Review and MetaAnalysis. *PLOS Medicine*.
- Hill, J., Hoyt, J., van Eijk, A. M., D'Mello-Guyett, L., Ter Kuile, F. O., Steketee, R., .
  . Webster, J. (2013). Factors affecting the delivery, access, and use of interventions to prevent malaria in pregnancy in sub-Saharan Africa: a systematic review and meta-analysis. *PLoS Med*, 10(7), e1001488. doi:10.1371/journal.pmed.1001488
- Hill, J., & Kazembe, P. (2006). Reaching the Abuja target for intermittent preventive treatment of malaria in pregnancy in African women: a review of progress and operational challenges. *Trop Med Int Health*, 11(4), 409-418. doi:10.1111/j.1365-3156.2006.01585.x
- Holtz, T. H., Patrick Kachur, S., Roberts, J. M., Marum, L. H., Mkandala, C., Chizani, N., . . . Parise, M. E. (2004). Use of antenatal care services and intermittent

preventive treatment for malaria among pregnant women in Blantyre District, Malawi. *Tropical Medicine & International Health*, 9(1), 77-82.

- Ibrahim, H., Maya, E. T., Issah, K., Apanga, P. A., Bachan, E. G., & Noora, C. L. (2017). Factors influencing uptake of intermittent preventive treatment of malaria in pregnancy using sulphadoxine pyrimethamine in Sunyani Municipality, Ghana. *Pan African Medical Journal*, 28(122).
- Ikeako, L. C., Onah, H. E., & Iloabachie, G. C. (2006). Influence of formal maternal education on the use of maternityservices in Enugu, Nigeria. *Journal of Obstetrics and Gynaecology*, 26(1), 30-34. doi:10.1080/01443610500364004
- Institute of Medicine. (2004). Saving Lives, Buying Time: Economics of Malaria Drugs in an Age of Resistance. Washington, DC: The National Academies Press.
- Jahangir, E., Irazola, V., & Rubinstein, A. (2012). Need, enabling, predisposing, and behavioral determinants of access to preventative care in Argentina: analysis of the national survey of risk factors. *PLoS One*, 7(9), e45053.
- Jallow, I. K., Chou, Y.-J., Liu, T.-L., & Huang, N. (2012). Women's perception of antenatal care services in public and private clinics in the Gambia. *International Journal for Quality in Health Care*, 24(6), 595-600. doi:10.1093/intqhc/mzs033
- Jarcho, S. (1984). Laveran's discovery in the retrospect of a century. *Bull Hist Med*, 58(2), 215-224.
- Kalilani-Phiri, L. V., Lungu, D., & Coghlan, R. (2011). Knowledge and malaria treatment practices using artemisinin combination therapy (ACT) in Malawi: survey of health professionals. *Malaria Journal*, 10(1), 279.
- Kamat, V. R. (2008). Dying under the bird's shadow: Narrative representations of Degedege and child survival among the Zaramo of Tanzania. *Medical anthropology quarterly*, 22(1), 67-93.
- Karlen A. (1995). Man and Microbes: Disease and Plagues in History and Modern Times. New York,: G.P. Putnam.
- Katz, M. H. (2011). *Multivariable analysis: a practical guide for clinicians and public health researchers*: Cambridge university press.
- Kayentao, K., Garner, P., van Eijk, A. M., Naidoo, I., Roper, C., Mulokozi, A., . . . ter Kuile, F. O. (2013). Intermittent preventive therapy for malaria during pregnancy using 2 vs 3 or more doses of sulfadoxine-pyrimethamine and risk of low birth weight in Africa: systematic review and meta-analysis. *JAMA*, 309(6), 594-604. doi:10.1001/jama.2012.216231
- Kibusi, S. M., Kimunai, E., & Hines, C. S. (2015). Predictors for uptake of intermittent preventive treatment of malaria in pregnancy (IPTp) in Tanzania. *BMC Public Health*, 15(1), 540.
- Kibusi, S. M., Kimunai, E., & Hines, C. S. (2015). Predictors for uptake of intermittent preventive treatment of malaria in pregnancy (IPTp) in Tanzania. *BMC Public Health*, 15(1), 1-8. doi:10.1186/s12889-015-1905-0
- Lam, Y., Broaddus, E. T., & Surkan, P. J. (2013). Literacy and healthcare-seeking among women with low educational attainment: analysis of cross-sectional data from the 2011 Nepal Demographic and Health Survey. *Int J Equity Health*, 12, 95. doi:10.1186/1475-9276-12-95

- Launiala A, & Honkasalo, M. L. (2007). Ethnographic study of factors influencing compliance to intermittent preventive treatment of malaria during pregnancy among Yao women in rural Malawi. *Trans R Soc Trop Med Hyg*, 101(10), 980-989. doi:10.1016/j.trstmh.2007.04.005
- Launiala, A., & Honkasalo, M.-L. (2007). Ethnographic study of factors influencing compliance to intermittent preventive treatment of malaria during pregnancy among Yao women in rural Malawi. *Transactions of the Royal Society of Tropical Medicine and Hygiene*, 101(10), 980-989.
- Launiala, A., & Kulmala, T. (2006). The importance of understanding the local context: Women's perceptions and knowledge concerning malaria in pregnancy in rural Malawi. *Acta Tropica*, 98(2), 111-117. doi:https://doi.org/10.1016/j.actatropica.2005.12.008
- Lindblade, K. A., Mwandama, D., Mzilahowa, T., Steinhardt, L., Gimnig, J., Shah, M., . . . Mathanga, D. P. (2015). A cohort study of the effectiveness of insecticide-treated bed nets to prevent malaria in an area of moderate pyrethroid resistance, Malawi. *Malar J*, 14(1), 31. doi:10.1186/s12936-015-0554-1
- MacCallum, R. C., Zhang, S., Preacher, K. J., & Rucker, D. D. (2002). On the practice of dichotomization of quantitative variables. *Psychological methods*, 7(1), 19.
- Malaria in Pregnancy Consortium. (2011). Mission statement. Retrieved from <u>http://www.mip-consortium.org/about\_us/mission.htm</u>
- Marchant, T., Nathan, R., Jones, C., Mponda, H., Bruce, J., Sedekia, Y., . . . Hanson, K. (2008). Individual, facility and policy level influences on national coverage estimates for intermittent preventive treatment of malaria in pregnancy in Tanzania. *Malar J*, 7, 260. doi:10.1186/1475-2875-7-260
- Margaret Kweku, Michael Ofori, Wisdom Takramah, Wisdom Kudzo Axame, Richard Owusu, Phyllis Atta Parbey, . . . Martin Adjuik. (2017). Assessment of Coverage and Mothers' Knowledge on SP-IPTp Implementation and Factors Associated with High Knowledge in the Hohoe Municipality of Ghana. *EC Psychology and Psychiatry*, 4.4, 120-131.
- Maslove, D. M., Mnyusiwalla, A., Mills, E. J., McGowan, J., Attaran, A., & Wilson, K. (2009). Barriers to the effective treatment and prevention of malaria in Africa: A systematic review of qualitative studies. *BMC International Health and Human Rights*, 9(1), 26. doi:10.1186/1472-698X-9-26
- Mathanga, D. P., Mwandama, D. A., Bauleni, A., Chisaka, J., Shah, M. P., Landman, K. Z., . . . Steinhardt, L. C. (2015). The effectiveness of long-lasting, insecticide-treated nets in a setting of pyrethroid resistance: a case-control study among febrile children 6 to 59 months of age in Machinga District, Malawi. *Malar J*, 14(1), 457. doi:10.1186/s12936-015-0961-3
- Mbonye AK, Neema S, & Magnussen P. (2006a). Perceptions on use of sulfadoxinepyrimethamine in pregnancy and the policy implications for malaria control in Uganda. *Health Policy*, 77(3), 279-289. doi:10.1016/j.healthpol.2005.07.020
- Mbonye AK, Neema S, & Magnussen P. (2006b). Preventing malaria in pregnancy: a study of perceptions and policy implications in Mukono district, Uganda. *Health Policy Plan*, 21(1), 17-26. doi:10.1093/heapol/czj002

- Mbonye, A. K., Neema, S., & Magnussen, P. (2005). Preventing malaria in pregnancy: a study of perceptions and policy implications in Mukono district, Uganda. *Health policy and planning*, 21(1), 17-26.
- McDonald JH. (2014). *Handbook of Biological Statistics* (3rd Ed.). Baltimore, Maryland.: Sparky House Publishing,.
- McGready, R., Lee, S. J., Wiladphaingern, J., Ashley, E. A., Rijken, M. J., Boel, M., . . Nosten, F. H. (2012). Adverse effects of falciparum and vivax malaria and the safety of antimalarial treatment in early pregnancy: a population-based study. *Lancet Infect Dis*, 12(5), 388-396. doi:10.1016/S1473-3099(11)70339-5
- Menendez, C., Bardaji, A., Sigauque, B., Sanz, S., Aponte, J. J., Mabunda, S., & Alonso, P. L. (2010). Malaria Prevention with IPTp during Pregnancy Reduces Neonatal Mortality. *PLoS One*, 5(2), e9438. doi:ARTN e9438
- 10.1371/journal.pone.0009438
- Miller, R. L., Ikram, S., Armelagos, G. J., Walker, R., Harer, W. B., Shiff, C. J., ... Maret, S. M. (1994). Diagnosis of Plasmodium falciparum infections in mummies using the rapid manual ParaSight-F test. *Trans R Soc Trop Med Hyg*, 88(1), 31-32.
- Ministry of Health. (2014). *Malaria in Pregnancy: Guidelines for Health Workers in Malawi*. Lilongwe.
- Ministry of Health. (2015). *Health Management Information System Report (Malawi)*. Lilongwe.
- Ministry of Health. (2017a). *District Implementation Plan (Lilongwe)* 2017-2018. Lilongwe.
- Ministry of Health. (2017b). *Malaria Strategic Plan* (2017 2022). Lilongwe, Malawi.
- Ministry of Health. (2017c). *Malawi Health Sector Strategic Plan II* (2017 2022). Lilongwe.
- Ministry of Health, & ICF. (2018). *Malawi Malaria Indicator Survey* 2017. Lilongwe, Malawi.
- Ministry of Health, & ICF International. (2014). *Malawi Service Provision Assessment (MSPA)* 2013-14. Retrieved from Lilongwe, Malawi, and Rockville, Maryland, USA:
- Ministry of Health, & ICF International. (2015). *Malawi Malaria Indicator Survey* 2014. Lilongwe and Calverton.
- Mitiku, I., & Assefa, A. (2017). Caregivers' perception of malaria and treatmentseeking behaviour for under five children in Mandura District, West Ethiopia: a cross-sectional study. *Malaria Journal*, 16(1), 144.
- Mpogoro, F. J., Matovelo, D., Dosani, A., Ngallaba, S., Mugono, M., & Mazigo, H. D. (2014). Uptake of intermittent preventive treatment with sulphadoxine-pyrimethamine for malaria during pregnancy and pregnancy outcomes: a cross-sectional study in Geita district, North-Western Tanzania. *Malaria Journal*, 13(1), 455.
- Msyamboza, K. P., Savage, E. J., Kazembe, P. N., Gies, S., Kalanda, G., D'Alessandro, U., & Brabin, B. J. (2009). Community-based distribution of sulfadoxine-pyrimethamine for intermittent preventive treatment of malaria during pregnancy improved coverage but reduced antenatal attendance in

southern Malawi. *Trop Med Int Health*, 14(2), 183-189. doi:10.1111/j.1365-3156.2008.02197.x

- Mubyazi, G., Bloch, P., Kamugisha, M., Kitua, A., & Ijumba, J. (2005). Intermittent preventive treatment of malaria during pregnancy: a qualitative study of knowledge, attitudes and practices of district health managers, antenatal care staff and pregnant women in Korogwe District, North-Eastern Tanzania. *Malar J*, 4, 31. doi:10.1186/1475-2875-4-31
- Mubyazi GM, Bloch P, Magnussen P, Olsen ØE, Byskov J, Hansen KS, & Bygbjerg IC. (2010). Women's experiences and views about costs of seeking malaria chemoprevention and other antenatal services: a qualitative study from two districts in rural Tanzania. *Malaria Journal*, 9(1), 54.
- Mubyazi, G. M., Bygbjerg, I. C., Magnussen, P., Olsen, Ø., Byskov, J., Hansen, K. S., & Bloch, P. (2008). Prospects, achievements, challenges and opportunities for scaling-up malaria chemoprevention in pregnancy in Tanzania: the perspective of national level officers. *Malaria Journal*, 7(1), 135.
- Mushi, A. K., Schellenberg, J., Mrisho, M., Manzi, F., Mbuya, C., Mponda, H., . . . Pool, R. (2008). Development of behaviour change communication strategy for a vaccination-linked malaria control tool in southern Tanzania. *Malaria Journal*, 7(1), 191.
- Mwendera, C. A., de Jager, C., Longwe, H., Phiri, K., Hongoro, C., & Mutero, C. M. (2016). Facilitating factors and barriers to malaria research utilization for policy development in Malawi. *Malar J*, 15(1), 512. doi:10.1186/s12936-016-1547-4
- Mwendera, C. A., de Jager, C., Longwe, H., Phiri, K., Hongoro, C., & Mutero, C. M. (2017). Changing the policy for intermittent preventive treatment with sulfadoxine-pyrimethamine during pregnancy in Malawi. *Malar J*, 16(1), 84. doi:10.1186/s12936-017-1736-9
- National Institute of Allergy and Infectious Diseases. (2016, March 4, 2016). Malaria Parasite, Mosquito, and Human Host. Retrieved from https://www.niaid.nih.gov/diseases-conditions/malaria-parasite
- National Statistical Office. (2008). *Malawi Poulation and Housing Census -* 2008. Zomba Retrieved from <u>http://www.nsomalawi.mw</u>.
- National Statistical Office. (2015). *Malawi MDG Endline Survey* 2014. Zomba, Malawi
- National Statistical Office, & ICF. (2017). *Malawi Demographic and Health Survey* 2015-16. Zomba, Malawi and Rockville, Maryland, USA. Retrieved from <u>https://dhsprogram.com/pubs/pdf/FR319/FR319.pdf</u>.
- Nganda, R. Y., Drakeley, C., Reyburn, H., & Marchant, T. (2004). Knowledge of malaria influences the use of insecticide treated nets but not intermittent presumptive treatment by pregnant women in Tanzania. *Malaria Journal*, 3(1), 42.
- Nkoka, O., Chuang, T.-W., & Chen, Y.-H. (2018). Association between timing and number of antenatal care visits on uptake of intermittent preventive treatment for malaria during pregnancy among Malawian women. *Malaria Journal*, 17(1), 211.

- Odjidja, E. N., & Duric, P. (2017). Evaluation of demand and supply predictors of uptake of intermittent preventive treatment for malaria in pregnancy in Malawi. *MalariaWorld Journal*.
- Okiro E, Noor MA, Malinga J, Mitto B, Mundia CW, & Ali D. (2014). An epidemiological profile of malaria and its control in Malawi.
- Okoronkwo, I., & Okoye, H. Factors Influencing Utilization of Intermittent Preventive Treatment and Long Lasting Insecticide Treated Bed Nets by Pregnant Women in Anambra State, Nigeria.
- Okoronkwo, I., & Okoye, H. (2016). Factors Influencing Utilization of Intermittent Preventive Treatment and Long Lasting Insecticide Treated Bed Nets by Pregnant Women in Anambra State, Nigeria.
- Onoka, C. A., Hanson, K., & Onwujekwe, O. E. (2012). Low coverage of intermittent preventive treatment for malaria in pregnancy in Nigeria: demand-side influences. *Malaria Journal*, 11(1), 82.
- Onoka, C. A., Onwujekwe, O. E., Hanson, K., & Uzochukwu, B. S. (2012). Suboptimal delivery of intermittent preventive treatment for malaria in pregnancy in Nigeria: influence of provider factors. *Malaria Journal*, 11(1), 317.
- Parliament of Malawi. (1994). *Consitution of the Republic of Malawi*. Retrieved from <u>https://www.malawilii.org/mw/consolidated\_legislation/</u>.
- Pell, C., Straus, L., Andrew, E. V., Menaca, A., & Pool, R. (2011). Social and cultural factors affecting uptake of interventions for malaria in pregnancy in Africa: a systematic review of the qualitative research. *PLoS One*, 6(7), e22452. doi:10.1371/journal.pone.0022452
- Peters P.J. (2007). Safety and toxicity of sulfadoxine-pyrimethamine: implications for malaria prevention in pregnancy using intermittent preventive treatment. *Drug Safety*, 30 (6), 481-501.
- Phiri, P. W. C., Rattanapan, C., & Mongkolchati, A. (2015). Determinants of postnatal service utilisation among mothers in rural settings of Malawi. *Health* & social care in the community, 23(5), 493-501.
- Ports, K. A., Reddy, D. M., & Rameshbabu, A. (2013). Barriers and facilitators to HPV vaccination: perspectives from Malawian women. *Women & health*, 53(6), 630-645.
- President's Malaria Initiative. (2017). *Eleventh Annual Report to Congress*. Retrieved from Washington DC: <u>https://www.pmi.gov/about/pmi-annual-report-2017</u>
- Rogerson, S. J., Chaluluka, E., Kanjala, M., Mkundika, P., Mhango, C., & Molyneux, M. E. (2000). Intermittent sulfadoxine-pyrimethamine in pregnancy: effectiveness against malaria morbidity in Blantyre, Malawi, in 1997–1999. *Transactions of the Royal Society of Tropical Medicine and Hygiene*, 94(5), 549-553. doi:10.1016/S0035-9203(00)90083-X
- Roll Back Malaria. (2010). The Abuja Declaration on Roll Back Malaria in Africa by African Heads of States and Governments. 2000. In.
- Roll Back Malaria. (2014). Malaria behaviour change communication (BCC) Indicator Reference Guide. *Geneva*2014.
- Roll Back Malaria Partnership. (2008). *The Global Malaria Action Plan for a Malaria Free World*: Roll Back Malaria Partnership.
- Satvinder S. Dhingra , M. P. H., Matthew Zack , M. D., M.P.H. ,, Tara Strine , M. P. H., William S. Pearson , P. D., & Lina Balluz , S. D. (2010). Determining

Prevalence and Correlates of Psychiatric Treatment With Andersen's Behavioral Model of Health Services Use. *Psychiatric Services*, 61(5), 524-528. doi:10.1176/ps.2010.61.5.524

- Sherman IW. (1998). A brief history of malaria and discovery of the parasite's life cycle. In Sherman IW (Ed.), *Malaria: Parasite Biology, Pathogenesis and Protection*. Washington, DC.: ASM.
- Sikambale, C., Halwindi, H., & Baboo, K. (2013). Factors influencing utilization of intermittent presumptive treatment of malaria (IPTp) services by pregnant women in Sesheke district of Western Province Zambia. *Medical Journal of Zambia*, 40(1), 24-32.
- Simkhada B, Teijlingen ER van, Porter M, & Simkhada P. (2008). Factors affecting the utilization of antenatal care in developing countries: systematic review of the literature. *Journal of advanced nursing*, 61(3), 244-260.
- Singh, B., & Daneshvar, C. (2013). Human infections and detection of Plasmodium knowlesi. *Clin Microbiol Rev*, 26(2), 165-184. doi:10.1128/CMR.00079-12
- Stekelenburg, J., Kyanamina, S., Mukelabai, M., Wolffers, I., & Roosmalen, J. v. (2004). Waiting too long: low use of maternal health services in Kalabo, Zambia. *Tropical Medicine & International Health*, 9(3), 390-398.
- Steketee, R. W., Nahlen, B. L., Parise, M. E., & Menendez, C. (2001). The burden of malaria in pregnancy in malaria-endemic areas. Am J Trop Med Hyg, 64(1-2 Suppl), 28-35. doi:doi:https://doi.org/10.4269/ajtmh.2001.64.28
- Stephen, A. A., Wurapa, F., Afari, E. A., Sackey, S. O., Malm, K. L., & Nyarko, K. M. (2016). Factors influencing utilization of intermittent preventive treatment for pregnancy in the Gushegu district, Ghana, 2013. *Pan Afr Med J*, 25(Suppl 1), 4. doi:10.11604/pamj.supp.2016.25.1.6169
- Tarimo, D. S. (2007). Appraisal on the prevalence of malaria and anaemia in pregnancy and factors influencing uptake of intermittent preventive therapy with sulfadoxine-pyrimethamine in Kibaha district, Tanzania. *East African journal of public health*, 4(2), 80-83.
- Tavakol, M., & Dennick, R. (2011). Making sense of Cronbach's alpha. *International journal of medical education*, 2, 53.
- Tolhurst, R., Theobald, S., Kayira, E., Ntonya, C., Kafulafula, G., Nielson, J., & Van Den Broek, N. (2008). 'I don't want all my babies to go to the grave': perceptions of preterm birth in Southern Malawi. *Midwifery*, 24(1), 83-98.
- Turner, R. C., & Carlson, L. (2003). Indexes of item-objective congruence for multidimensional items. *International journal of testing*, 3(2), 163-171.
- van Eijk, A. M., Hill, J., Larsen, D. A., Webster, J., Steketee, R. W., Eisele, T. P., & ter Kuile, F. O. (2013). Coverage of intermittent preventive treatment and insecticide-treated nets for the control of malaria during pregnancy in sub-Saharan Africa: a synthesis and meta-analysis of national survey data, 2009–11. *The Lancet Infectious Diseases*, 13(12), 1029-1042. doi:10.1016/s1473-3099(13)70199-3
- White, N. J. (2008). Plasmodium knowlesi: the fifth human malaria parasite. *Clin Infect Dis*, 46(2), 172-173. doi:10.1086/524889
- World Health Organisation. (2002). WHO antenatal care randomised trial: manual for the implementation of the new model. In World Health Organisation (Ed.).

- World Health Organisation. (2004). A strategic framework for malaria prevention and control during pregnancy in the African region. Retrieved from Geneva:
- World Health Organisation. (2010). *Guidelines for the Treatment of Malaria*. Retrieved from Geneva:
  - http://whqlibdoc.who.int/publications/2010/9789241547925\_eng.pdf
- World Health Organisation. (2012a). *Global plan for insecticide resistance management in malaria vectors*.
- World Health Organisation. (2012b). WHO Evidence Review Group: Intermittent Preventive Treatment of malaria in pregnancy (IPTp) with Sulfadoxine-Pyrimethamine (SP). Retrieved from Geneva: <u>http://www.who.int/malaria/mpac/sep2012/iptp\_sp\_erg\_meeting\_report\_july2</u> 012.pdf
- World Health Organisation. (2013). WHO policy brief for the implementation of intermittent preventive treatment of malaria in pregnancy using sulfadoxine-pyrimethamine (IPTp-SP). Retrieved from Geneva:
- World Health Organisation. (2016a). Global technical strategy for malaria 2016-2030. In. Geneva.
- World Health Organisation. (2016b). *Malaria Country Profile* Retrieved from <u>http://www.who.int/malaria/publications/country-profiles/profile\_mwi\_en.pdf</u>
- World Health Organisation. (2016c). World malaria report 2016. Retrieved from
- World Health Organisation. (2017, 1 May 2017). Malaria Intermittent preventive treatment in pregnancy (IPTp). Retrieved from

<u>http://www.who.int/malaria/areas/preventive\_therapies/pregnancy/en/</u> World Health Organization. (2008). Advocacy, communication and social

- mobilization for TB control: a guide to developing knowledge, attitude and practice surveys.
- World Health Organization. (2014). Everybody's business: strengthening health systems to improve health outcomes: WHO's framework for action. Geneva: WHO; 2007. In.
- World Health Organization. (2015). *Global technical strategy for malaria* 2016-2030: World Health Organization.
- World Health Organization. (2016). WHO recommendations on antenatal care for a positive pregnancy experience. In. Geneva: WHO.
- World Health Organization. (2017a). Malaria Country Profile Malawi. Retrieved from <u>http://www.who.int/malaria/publications/country-</u> profiles/profile\_mwi\_en.pdf

World Health Organization. (2017b). World Malaria Report 2017. In.

Yimer, M., Abera, B., Mulu, W., & Bezabih, B. (2014). Knowledge, attitude and practices of high risk populations on louse-borne relapsing fever in Bahir Dar city, north-west Ethiopia. *Science Journal of Public Health*, 2 (1), 15-22.

#### **APPENDICES**

#### **Appendix 1A: Participant Information Sheet (English)**

- 1. **Title of study**: Factors influencing the utilization of intermittent preventive treatment for malaria control during pregnancy among mothers of under-one children in rural Lilongwe, Malawi
- 2. Principal Investigator's name: Taonga Mafuleka (a, b)
- 3. **Thesis advisor (Co-Investigator)**: Dr. Montakarn Chuemchit (*b*)

## 4. Contact details

- a) Ministry of Health, P.O. Box 30377, Lilongwe 3, Malawi.
- b) College of Public Health Sciences, Chulalongkorn University, Institute Building
   2, Soi Chulalongkorn 62, Phyathai Road, Pathumwan, Bangkok 10330,
   Thailand. *Mobile:* +265995877767. *Email:* <u>taongamafuleka@gmail.com</u>
- 5. **Objective:** To determine factors influencing the utilization of intermittent preventive treatment for malaria control during pregnancy among mothers of underone children in rural Lilongwe, Malawi
- 6. Study area: The study will be conducted in rural Lilongwe, Malawi

# Things you should know about research studies

You are being asked to take part in a research study. Choosing to join this study is voluntary and we hope you will agree to answer the questions since your views are important. You may choose not to participate, or you may withdraw your consent to be in the study, for any reason, without penalty. If you decide not to participate in the study or choose to withdraw from the study after initially giving consent to participate, it will not affect your ability to use any of the services offered at this health facility. This research study is designed to obtain new knowledge. This new evidence may be useful presently or in the immediate future. You will not receive any direct benefit from taking part in this research study.

Detailed information about this study is provided below. You are requested to read this information carefully or listen attentively as someone reads it for you so that you have a clear understanding of the study. With this understanding, you will be able to make informed decision about taking in this an part research study. If you choose to take part in this study, we will ask you to sign or make a mark on the participant consent form that follows. You will also be given a copy of this consent form. You are encouraged to ask any questions you have about this study at any time. Your questions can be directed to the research team or the staff member in charge of this health facility.

## Research methods and duration of your participation

We will be asking mothers of under-one children aged between 18 and 49 years who come to access child health services at different health facilities in rural Lilongwe. If you agree to participate in this study, you will be interviewed for approximately 15 - 20 minutes. The interviewer will use a prepared questionnaire with 64 questions to guide the discussion. For your privacy, your name will not be indicated on the questionnaire. If you decide to take part in this study, you will be one of 355 mothers taking part in the study.

## Key areas for discussion during the interview

## **CHULALONGKORN UNIVERSITY**

If you agree to participate in this study, you will be asked to be interviewed about your opinion about the problem of malaria during pregnancy, its harmful effects on the outcomes for the woman and her newborn and the preventive and control methods. For most of the questions, you will be asked to recall your experiences in accessing antenatal care services during the period when you were pregnant with your youngest child.

#### Potential benefits of the study

Research studies are intended to add value to the wellbeing of the society by generating new knowledge. The findings from this study will be used authorities to improve service delivery. Possible benefits of this study include the potential program adjustments in delivery of malaria prevention programs. We believe that this will encourage more pregnant women to utilize these services optimally to prevent malaria and its adverse effects on the mother, fetus and newborn. You may not benefit personally from being in this research study.

#### Possible risks or discomforts

We do not expect any risks from the one-on-one interview. You can decide to skip or refuse to answer any questions that you do not want to answer.

## Protecting your privacy and anonymity

Every effort will be made to keep the information you will share with us confidential. This interview will be conducted away from other people to ensure the discussion remains private. After the interview, the information will be transferred into a computer that is protected by a password that is known by researcher only. To ensure that the information you provide remains anonymous, you will only be identified by a study ID number. Your name will not be indicated on the questionnaire. However, we will request you to provide basic information such as age and marital status. You will not personally be identified in any publication about this study.

#### Withdrawing from the study

You have the right to discontinue taking part in the study even before completing the interview. You can withdraw from the interview at any time without giving any reason. You will not be penalized for this decision.

#### Incentives and benefits to study participants

There are no incentives or direct benefits for taking part in the study. However, results from this study will be used to improve delivery of services at this health facility and elsewhere in the country.

## Cost for taking part in the study

Participation in the study is free. It will not cost you anything to be in this study.

## Questions about this study

You have the right to ask any questions you may have about this research. If you have questions, you should contact the researchers listed on the first page of this form.

#### Your rights as a research participant

All research on human volunteers is reviewed by committees that work to protect your rights and welfare. If the researcher does not perform upon you as indicated in the information, you can report the incident to the following:

- a) National Health Sciences Research Committee (NHSRC), Ministry of Health, P.O. Box 30377, Lilongwe 3, Malawi. Telephone: +2651726422; Email: <u>mohdoccentre@gmail.com</u>
- b) Research Ethics Review Committee, Chulalongkorn University (RECCU), Jamjuree 1 Building, 2<sup>nd</sup> Floor, 254 Phyathai Rd., Pathumwan, Bangkok 10330, Thailand. Telephone/Fax: +66-2218-3202; Email: <u>eccu@chula.ac.th</u>

## **Appendix 1B: Participant Information Sheet (Chewa)**

#### Uthenga ofunika okhudza kafukufukuyi

- 1. **Mutu**: Zifukwa zimene zingapangitse kuti amayi oyembekezera asagwiritse ncthito mankhwala oteteza ku malungo m'madera akumudzi m'boma la Lilongwe, Malawi
- 2. Otsogolera kafukufuku: Taonga Mafuleka (*a*, *b*)
- 3. **Othandizira**: Dr. Montakarn Chuemchit (*b*)
- 4. Keyala
  - a) Ministry of Health, P.O. Box 30377, Lilongwe 3, Malawi.
  - b) College of Public Health Sciences, Chulalongkorn University, Institute Building
     2, Soi Chulalongkorn 62, Phyathai Road, Pathumwan, Bangkok 10330,
     Thailand. *Mobile:* +265995877767. *Email:* <u>taongamafuleka@gmail.com</u>
- 5. Cholinga: kufuna kudziwa zifukwa zimene zingapangitse kuti amayi oyembekezera asagwiritse ncthito mankhwala oteteza ku malungo m'madera akumudzi m'boma la Lilongwe, Malawi
- Malo: Kafukufukuyu akuchitikira madera akumudzi a m'boma lino la Lilongwe, Malawi

#### Zomwe mukuyenera kudziwa zokhudza akafukufuku

Mukupemphedwa kutenga nawo mbali mukafukufuku. Kutenga nawo mbali ndikodzipereka nokha ndipo tili ndi chikhulipiliro kuti muvomera kutenga nawo mbali pakafukufukyi chifukwa maganizo anu ndiwofunikira kwambiri. Mutha kukana kulowa nawo, kapena kuchotsa chilorezo chanu chokhala nawo mukafukufuku pa nthawi ina ili yonse komanso pa chifukwa chili chonse.

Akafukufuku amapangidwa pofuna kupeza nzeru zatsopano. Uthenga watsopanowu utha kuthandiza anthu ena mtsogolo. Simungalandire phindu lowonekeratu pokhala nawo mukafukufuku.

Kusankha kusakhala nawo mukafukufuku kapena kusiya kafukufuku asanathe sikudzasokoneza ubale wanu ndi ofufuza.

Tsatanetsatane wokhudza kafukufukuyu wafotokozedwa m'munsimu. Ndikofunika kuti mumvetsetse uthengawu kuti mupange chisankho choyenera chokhala nawo mukafukufukuyu.

Ngati mwasankha kuti mutenge nawo mbali mukafukufukuyu, tidzakupemphani kuti musayine kapena kuyika chidindo pa chikalata cha chivomerezochi. Mudzapatsidwa chikalata changati chimenechi kuti mukasunge. Mufunse afufuzi amene atchulidwa pamwamba, kapena ogwira ntchito amene atha kuthandizana nawo, mafunso ena ali onse amene mungakhale nawo wokhudza kafukufukuyu pa nthawi ina ili yonse.

#### Cholinga cha kafukufukuyu

Cholinga cha kafukufuku ndi chofuna kufuna kudziwa zifukwa zimene zingapangitse kuti amayi oyembekezera asagwiritse ncthito mankhwala oteteza ku malungo m'madera akumudzi m'boma la Lilongwe, Malawi. Tidzakhala tikufunsa amayi amene ali ndi ana osapyola chaka chimodzi amene abwera kudzalandira thandizo losiyanasiyana mzipatala zosankhika m'madera akumudzi m'boma lino la Lilongwe. Mukupemphedwa kutenga nawo mbali mukafukufukuyu chifukwa choti ndinu m'modzi mwa amayi amene mwafika kudzalandira thandizo pachipatala pano.

## Njira zimene tikugwiritsa ntchito pakafukufukuyu ndi kutalika kwa mbali yanu

Mukasankha kukhala nawo mukafukufukuyu, mudzakhala m'modzi mwa amayi 355 a m'boma lino la Lilongwe amene atenge gawo pa kafukufukuyu. Ofufuza azakufunsani mafunso angapo pogwiritsa ntchito mndandanda wa mafunso amene akonzedwa ndipo tikuyembekezera kuti kucheza kumeneku kuzatenga pakati pa mphindi 15 ndi 20.

#### <u>Mfundo zikulu-zikulu zimene zamanga nthenje mukafukufukuyu</u>

Mukavomera kutenga nawo mbali mukafukufukuyu, mudzapemphedwa kuti mufunsidwe maganizo anu okhudza vuto la malungo ndi zotsatira zimene zingakhudze moyo wa mayiyo komanso khanda ngati mayiyu atadwala matendawa. Ena mwa mafunso ndiwokhudza nthawi imene inuyo munali oyembekezera ndi pathupi pa mwana wanu wamng'ono kwambiri. Tili ndi chikhulupiliro kuti mukwanitsa

kukumbukira ena mwa mathandizo amene munalandira nthawi imeneyo ku sikelo ya amiyi oyembekezera. Pofuna kukusungirani chinsinsi pa zonse zimene titakambirane, kucheza kwathu kudzachitika pamalo oduka mphepo kuti anthu ena odutsa asamvere nawo zokambirana zathuzi. Siinu okakamizidwa kuyankha funso lili lonse limene simukufuna kuyankha ndipo mutha kusiya kuyankha mafunso pa nthawi ina ili yonse.

## Kufunika kwa kafukufukuyu

Kafukufuku amapangidwa pofuna kupeza nzeru za tsopano zomwe zingapindulire mtundu wa anthu. Phindu loyembekezeka la kafukufukuyu ndilakuti zotsatira zake zidzagwilitsidwa ntchito pofuna kupitsa patsogolo m'mene ife a chipatala tingakutumikilreni bwino. Potero, amayi oyembekezera ndi ana awo obadwawo adzalandira thandizo loyenerera pofuna kuwateteza ku matenda a malungo. Nkutheka kuti inuyo pa nokha mutha kusapindula pokhala nawo mukafukufukuyu.

## Zoopsa zoyembekezeka kapena zosowetsa mtendere zokhudzana ndi kafukufukuyu

Sitikuyembekezera choopsa china chili chonse kupyolera mukufunsana mafunso apayekhapayekha. Mutha kusankha kudumpha kapena kukana kuyankha mafunso ena ali onse amene simukufuna kuyankha.

## Kodi chinsinsi chanu chidzatetezedwa bwanji?

Tidzachita china chili chonse mukuthekera kwathu komanso mogwirizana ndi malamulo pofuna kukusungirani inu chinsinsi pa zonse zimene mungatiuze lero. Tikamaliza kucheza nanu, tizalowetsa mfundo zonse zimene mungatiuze m'makina a kompyuta imene idzakhale yotetezedwa ndi nambala ya chinsinsi imene idzadziwike ndi okhawo opanga kafukufukuyu.

Ndipo pofuna kuwonetsetsa kuti wina aliyense asazindikere kuti mayankho amenewa munapereka ndinuyo, dzina lanu sitilisindikidza pa papela la mafunsoli. Komabe tikupemphani kuti mutipase uthenga okhawo okhudza inu monga zaka zanu, ngati muli pa banja ndi zina zotero. Tikutsimikazanso kuti simudzatchulidwa kapena kudziwika mu zotsindikizidwa zina zili zonse zotsatira kafukufukuyu.

## Kufuna kutuluka mukafukufuku mbali yanu isanathe

Mutha kuchoka mugawo lofunsidwa mafunso pa nthawi ina ili yonse popanda chilango.

## Chipondamthengo pokhala nawo mukafukufukuyu

Palibe cholowa china chili chonse chimene mutalandire ngati mutasankha kutenga nawo gawo mukafufukuyu. Komabe nkofunikira kwambiri kuti mutenge nawo gawo chifukwa maganizo anu azathandizira kutukula ntchito za umoyo m'dera lanu lino ngakhalenso maboma ena.

## Mtengo olowera mukafukufukuyu

Kulowa mukafukufukuyu ndi kwa ulere choncho simudzalipira china chili chonse mukasnkha kutenga nawo mbali mukafukufukuyu.

## Mafunso wokhudza kafukufukuyu

Muli ndi ufulu kufunsa, ndi kuyankhidwa funso lina lili lonse limene mungakhale nalo lokhudza kafukufukuyu. Ngati muli ndi mafunso, mufikire ofufuza amene alembedwa pa tsamba loyamba la chikalatachi.

## Ufulu wanu ngati wotenga nawo mbali mukafukufuku

Kafukufuku aliyense wokhudza anthu wotenga nawo mbali amaunikidwa ndi komiti imene imagwira ntchito yoteteza ufulu wanu ndi chisamaliro. Ngati muli ndi mafunso kapena nkhawa zokhudza ufulu wanu ngati wotenga nawo mbali mukafukufuku, mutha kufikira ma komiti awa, modzimbayitsa ngati mukufuna:

- a) nthambi yoyang'anira ntchito zakafukufuku ku unduna wa za umoyo (National Health Sciences Research Committee), P.O. Box 30377, Lilongwe 3, nambala ya foni: +2651726422, kapena tumizani kalata ya pa intaneti pogwiritsa ntchito keyala iyi mohdoccentre@gmail.com
- b) ofesi yoyang'anira ntchito za kafukufuku ku sukulu ya ukachenjede (Research Ethics Committee, Chulalongkorn University) pa nambala iyi +66-2218-3202 kapena tumizani kalata ya pa intaneti pogwiritsa ntchito keyala iyi <u>eccu@chula.ac.th</u>

## **Appendix 2A: Informed Consent Form (English)**

**Title of study:** Factors influencing the utilization of intermittent preventive treatment for malaria control during pregnancy among mothers of under-one children in rural Lilongwe, Malawi

**Principal Investigator:** Taonga Mafuleka; **Co-Investigator:** Dr. Montakarn Chuemchit

## SIGNATURES

If you have read this informed consent, or have had it read and explained to you, and understand the information, and you voluntarily agree to participate in this research study, please sign your name or make your mark in the signature area at the bottom of this page.

PART A : LITERATE	PARTICIPANT	
Participant is literate :		
Participant Name	Participant Signature Date	
RA Name	RA Signature	Date
PART B : ILLITERAT	E PARTICIPANT IN ELLE	
Participant is illiterate :	LALONGK N UNIVERSITY	

The Research Assistant must complete this section, **ONLY** if an impartial witness is available.

Research Assistant must write participant's name and date of consent in the shaded area provided.

Participant Name	Thumbprint	Date
RA Name	RA Signature	Date
Witness Name	Witness Signature	Date

## Appendix 2B: Informed Consent Form (Chewa)

## Fomu yopelekera chivomerezo

**Mutu:** Zifukwa zimene zingapangitse kuti amayi oyembekezera asagwiritse ncthito mankhwala oteteza ku malungo m'madera akumudzi m'boma la Lilongwe, Malawi

Afufuzi: Taonga Mafuleka komanso Dr. Montakarn Chuemchit

## MASAYINI

Ngati mwawerenga chikalata cha chivomerezochi, kapena chawerengedwa ndi kufotokozedwa kwa inu, ndipo mwamvetsetsa uthenga, ndipo mwavomera mwakufuna kwanu kutenga nawo mbali mukafukufukuyu, chonde sayinani dzina lanu kapena yikani chizindikira chanu pa malo osayinira pa musi pa tsamba limeneli.

## GAWO A : OTENGA MBALI ODZIWA KULEMBA/KUWERENGA

Wotenga mbali nd	li wodziwa kulemba ndi kuwer	enga :		
Dzina	Sayini ya wotenga r	nawo mbali	Tsiku	_
Dzina (RA)	Sayini		Tsiku	_
GAWO B : WOT	ENGA MBALI OSADZIWA	KULEMBA	NDI KUWEI	RENGA
Wotenga mbali nd	li wosadziwa kulemba ndi kuw	erenga :		
Ogwira ntchito ya	kafukufuku alembe gawo ili po	kha-pokha ng	ati pali mboni	
Ogwira ntchito ya	a kafukufuku atsindikize dzin	a la wotenga	mbali ndi tsi	ku
limene chilolezocl	ni/chivomerezo chaperekedwa	a pa mpata u	mene uli ndi u	utoto
Dzina	Chidindo cha chala		Tsiku	
Dzina (RA)	Sayini ya wogwira ntchito	Tsiku	-	
 Dzina la mboni	Sayini ya mboni	Tsiku		

## Appendix 3: Interviewer-Administered Questionnaire (English/Chichewa)

Study title: Factors influencing the utilization of intermittent preventive treatment for malaria control during pregnancy among mothers of under-one children in rural Lilongwe, Malawi

Respondent (ID) no:	. Respondent (ID) no:
Date of interview:	Health facility code:

## Instructions to the Research Assistant (RA):

- Read out loudly questions and pre-defined responses to respondents
- Fill out the blank space, tick or circle the response according to the respondent
- Questions with an asterisk\* are *inverted*
- Item-specific instructions are indicated in BLOCK letters

## SECTION I: PREDISPOSING FACTORS

## PART A: GENERAL CHARACTERISTICS

SN	QUESTIONS	CODING CATEGORIES	SKI P
A1	How old are you? <i>Kodi muli ndi zaka zingati?</i>	Age (completed years)	
A2	What is your current marital status? <i>Muli pa banja</i> ?	<ol> <li>Single</li> <li>Married</li> <li>Separated</li> <li>Widowed</li> </ol>	
A3	What is the highest level of school you attended? Sukulu yanu munafika kalasi yanji?	<ol> <li>None</li> <li>Incomplete primary</li> <li>Complete primary</li> <li>Secondary and higher</li> </ol>	
A4	What is your occupation? <i>Mumagwira ntchito yanji?</i>	<ol> <li>Farmer</li> <li>Employed</li> <li>Businesswoman</li> <li>Housewife/unemployed</li> <li>Other</li> </ol>	
A5	What is the average monthly income for your family? <i>Kodi ndalama zimene inuyo kapena</i> <i>banja lanu limapeza mwezi uliwonse</i> <i>ndizochuluka bwanji</i> ?	Amount (MWK)	

	How many pregnancies have you ever	Number
A6	had?	
	Kodi munakhalapo ndi mimba kangati?	
	How many pregnancies resulted in live	Number
A7	births?	
	Nanga munabereka ana angati?	
	How old is your youngest child?	Months
A8	Mwana wanu wachitsiriza ali ndi zaka	
	zingati?	

## PART B: KNOWLEDGE

	QUESTIONS	CODING CATEGORIES					
B1	Malaria is caused by? Chimayambitsa malungo ndi chani?	1. Yes	2. No	98. Do know	on't		
B1.1	Mosquito bites Kulumidwa ndi udzudzu						
B1.2	Eating immature Sugarcane Kudya nzimbe zosakhwima						
B1.3	Eating cold food Kudya zakudya zozizila	0					
B1.4	Drinking dirty water Kumwa mwadzi oyipa						
B1.5	Getting soaked with rain Kunyowa ndi mvula	Ð					
B1.6	Witchcraft Ufiti/kulodzedwa						
B2	The symptoms of malaria are? Zizindikiro zoti munthu akudwala Malungo ndi?	1. Yes	2. No	98. Do know	on't		
B2.1	Coughing Chifuwa						
B2.2	Feeling cold (chills/shivering) Kumva kuzizira/Kunjenjemera						
B2.3	Swollen feet Kutupa mapazi						
B2.4	Nausea and vomiting Nseru komanso kusanza						
B2.5	Fever Kutentha thupi						
B3	The following people are at a higher risk of malaria infection in your community	1. Yes	2. No	98. Do know	on't		

	Anthu otsatilawa ali pa chiopsezo				
	chachikulu chodwala nthenda ya Malungo?				
B3.1	Under five children				
B3.2	Ana ochepera zaka zisanu Older children				
D3.2	Ana okulilapo Males				
B3.3	Azibambo				
B3.4	Pregnant Women				
	Azimayi oyembekezera				
B4	A person can prevent malaria by? Munthu atha kupwewa malungo potsatira njira izi	1. Yes	2. No	98. Don't know	
B4.1	Sleeping under a treated mosquito net Kugona mu neti yonvikidwa m'mankhwala	>			
B4.2	Drinking clean water Kumwa madzi aukhondo	6			
B4.3	Taking preventive medication Kumwa mankhwala a Fansida oteteza ku malungo				
B4.4	Using charms from witch doctor Kugwilitsa ntchito mankhwala azitsamba kuchokera kwa sing'anga				
B5	SP for the prevention of malaria in	1	Men		
	pregnant women is given to?	2	Girls		
	anthu liti?	3, ເລີຍ	Pregnai	nt women	
Dí	SP can be accessed from? Mankhwala a Fansidar oteteza ku	19111	Traditio attenda		
B6	malungo amapezeka kuti?	2	Village	clinic	
		3	ANC fa	acility	
	How many times should a pregnant	1	1 dose		
	woman take IPT to get optimal protection	2	2 doses		
B7	from malaria? Kodi mayi oyembekezera amamwa Fansidar maulendo angati kuti akhale ndi chitetezo chokwanira ku malungo	3	3 or mo	ore doses	
	How many tablets of SP should a pregnant	1	1 tablet		
	woman take at once as a dose?	2	2 tablet	S	
B8	Nanga mayi oyembekezera amalandira mapilisi angati amakhwalawa nthawi imodzi?	3	3 tablets		
B9		1	First m	onth	
יע		T	1 II St III	onui	

	At what stage of pregnancy should a	2	Fourth month
	woman take her first dose SP?	3	Sixth month
	Kodi mayi akuyenera kuyamba kumwa		
	mankhwalawa pakatha miyezi ingati ali		
	woyembekezera?		
	After the first dose of SP, a pregnant	1	Every day
	woman should take subsequent doses at	2	Every week
	the following intervals	3	Every month
B10	Nanga akamwa mankhwalawa ulendo		
_ 10	oyamba, mankhwala otsatira akuyenera		
	kumwa mundondomeko yotani?		

# PART C: ATTITUDES

No	Statements Chiganizo	SA	A	UC	DA	SD
C1*	Even if a woman thinks she may be pregnant, she should wait a few months to know for certain before she sees a health provider <i>Mzimayi akazindikira kuti ndiwombekezera</i> <i>adikire miyezi ingapo asanayambe kupita ku</i> <i>sikelo ya amayi oyembekezera</i>	1	2	3	4	5
C2*	A pregnant woman needs permission from her husband or other family to go to ANC Mzimayi woyembekezera akuyenera kupempha chilolezo kwa amuna ake asanapite ku sikelo ya amayi oyembekezera	1	2	3	4	5
C3	A pregnant woman must seek several doses of SP to protect herself from malaria during pregnancy Mzimayi woyembekezera akuyenera kumwa mankhwala a Fansida motsatira ndondomeko	5	4	3	2	1
C4	Modern medicine works better than traditional medicine in preventing malaria during pregnancy Mankhwala akuchipatala amathandiza kusiyana ndi mankhwala azitsamba poteteza azimayi oyembekezera ku malungo	5	4	3	2	1
C5*	Pregnant women feel nauseated after taking SP Akamwa mankhwala a Fansida, azimayi oyembekezera amachita nseru penanso kusanza	1	2	3	4	5

## 130

C6	Health providers are the best people to talk					
	to for methods of preventing malaria during	5	4	3	2	1
	pregnancy					
	Achipatala ndi odalirika popereka uphungu					
	ndi malangizo okhudza njira zoteteza					
	azimayi oyembekezera ku malungo					
C7	Health providers will only give a pregnant					
	woman medicine if they know for certain	5	4	3	2	1
	that it is not harmful to her or to her baby					
	Achipatala amapeleka mankhwala a					
	Fansida pofuna kuteteza mayi ndi mwana ku					
	malungo					
C8*	SP can cause complications such as abortion					
	Mankhwala a SP/Fansidar atha kupititsa	1	2	3	4	5
	mimba padera					
C9*	Pregnant women do not need to take SP if					
	they do not feel sick	1	2	3	4	5
	Azimayi oyembekezera sakuyenera kumwa					
	SP/Fansidar ngati sakudwala					

Disagree; **SD** = Strongly disagree

## SECTION II: ENABLING FACTORS

# PART D: UTILIZATION OF SERVICES

ЪТ	OUEGELONG	CO	DING	CITZ		
No	QUESTIONS	CO	SKI			
	MAFUNSO	CA'	TEGORIES	P		
Now I	Now I would like to ask you some questions about your last pregnancy that resulte					
in a liv	e birth. GHULALONGKORN UNIVERSIT					
Ndikuj	funsani mafunso okhudzana ndi mimba yomwe n	nunal	beleka mwana	wanu		
wachii	siriza					
D1	What was the gestation when you made your	1	Months			
	first antenatal care visit for the pregnancy?					
	Munayamba kupita kusikelo ya amayi	98	Not sure			
	oyembekezera mimba ili ya miyezi ingati?					
	How many times did you receive ante natal care	1.	Number			
	during the pregnancy?					
D2	If range is given, record minimum number of	98.				
	ANC visits received					
	Ku sikelo munayendera maulendo angati muli					
	oyembekezera?					
D2	During any of the entenetal visits for your	1	Vac			
D3	During any of the antenatal visits for your	1.	1 85			
	pregnancy, did you take SP to keep you from		NT			
	getting malaria?	2.	INO			

	Pa maulendo amenewa, munamwapo mankhwala a Fansidar podziteteza ku malungo?	98. Not sure
D4	How many times did you take SP during the pregnancy? <i>Kodi Fansidar munamwa kangati muli</i> <i>oyembekezera?</i>	<ol> <li>Yes, 1 dose</li> <li>Yes, 2 doses</li> <li>Yes, 3 or more doses</li> </ol>
D5	Do you have an antenatal care card/book? <i>If Yes; ask to see card/book</i> . <i>Kodi muli ndi khadi yakuchipatala yomwe</i> <i>munkayendera sikelo ya mayi oyembekezera?</i> <i>If Yes; ask to see card/book</i> .	1. Yes 2. No
D6	CHECK IF CARD INDICATES THE CLIENT HAS RECEIVED FANSIDAR/SP If Yes; indicate number of doses	<ol> <li>Yes, 1 dose</li> <li>Yes, 2 doses</li> <li>Yes, 3 or more doses</li> <li>No record</li> </ol>

## PART E: AVAILABILITY OF SERVICES

No	QUESTIONS	CODING	SKI
	MAFUNSO	CATEGORIES	P
E1	Were you asked to swallow the SP	1. Yes	
	tablets/pills within the facility under	2. No	
		98. Not sure	
	Kodi munamwa mankhwalawa ku sikelo	V	
	komweko moyang'aniridwa ndi ogwira ntchito ya chipatala?		
БЭ	How monutimes did you take the SD upday	1 Number of	
E2	How many times did you take the SP under		
	observation by the health worker?	times	
	Kodi munamwa mankhwalawa kangati		
	moyang'aniridwa ndi wachipatala?		
E3	During any of your ANC visits, did a	1. Yes	
	provider explain to you the benefits of	2. No	
	taking SP?		
	Pamaulendo anu akusikelo ya amayi		
	oyembekezera, kodi achipatala		
	anakulangizani za kufunikira komwa		
	Fansidar?		
E4	During any of your antenatal visits, did a	1. Yes	
	provider counsel you on the adverse effects		
	of malaria during pregnancy?	1.0	
	Nanga kodi pamaulendo amenewo,		
	munalandirako uphungu pa zakuwopsa kwa		
	malungo kwa amayi oyembekezera?		

E5	Did the provider give you messages on the following adverse effects of malaria during pregnancy? Nanga achipatala anakuuzani zotsatira zake ngati mayi oyembekezera angadwale malungo monga izi	1. Yes	2. No	98. Not sure	
E5.1	Maternal anemia Kuchepa kwa magazi mthupi la mayi oyembekezera				
E5.2	Still birth Mayi oyembekezera kupita padera				
E5.3	Low birth weight baby Kubeleka mwana wotsika sikelo				
E5.4	Maternal death Mayi kumwalira kumene				

## PART F: ACCESSIBILITY OF SERVICES

	QUESTIONS	Aľ	NSWERS
	If you have to walk, how long does it take from	1.	Less than 30 min
	your home to the nearest antenatal facility?	2.	30 – 59 min
F1	Kuti muyende wapansi, zingakutengereni nthawi	3.	1-2 hours
	yochuluka bwanji kuchokera kunyumba kwanu	4.	More than 2
	kufika ku sikelo ya amayi oyembekezera?		hours
	If you were to use the most widely used mode of	1.	Less than 500
	transport to get to this facility, how much money		MWK
	would you spend on transport costs for a round	2.	Between 500-
	trip? จหาลงกรณ์มหาวิทยาลัย		1000 MWK
F2	Mutati mukulipira ulendo opita ku sikelo ya amayi	3.	More than 1000
	oyembekezera pogwiritsa ntchito njira	/	MWK
	yamayendedwe yotchuka kwambiri,		
	mungamalipile ndalama zochuluka bwanji kupita		
	ndi kubwelera?		
	When you made your first ANC visit during your	1.	Saw provider
	previous pregnancy, how long did you wait		immediately
	between the time you arrived at the facility and the		Less than 1 hour
	time you were able to see a provider for the	3.	Between 1 - 2
F3	consultation?		hours
13	Pamene munapita ku sikelo koyamba, zinatenga	4.	Between $2 - 3$
	nthawi yayitali bwanji musanakumane ndi		hours
	wachipatala kuti akuthandizeni	5.	More than 3
	Starting from the time the facility officially		hours
	opens for services.		

## PART G: CLIENT SATISFACTION WITH SERVICES

	Now I am going to ask you some questions about so you may have faced in accessing services from your like to have your honest opinion so please tell me wh them were barriers. <b>If yes</b> , please indicate whether <b>minor</b> problems for you. <i>Tsopano ndikufunsani mafunso okhudza ma</i> <i>oyembekezera amatha kukumana nawo nthawi ime</i> <i>thandizo ku sikelo ya amayi oyembekezera. Mukhal</i> <i>ndipo munene ngati chinali chiphinjo kapena ayi.</i> <i>vutoli mufotokoze mlingo wake.</i>	ANC nether or they wuto ene aka	facility. I you think were <b>ma</b> amene ufuna kut suka pofe	would any of ajor or amayi andira otokoza
No	ISSUE DESCRIPTION		DING EGORII	ŦS
110	(VUTO)	Major	Minor	No problem
G1	Time you waited to see a provider Nthawi yodikirira musanakumane ndi adokotala	1	2	3
G2	Ability to discuss problems or concerns about your pregnancy Kupatsidwa mpata okwanira kuti mufotokoze mavuto kapena nkhawa zanu	1	2	3
G3	Amount of explanation you received about the problem or treatment Kulandira uphungu okwanira molingana ndi vuto lanu komanso kukufotokozerani mwatsatanetsatane za thandizo lomwe munalandira	1	2	3
G4	Privacy from having others see your examination or hear your discussion Kulandira thandizo mukachipinda kobisika kwa anthu kuti akusungireni chinsisi	1	2	3
G5	Availability of medicines at this facility Kupezeka kwa mankhwala pa chipatala	1	2	3
G6	Hours of service at this facility, i.e., when they open and close <i>Nthawi yotsekula ndi kutseka chipatala</i>	1	2	3
G7	Number of days in a week when services are provided Kuchuluka kwa masiku amene sikelo ya amayi oyembekezera imaperekedwa msabata imodzi	1	2	3
G8	Should you become pregnant again in the future, to what extent will these barriers affect your decision to come back to the same facility for your antenatal visits?	1. No	2. Mayb e	3. Yes

Zitachitika kuti muli ndi mimba ina mtsogolo muno,		
mavuto atchulidwawa angakulepheretseni kuzayenderanso sikelo yanu pa chipatala		
chomwechi?		

## **SECTION III: NEEDS FACTORS**

# PART H: PERCEIVED SUSCEPTIBILITY TO MALARIA DURING PREGNANCY

No	Statement	SA	Α	UC	DA	SD
	Chiganizo					
H1*	Pregnant women should not worry about malaria because it can be easily treated Azimayi oyembekezera asamade nkhawa ndi malungo chifukwa matendawa ali ndi mankhwala	1	2	3	4	5
H2	Pregnant women are at more risk of malaria than other community members Azimayi oyembekezera ali pa chiwopsezo chodwala malungo kuposa anthu ena	5	4	3	2	1
H3	Pregnant women can get malaria all year round even when there are lesser mosquitoes Azimayi oyembekezera atha kudwala malungo nthawi ina ili yonse pa chaka ngakhale kuli udzudzu wochepa	5	4	3	2	1
H4*	Pregnant women need not to worry about malaria infection because it is a normal condition during pregnancy Panthanwi imene akuyembekezera, mayi aliyense ayenera kudwala malungo	y 1 ลัย RSIT	2	3	4	5
Н5	Nearly every year, a pregnant woman in this community gets a serious case of malaria <i>Mdera lino pafupifupi chaka chonse</i> <i>pamapezeka mzimayi woyembekera wokuti</i> <i>akudwala malungo kowopsa</i>	5	4	3	2	1
H6*	When a pregnant woman has a fever, she should wait a couple of days before going to a health provider <i>Mzimayi woyembekezera akamva kutentha</i> <i>thupi akuyenera kudikira masiku angapo</i> <i>asanakumane ndi wachipatala</i> tive statement $SA = Strongly agree: A = A$	1	2	3	4	5

\*Negative statement SA = Strongly agree; A = Agree; UC = Uncertain; DA =

Disagree; **SD** = Strongly disagree

No	Statement	SA	Α	UC	DA	SD
	Chiganizo					
I1	Malaria in pregnancy is a serious condition with adverse effects on the growth and development an unborn child <i>Malungo ndi owopsa kwa mayi</i> <i>oyembekezera chifukwa atha kupangitsa</i> <i>kuti mwana ali m'mimbamo asakule ndi</i> <i>thanzi</i>	5	4	3	2	1
I2 *	Pregnant women are so healthy that they would easily recover from malaria <i>Azimayi woyembekezera ali ndi chitetezo</i> <i>chokwanira ndipo atha kuchira mosavuta</i> <i>ku malungo</i>	1	2	3	4	5
13	Pregnant women are at risk of severe anemia induced by malaria Malungo atha kubweretsa vuto lakuchepa kwa magazi muthupi la mayi woyembekezera	5	4	3	2	1
I4	Babies born from pregnant women with malaria infection are at a greater risk of dying Mwana obadwa kwa mayi oti anadwala malungo ali oyembekezera ali pa chiwopsezo choti atha kumwalira	5	4	3	2	1
15	A pregnant woman is at risk of abortion or premature delivery as a result of malaria infection Mayi woyembekezera amene wadwala malungo atha kupititsa pa chabe kapena kubereka mwana osakwana masiku	y 5 สัย RSIT	4	3	2	1

## PART I: PERCEIVED SEVERITY OF MALARIA DURING PREGNANCY

Disagree; **SD** = Strongly disagree

## PART J: PERCEIVED BENEFITS OF TAKING SP DURING PREGNANCY

No	Statement	SA	Α	UC	DA	SD
	Chiganizo					
J1 *	Even after taking just one dose of SP, a pregnant woman gains adequate protective effect against malaria Ngakhale atangomwa Fansidar kamodzi, mzimayi amatetezedwa mokwanira ku matenda a malungo	1	2	3	4	5

J2 *	SP is too strong for a pregnant woman and can cause serious side effects	1	2	3	4	5
	Fansidar ndi wa mphamvu kwambiri ndipo	-	-	5	•	U
	atha kubweretsa mavuto ena kwa mzimayi					
	woyembekezera.					
J3	A pregnant woman's chances of getting					
*	malaria are the same whether or not she	1	2	3	4	5
	takes SP					
	Palibe kusiyana kwa chiopsezo chodwala					
	malungo pakati pa mzimayi amene wamwa					
	Fansidar ndi wina oti sanamwe					
	mankhwalawa					
J4	SP works better than traditional medicine in					
	preventing malaria during pregnancy	5	4	3	2	1
	Fansida ali ndi mphamvu yoteteza mzimayi					
	oyembekezera ku malungo kusiyana ndi					
	mankhwala adzisamba					
J5	After taking the first SP dose, a pregnant					
	woman should take subsequent doses at	5	4	3	2	1
	each scheduled ANC visit					
	Akalandira Fansida koyamba, mzimayi					
	oyembekezera ayenera kumwa					
	mankhwalawa ulendo wina uliwonse umene					
	wapita ku sikelo					
Neg	ative statement $SA = Strongly agree; A = Ag$	pree:	Ū	<b>C</b> =	Uncert	ain: <b>D</b> A

Disagree; **SD** = Strongly disagree

จุฬาลงกรณ์มหาวิทยาลัย Chulalongkorn University

		Ti	meli	ne									
#	Item description	20	17				2018						
		A	S	0	N	D	J	F	M	A	М	J	J
1	Develop proposal												
2	Seek ethical clearance												
3	Validation of tool			12	2	~ ~							
4	Pretesting (pilot) of questionnaire		9	MIII/		N M							
5	Recruit and train research assistants	A	2010	4		000							
6	Collection of data												
7	Data processing and analysis		888 8										
8	Report writing						0.1						
9	Dissemination of results	<del>sa</del> GK(	भ्रभ )RN	l 13 U	<del>ทย</del> NIV	าล ERS	IJ ITY						

## Appendix 4: Administration and time schedule

Appendix 5: Budget

#	Line Item	Qty	Days	Rate (MWK)	Amount (MWK)	Amount (THB)	Amount (USD)
1	Recruitment and training of RAs	6	2	20,000	240,000	10,148	322.15
2	Daily subsistence allowance (DSA) for RAs during data collection	6	6	20,000	720,000	30,443	966.44
3	DSA for Drivers	2	6	20,000	240,000	10,148	322.15
4	Stationery (printing and photocopying)	1		100,000	100,000	4,228	134.23
5	Transport (fuel for 2 vehicles for data collection)	2	6 ารณ์ม	50,000	600,000	25,369	805.37
	Malawi Kwacha	Tota	l in MV	VKUNV	1,900,000		
	Thai Baht	Tota	l in TH	В		80,336	
	US Dollar	Tota	l in US	D			2,550.34

Cost assumptions based on the following exchanges rates as of 1st March, 2018:

1USD = 725 Malawi Kwacha (MWK) = 31.5 Thai Baht (THB)

#### Appendix 6: Approval certificate (Chulalongkorn University)

#### AF 02-12



The Research Ethics Review Committee for Research Involving Human Research Participants, Health Sciences Group, Chulalongkorn University Jamjuree 1 Building, 2nd Floor, Phyathai Rd., Patumwan district, Bangkok 10330, Thailand, Tel/Fax: 0-2218-3202 E-mail: eccu@chula.ac.th

#### COA No. 127/2018

#### **Certificate of Approval**

Study Title No. 091.1/61 : FACTORS INFLUENCING THE UTILIZATION OF INTERMITTENT PREVENTIVE TREATMENT FOR MALARIA CONTROL DURING PREGNANCY AMONG MOTHERS OF UNDER-ONE CHILDREN IN RURAL LILONGWE, MALAWI

Principal Investigator : MR. TAONGA MAFULEKA

Place of Proposed Study/Institution :

College of Public Health Sciences,

Chulalongkorn University

The Research Ethics Review Committee for Research Involving Human Research Participants, Health Sciences Group, Chulalongkorn University, Thailand, has approved constituted in accordance with the International Conference on Harmonization – Good Clinical Practice (ICH-GCP).

Signature: R: Sa Tasamprasit	Signature: Nuntarie Maidrana worg on )
(Associate Professor Prida Tasanapradit, M.D.)	(Assistant Professor Nuntaree Chaichanawongsaroj, Ph.D.)
Chairman	Secretary
Date of Approval     : 1 June 2018     Approval Expire date : 31 May 2019       The approval documents including     Fractocol No     091.1/61       Cate of Approval     - 1 JUN 2018	
1) Research proposal	of Approval
2) Patient/Participant Information Sheet and Informed	
3) Researcher	

4) Questionnaire

The approved investigator must comply with the following conditions:

- 1. The research/project activities must end on the approval expired date of the Research Ethics Review Committee for Research Involving Human Research Participants, Health Sciences Group, Chulalongkorn University (RECCU). In case the research/project is unable to complete within that date, the project extension can be applied one month prior to the RECCU approval expired date.
- 2. Strictly conduct the research/project activities as written in the proposal.
- Using only the documents that bearing the RECCU's seal of approval with the subjects/volunteers (including subject information sheet, consent form, invitation letter for project/research participation (if available).
   Report to the RECCU for any serious adverse events within 5 working days
- Report to the RECCU for any change of the research/project activities prior to conduct the activities.
- 6. Final report (AF 03-12) and abstract is required for a one year (or less) research/project and report within 30 days after the completion of the research/project. For thesis, abstract is required and report within 30 days after the completion of the research/project.
- Annual progress report is needed for a two-year (or more) research/project and submit the progress report before the expire date of certificate. After the completion of the research/project processes as No. 6.

#### Appendix 7: Approval certificate (Ministry of Health - Malawi)

Telephone: + 265 789 400 Facsimile: + 265 789 431

All Communications should be addressed to:

The Secretary for Health and Population



MINISTRY OF HEALTH AND POPULATION P.O. BOX 30377 LILONGWE 3 MALAWI

22<sup>nd</sup> March, 2018

Taonga Mafuleka Chulalongkorn University Thailand

Dear Sir/Madam.

Re: Protocol 18/03/1992: Factors Influencing the Utilization of Intermittent Preventive Treatment for Malaria Control during Pregnancy among Mothers of Under-One Children in Rural Lilongwe, Malawi

Thank you for the above titled proposal that you submitted to the National Health Sciences Research Committee (NHSRC) for review. Please be advised that the NHSRC has reviewed and approved your application to conduct the above titled study.

- . APPROVAL NUMBER 1992 :
- The above details should be used on all correspondences, consent forms and documents as appropriate. .
- APPROVAL DATE 22/03/2018 :
- EXPIRATION DATE This approval expires on 21/03/2019. After this date, this project may only continue upon renewal. For purposes of renewal, a progress report on a standard form obtainable from the NHSRC Secretariat should be submitted one month before the expiration date for continuing review.
- SERIOUS ADVERSE EVENT REPORTING: All serious problems having to do with subject safety must be reported to the NHSRC within 10 working days using standard forms obtainable from the NHSRC Secretariat.
- MODIFICATIONS: Prior NHSRC approval using forms obtainable from the NHSRC Secretariat is required before implementing any changes in the protocol (including changes in the consent documents). You may not use any other consent documents besides those approved by the NHSRC.
- TERMINATION OF STUDY: On termination of a study, a report has to be submitted to the NHSRC using standard forms obtainable from the NHSRC Secretariat.
- QUESTIONS: Please contact the NHSRC on phone number +265 888 344 443 or by email on mohdoccentre@gmail.com.
- OTHER: Please be reminded to send in copies of your final research results for our records all the Research Database).

2018 -03- 22 Kind regards from the NHSRC Secretariat. 7, CAPITAL NGWE 3 For: CHAIRPERSON, NATIONAL HEALTH SCIENCES RESEARCH COMMITFEE Promoting Ethical Conduct of Provent Ker

Executive Committee: Dr B. Chilima (Chairperson), Dr B. Ngwira (Vice-Chairperson) Registered with the USA Office for Human Research Protections (OHRP) as an International IRBIRB Number IRB00003905 FWA00005976

## Appendix 8: Permission letter (Lilongwe District Council – Health Sector)

 Ref. No.:
 265 726 466/464

 Telephone No.:
 265 727817

 Telex No.:
 265 727817

 Telex No.:
 E-Mail.



In reply please quote NO DZH/MALAWI, Lilongwe District Health Office P.O. Box 1274

Lilongwe

Malawi

12<sup>th</sup> March 2018

To: The Chairperson,

National Health Sciences Research Committee, Ministry of Health, P.O. Box 30377, Lilongwe, Malawi.

Dear Sir/Madam,

#### PERMISSION TO CONDUCT A STUDY IN LILONGWE DISTRICT

On behalf of Lilongwe District Health Office. I write to confirm our support of the research project titled 'Factors influencing the utilization of intermittent preventive treatment of malaria during pregnancy among mothers of under-one children in rural Lilongwe, Malawi'. The Principal investigator is Mr. Taonga Mafuleka currently studying for a Master of Public Health with Chulalongkorn University in Thailand.

Our office therefore, grants permission to Mr. Mafuleka to conduct this proposed study in our health facilities upon approval from your board. These health facilities include: *Kabudula*. *Ukwe*, *Nathenje*, *MtentheraMitundu and Dickson*.

Please feel free to contact me if you need more information on +265 991 25 10 49 Email: nafekmbewe@gmail.com

Sincerely

Dr. Alinafe Mbewe

Director of Health and Social Services

14-3

#### VITA

Name:	Taonga Mafuleka
Date of birth:	April 6th, 1984
Nationality:	Malawian
Email:	taongamafuleka@gmail.com
Education qualification: Bachelor of Science in Environmental Health	
Institution:	University of Malawi (2006)

Working Experience

1. January 2017 to date: Ministry of Health – National Malaria Control Programme (Lilongwe, Malawi)

2. January 2014 - December 2016: Ministry of Health – Health Education Unit (Lilongwe, Malawi)

3. September 2008 - December 2013: Ministry of Health – Mwanza District Hospital (Mwanza, Malawi)

Summary of Responsibilities and Achievements

Taonga Mafuleka brings 11 years of programmatic experience working in the Malawi health sector, with a focus on Malaria; HIV/AIDS; Sexual and Reproductive Health; Maternal, Neonatal and Child Health, Water and Sanitation; Neglected Tropical Diseases and Non Communicable Diseases.

Mr. Mafuleka participates in policy formulation through development of policy documents for the Ministry of Health. Among other important documents, he has contributed to the development of the following published documents: National Malaria Strategic Plan (2017 – 2022), Malaria National Health Communication Strategy (2015 - 2020), Malawi Malaria Communication Strategy (2015 - 2020), Health Promotion Policy and Guidelines for Distribution of Long Lasting Insecticide Nets (LLINs) – 2017.

He possesses vast experience in capacity building initiatives targeting community-based health workers to empower them to utilize integrated and multi-disciplinary approaches to address health problems in their catchment areas.



CHULALONGKORN UNIVERSITY