# СНАРТЕВ Ш

### THEORY

# 3.1 Zeolites

Zeolites were first identified by Constredt in 1756 [51]. The word 'Zeolite', from the Greek words meaning "boiling stones", alludes to the frothing and bubbling observed by Contredt when he heated several crystals.

Zeolites are finding applications in many areas of catalysis, generating interest in these materials in industrial and academic laboratories. As catalyst, zeolites exhibit appreciable acid activity with shape-selectivity features not available in the compositional equivalent amorphous catalysts. In addition, these materials can act as supports for numerous catalytically active metals. Major advances have occurred in the synthesis of zeolites since the initial discovery of the synthetic zeolite's type A, X Y, and a great number of techniques have evolved for identifying and and characterizing these materials. Added to an extensive and ever growing list of aluminosilicate zeolites are molecular sieves containing other elemental compositions. These materials differ in their catalytic activity relative to the aluminosilicate zeolites and may have potential in customizing or tailoring the molecular sieves catalyst for specific applications. Elements isoeletronic with Al<sup>+3</sup> or Si<sup>+4</sup> have been proposed to substitute into the framework lattice during synthesis. These include B<sup>+3</sup>, Ga<sup>+3</sup>, Fe<sup>+3</sup>, and  $Cr^{+3}$  substituting for  $Al^{+3}$ , and  $Ge^{+4}$  and  $Ti^{+4}$  for  $Si^{+4}$ . The incorporation of transition elements such as Fe<sup>+3</sup> for framework Al<sup>+3</sup> positions modifies the acid activity and, in addition, provides a novel means of obtaining high dispersions of these metals within the constrained pores of industrially interesting catalyst materials.

# 3.1.1 Structure of Zeolite

Zeolites are porous, crystalline aluminosilicates that develop uniform pore structure having minimum channel diameter of 0.3-0.1 nm. This size depends primarily upon the type of zeolites. Zeolites provide high activity and unusual selectivity in a variety of acid-catalyzed reactions. Most of the reactions are caused by the acidic nature of zeolites.

The structure of zeolite consists of a three-dimensional framework of SiO4 or AlO4 tetrahedra, each of which contains a silicon or aluminum atom in the center (Figure 3.1). The oxygen atoms are shared between adjoining tetrahedra, which can be present in various ratios and arranged in a variety of way. The framework thus obtained contains pores, channels, and cages, or interconnected voids.

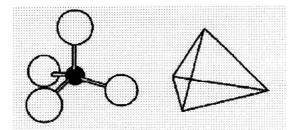


Figure 3.1 SiO<sub>4</sub> or AlO<sub>4</sub> tetrahedra [51].

A secondary building unit (SBU) consists of selected geometric groupings of those tetrahedra. There are nine such building units, which can be used to describe all of known zeolite structures. These secondary building units consist of 4(S4R), 6 (S6R), and 8(S8R)-member single ring, 4-4(D4R), 6-6(D6R), 8-8(D8R)-member double rings, and 4-1, 5-1, and 4-4-1 branched rings[52]. The topologies of these units are shown in Figure 3.2. Also listed are the symbols used to describe them. Most zeolite framework can be generated from several different SBU's. Descriptions of known zeolite structures based on their SBU's are listed in Table 3.1[52]. Both zeolite ZSM-5 and ferrierite are described by their 5-1 building units. Offretile, zeolite L, cancrinite, and erionite are generated using only single 6-member rings. Some zeolite

structures can be described by several building units. The sodalite framework can be built from either the single 6-member ring or the single 4-member ring. Faujasite (type X or type Y) and zeolite A can be constructed using 4 ring or 6 ring building units. Zeolite A can also be formed using double 4 ring building units, whereas faujasite cannot.

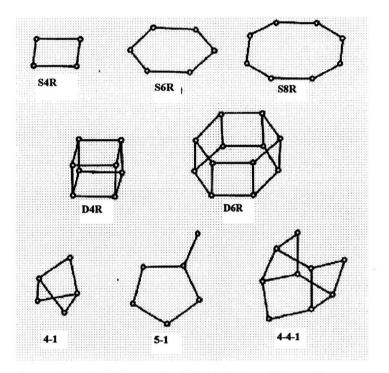


Figure 3.2 Secondary building units (SBU's) found in zeolite structures [52].

Zeolites may be represented by the general formula,

$$M_x/n[(AlO_4)_x(SiO_2)_y]wH_2O$$

where the term in brackets is the crystallographic unit cell. The metal cation of valence n is present to produce electrical neutrality since for each aluminum tetrahedron in the lattice there is an overall charge of -1 [53]. When M is a proton, the zeolite becomes a strong Bronsted acid. As catalysts, zeolites are unique in their ability to discriminate between reactant molecular size and shape [54].

_	SECONDARY BUILDING UNITS								
ZEOLITE	4	6	8	4-4	6-6	8-8	4-1	5-1	4-4-1
Bikitaite								Х	
Li-A (BW)	Х	Х	Х						
Analcime	X	Х							
Yugawaralite	X		X						
Episitbite								Х	
ZSM-5								Х	
ZSM-11								X	
Ferrierite								Х	
Dachiardite								X	
Brewsterite	Х								
Laumonite		х							
Mordenite								X	
Sodalite	Х	Х							
Henulandite	1								Х
Stibite									x
Natrolite							х		
Thomsonite							x		
Edingtonite							x		
Cancrinite		Х					Λ		
Zeolite L		X							
Mazzite	х	л							
			v			х			
Merlinoite	X		X			Λ			
Philipsite	Х		Х						
Zeolite		37							
Losod		X							
Erionite	X	Х							
Paulingite	Х								
Offretite		х							
TMA-E (AB)	Х	Х							
Gismondine	Х		Х						
Levyne		X							
<b>ZK-5</b>	Х	X	Х		X				
Chabazite	X	X			X				
Gmelinite	Х	Х	Х		Х				
Rho	Х	Х	Х			Х			
Type A	Х	X	Х	Х					
Faujasite	X	X			Х				

Table 3.1 Zeolites and their secondary building units. The nomenclature used is consistent with that presented in Figure 3.2 [67].

The catalytically most significant are those having pore openings characterized by 8-, 10-, and 12- rings of oxygen atoms. Some typical pore geometries are shown in figure 3.3 [55].

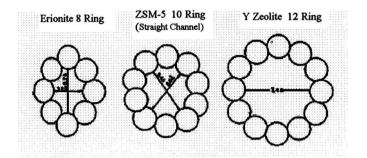


Figure 3.3 Typical zeolite pore geometries [55].

3.1.1.1 Small pore zeolites

Structures of some of small pore zeolite are illustrated in Figure 3.4. The erionite structure, Figure 3.4(a), is hexagonal containing "supercage" supported by columns of cancrinite units linked through double 6 rings. Access to, and between, the supercages is gained through 8 rings.

In the chabazite framework, Figure 3.4(b), the double 6 rings layer sequence is ABCABC, and the double 6 ring units are linked together through titled 4 ring units. The framework contains large ellipsoidal cavities, Figure 3.3(c), each entered through six 8 ring units. These cavities are joined together via their 8 ring units, forming a 3 dimensional channel system.

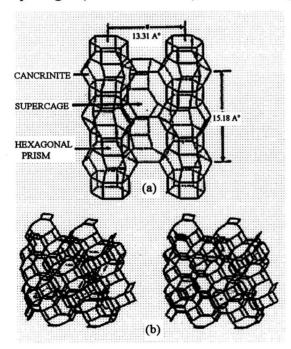
# 3.1.1.2 Medium pore zeolites

The channel system of zeolite ZSM-5, represented in Figure 3.5, consists of straight channels running parallel to [010] and intersecting sinusoidal channels parallel to [100]. The channels are ellipsoidal with 10 oxygen ring opening, having the approximate free dimensions  $5.4x5.6 \text{ A}^{\circ}$  (straight channel) and  $5.1x5.4 \text{ A}^{\circ}$  (sinusoidal channel) based on oxygen radii 1.35 A°.

3.1.1.3 Large pore zeolites

Mordenite, Figure 3.6(a), is characterized by a one dimensional system of parallel elliptical channels, defined by 12 oxygen ring.

The faujasite structure, Figure 3.6(b), is built up of truncated octahedra interconnected via double 6 ring units Faujasite contains extremely large supercages (~13 A° diameter) entered through 12 oxygen ring.



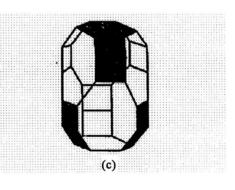


Figure 3.4 Small pore zeolites (a) Erionite framework (b) Chabazite framework (c) Chabazite cavity [55].

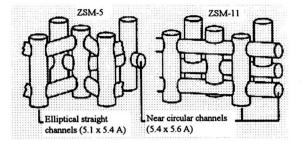
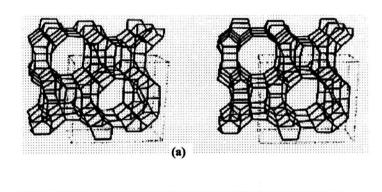


Figure 3.5 ZSM-5 and ZSM-11 channel system [55].



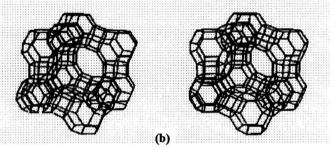


Figure 3.6 Large pore zeolites

- (a) Mordenite framework
- (b) Faujasite framework [55].

### 3.1.2 Silicalite and ZSM-5

In silicalite and ZSM-5, the tetrahedra are linked to form the chain-type building block in Figure 3.7. The chain can be connected to form a layer, as shown in Figure 3.8. Rings consisting of five O atoms are evident in this structure; the name *pentasil* is therefore used to describe it. Also evident in Figure 3.8 are rings consisting of 10 oxygen atoms; these are important because they provide opening in the structure large enough for passage of even rather large molecules. The layers can be linked in two ways, the neighboring layers being related either by the operation of a mirror or an inversion. The former pertains to the zeolite ZSM-11, the later to silicalite or ZSM-5; intermediate structures constitute the pentasil series.

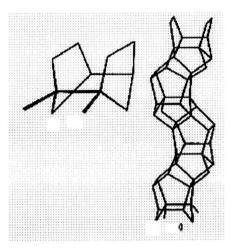


Figure 3.7 The chain-type building block formed from the secondary building units [56].

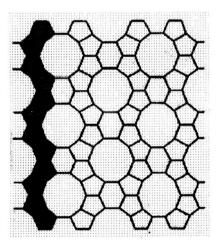


Figure 3.8 Schematic diagram of silicalite layers [56].

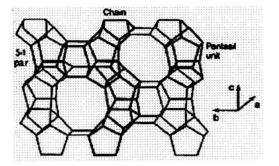


Figure 3.9 Three dimensional structure of silicalite (ZSM-5) [56].

The three dimensional structure of silicalite (and ZSM-5) is presented in Figure 3.9. The 10-membered rings provide access to a network of intersecting pores within the crystal. The pore structure is depicted schematically in Figure 3.5; there is a set of straight, parallel pores intersected by set of perpendicular zigzag pores. Many molecules are small enough to penetrate into this intracrytalline pore structure, where they may be catalytically converted.

### **3.2 Zeolites as Catalysts** [51]

The first use of zeolite as catalysts occurred in 1959 when zeolite Y was used as an isomerization catalyst by Union Carbide. More important was the first use of zeolite X as a cracking catalyst in 1962, based upon earlier work by Plank and Rosinski. They noted that relatively small amounts of zeolites could usefully be incorporated into the then-standard silica/alumina or silica/clay catalysts. The use of zeolite in this way as promoters for petroleum cracking greatly improved their performance.

### 3.2.1 Potential versatility of zeolites as catalysts

Vaughan has graphically described zeolites as 'molecules boxes' which have variable dimensions suited to the encouragement of molecular rearrangements inside their confined geometry. The conditions inside the 'box', and of the box itself, can be controlled in a variety of ways based upon the unique properties of zeolite frameworks as summarized in Table 3.2 and described below.

Table 3.2 Correlation between zeolite properties and catalytic functionality [51].

Property	Catalytic functionality				
Crystal voidage and channels	Extensive internal surface to encourage catalytic processes				
Variable pore size	Creates both reactant and product selectivity via molecules sieving				
Ion exchange	Cations (I) control pore size, (ii) create high potential energy fields within voidage (active sites) and (iii) enable distribution of catalytically active metals on the zeolite substrate				
Salt occlusion	Controls pore size, provide another method of metal incorporation and can improve thermal stability and poisoning resistance				
F r a m e w o r k modification	Varies lattice charge (by synthesis or modification) to enhance active site production and thermal stability				

# 3.2.1.1 Crystal voidage and channels

Although some heterogeneous reactions will take place at the external crystal surfaces, most practical zeolite catalysis takes place inside the framework. Here zeolites have the advantage of a very large internal surface, about 20 times larger than their external surface for the more open framework (e.g. zeolites X and Y). This internal capacity provides the appropriate surfaces at which catalytic transformations can take place. In the faujasite zeolites this is typically in the series of large cavities easily available via three-dimensional open-pore networks.

Further flexiblility which is useful for planned catalytic uses arises in the more recently produced zeolites with subtly different cavity and channel systems. ZSM-5, for instance, has a three-dimensional system linked via intersections rather than cavities and mordinite catalysis seems to take place only in the largest channels.

### 3.2.1.2 Variable pore sizes

Given that catalysis take place largely within zeolite framesworks, access to this environment is patently controlled by oxygen windows. This is diffusion limited process, as is the egress of product molecules after transformations have taken place. This means that zeolites have very special practical advantages over the more traditional catalysts, in that they will admit only certain reactant molecules and that this can be potentially tailored to produced selected products. This selectivity is known as 'shape-selective catalysis' and controlled by 'configurational diffusion' -this phrase was coined by Weiss to express a diffusion regime in which useful catalytic reactions and promoted by virtue of a matching of size, shape and orientation of the reactant product molecules to the geometry of zeolitic framework.

### 3.2.1.3 Ion exchange

Perhaps more relevant is the way in which ion exchange can be employed to place cations into very specific framework sites so as to create small volumes of high electrostatic field. These fields are 'active sites' to which an organic reactant molecule can be attracted thus promoting the bond distortion and rupture essential to molecular rearrangments.

Another feature of ion exchange is that it provides a route for the introduction of metal cations with a view to their subsequent reduction to metal particles. These exist in the so-called 'bifunctional' zeolite catalysts used to effect both hydrogenation and dehydrogenation reactions.

### 3.2.1.4 Salt occlusion

The introduction of a salt molecule into a zeolite can be the first stage in the incorporation of a metal for subsequent reduction as mentioned above. It can also be used to enhance thermal stability. Yet another purpose is to 'pacify' zeolite cracking catalysts. The problem here is that crude oils contain metal cations (Ni, Cu, V, Fe) originating from the metal porphyrins thought to play an inherent part in the geological formation of oil. These metals create unwanted reactivity causing carbon (coke) formation and subsequent loss of catalytic properties. The occlusive introduction of stannates, bismuthates, or antimonates pacifies these metals to extend useful catalyst bed life. It enables the refinery to cope with a variety of crude oils from different oil fields and illustrates the flexible technology which can be achieved in zeolite catalysis.

Other salt treatments, via phosphates or fluorides, have been used to improve performance.

# 3.2.1.5 Framework modification

The electrostatic field a zeolite can be manipulated by isomorphous substitution into framework Si and Al sites. This can be done by synthetic or modification routes. When the Si : Al ratio is close to 1 the field strength is at its highest as is the cation content - i.e. the conditions of maximum negative charge on the framework. An increase of the Si:Al causes a greater separation of negative charge and hence higher field gradients (obviously also conditioned by cation position and cation type). In this way catalytic activity can be controlled, and other parameters altered. A well - known example of these effects is the way in which the thermal and chemical stabilities of the synthetic faujasites can be critically altered by aluminium removal. Framework substitution also can be created by the introduction of atoms other than Si and Al into tetrahedral sites via synthesis or modification. ZSM-5 can accept B and Ga into tetrahedral sites by simple salt treatment as mentioned earlier, although a similar reaction in other frameworks is by no means as facile.

### **3.3 Zeolite Active Sites**

3.3.1 Acid Sites

Classical Bronsted and Lewis acid models of acidity have been used to classify the active sites on zeolites. Bronsted acidity is proton donor acidity; a tridiagonally co-ordinated alumina atom is an electron deficient and can accept an electron pair, therefore behaves as a Lewis acid [54, 57].

ŵ

In general, the increase in Si/Al ratio will increase acidic strength and thermal stability of zeolite [58]. Since the number of acidic OH groups depend on the number of aluminum in zeolite's framework, decrease in Al content is expected to reduce catalytic activity of zeolite. If the effect of increase in the acidic centers, increase in Al content, shall result in enhancement of catalytic activity.

Based on electrostatic consideration, the charge density at a cation site increases with increasing Si/Al ratio. It was conceived that these phenomena are related to reduction of electrostatic interaction between framework sites, and possibly to difference in the order of aluminum in zeolite crystal - the location of Al in crystal structure [57].

Recently it has been reported the mean charge on the proton was shifted regularly towards higher values as the Al content decreased [54]. Simultaneously the total number of acidic hydroxyls, governed by the Al atoms, were decreased. This evidence emphasized that the entire acid strength distribution (weak, medium, strong) was shifted towards stronger values. That is, weaker acid sites become stronger with the decrease in Al content.

An improvement in thermal or hydrothermal stability has been ascribed to the lower density of hydroxyls groups which is parallel to that of Al content [54]. A longer distance between hydroxyl groups decreases the probability of dehydroxylation that generates defects on structure of zeolites.

3.3.2 Generation of Acid Centers

Protonic acid centers of zeolite are generated in various ways. Figure 3.10 depicts the thermal decomposition of ammonium exchanged zeolites yielding the hydrogen form [52].

The Bronsted acidity due to water ionization on polyvalent cations, described below, is depicted in figure 3.11 [53].

$$M^{n^+} + xH_2O \longrightarrow M(OH)_x^{(n-x)^+} + xH^+$$
(3.1)

The exchange of monovalent ions by polyvalent cations could improve the catalytic property. Those highly charged cations create very acidic centers by hydrolysis phenomena.

Bronsted acid sites are also generated by the reduction of transition metal cations. The concentration of OH groups of zeolite containing transition metals

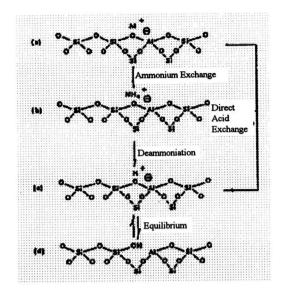


Figure 3.10 Diagram of the surface of a zeolite framework [52].

a) In the as-synthesized form  $M^+$  is either an organic cation or an alkali metal cation.

b) Ammonium in exchange produces the  $NH_4^+$  exchanged form.

c) Thermal treatment is used to remove ammonia, producing the  $H^+$ , acid, form.

d) The acid form in (c) is in equilibrium with the form shown in (d), where there is a silanol group adjacent to a tricoordinate aluminum.

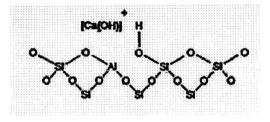


Figure 3.11 Water molecules coordinated to polyvalent cation are dissociated by heat treatment yielding Bronsted acidity [53].

was noted to increase by reduction with hydrogen at 250-450 °C to increase with the rise of the reduction temperature [53].

$$Cu^{2+} + H_2 \longrightarrow Cu^0 + 2H^+$$
(3.2)

$$Ag^{+} + 1/2H_2 \longrightarrow Ag^{0} + H^{+}$$
(3.3)

The formation of Lewis acidity from Bronsted sites is depicted in Figure 3.12 [53]. The dehydration reaction decreases the number of protons and increases that of Lewis sites.

Bronsted (OH) and Lewis (-Al-) sites can be present simultaneously in the structure of zeolite at high temperature. Dehydroxylation is thought to occur in ZSM-5 zeolite above 500 °C and calcination at 800 to 900 °C produces irreversible dehydroxylation which causes defection in crystal structure of zeolite.

Dealumination is believed to occur during dehydroxylation which may result from the steam generation within the sample. The dealumination is indicated by an increase in the surface concentration of aluminum on the crystal. The dealumination process is expressed in Figure 3.13 [53]. The extent of dealumination monotonously increases with the partial pressure of steam.

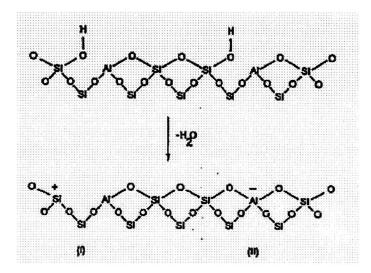


Figure 3.12 Lewis acid site developed by dehydroxylation of Bronsted acid site [53].

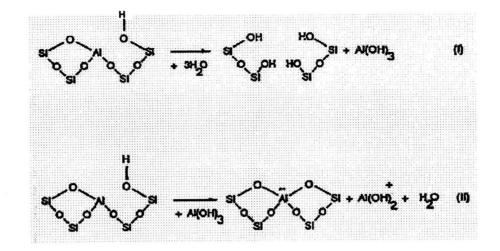


Figure 3.13 Steam dealumination process in zeolite [53].

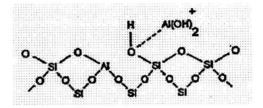


Figure 3.14 The enhancement of the acid strength of OH groups by their interaction with dislodged aluminum species [53].

The enhancement of the acid strength of OH groups is recently proposed to be pertinent to their interaction with those aluminum species sites tentatively expressed in Figure 3.13 [53]. Partial dealumination might therefore yield a catalyst of higher activity while severe steaming reduces the catalytic activity.

# 3.3.3 Basic Sites

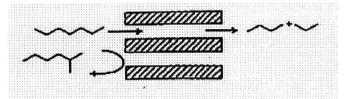
In certain instances reactions have been shown to be catalyzed at basic (cation) sites in zeolites without any influence from acid sites. The best characterized example of this is that of K-Y which splits n-hexane isomers at 500 °C. The

potassium cations have been shown to control the unimolecular cracking ( $\beta$  - scission). Free radical mechanisms also contribute to surface catalytic reactions in these studies.

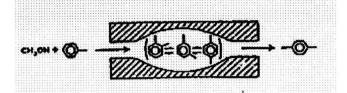
#### 3.4 Shape - Selective Catalysis

Many reactions involving carbonium ions intermediates are catalyzed by acidic zeolites. With respect to a chemical standpoint the reaction mechanisms are not fundamentally different with zeolites or with any other acidic oxides. What zeolite add is shape selectivity effect. The shape selective characteristics of zeolites influence their catalytic phenomena by three modes; reactants shape selectivity, products shape selectivity and transition states shape selectivity [52,59,60]. These type of selectivity are depicted in Figure 3.15 [52].

a) Reactant selectivity



b) Product selectivity



c) Transient state selectivity

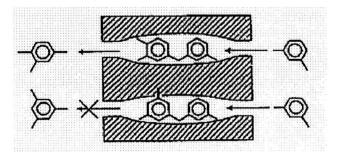


Figure 3.15 Diagram depicting the three type of selectivity [52].

	KINETIC DIAMETER (ANGSTROMS)
Не	2.60
H <sub>2</sub>	2.89
O <sub>2</sub>	3.46
N <sub>2</sub>	3.64
NO	3.17
CO	3.76
CO <sub>2</sub>	3.30
H <sub>2</sub> O	2.65
NH <sub>3</sub>	2.60
CH <sub>4</sub>	3.80
C <sub>2</sub> H <sub>2</sub>	3.30
$C_2H_4$	3.90
$C_3H_8$	4.30
$n-C_4H_{10}$	4.30
Cyclopropane	4.23
i-C <sub>4</sub> H <sub>10</sub>	5.00
$n-C_5H_{12}$	4.90
SF <sub>6</sub>	5.50
Neopentane	6.20
(C <sub>4</sub> F <sub>9</sub> ) <sub>3</sub> N	10.20
Benzene	5.85
Cyclohexane	6.00
m-xylene	7.10
p-xylene	6.75
1,3,5 trimethylbenzene	8.50
1,3,5 triethylbenzene	9.20
1,3 diethylbenzene	7.40
1-methylnapthalene	7.90
(C <sub>4</sub> H <sub>9</sub> ) <sub>3</sub> N	8.10

Table 3.3 Kinetic diameters of various molecules based on the Lennard-Jones relationship [59].

Reactant or charge selectivity results from the limited diffusibility of some of the reactants, which cannot effectively enter and diffuse inside crystal pore structures of the zeolites.

Product shape selectivity occurs as slowly diffusing product molecules cannot escape from the crystal and undergo secondary reactions. This reaction path is established by monitoring changes in product distribution as a function of varying contact time.

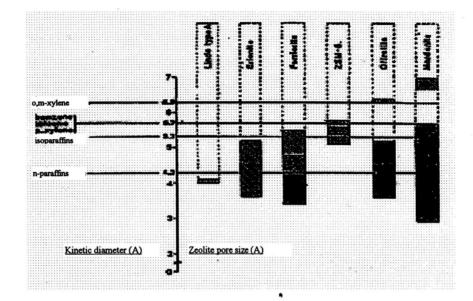


Figure 3.16 Correlation between pore size(s) of various zeolites and kinetic diameter of some molecules [59].

Restricted transition state shape selectivity is a kinetic effect arising from local environment around the active site, the rate constant for a certain reaction mechanism is reduced if the space required for formation of necessary transition state is restricted.

The critical diameter (as opposed to the length) of the molecules and the pore channel diameter of zeolites are important in predicting shape selective effects. However, molecules are deformable and can pass through openings which are smaller than their critical diameters. Hence, not only size but also the dynamics and structure of the molecules must be taken into account.

Table 3.3 [61] presents values of selected critical molecular diameters and Table 3.4 [52] presents values of the effective pore size of various zeolites. Correlation between pore size(s) of zeolites and kinetic diameter of some molecules are depicted in Figure 3.16 [59]. Table 3.4 Shape of the pore mouth opening of known zeolite structures. The dimensions are based on two parameters, the T atom forming the channel opening (8, 10, 12 rings) and the crystallographic free diameters of the channels. The channels are parallel to the crystallographic axis shown in brackets (e.g. <100>) [50].

STRUCTURE	4-MEMBER RING	10-MEMBER RING	12-MEMBER RING
Bikitaite	3.2x4.9[001]		
Brewsterite	2.3x5.0[100]		
	2.7x4.1[001]		
Cancrinite			6.2[001]
Chabazite	3.6x3.7[001]		
Dachiardite	3.6x4.8[001]	3.7x6.7[010]	
TMA-E	3.7x4.8[001]		
Edingtonite	3.5x3.9[110]		
Epistibite	3.7x4.4[001]	3.2x5.3[100]	
Erionite	3.6x5.2[001]		
Faujasite			7.4<111>
Ferrierite	3.4x4.8[010]	4.3x5.5[001]	
Gismondine	3.1x4.4[100]		
	2.8x4.9[010]		
Gmelinite	3.6x3.9[001]		7.0[001]
Heulandite	4.0x5.5[100]	4.4x7.2[001]	
	4.1x4.7[001]		
ZK-5	3.9<100>		
Laumontite		4.0x5.6[100]	
Levyne	3.3x5.3[001]		
Type A	4.1<100>		
Type L			7.1[001]
Mazzite			7.4[001]
ZSM-11		5.1x5.5[100]	
Merlinoite	3.1x3.5[100]		
	3.5x3.5[010]		
	3.4x5.1[001]		
	3.3x3.3[001]		
ZSM-5		5.4x5.6[010]	
		5.1x5.5[100]	
Mordenite	2.9x5.7[010]		6.7x7.0[001]
Natrolite	2.6x3.9<101>		
Offretite	3.6x5.2[001]		6.4[001]
Paulingite	3.9<100>		
Phillipsite	4.2x4.4[100]		
	2.8x4.8[010]		
	3.3[001]		
Rho	3.9x5.1<100>		
Stibite	2.7x5.7[101]	4.1x6.2[100]	
Thomsonite	2.6x3.9[101]		
	2.6x3.9[010]		
Yugawaralite	3.1x3.5[100]		
	3.2x3.3[001]		

### 3.5 Non - aluminosilicate Molecular Sieves

Advances in the area of new molecular sieve materials have come in the preparation of zeolite - like structure containing framework components other than aluminum and silicon exclusively. The aluminosilicate zeolites offer the ion exchange properties, higher thermal stability, high acidity and shape-selective structural features desired by those working in the areas of adsorption and catalysis. However, modification and subsequent improvement of these properties have served as a driving force for changing the composition of these microporous materials.

It is well accepted that gallium can easily be substituted for aluminum and germanium for silicon in aluminosilicate system, as these elements are in the same family of the periodic table. Gallosilicate, gallogerminate and germanium aluminate analogs of the known zeolites have been hydrothermally synthesized under conditions comparable to the zeolite molecular sieves. Other elements were found not to substitute so easily. In the crystallization of many zeolite structures, the relative amounts of silicon and aluminum in the reacting gel strongly influenced the crystallization of a particular structure. Attempts to substitute vastly different elements for either aluminum or silicon resulted in suppression of crystallization. It was the discovery of the strong structure directing properties of the cation organic amine additives that fuelled new discoveries of different chemical compositions with zeolite - like structures. The graph in Figure 3.17 [52] show this explosion in new (non-zeolitic) molecular sieves patented relative to the reported new zeolite materials synthesized and the natural zeolite minerals known. The number of non - zeolite molecular sieves reported is far greater than the number of microporous aluminosilicate zeolite materials as shown in the graph.

In addition to the gallosilicates, germanium aluminates, and gallogerminates synthesized prior to the use of organic additives, materials containing zeolite - type structures crystallized in the presence of organic cation have been claimed to contain boron, iron, chromium, cobalt, titanium, zirconium, zinc, beryllium, hafnium, manganese, magnesium, vanadium, and tin. Little characterization of the extent of incorporation has been presented for many of these materials. The most common structure claims to incorporate such elements is the ZSM-5 type framework.

However, it is well accepted that the ZSM-5 structure, strongly directed by the presence of the TPA cation, can easily crystallize in the pure silica form (silicate). Therefore, the possibility remain, without sufficient characterization to confirm incorporation, that this exclusively silica-containing structure could form metallosilicate reaction mixture, giving the characteristic X-ray diffraction pattern without incorporating the desired metal component into the structure. Boron, gallium, iron, and titanium have been sufficiently characterized to confirm structure incorporation.

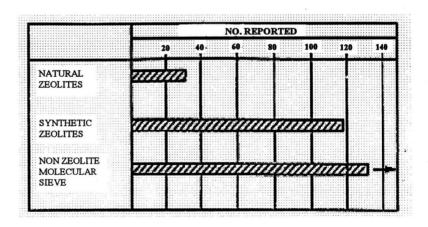


Figure 3.17 A comparison of the natural zeolites known and the number of zeolites synthesized within the last 30 years with the number of recently patented non-zeolite molecular sieves [52].

35

# I20514669

### 3.6 Acidity of Metallosilicate

The synthesis of zeolites containing various elements such as B, P, or Ge has been carried out for a long time. Since the discovery of ZSM-5 (aluminosilicate) and silicalite, many attempts have been made to synthesize the metallosilicate with the ZSM-5 structure. The isomorphous substitution of aluminum with other elements greatly modifies the acidic properties of the silicate. The elements introduced include, Be, B, Ti, Cr, Fe, Zn, Ga, and V. These elements were usually introduced by adding metal salts as one of the starting materials for the synthesis of the metallosilicate. It is also known that boron can be directly introduced by reacting ZSM-5 with boron trichloride. Metallosilicate with a ZSM-5 structure having metal M as a component will be denoted [M]-ZSM-5, hereafter. Silicate II (the framework topology of which is structurally identical to that of ZSM-11) can be transformed into gallosilicate with its reaction with NaGaO<sub>2</sub> in an aqueous solution.

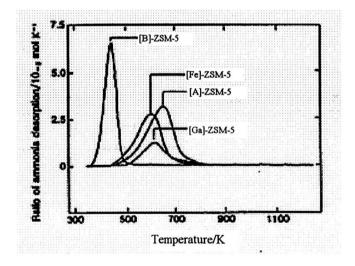


Figure 3.18 Temperature programmed desorption of ammonia from metallosilicate (Reported with permission by C. T - W. Chu, C. D. Chang, J. Phys, Chem., 89, 1571(1985) ) [53].

Figure 3.18 [53] shows the TPD spectrum of ammonia adsorbed on various metallosilicate. The acid strength of metallosilicate changes in decreasing order as follows:

$$[A1] - ZSM-5 > [Ga] - ZSM-5 > [Fe] - ZSM-5 > [B] - ZSM-5$$

The band position of OH groups changes in conformity with TPD spectra. Thus, the OH band appears at 3610, 3620, 3630, and 3725 cm<sup>-1</sup> for [Al]-, [Ga]-, [Fe]-, and [B]-ZSM-5, respectively. The fact that the acid strength of [B]-ZSM-5 is much weaker than that of [Al]-ZSM-5 has been reported by several authors.

Table 3.5 Product distribution of the conversion of 1-butene over H-ZSM-5, H-[B]-ZSM-5 and Zn-[B]-ZSM-5[53].

Catalyst	H-[Al]-ZSM-5	H-[B]-ZSM-5	Zn-[B]-ZSM-5
conversion/%	77.3	71.7	81.2
Products/% <sup>t1</sup>			
C <sub>1</sub> -C <sub>4</sub> alkanes	41.3	5.1	6.3
$C_2H_4+C_3H_6$	14.6	38.3	21.1
$C_4H_8^{t2}$	6.2	28.3	27.7
$C_5^+$	2.4	25.3	7.0
aromatics	37.0	3.0	38.0

Reaction conditions, 773 K, W/F=5.3 g h mol<sup>-1</sup> 1-butene=23.0 kPa

<sup>t1</sup> carbon-number basis, <sup>t2</sup> including 1-butene


Weaker acid strength of [B]-ZSM-5 is confirmed also by catalytic reactions. Table 3.5 [53] shows the product distributions of 1-butene reaction over [B] -ZSM-5 and [Al]-ZSM-5 at 773 K. It is clear that there is a great difference in the product dismatic hydrocarbons, while over [B]-ZSM-5, lower alkenes are the main products. This indicates that the hydride transfer reactions from alkene to carbonium ion does not proceed over [B]-ZSM-5.

R <sup>+</sup>	ž	RH (alkane)	alkanes		
		+			
C-C=C-C-C-C		C-C=C=C-C-C	aromatics		

For the same reasons, alkenes are the main products in the conversion of methanol over [B]-ZSM-5, while [Al]-ZSM-5 is a unique catalyst for gasoline production.

The yield of aromatic hydrocarbons greatly increases by introducing zinc cations into [B]-ZSM-5 (Table 3.5). In this case, however, the yield of alkanes remains low. This is because the aromatics are formed by the direct dehydrogenation of olefins by the action of zinc species. As exemplified by this case, it is possible to achieve catalysis by metal cations at the same time suppressing catalysis by acid.

The acid strength of [Fe]-ZSM-5 can be inferred to be weak from the very low yield of alkanes and aromatics in the conversion of methanol to olefins. Holderich reported that ketone can be isomerized to aldehyde in a high selectivity over [B] -ZSM-5. ZSM-5 gave only low selectivity.



Since the acidic strength of [B]-ZSM-5 is weak, the role of the trace amount of aluminium impurity may not be negligible in their catalysts. Chu et al. examined the catalytic activities of [B]-ZSM-5 containing varying amounts of framework B for a number of acid - catalyzed reactions and concluded that the catalytic activity was due, if not entirely, to trace amounts (80-580 ppm) of framework aluminium [53].

#### 3.7 Aromatic Hydrocarbons

Aromatic chemicals represent about 30% of the total of some 8 million known organic compounds [10]; the percentage of aromatic chemicals produced by the entire organic chemical industry is of the same order.

The importance of aromatics in hydrocarbon technology is, however, greater than the percentage figures indicate. Quantitatively, the most important processes in hydrocarbon technology are catalytic reforming to product gasoline, which has a worldwide capacity of around 350 Mtpa, and the carbonization of hard coal to produce metallurgical coke, on roughly the same scale. A characteristic of both processes is the formation of aromatics. The third most important process in hydrocarbon technology in terms of quantity is catalytic cracking, which is also accompanied by an aromatization, as is the important petrochemical process, steam cracking of hydrocarbon fractions.

The recovery and further refining of aromatics was the basis of the industrial organic chemistry in the middle of the last century. In the early 1920' s, aromatic chemistry was complemented by the chemistry of aliphatics and olefins, which today, in terms of quantity, has surpassed the industrial chemistry of aromatics. From the beginning of industrial aromatic chemistry there have been fundamental new developments in the production of aromatics. Until the 1920's, coal tar and coke-oven benzole were virtually the sole sources of aromatics available on an industrial scale. Coal tar contains a host of widely used aromatic compounds, such as benzene, toluene, naphthalene, anthracene and pyrene, as well as styrene and indene. In addition coal tar contains some important recoverable aromatic compounds with hetero-atoms, such as phenols, anilines, pyridines and quinoline.

As the growing demand for some coal-tar constituents for the development of mass-produced plastics, such as phenolic resins and polystyrene, and the increasing production of explosives could not be met by coal tar alone, new sources of aromatics were developed, starting from petroleum. The development of the production of reformate-gasoline and steam cracking of petroleum fractions has made two further feedstock sources for the production of aromatics available today; renewable raw materials are also used for the manufacture of aromatics, albeit on a much smaller scale.

Processes for the refining of crude aromatics, in common with methods for their further processing, are complicated by the occurrence of by-products; individual aromatics are usually accompanied by associated products, and must be isolated by subsequent separation processes. Aromatic chemistry is characterized by the high reactivity of the  $\pi$ -electron system, which enables substitutions to take place not only at one position in the aromatic ring, but also, especially for polynuclear aromatics, at several different sites, thus leading to isomers as well as multiple substitution. Refining processes have, therefore, to be optimized to produce the desired compounds in pure form from the crude products. Thus, industrial aromatic chemistry involves close collaboration between chemists and process engineers.

The present applications and future developments of aromatic chemicals are characterized by a number of inherent properties. These are in particular:

1. the facile substitution and high reactivity, which can be further increased by the introduction of suitable substituents,

2. the relatively easily activated  $\pi$ -electron system which, coupled with auxochromic groups, is capable of absorbing part of the spectrum of light and is used in the production of dyes and pigments,

3. the high solvent power, especially of alkylated derivatives,

4. the high C/H ratio, which renders polycyclic aromatics particularly suited to the production of high-value industrial carbon products, such as premium coke, graphite and carbon black, and

5. the affinity and tendency for association, which make aromatic molecules suitable mesogens for the formation of liquid-crystal line phases.

Approximately 800,000 tpa of organic dyestuffs (dyes, pigments and optical brighteners) are produced worldwide. Since the beginning of the industrial production of organic dyestuffs, aromatics have been the dominant raw materials for this group of product.

# 3.7.1 Aromatic Character. The Huckel 4n + 2 rule

We have defined aromatics compounds as those that resemble benzene. But just which properties of benzene must a compound possess before we speak of it as being aromatic? Besides the compounds that contain benzene rings there many other substances that are called aromatic; yet some of these superficially bear little resemblance to benzene.

What properties do all aromatic compounds have in common?

From the experimental standpoint, aromatic compounds are compounds whose molecular formulas would lead us to expect a high degree of unsaturation, and yet which are resistant to the addition reactions generally characteristic of unsaturated compounds. Instead of addition reactions, we often find that these aromatic compounds undergo electrophilic substitution reactions like those of benzene. Along with this resistance toward addition-and presumably the cause of it - we find evidence of unusual stability: low heats of hydrogenation and low heats of combustion. Aromatic compounds are cyclic- generally containing five-, six-, or seven-membered rings-and when examined by physical methods, they are found to have flat (or nearly flat) molecules. Their protons show the same sort of *chemical shift* in NMR spectra as the protons of benzene and its derivatives.

From a theoretical standpoint, to be aromatic a compound must have a molecule that contain cyclic clouds of delocalized  $\pi$  electrons above and below the plane of the molecule; furthermore, the  $\pi$  clouds must contain a total of (4n+2)  $\pi$  electrons. That is to say, for the particular degree of stability that characterizes an aromatic compound, delocalization alone is not enough. There must be a particular number of  $\pi$  electrons: 2 or 6 or 10, etc. This requirement, called the 4n+2 *rule* or Huckel rule (after Erich Huckel, of the Institut fur Theoretische Physik, Stuttgart), is based on quantum mechanics, and has to do with the filling up of the various orbitals that make up the  $\pi$  cloud. The Huckel rule is strongly supported by the facts.

### 3.7.2 Production of Aromatic Hydrocarbons with Zeolites

#### 3.7.2.1 Aromatics from alcohols

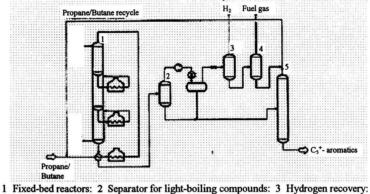
Methanol is principal feedstock for the production of aromatic gasoline with zeolite catalysts

The first part of a plant, which uses the MTG process and has a planned final capacity of 800,000 tpa of gasoline with an octane rating of 92 to 94, is already in operation in New Zealand; the methanol is produced from natural gas.

Until 1986, UK - Wesseling, in collaboration with Mobil Oil and Uhde operated a pilot plant with a capacity of 25 t/d in West Germany, to optimize the fluidized - bed process.

Against the background to reduce the dependence of motor fuel on crude oil, *Mobil Oil* developed the Methanol to Gasoline (MTG) process to convert methanol to gasoline. Since methanol can be produced not only from crude oil but also from natural gas and coal by currently available technology, the MTG process is not dependent on crude oil as a raw material.

Figure 3.19 [10] shows the flow diagram for the two stage Mobil Oil fixed - bed process.



Fixed-bed reactors: 2 Separator for light-boiling compounds: 3 Hydrogen recovery:
 Propane/butane recovery: 5 Stripping column

Figure 3.19 Flow diagram for the Mobil Oil fixed - bed process [10]

The reaction is carried out at a pressure of 20 bar and a temperature of 380 °C. The process produces 44% of hydrocarbons along with 56% of water. In terms of its composition and characteristics, such as octane rating boiling range and other specifications, the gasoline corresponds to currently - used motor gasolines.

Pentasil zeolites are used as catalysts, since their shapeselectivity leads to the formation of hydrocarbons with a carbon number below 11; in terms of boiling point, this corresponds to conventional gasoline.

#### 3.7.2.2 Aromatics from short-chain alkanes [62]

Naphtha feedstock currently represent about 80% of the production cost of BTX. It is therefore attractive to substitute a less expensive material for naphtha. This is the case for liquefied petroleum gas (LPG) mainly composed of propane and butane, which is overproduced and costly to transport. There exist three main processes for conversion of LPG into BTX

# 1. The M2-forming process

With the  $M_2$ -forming process, proposed by Mobil, a large variety of feedstocks such as pyrolysis gasoline, unsaturated gases from catalytic cracking, paraffinic naphtha and LPG can be converted into aromatics. Depending on the reactivity of the feedstock, the operating temperature varies significantly, ranging from below 370 °C for alkenes to 538 °C for propane. H-ZSM-5 was chosen as a catalyst. Although remarkably stable in comparison with conventional acidic catalysts, H-ZSM-5 deactivates by coke deposition and the aromatic production requires a cyclic process. This purely acid catalyst (hence  $M_2$ -forming) seems to be interesting only for the production of high octane compounds from pyrolysis gasoline or paraffinic naphthas. Indeed, bifunctional catalysts are necessary to convert LPG into aromatics and hydrogen. Using pure butane as a feed leads to 65.9 wt.-% of aromatics, 5.2% of hydrogen and 28.9% of fuel gas. The aromatic cut contains about 92 wt.-% BTX.

The Grangemouth unit has a 1000 bbl/d capacity. The following yields were obtained from the conversion of LPGs: Aromatics 65 wt.-% (benzene 9.5 wt.-%; toluene 27.3 %; xylenes 13 %, others 5.2 %); hydrogen 6 %; fuel gas 29 %. The catalyst life is expected to be about two years. In addition a slightly modified catalyst has been announced. The demonstration unit closed down at the end of 1991.

### 2. Cyclar process

The Cyclar process has been jointly developed by BP and UOP. The process based on UOP continuous catalyst regeneration technology, (CCR) uses a catalyst formulation established by BP ("a gallium - doped zeolite catalyst the *hole* shape of which is an ideal former for the aromatic ring".) A large scale pilot plant was built in 1989 at the British Petroleum Grangemouth Refinery in Scotland.

The Cyclar unit consists of reactor, regenerator and product-recovery sections (Figure 3.20). The reaction section is similar to continuous Platformer with CCR: the reaction is carried out in a series of adiabatic stacked reactors. Reactor interheaters compensate for the endothermicity of reaction. The catalyst flows by gravity from one reactor to the next. The catalyst flowing from the final reactor is transferred by lift gas to the regeneration section where it flows by gravity. Lift gas transports the generated catalyst back to the top of the first reactor.

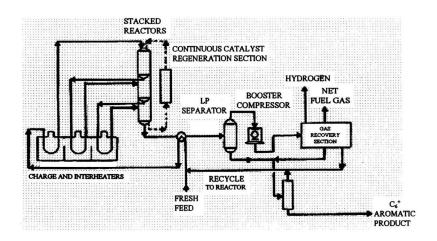


Figure 3.20 UOP/BP Cyclar Process for LPG aromatization [62].

When propane is used as a feedstock, the aromatic yield announced is 63.1 wt.-% and the hydrogen yield is 5.9 wt.-%. Fuel gas (31 wt.-%) is also produced.

### 3. The Aroforming process

It is also of interest to convert light naphtha feedstocks (especially  $C_5$  and  $C_6$  alkanes) into aromatics for petrochemical purposes. The Cyclar process is not supposed to convert these rich  $C_6$  cuts while the aroforming process, developed by IFP and SALUTEC, has been designed to aromatize a large range of aliphatic hydrocarbons, either LPGs or light naphthas. The catalyst is a shape selective zeolite doped with metal oxides.

The process is based on multiple fixed bed isothermal tubular reactors, some of which run reaction mode, while the others are under regeneration. The aroforming technology is convenient not only for large capacity units but also for low ones.

The following yields are found when a light naphtha is converted through the aroforming process; Aromatics 54.9 wt.-% (benzene 12.2 %, toluene 21.9 %, C<sub>8</sub> aromatics 12.5 %, others 8.3 %); hydrogen 2.9 %, C<sub>1</sub>-C<sub>2</sub> : 27.4 %; C<sub>3</sub> 14.8 %. For LPG conversion, the results are close to those obtained with the Cyclar process.

# 3.8 Aromatization of Propane on H-ZSM-5 Reaction-Pathway-Mechanisms

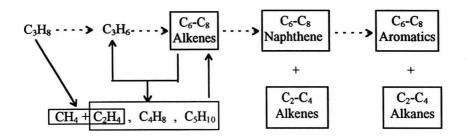


Figure 3.21 Aromatization of propane on H-ZSM-5, reaction pathway [62].

This reaction pathway of propane aromatization comprises numerous successive steps. The reaction scheme is now well established (Figure 3.21 [62]). Figures 3.22(a) and (b) [62] give the yields in primary and secondary products as function of the conversion. The primary products are propene (+ hydrogen) and methane + ethylene in equimolar amounts. These compounds are probably formed through protolysis of C-H and C-C bonds:

These carbonium ion intermediates proposed by Olah [62] in order to explain the reactions of alkanes in superacid media would be responsible for the initiation step of alkane transformation with acid catalysts at high temperature. On H-ZSM-5 and also on other zeolite catalysts (HY, HMOR, HOFF) cracking (C) is faster than dehydrogenation (D) like in superacid media. Whatever the Si/Al ratio of the ZSM-5 zeolite, the C/D is close to 2.5. Moreover, the C/D value is independent of the reaction temperature, the apparent activation energy being equal to 34 kcal.mol<sup>-1</sup> for reactions C and D. This observation and the fact that cracking, which leads to unstable ethylcarbonium ion, is faster than dehydrogenation can be rationalized by admitting that the formation of the carbonium ion is the limiting step.

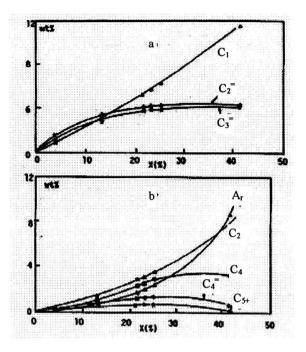


Figure 3.22 Yields of the primary (a) and secondary (b) products of propane transformation on H-ZSM-5 at 530 °C [62].

The yield in methane increases proportionally to the conversion, which shows that methane undergoes no secondary transformation. On the other hand the yields in ethylene and propene pass through a maximum showing a secondary transformation of these compounds (Figure 3.22 (b)). The secondary products are butenes (in thermodynamic equilibrium distribution),  $C_{5+}$  olefinic and naphthenic compounds (about 90 wt.-%  $C_5$ , 10 %  $C_6 \in C_7$ ), ethane, butanes and  $C_6$ -C<sub>8</sub> aromatics (Figure 3.22 (b)). The yields in olefinic compounds (butenes and  $C_{5+}$ ) pass through a maximum, showing that these compounds undergo secondary transformations. This explains why, besides benzene and C<sub>8</sub> which can result from the aromatization of the olefinic primary products (ethylene and propene), toluene is observed in large amount (about 50 wt% against 20 % benzene and 30 % C<sub>8</sub> aromatics whatever the conversion).

All these observations can be explained through the reaction scheme in Figure 3.21. Propene and ethylene resulting from reaction 1 oligomerize (reaction 2), These oligomers crack into  $C_2$ - $C_5$  alkenes (reaction 3) or undergo cyclization (reaction 4)

followed by aromatization (reaction 5). The  $C_2$ - $C_5$  alkenes react with propene or ethylene leading to  $C_6$ - $C_8$  alkenes (reaction 2) which like oligomers, can either be cracked or transformed into aromatics.

Under the same conditions, propene leads to the same products as propane but more rapidly (about 500 times at 350 °C and with a reactant pressure of 1 bar). It can therefore be concluded that the formation of olefinic compounds from dehydrogenation and cracking of propane (reaction 1) is the limiting step of propane aromatization. Ethylene, butenes and  $C_{5+}$  are the primary products of propene transformation. These alkenes undergo secondary transformations (maximum in yield as function of the conversion) leading to  $C_6-C_8$  aromatics and to  $C_2-C_4$  alkanes. Whatever the conversion there are about 3 mol of alkane formed per mol of aromatic, Which is in agreement with hydrogen transfer reactions. As proposed by Kitagawa et al. [63] these alkenes can also contribute to the formation of the isopropyl carbonium ions at high conversion levels of propane:

$$C-C=C-C+H^{+} \longrightarrow C-C-C-C$$

$$C-C-C+C-C+C-C \longrightarrow C-C-C-C+C-C+C-C-C$$

Reactions 2-5 occur through carbonium ion intermediates. The mechanisms of reactions 2, 2' and 3 are well-known. Thus the reaction of propene with butene (reaction 2') involves three steps.

e.g.

$$C-C=C-C+H^{+} \longrightarrow C-C-C-C$$

$$C-C-C-C+C-C=C \longrightarrow C-C-C-C-C-C$$

$$\begin{array}{ccc} C-C-C-C^+-C-C & \longrightarrow & C-C-C-C-C + H^+ \\ C & & C \end{array}$$

a

b

Cracking of methylhexenes is the opposite reaction. The cyclization (reaction 4) is more complex, for it involves first the formation of an olefinic carbenium ion through a hydride transfer reaction:

e.g.

The isomerization of carbenium ions through hydride shift being very fast, all the carbenium ions with a methylhexenyl skeleton are rapidly converted in the thermodynamic equilibrium mixture. Depending on the olefinic carbenium ion the cyclization can lead to a five memberd ring:

e.g.



or to a six membered ring:

e.g.

C-C-C<del>-</del>C-C-C<sup>+</sup>-C ----►

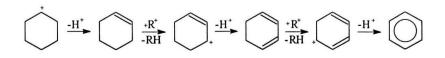
In the first case an isomerization step, through a protonated cyclopropane intermediate allows the formation of a six memberd ring:

e.g.



The direct cyclization into a six-membered ring is excluded in the case of olefinic  $C_6$  carbenium ions for it would require the formation of an unstable primary carbenium ion. Reaction 5 is the transformation of the cyclohexyl-carbenium ion into a benzenic compound through hydrogen transfer reactions:

e.g.



While these hydrogen transfer reactions allow the formation of aromatics from propane, they lead unfortunately to the reactant and to other alkanes. These alkanes must therefore be dehydrogenated or/and cracked into alkenes through reaction 1, which limits the aromatization processes. Reaction 1 is particularly slow in the case of ethane (about 30 times less reactive than propane and 100 times less than butanes). Ethane is therefore, like methane, a significant undesired product of propane aromatization on H-ZSM-5 (Figure 3.22 (b) [62]).

The formation of methane and ethane occurring simultaneously with that of the unsaturated compounds (propene in reaction 1, aromatics in reaction 5) could be limited by associating to the acid sites, sites capable to catalyze selectively and rapidly the dehydrogenation of propane and the formation of aromatics from oligomers. Moreover, reaction 1 being the limiting step of the aromatization process on H-ZSM-5 the bifunctional catalyst might be significantly more active.